

Naval Facilities Engineering Systems Command Northwest Silverdale, Washington

Final

Technical Memorandum
Results of Investigation of Per- and Polyfluoroalkyl Substances in
Off-Base Drinking Water—Ault Field, Area 6, and
Outlying Landing Field Coupeville, November 2020 to April 2021

Naval Air Station Whidbey Island Washington

December 2021



Naval Facilities Engineering Systems Command Northwest Silverdale, Washington

Final

Technical Memorandum
Results of Investigation of Per- and Polyfluoroalkyl Substances in
Off-Base Drinking Water—Ault Field, Area 6, and
Outlying Landing Field Coupeville, November 2020 to April 2021

Naval Air Station Whidbey Island Washington

December 2021

Prepared for NAVFAC Northwest by CH2M HILL, Inc. Virginia Beach, Virginia Contract N62470-16-D-9000 CTO 4384





Results of Investigation of Per- and Polyfluoroalkyl Substances in Off-Base Drinking Water—Ault Field, Area 6, and Outlying Landing Field Coupeville, Naval Air Station Whidbey Island, Washington

PREPARED FOR: Naval Facilities Engineering Systems Command (NAVFAC) Atlantic

NAVFAC Northwest

Naval Air Station Whidbey Island

PREPARED BY: CH2M HILL, Inc. (CH2M)

DATE: December 2021

Introduction

CH2M HILL, Inc. (CH2M) was contracted by Naval Facilities Engineering Systems Command (NAVFAC), to evaluate impacts of potential releases of per- and polyfluoroalkyl substances (PFAS) to groundwater near Naval Air Station (NAS) Whidbey Island and collect drinking water samples for PFAS analysis from private drinking water sources near Ault Field and Area 6 located in Oak Harbor, Washington and Outlying Landing Field (OLF) Coupeville located in Coupeville, Washington (Figure 1). This technical memorandum (TM) presents the results of the fall 2020 (November) and spring 2021 (April) sampling events performed as part of the semi-annual monitoring program. Both sampling events were conducted in accordance with the Sampling and Analysis Plan, Investigation of Perand Polyfluorinated Substances in Off-Base Drinking Water, Ault Field, Area 6, and Outlying Landing Field Coupeville (SAP) (CH2M, 2020a), field change request (FCR) 01 (CH2M, 2020b), and FCR 02 (CH2M, 2020c). CH2M prepared this TM for the Department of the Navy (Navy) under the NAVFAC Comprehensive Long-term Environmental Action (CLEAN)—Navy 9000 Contract N62470-16-D-9000, Contract Task Order N4425520F4384.

Per- and Polyfluoroalkyl Substances

PFAS are manufactured chemicals that have been used since the 1950s in many household and industrial products because of their stain- and water-repellant properties. Within the Navy's operations, PFAS are most commonly associated with aqueous film-forming foam (AFFF) used primarily for firefighting (including emergency response, equipment testing and/or training, and fire suppression systems in buildings). PFAS can also be found in vapor suppression systems and in waste streams. PFAS are now present virtually everywhere in the world because of the large amounts that have been manufactured and used. Once these compounds are released to the environment, they break down very slowly. PFAS are considered "chemicals of emerging concern" which have no Safe Drinking Water Act regulatory standards or routine water quality testing requirements. The United States Environmental Protection Agency (USEPA) is studying PFAS to determine if national regulation is needed. The State of Washington does not have an established state standard or promulgated screening value for any PFAS constituent in either groundwater or drinking water.

USEPA issued the Third Unregulated Contaminant Monitoring Rule (UCMR 3)¹ in May 2012. The UCMR 3 required monitoring, between 2013 and 2015, for 30 substances, of all large public water systems (PWSs) serving more

¹ The 1996 Safe Drinking Water Act amendments require that once every 5 years USEPA issue a new list of no more than 30 unregulated substances to be monitored by PWSs.

than 10,000 people and 800 representative PWSs serving 10,000 or fewer people. Six PFAS compounds were included in the UCMR 3 analytical parameter list; of these six PFAS, the USEPA has issued lifetime health advisories² for only two, perfluorooctanoic acid (PFOA) and perfluorooctane sulfonate (PFOS), and has published toxicity values for another, perfluorobutane sulfonate (PFBS). Health advisories are not regulatory standards. They are health-based concentrations that should offer a margin of protection for all Americans throughout their lives from adverse health effects resulting from exposure to PFOS and PFOA in drinking water. The USEPA lifetime health advisories for lifetime exposure are 70 nanograms per liter (ng/L) for PFOS and 70 ng/L for PFOA. When both PFOS and PFOA are found in drinking water, the combined concentrations should not exceed 70 ng/L (USEPA, 2016a, 2016b).

Navy Policy

The Navy issued a policy in 2014 (Navy, 2014) requiring on-Base drinking water sampling for PFOS and PFOA for bases where groundwater was used as drinking water and PFAS could have been released nearby. Under the policy, all installations not previously tested under UCMR 3 that produce drinking water from on-Base sources and have an identified or suspected PFAS release within approximately 1-mile upgradient of the drinking water source, were required to sample their finished drinking water by December 2015. In June 2016, the Navy issued additional policy (Navy, 2016b) that required all Navy bases not previously tested under UCMR 3 or the 2014 policy (Navy, 2014) to test their finished drinking water, regardless of the water source (on-Base or municipal) or potential/known source of a PFAS release to the environment. Ault Field's water is supplied by the City of Oak Harbor, and Oak Harbor's water is supplied by the City of Anacortes. The drinking water provided by the City of Anacortes, the City of Oak Harbor, and Ault Field was sampled under UCMR 3, and PFAS were not detected. Two on-Base drinking water wells at OLF Coupeville were sampled for PFAS in October 2016 (ALS Environmental, 2016). PFAS were not detected in the on-Base drinking water well in the southwestern portion of the Site near Building 2807 (ALS Environmental, 2016).

In June 2016, the Navy also issued a policy (Navy, 2016c) to identify and prioritize sites for investigation of drinking water resources, on- or off-Base, that are thought to be vulnerable to PFAS impacts from past Navy releases of PFAS, with a focus on release of AFFF. Sites with drinking water sources (water supply wells, surface water bodies used for drinking water, and reservoirs) within 1-mile downgradient of known or potential releases of PFAS were assigned the highest priority. Drinking water near these high-priority, Priority 1 sites was required to be sampled within fiscal year 2017.

Priority 1 sites at NAS Whidbey Island included the Ault Field Runway Ditches/Former Runway Fire Training School (Areas 16/31), Ault Field Current Fire Training Area, and OLF Coupeville. Although not identified as a Priority 1 site for PFAS investigation, the Area 6 Former Landfill was added to the off-Base drinking water investigation due to its history as a municipal and industrial waste disposal facility consistent with possible releases of PFAS. The Navy has sampled 286 drinking water wells downgradient from Ault Field, Area 6, and OLF Coupeville since November 2016 (**Table 1**). From November 2016 to October 2017, initial investigative drinking water sampling for PFAS was conducted for drinking water wells downgradient of identified Priority 1 sites at Ault Field and OLF Coupeville (CH2M, 2017a). Following the initial drinking water sampling investigation, a semi-annual drinking water sampling program was conducted from October 2017 to April 2019 for drinking water wells with exceedances of the USEPA lifetime health advisories and surrounding parcels near Ault Field and OLF Coupeville under the *Sampling and Analysis Plan Investigation of Per- and Polyfluoroalkyl Substances in Drinking Water Ault Field and Outlying Landing Field Coupeville* (CH2M, 2017b, 2018b). In Fall 2019, off-Base locations near Area 6 were added to the semi-annual drinking water sampling program (CH2M, 2020a). The sampling program described in the present report is a continuation of the semi-annual sampling program (CH2M, 2020a), which occurred from fall 2020 (November) to spring 2021 (April).

USEPA issued lifetime health advisories for PFOS and PFOA in May 2016, superseding the 2009 provisional lifetime health advisories. USEPA has not issued lifetime health advisories for any other PFAS.

Conceptual Site Model

This section presents a brief history of NAS Whidbey Island, background information about potential PFAS release areas at Ault Field, Area 6, and OLF Coupeville, a description of the environmental setting, and an evaluation of drinking water sources in the vicinity. This information comprises the conceptual site model, which describes the relationship between potential on-Base PFAS sources and receptors through potential or actual migration and exposure pathways.

Naval Air Station Whidbey Island Background

NAS Whidbey Island is comprised of three separate installations, Ault Field (includes Area 6), OLF Coupeville, and Seaplane Base (**Figure 1**). NAS Whidbey Island was commissioned on September 21, 1942, and currently supports several types of aircraft, 7,600 military personnel, and 1,300 civilian personnel. The mission of NAS Whidbey Island is to maintain and operate naval aircraft and aviation facilities and provide associated support. The land surrounding Ault Field, Area 6, and OLF Coupeville is used for various agricultural, recreational, residential, and industrial purposes (CH2M, 2020a).

Ault Field

Ault Field is located approximately 50 miles north of Seattle, WA on Whidbey Island directly north of Oak Harbor, WA (**Figure 1**). Ault Field supports Navy tactical electronic attack squadrons flying the EA-18G Growler, the P-3 Orion Maritime Patrol squadrons, and two Fleet Reconnaissance squadrons flying the EP-3E Aries.

In 2015, three areas where AFFF may have been stored, handled, or released at Ault Field (Hangar 5, the Runway Drainage Ditch System [Area 16] and Former Runway Fire School [Area 31]) were investigated within the shallow portion of the aquifer (**Figure 2**) (Navy, 2016a). Sample results indicated the presence of PFAS in groundwater near Hangar 5 and Area 31 (Navy, 2016a).

A preliminary assessment (PA) was conducted in 2018 at Ault Field and identified 35 potential PFAS release areas, including Hangar 5, Area 16, and Area 31 (CH2M, 2018a). Additionally, the PA identified Area 6 Landfill as a potential PFAS release area; however, PFAS at Area 6 is being investigated independent of Ault Field and was initially treated as a separate area for the drinking water investigation prior to being combined into a semi-annual sampling program with Ault Field and OLF Coupeville in 2019.

In 2019, Phase 1 of a site inspection (SI) was conducted and confirmed the presence of PFAS in groundwater at four of the 35 potential PFAS release areas:

- 1959-1969 Landfill (Area 2)
- 1968-1970 Landfill (Area 3)
- Current Firefighting School
- Former Clover Valley Fire School (Area 29)

The Phase 1 SI was also conducted in areas between potential PFAS release areas and the two off-Base residential parcels near Ault Field where PFAS have been detected in drinking water above the USEPA lifetime health advisories (CH2M, 2019e). Phase 2 of the SI was conducted in fall and winter 2019 and summer 2020 to further refine the conceptual site model and identify PFAS release areas and migration pathways (CH2M, 2021a). The Phase 2 SI involved additional on-Base monitoring well installation, PFAS soil and groundwater sampling, and aquifer testing near potential PFAS release areas at Ault Field (CH2M, 2021a). A remedial investigation (RI) at the former Area 31 is planned for winter 2021/2022.

Area 6

Area 6 is a 260-acre tract in the southeastern corner of Ault Field (**Figure 1**). Area 6 is bordered by Ault Field Road to the north, State Highway 20 to the east, and the Oak Harbor landfill on the south and southwest. Privately-owned forested or logged land, and a former commercial sand and gravel quarry operation, are located immediately west of Area 6. Currently, Area 6 is mostly vacant and composed of a compost facility, an

approximate 40-acre engineered landfill cap, and a stormwater detention basin. It also includes various groundwater monitoring and extraction wells and a groundwater treatment plant (URS, 2015). The off-Base land surrounding Area 6 is used for a combination of residential and commercial purposes.

From 2017 to 2019 an SI and off-Base drinking water sampling investigation was conducted at Area 6 for PFAS (CH2M, 2020b). PFAS were detected in 17 groundwater monitoring wells located on-Base at Area 6. Of the 17 groundwater monitoring wells with PFAS detections, one exceeded the USEPA lifetime health advisory for PFOA. The drinking water investigation is summarized in the Previous Off-Base Drinking Water Investigation section (CH2M, 2020b). An RI at Area 6 is planned for summer 2022.

Outlying Landing Field Coupeville

OLF Coupeville is a Navy airfield associated with NAS Whidbey Island, located 2 miles southeast of Coupeville, in Island County, Washington (**Figure 1**). It is composed of a paved runway oriented north-northwest to south-southeast. The paved runway is approximately 5,400 feet long and is bordered by grass maintained by mowing operations extending to the public roads. A runway safety area extends approximately 3,300 feet south of the runway footprint and is bordered by trees and residential parcels. The airfield was commissioned for use by the Navy in 1943 and provides support for day and night field carrier landing practice operations by the Navy for aircraft based out of NAS Whidbey Island.

In 2016, PFAS were first detected in one of the on-Base drinking water wells located in the southwest portion of OLF Coupeville near Building 2807 during groundwater sampling activities conducted under the Navy's June 2016 Policy Memo (DASN [E], 2016). As a result, an expedited SI was conducted, and 31 groundwater monitoring wells were installed and sampled for PFAS in 2016 and 2017 (CH2M, 2019d). Of the 31 groundwater monitoring wells, PFAS were detected in 13 of the wells and PFOA and/or PFOS exceeded the USEPA lifetime health advisories in 6 of the 13 groundwater monitoring wells.

In 2018, a PA was conducted for OLF Coupeville and identified 2 potential PFAS source areas, Building 2709 (Crash Truck Shelter) and Facilities 1, 2, and 11 (Control Tower, Airfield Operations Building, and Potable Water Well Pump House). As a result of the PA findings and the expedited SI results, a supplemental SI was conducted at OLF Coupeville in spring 2020 to further refine the conceptual site model and identify PFAS source areas and migration pathways. The supplemental SI involved monitoring well installation, soil and groundwater sampling, and aquifer testing (CH2M, 2021b). An RI at OLF Coupeville is planned for fall 2021 and winter 2022.

Previous Off-Base Drinking Water Investigations

Off-base drinking water sampling near Ault Field and OLF Coupeville was initially conducted from November 2016 to June 2017 (CH2M, 2019b, 2019c). Sampling was conducted under a phased, voluntary sampling program (Figures 2 and 3). The initial sampling areas³ included off-Base drinking water wells within a 1-mile radius in all directions of sites with suspected or confirmed usage of AFFF. Subsequent sampling phases were implemented with expanded sampling areas based on the results of previous phases. Three sampling phases were conducted in areas adjacent to Ault Field, during which PFOS and/or PFOA were detected above the USEPA lifetime health advisories in two off-Base wells. In response to PFAS detections in a stormwater drain near Hangar 6 and in an associated stormwater drainage system, a fourth sampling phase was conducted from January to February 2019, during which no additional off-Base drinking water wells exceeded the USEPA lifetime health advisories for PFOS and/or PFOA. Two sampling phases were conducted in areas adjacent to OLF Coupeville, during which PFOS and/or PFOA were detected above the USEPA lifetime health advisories in seven off-Base wells.

Beginning in October 2017, a semi-annual sampling program was implemented for Ault Field and OLF Coupeville that included all off-Base drinking water wells that had previously had detections of PFOS and/or PFOA (either

4 FES1013200626SEA

_

Subsequent to the initial round of drinking water sampling performed in 2016 and 2017, a preliminary assessment (CH2M, 2018) was conducted at Ault Field and identified 35 potential source areas (including Area 6) with suspected or potential releases requiring further investigation. The initial 1-mile downgradient boundary and subsequent 1/2-mile step-outs defined in the 2016 and 2017 investigation was established from Area 16, Area 31, and the Current Fire Training School; however, the sampling areas also encompass residences within the 1-mile downgradient direction of potential PFAS source areas identified in the PA.

above or below the USEPA lifetime health advisories) and wells on parcels adjacent to those with wells that had previously exceeded the USEPA lifetime health advisories for PFOS and/or PFOA. These adjacent properties included some wells that had not previously been sampled during the phased investigation. During the October 2017 event, PFOA was detected above the USEPA lifetime health advisory in a well on one of these properties in Coupeville that had not previously been sampled for a total number of eight drinking water wells above the USEPA lifetime health advisories in Coupeville.

From February 2018 to April 2019, the Navy conducted drinking water sampling at residences near Area 6 (CH2M, 2020b). Drinking water sampling results from this investigation indicated that PFOS and/or PFOA are present above the USEPA lifetime health advisories in five drinking water wells. In November 2019, an additional drinking water well with PFOS and the sum of PFOS and PFOA present above the USEPA lifetime health advisories was identified for a total of six drinking water wells above the USEPA lifetime health advisories near Area 6.

Temporary interim solution measures have been taken to supply potable water to residences where the drinking water results exceeded the USEPA lifetime health advisories. For most residences, this consists of bottled water delivery which commenced in December 2016 and is ongoing. At one of the residences, a point-of-use water treatment system was installed in May 2018 which treats the impacted well water at one kitchen sink to non-detectable levels of PFOS and PFOA and provides potable water to the residence (CH2M, 2019a). This residence no longer receives bottled water. Additionally, seven residences near OLF Coupeville (4 residences with single party wells and 3 residences that share a multi-party well) were connected to Town of Coupeville water in March 2020. These residences will continue to receive bottled water until final project acceptance.

Geology and Hydrogeology

Ault Field and Area 6

Whidbey Island lies within the Puget Lowland, a topographic and structural depression between the Olympic Mountains and the Cascade Range. The surface soil in the vicinity of Ault Field and Area 6 primarily consists of artificial fill, post-glacial deposits, glaciomarine drift, and glacial deposits. Artificial fill, consisting of coarse- or fine-grained material, underlies the runway areas. Post-glacial deposits, consisting of peaty sand and silt, are generally found in the low-lying marshy areas (Navy, 1994).

There are three main aquifers that underlie Ault Field and Area 6 that are referred to as the shallow aquifer, intermediate aquifer, and sea-level aquifer. Ault Field is located in a valley, with elevated areas to the southwest, northeast, and southeast of the field. In general, groundwater flow in the shallow aquifer mimics topography. In the northwestern portion of Ault Field groundwater in the shallow aquifer flows to the west-northwest toward the Strait of Juan de Fuca (Navy, 1994). Across the remainder of Ault Field, east of the runway, groundwater generally flows to the east, northeast, and southeast toward Clover Valley Stream, Clover Valley Lagoon, and Dugualla Bay. West of the runway and current Firefighting School, there is likely a component of flow to the west toward the Strait of Juan de Fuca. Groundwater flow direction in the intermediate and deep aquifers at Ault Field is not well known due to limited monitoring wells screened within the intermediate and deep aquifers.

At Area 6, groundwater in the shallow aquifer predominantly flows to the south; however, there is a potential local southwesterly component of groundwater flow in the northwestern corner of Area 6. Groundwater flow direction in the intermediate aquifer at Area 6 is predominantly to the southeast, while groundwater flow direction within the deep aquifer ranges from the southeast to southwest (URS, 1993).

Outlying Landing Field Coupeville

Surficial geology at OLF Coupeville consists of the Partridge Gravel, which is composed of sand, gravel, and sand-gravel mixtures with minor inter-layered silt and silty sand. Bedding planes in the formation generally dip toward the west in the vicinity of OLF Coupeville. Undivided Pleistocene deposits lie beneath the Partridge Gravel. These deposits consist of poorly sorted, mildly compact sands (Polenz et al., 2005).

There are three designated hydrogeologic zones present beneath OLF Coupeville that are referred to as the shallow zone, intermediate zone, and deep zone (CH2M, 2018). The shallow, intermediate, and deep elevation zone designations do not indicate three discrete aquifers or water-bearing zones. Rather, the shallow, intermediate, and deep elevation zones are located within the single aquifer system. Most local water supply wells are completed in the intermediate and deep elevation zones.

The dominant flow direction in the intermediate zone is to the southwest in the northern portion of the site, shifting to the south-southeast in the southern portion of the site. Groundwater flow in the deep zone is generally to the south. In general, the overall groundwater flow direction appears to be consistent regardless of tidal influence (CH2M, 2018).

Migration Pathways and Potential Receptors and Exposure Routes

Previous investigations of Ault Field, Area 6, and OLF Coupeville have identified releases of PFAS to soil, groundwater and/or stormwater in the areas. PFAS in groundwater and stormwater have migrated off-base and may have resulted in exceedances of the USEPA lifetime health advisories for PFOS and/or PFOA in off-base private drinking water wells.

Drinking Water Source Evaluation

Water for Ault Field is purchased from the City of Oak Harbor, which obtains its water from the City of Anacortes. The Washington Department of Ecology well database (2016) was used as the primary source for evaluating drinking water receptors off-Base, plus individual letters sent to off-Base property owners within the sampling areas. The Island County Environmental Health database was also used as a source for evaluating off-Base drinking water receptors. Multiple private and community drinking water wells were identified off-Base within 1 mile (or more, depending on drinking water investigation step-outs) of on-Base potential PFAS source areas during the initial drinking water source evaluation conducted as part of the voluntary phased drinking water sampling performed in 2016 and 2017 (CH2M, 2019b, 2020b). Off-Base drinking water wells are located in the phased off-Base sampling areas for Ault Field and Area 6 shown on **Figure 2**.

OLF Coupeville uses two drinking water wells located on-Base, screened within the deep zone of the regional aquifer (approximately 178 feet bgs), one well at Building 2807 and one well at Building 11. The Washington Department of Ecology well database was used as the primary source for evaluating drinking water receptors off-Base, plus individual letters sent to off-Base property owners within the sampling areas. Multiple private and community drinking water wells were identified off-Base within 1 mile of Building 2807, including the Town of Coupeville (Fort Casey well field and Keystone well) supply wells during the initial drinking water source evaluation conducted as part of the voluntary phased drinking water sampling performed in 2016 and 2017 (CH2M, 2019c). Off-Base drinking water wells are located in the phased off-Base sampling areas for OLF Coupeville shown on **Figure 3**.

The total number of drinking water wells sampled at least once near Ault Field, Area 6, and OLF Coupeville since 2016 is presented in **Table 1**.

Summary of Field Activities

This section provides a summary of field investigation activities conducted for two sampling events, including mobilization and dates of fieldwork, sampling activities, and sample packing and shipping procedures. All field activities were conducted in accordance with the standard operating procedures outlined in the SAP (CH2M, 2020a). Sample collection from private or community drinking water wells was conducted only at parcels where permission to collect samples was granted by the owner.

Mobilization

For the fall 2020 sampling event, CH2M staff mobilized to Whidbey Island on November 8, 2020. Scheduled sampling appointments occurred from November 9 through November 18, 2020 at locations in Oak Harbor and Coupeville. An additional mobilization to Whidbey Island occurred on December 30, 2020, to sample three wells that were not able to be sampled during the initial fall event in November 2020. One of these wells was not sampled due to an existing power/electrical problem that prevented the well pump from operating.

For the spring 2021 sampling event, CH2M staff members mobilized to Whidbey Island on April 11, 2021. Scheduled sampling appointments occurred from April 12 through April 21, 2021 at locations in Oak Harbor and Coupeville.

Summary of Sampling Activities

The following samples and associated field quality control samples were collected during the fall 2020 sampling event:

- 11 drinking water samples from off-Base drinking water wells near Ault Field
- 8 drinking water samples from off-Base drinking water wells near Area 6
- 20 drinking water samples from off-Base drinking water wells near OLF Coupeville

The following samples and associated field quality control samples were collected during the spring 2021 sampling event:

- 11 drinking water samples from off-Base drinking water wells near Ault Field
- 8 drinking water samples from off-Base drinking water wells near Area 6
- 20 drinking water samples from off-Base drinking water wells near OLF Coupeville

Samples were collected in accordance with the Standard Operating Procedure for *Drinking Water Sampling when Analyzing for PFAS*, provided in Attachment A of the SAP (CH2M, 2020a). Drinking water was collected from sample ports near the wells, outside spigots, or faucets inside the homes (if no faucets outside). Samples were collected directly into Trizma-preserved 250-milliliter, polypropylene sample bottles. Additional sample details are provided in **Tables 2** through **4**.

Quality control samples included field reagent blanks (FRBs), field duplicates (FDs), and matrix spike/matrix spike duplicates (MS/MSDs).

FRBs were collected at each sampling location by pouring lab-certified PFAS-free water pre-preserved with Trizma (provided by the laboratory) into empty sample bottles. FDs were collected in the same manner as regular samples at a rate of one per every ten sample locations. MS/MSDs were collected in the same manner as regular samples at a rate of one per every twenty sample locations.

Sample Packing and Shipping Procedures

Sample bottles were properly labeled, placed into resealable zipper storage bags, then placed into a heavy-duty garbage bag, which was placed into the shipping coolers provided by the laboratory (Vista Analytical Laboratory). The cooler was then packed with ice. A temperature blank provided by the laboratory and the completed chains-of-custody, provided in **Attachment 1**, were included in each cooler. The coolers were shipped via FedEx priority overnight to the laboratory.

Summary of Sample Results

This section provides a brief discussion of the project action limits (PALs), as well as a summary of laboratory results for the drinking water samples collected for analysis of the following 18 PFAS listed in USEPA Method 537.1: PFOA, PFOS, PFBS, n-ethyl perfluorooctanesulfonamidoacetic acid (EtFOSAA), n-methyl perfluorooctanesulfonamidoacetic acid (MeFOSAA), perfluorodecanoic acid (PFDA), perfluorododecanoic acid

(PFDoA), perfluoroheptanoic acid (PFHpA), perfluorohexanesulfonic acid (PFHxS), perfluorohexanoic acid (PFHxA), perfluorononanoic acid (PFNA), perfluorotetradecanoic acid (PFTeDA), perfluorotridecanoic acid (PFTrDA), perfluoroundecanoic acid (PFUnA), hexafluoropropylene oxide dimer acid (HFPO-DA), 4,8-dioxa-3H-perfluorononanoic acid (ADONA), 11-chloroeicosafluoro-3-oxaundecane-1-sulfonic acid (11Cl-PF3OUdS), and 9-chlorohexadecafluoro-3-oxanone-1-sulfonic (9Cl-PF3ONS).

Project Action Limits

As indicated in the SAP (CH2M, 2020a), the PALs for this project are the USEPA lifetime health advisories for PFOA, PFOS, and the sum of PFOS + PFOA⁴ (70 ng/L). Results are screened against the USEPA Regional Screening Level (RSL) for PFBS (600 ng/L) (based on a hazard quotient of 0.1) (USEPA, 2021); however, no actions were taken if the results exceed the RSL. This RSL is provided for informational purposes only. EtFOSAA, MeFOSAA, PFDA, PFDOA, PFHPA, PFHXS, PFHXA, PFNA, PFTeDA, PFTrDA, PFUNA, HFPO-DA, ADONA, 11Cl-PF3OUdS, and 9Cl-PF3ONS currently do not have established screening values for comparison. Data will be archived for future comparison if screening values are established.

Ault Field Sampling Results

Fall 2020

A total of 11 drinking water samples were collected from off-Base drinking water wells near Ault Field. Sampled wells included 10 single-residence drinking water wells and 1 multi-party drinking water well. Of the 11 samples collected during the fall 2020 event, 1 sample exceeded the RSL for PFBS and the PALs for PFOS, PFOA, and the sum of PFOS + PFOA. All samples collected were analyzed for 18 PFAS compounds using USEPA Method 537.1 in accordance with the SAP. A summary of detections and exceedances is provided in **Table 5** and a summary of PFOS and PFOA results for November 2020 is shown in **Figure 4**. Raw data is provided in **Attachment 2**.

- **PFBS** PFBS was detected in 6 samples, ranging from an estimated 1.58 J⁵ ng/L in sample WI-AF-1RW12-1120 to 1,580 ng/L in sample WI-AF-1RW32-1120. The PFBS concentration in one sample (WI-AF-1RW32-1120) exceeded the RSL for PFBS.
- **PFOS** PFOS was detected in 5 samples, ranging from an estimated 0.961 J ng/L in sample WI-AF-1RW28-1120 to 43,100 ng/L in sample WI-AF-1RW32-1120. The PFOS concentration in one sample (WI-AF-1RW32-1120) exceeded the PAL for PFOS.
- **PFOA** PFOA was detected in 5 samples, ranging from 2.35 ng/L in sample WI-AF-1RW12-1120 to 289 ng/L in sample WI-AF-1RW32-1120. The PFOA concentration in one sample (WI-AF-1RW32-1120) exceeded the PAL for PFOA.
- **PFOS + PFOA** –PFOS and PFOA were detected in 5 samples. The sum of PFOS + PFOA ranged from 4.07 ng/L in sample WI-AF-1RW12-1120 to 43,389 ng/L in sample WI-AF-1RW32-1120. The PFOS + PFOA concentrations in one sample (WI-AF-1RW32-1120) exceeded the PAL for PFOS + PFOA.

Spring 2021

A total of 11 drinking water samples were collected from off-Base drinking water wells near Ault Field. Sampled wells included 10 single-residence drinking water wells and 1 multi-party drinking water well. Of the 11 samples collected during the spring 2021 event, one sample exceeded the RSL for PFBS and the PALs for PFOS, PFOA, and the sum of PFOS + PFOA. All samples collected were analyzed for 18 PFAS compounds using USEPA Method 537.1 in accordance with the SAP. A summary of detections and exceedances are provided in **Table 5** and a summary of PFOS and PFOA results are shown in **Figure 5**. Raw data is provided in **Attachment 2**.

⁴ The PAL for the sum of PFOS and PFOA is only applicable if both PFOS and PFOA are detected in the sample.

⁵ The analyte was positively identified; the quantitation is an estimation.

- **PFBS** PFBS was detected in 7 samples, ranging from an estimated 0.839 J ng/L in sample WI-AF-1RW25-0421 to 1,170 ng/L in sample WI-AF-1RW32-0421. The PFBS concentration in one sample (WI-AF-1RW32-0420) exceeded the RSL for PFBS.
- **PFOS** PFOS was detected in 5 samples, ranging from an estimated 0.969 J ng/L in sample WI-AF-1RW28-0421 to 46,800 ng/L in sample WI-AF-1RW32-0421. The PFOS concentration in one sample (WI-AF-1RW32-0421) exceeded the PAL for PFOS.
- PFOA PFOA was detected in 5 samples, ranging from 3.20 ng/L in sample WI-AF-1RW140-0421 to 306 ng/L in sample WI-AF-1RW32-0421. The PFOA concentration in one sample (WI-AF-1RW32-0421) exceeded the PAL for PFOA.
- **PFOS + PFOA** Both PFOS and PFOA was were detected in 5 samples. The sum of PFOS + PFOA ranged from 7.11 ng/L in sample WI-AF-1RW40-0421 to 47,106 ng/L in sample WI-AF-1RW32-0421. The PFOS and PFOA concentration in one sample (WI-AF-1RW32-0421) exceeded the PAL for PFOS + PFOA.

Area 6 Sampling Results

Fall 2020

A total of 8 drinking water samples were collected from off-Base drinking water wells near Area 6. Sampled wells included 5 single-residence drinking water wells, 2 multi-party drinking water wells, and 1 backup drinking water well. Of the 8 samples collected during the fall 2020 event, 2 samples exceeded the PAL for PFOS and 4 samples exceeded the PAL for the sum of PFOS + PFOA. All samples collected were analyzed for the 18 PFAS compounds using USEPA Method 537.1 in accordance with the SAP. A summary of detections and exceedances is provided in **Table 6** and is shown on **Figure 4.** Raw data is provided in **Attachment 2**.

- **PFBS** PFBS was detected in 8 samples, ranging from 18.6 ng/L in sample WI-A06-RW20-1120 to 55.9 ng/L in sample WI-A06-RW14-1120. None of the detections of PFBS exceeded the RSL.
- **PFOS** PFOS was detected in 8 samples, ranging from 5.81 ng/L in sample WI-A06-RW04-1120 to 206 ng/L in sample WI-A06-RW24-1120. The PFOS concentrations in 2 samples (WI-A06-RW19-1120 and WI-A06-RW24-1120) exceeded the PAL for PFOS.
- **PFOA** PFOA was detected in 8 samples, ranging from 6.23 ng/L in sample WI-A06-RW04-1120 to 53.5 ng/L in sample WI-A06-RW05-1120. None of the detections of PFOA exceeded the PAL.
- PFOS + PFOA Both PFOS and PFOA were detected in 8 samples. The sum of PFOS + PFOA ranged from 12.04 ng/L in sample WI-A06-RW04-1120 to 258.1 ng/L in sample WI-A06-RW24-1120. PFOS + PFOA concentrations in 4 samples (WI-A06-RW05-1120, WI-A06-RW19-1120, WI-A06-RW20-1120, WI-A06-RW24-1120) exceeded the PAL for PFOS + PFOA.

Spring 2021

A total of 8 drinking water samples were collected from off-Base drinking water wells near Area 6. Sampled wells included 5 single-residence drinking water wells, 2 multi-party drinking water wells, and 1 backup drinking water well. Of the 8 samples collected during the spring 2021 event, 3 samples exceeded the PAL for PFOS and 5 samples exceeded the PAL for the sum of PFOS + PFOA. All samples collected were analyzed for the 18 PFAS compounds using USEPA Method 537.1 in accordance with the SAP. A summary of detections and exceedances are provided in **Table 6** and are shown on **Figure 5**. Raw data is provided in **Attachment 2**.

- **PFBS** PFBS was detected in 8 samples, ranging from 22.0 ng/L in sample WI-A06-RW08-0421 to 65.6 ng/L in sample WI-A06-RW19-0421. None of the detections of PFBS exceeded the RSL.
- **PFOS** PFOS was detected in 8 samples, ranging from 7.37 ng/L in sample WI-A06-RW04-0421 to 245 ng/L in sample WI-A06-RW24-0421. The PFOS concentrations in 3 samples (WI-A06-RW08-0421, WI-A06-RW19-0421, WI-A06-RW24-0421) exceeded the PAL for PFOS.

- **PFOA** PFOA was detected in 8 samples, ranging from 7.15 ng/L in sample WI-A06-RW04-0421 to 57.2 ng/L in sample WI-A06-RW24-0421. None of the detections of PFOA exceeded the PAL.
- **PFOS + PFOA** Both PFOS and PFOA were detected in 8 samples. The sum of PFOS + PFOA ranged from 14.52 ng/L in sample WI-A06-RW04-0421 to 302.2 ng/L in sample WI-A06-RW24-0421. The PFOS + PFOA concentrations in 5 samples (WI-A06-RW05-0421, WI-A06-RW08-0421, WI-A06-RW19-0421, WI-A06-RW20-0421, WI-A06-RW24-0421) exceeded PAL for PFOA+PFOS.

Outlying Landing Field Coupeville Sampling Results

Fall 2020

A total of 20 drinking water samples were collected from off-Base drinking water sources near OLF Coupeville. Sampled locations included 14 single-residence drinking water wells, 2 multi-party drinking water wells, 3 Town of Coupeville water supply wells, and 1 sample taken from a post-treatment location at the Town of Coupeville water treatment plant. Of the 20 samples collected during the fall 2020 event, 7 samples exceeded the PAL for PFOA and 5 samples exceeded the PAL for the sum of PFOS + PFOA. All samples collected were analyzed for 18 PFAS compounds using USEPA Method 537.1 in accordance with the SAP. A summary of detections and exceedances are provided in **Table 7** and a summary of PFOS and PFOA results are shown in **Figure 6**. Raw data is provided in **Attachment 2**.

- **PFBS** PFBS was detected in 10 samples, ranging from an estimated 1.59 J ng/L in sample WI-CV-1RW72-1120 to 190 ng/L in sample WI-CV-3RW10-1120. None of the detections of PFBS exceeded the RSL.
- **PFOS** PFOS was detected in 7 samples, ranging from an estimated 1.51 J ng/L in sample WI-CV-1RW23-1120 to 21.6 ng/L in sample WI-CV-2RW04-1120. None of the detections of PFOS exceeded the PAL.
- PFOA PFOA was detected in 10 samples, ranging from an estimated 1.80 J ng/L in sample WI-CV-1RW72-1120 to 396 ng/L in sample WI-CV-3RW11-1120. The PFOA concentrations in 7 samples (WI-CV-1RW01-1120, WI- CV -1RW07-1120, WI- CV -1RW90-1120, WI- CV -3RW11-1120, WI- CV -2RW02-1120, WI- CV -1RW34-1120, WI- CV -3RW10-1120) exceeded PAL for PFOA.
- PFOS + PFOA PFOS and PFOA were detected in 7 samples. The sum of PFOS + PFOA ranged from 32.4 ng/L in sample WI-CV-2RW04-1120 to 398 ng/L in sample WI-CV-3RW11-1120. The PFOS + PFOA concentrations in 5 samples (WI-CV-1RW01-1120, WI-CV-1RW07-1120, WI-CV-3RW11-1120, WI-CV-3RW10-1120) exceeded the PAL for PFOA+PFOS.

Spring 2021

A total of 20 drinking water samples were collected from off-Base drinking water sources near OLF Coupeville. Sampled locations included 15 single-residence drinking water wells, 1 multi-party drinking water wells, 3 Town of Coupeville water supply wells, and 1 sample taken from a post-treatment location at the Town of Coupeville water treatment plant. Of the 20 samples collected during the spring 2021 event, 6 samples exceeded the PAL for PFOA and the PAL for the sum of PFOS + PFOA. All samples collected were analyzed for 18 PFAS compounds using USEPA Method 537.1 in accordance with the SAP. A summary of detections and exceedances are provided in **Table 7** and a summary of PFOS and PFOA results are shown in **Figure 7**. Raw data is provided in **Attachment 2**.

- **PFBS** PFBS was detected in 9 samples, ranging from an estimated 1.74 J ng/L in sample WI-CV-1RW72-0421 to 229 ng/L in sample WI-CV-3RW10-0421. None of the detections of PFBS exceeded the RSL.
- **PFOS** PFOS was detected in 7 samples, ranging from an estimated 1.44 J ng/L in sample WI-CV-1RW23-0421 to 11.1 ng/L in sample WI-CV-2RW04-0421. None of the detections of PFOS exceeded the PAL.
- PFOA PFOA was detected in 9 samples, ranging from an estimated 1.1 J ng/L in sample WI-CV-1RW72-0421 to 346 ng/L in sample WI-CV-3RW11-0421. The PFOA concentrations in 6 samples (WI-CV-1RW01-0421, WI-CV-1RW07-0421, WI-CV-1RW90-0421, WI-CV-3RW11-0421, WI-CV-2RW02-0421, WI-CV-3RW10-0421) exceeded PAL for PFOA.

PFOS + PFOA – PFOS and PFOA were detected in 7 samples. The sum of PFOS + PFOA ranged from 14.69 ng/L in sample WI-CV-2RW04-0421 to 348 ng/L in sample WI-CV-3RW11-0421. The PFOS + PFOA concentrations in 6 samples (WI-CV-1RW01-0421, WI-CV-1RW07-0421, WI-CV-1RW90-0421, WI-CV-3RW11-0421, WI-CV-2RW02-0421, WI-CV-3RW10-0421) exceeded the PAL for PFOA+PFOS.

Data Quality Summary

No quality control deficiencies were found that resulted in rejected data points; all data are available for use. The Data Validation Summary Reports are provided in **Attachment 3**.

A double-blind proficiency test (PT) sample was analyzed during the spring 2021 sampling event. A third-party subcontractor provided a sample spiked with three PFAS compounds (PFBS, PFOA, and PFOS) of known concentrations in laboratory sample bottles. The PT sample was submitted to the laboratory in the same fashion as a field sample along with a corresponding FRB sample containing PT reagent water pre-preserved with Trizma. The PT sample was assigned a label consistent with other field samples to ensure a blind analysis. Recovery of the three spiked PFAS compounds met the acceptance criteria listed on the certificate of analysis provided by the PT provider. The lab reported PFBS at 38.4 ng/L with a certified value of 37.7 ng/L and acceptance range of 22.6-52.8 ng/L. PFOS was reported at 78.6 ng/L with a certified value of 75.2 ng/L and acceptance range of 45.1-105 ng/L. PFOA was reported by the lab at 43.4 ng/L with a certified value of 45.0 ng/L and acceptance range of 27.0-63.0 ng/L. Overall, the PT sample results met acceptance criteria.

Trend Analysis

This section provides a brief discussion of trends observed in drinking water samples collected at Ault Field, Area 6, and OLF Coupeville during the 5-year monitoring period since the initiation of PFAS drinking water sampling in 2016. Well trend graphs⁶ depicting PFOA, PFOS, and the sum of PFOS and PFOA from 2016 to 2021 are presented in **Attachment 4**. Mann-Kendall trend analysis (Mann, 1945; Kendall, 1975; Gilbert, 1987) was performed on the sum of PFOS and PFOA, PFOS, and PFOA for drinking water well locations with at least 4 detections over the course of the 5-year monitoring period. Summary statistics (mean, median, standard deviation, and coefficient of variation) were calculated using the Kaplan-Meier product-limit estimator (Kaplan and Meier 1958) for non-detects with the censoring limit set at the limit of detection.

The Mann-Kendall test is a statistical test widely used for the analysis of trend in the environmental sciences. The test is a nonparametric procedure used to assess if there is a monotonic upward or downward trend of the variable of interest over time. Results of the Mann-Kendall trend analysis are presented in **Tables 8, 9, and 10** and a detailed description of the statistical basis for Mann-Kendall trend evaluation is provided in **Attachment 5**. Figures showing individual parcels with historical detections, exceedances, and statistical trends are provided in **Attachment 6**.

Ault Field

Based on the drinking water well results from 2016 to 2021, temporal variability in PFOS and/or PFOA detections and exceedances at Ault Field is minimal and there is no apparent temporal trend in spatial distribution of PFOS and/or PFOA (in other words, the extent of PFOS and/or PFOA does not appear to be expanding). Mann-Kendall analysis was performed on 5 drinking water wells near Ault Field which have had at least 4 detections for the sum of PFOS and PFOA (**Table 8**), 4 drinking water wells near Ault Field which have had at least 4 detections for PFOS (**Table 9**), and 5 drinking water wells near Ault Field which have had at least 4 detections for PFOA (**Table 10**). The following are results of the Mann-Kendall analysis:

⁶ Individual trend graphs are not provided for drinking water wells with only one sample collected over the 5-year monitoring period.

• PFOS and PFOA sampling results in drinking water wells of residences adjacent to exceedances at Ault Field have either remained non-detect for PFOS and PFOA, the concentrations do not indicate a significant trend over the 5-year monitoring period, or there are not enough data to perform trend analysis.

Sum of PFOS and PFOA

- Two of the five drinking water wells (WI-AF-3RW41 and WI-AF-1RW32) indicate an increasing trend for the sum of PFOS and PFOA with greater than 95% confidence. The drinking water well associated with WI-AF-1RW32 has a historical exceedance for the sum of PFOS and PFOA.
- One of the five drinking water wells (WI-AF-1RW40) indicates a decreasing trend for the sum of PFOS and PFOA with greater than 95% confidence. The drinking water well associated with WI-AF-1RW40 has a historical exceedance for the sum of PFOS and PFOA.
- Two of the five drinking water wells (WI-AF-1RW28 and WI-AF-1RW12) do not indicate a statistically significant upward or downward trend for the sum of PFOS and PFOA.

PFOS

- Three of the four drinking water wells (WI-AF-1RW40, WI-AF-3RW41 and WI-AF-1RW32) indicate an
 increasing trend for PFOS with greater than 95% confidence. The drinking water well associated with WI-AF1RW32 has a historical exceedance for PFOS.
- One of the four drinking water wells (WI-AF-1RW12) does not indicate a statistically significant upward or downward trend for PFOS.

PFOA

- One of the five drinking water wells (WI-AF-1RW32) indicates an increasing trend for PFOA with greater than 95% confidence. The drinking water well associated with WI-AF-1RW32 has a historical exceedance for PFOA.
- One of the five drinking water wells (WI-AF-1RW40) indicates a decreasing trend for PFOA with greater than 95% confidence. The drinking water well associated with WI-AF-1RW40 has a historical exceedance for PFOA.
- Three of the five drinking water wells (WI-AF-1RW28, WI-AF-1RW12, and WI-AF-3RW41) do not indicate a statistically significant upward or downward trend for PFOA.

Area 6

Based on the drinking water well results from 2016 to 2021, spatial variability in PFOS and/or PFOA detections and exceedances at Area 6 is minimal. However, PFOS detections in 2 drinking water wells located on residences adjacent to exceedances indicate a significant increasing trend over the 5-year monitoring period which suggests that spatial plume expansion of the PFOS component may be occurring. In both drinking water wells with increasing trends for PFOS, the maximum PFOS detections are less than 17 ng/L, well below the USEPA lifetime health advisory of 70 ng/L. Mann-Kendall analysis was performed on 9 drinking water wells near Area 6 which have had at least 4 detections for the sum of PFOS and PFOA (**Table 8**), 9 drinking water wells near Area 6 which have had at least 4 detections for PFOS (**Table 9**), and 9 drinking water wells near Area 6 which have had at least 4 detections for PFOA (**Table 9**), and 9 drinking water wells near Area 6 which have had at least 4 detections for PFOA (**Table 9**), and 9 drinking water wells near Area 6 which have had at least 4 detections for PFOA (**Table 9**), and 9 drinking water wells near Area 6 which have had at least 4 detections for PFOA (**Table 9**). The following are results of the Mann-Kendall analysis:

- PFOA sampling results in drinking water wells of residences adjacent to exceedances at Area 6 do not indicate a significant increasing trend over the 5-year monitoring period.
- PFOS sampling results in 2 drinking water wells (WI-A06-RW04 and WI-A06-RW14) located on residences
 adjacent to exceedances at Area 6 indicate a significant increasing trend over the 5-year monitoring period,
 while all others do not indicate a significant trend.

Sum of PFOS and PFOA

All nine of the drinking water wells (WI-A06-RW03, WI-A06-RW04, WI-A06-RW05, WI-A06-RW08, WI-A06-RW14, WI-A06-RW18, WI-A06-RW19, WI-A06-RW20, WI-A06-RW24) do not indicate a statistically significant upward or downward trend. The drinking water wells associated with WI-A06-RW05, WI-A06-RW08, WI-A06-RW18, WI-A06-RW19, WI-A06-RW20, and WI-A06-RW24 have historical exceedances for the sum of PFOS and PFOA.

PFOS

- Two of the nine drinking water wells (WI-A06-RW04 and WI-A06-RW14) indicate an increasing trend for PFOS with greater than 95% confidence.
- Seven of the nine drinking water wells (WI-A06-RW03, WI-A06-RW05, WI-A06-RW08, WI-A06-RW18, WI-A06-RW19, WI-A06-RW20, and WI-A06-RW24) do not indicate a statistically significant upward or downward trend for PFOS. The drinking water wells associated with WI-A06-RW05, WI-A06-RW08, WI-A06-RW19, and WI-A06-RW24 have historical exceedances for PFOS.

PFOA

- Two of the nine drinking water wells (WI-A06-RW19 and WI-A06-RW20) indicate an increasing trend for PFOA with greater than 95% confidence.
- Seven of the nine drinking water wells (WI-A06-RW03, WI-A06-RW04, WI-A06-RW05, WI-A06-RW08, WI-A06-RW14, WI-A06-RW18, and WI-A06-RW24) do not indicate a statistically significant upward or downward trend for PFOA.

Outlying Landing Field Coupeville

Based on the drinking water well results from 2016 to 2021, spatial variability in PFOS and/or PFOA detections and exceedances at OLF Coupeville is minimal and there is no apparent temporal trend in spatial distribution of PFOS and/or PFOA (in other words, the extent of PFOS and/or PFOA does not appear to be expanding). Mann-Kendall analysis was performed on 11 drinking water wells near OLF Coupeville which have had at least 4 detections for the sum of PFOS and PFOA (Table 8), 5 drinking water wells near OLF Coupeville which have had at least 4 detections for PFOS (Table 9), and 11 drinking water wells near OLF Coupeville which have had at least 4 detections for PFOA (Table 10). The following are results of the Mann-Kendall analysis:

• PFOS and PFOA sampling results in drinking water wells of residences adjacent to exceedances at Coupeville have either remained non-detect for PFOS and PFOA, the concentrations do not indicate a significant trend over the 5-year monitoring period, or there are not enough data to perform trend analysis.

Sum of PFOS and PFOA

- One of the eleven drinking water wells (WI-CV-2RW02) indicates an increasing trend for the sum of PFOS and PFOA with greater than 95% confidence. The drinking water well associated with WI-CV-2RW02 has a historical exceedance for the sum of PFOS and PFOA.
- Six of the eleven drinking water wells (WI-CV-1RW01, WI-CV-1RW90, WI-CV-3RW11, WI-CV-1RW34, WI-CV-2RW06, and WI-CV-1RW27) indicate a decreasing trend for the sum of PFOS and PFOA with greater than 95% confidence. The drinking water wells associated with WI-CV-1RW01, WI-CV-1RW90, WI-CV-3RW11, WI-CV-1RW34, and WI-CV-2RW06 have historical exceedances for the sum of PFOS and PFOA.
- Four of the eleven drinking water wells (WI-CV-1RW07, WI-CV-3RW10, WI-CV-2RW04, and WI-CV-1RW23) do
 not indicate a statistically significant upward or downward trend. The drinking water wells associated with WI-CV-1RW07, WI-CV-3RW10, and WI-CV-1RW23 have historical exceedances for the sum of PFOS and PFOA.

PFOS

- One of the five drinking water wells (WI-CV-1RW90) indicates an increasing trend for PFOS with greater than 95% confidence.
- Four of the five drinking water wells (WI-CV-1RW07, WI-CV-2RW04, WI-CV-3RW10, and WI-CV-3RW11) do not indicate a statistically significant upward or downward trend for PFOS.

PFOA

- One of the eleven drinking water wells (WI-AF-2RW02) indicates an increasing trend for PFOA with greater than 95% confidence. The drinking water well associated with WI-AF-2RW02 has a historical exceedance for PFOA.
- Seven of the eleven drinking water wells (WI-CV-1RW01, WI-CV-1RW27, WI-CV-1RW34, WI-CV-1RW90, WI-CV-2RW04, WI-CV-2RW06, and WI-CV-3RW11) indicate a decreasing trend for PFOA with greater than 95% confidence. The drinking water wells associated with WI-CV-1RW01, WI-CV-1RW34, WI-CV-1RW90, WI-CV-2RW06, and WI-CV-3RW11 have historical exceedances for PFOA.
- Three of the eleven drinking water wells (WI-CV-1RW23, WI-CV-1RW27, and WI-CV-3RW10) do not indicate a statistically significant upward or downward trend for PFOA. The drinking water wells associated with WI-CV-1RW23, WI-CV-1RW27, and WI-CV-3RW10 have historical exceedances for PFOA.

Conclusions

The results of the continued biannual monitoring program for the fall 2020 and spring 2021 sampling events support the following conclusions:

- PFOS and/or PFOA concentrations in 13 off-Base drinking water wells continue to exceed the USEPA lifetime health advisory.
- PFOS and/or PFOA concentrations in 3 off-Base drinking water wells with historical exceedances were below the USEPA lifetime health advisory during the monitoring period.
- PFOS and/or PFOA concentrations in 24 off-Base drinking water wells continue to be below the USEPA lifetime health advisory.
- PFBS concentrations in one drinking water well near Ault Field exceeded the USEPA tapwater RSL (USEPA, 2021). As stated in the Project Action Limits section, no actions were taken based on the PFBS exceedance alone.
- Trend analysis over the monitoring period indicates that there are both increasing and decreasing trends for
 the sum of PFOS and PFOA, PFOS, and PFOA concentrations in certain drinking water wells near Ault Field and
 OLF Coupeville, but not in wells on parcels adjacent to the exceedances. Because there are no statistically
 significant increasing or decreasing trends in drinking water wells on parcels adjacent to exceedances, there is
 no indication of spatial or temporal trends suggesting plume migration or seasonal fluctuation for the sum of
 PFOS and PFOA, PFOS, and PFOA in drinking water wells near Ault Field or OLF Coupeville.
- Trend analysis over the monitoring period indicates that there are both increasing and decreasing trends for the sum of PFOS and PFOA and PFOA concentrations in certain drinking water wells near Area 6, but not in wells on parcels adjacent to the exceedances. Because there are no statistically significant increasing or decreasing trends in drinking water wells on parcels adjacent to exceedances, there is no indication of spatial or temporal trends suggesting plume migration or seasonal fluctuation for the sum of PFOS and PFOA and PFOA in drinking water wells near Area 6.
- Trend analysis of PFOS indicates that two drinking water wells adjacent to exceedances at Area 6 exhibit an
 increasing trend for PFOS detections below the lifetime health advisory, which suggests that spatial plume
 expansion of the PFOS component may be occurring. The maximum concentrations are well below the USEPA

lifetime health advisory with maximum concentrations of 7.37 ng/L (WI-A06-RW04) and 16.6 ng/L (WI-A06-RW14) and yield nonparametric Theil-Sen slope estimates of 1.9 ng/L per year (WI-A06-RW04) and 3.2 ng/L (WI-A06-RW14) per year. Assuming the increasing trend remains constant, neither location would exceed the lifetime health advisory within the next 17 years.

 The current frequency of drinking water sampling of twice per calendar year is sufficient for monitoring of drinking water wells.

Due to the continued detection of PFOS and/or PFOA in exceedance of USEPA lifetime health advisories in drinking water wells near NAS Whidbey Island, further investigation is ongoing to evaluate the on-Base source for detections in off-Base drinking water to evaluate offsite migration pathways of PFAS from Ault Field, Area 6 and OLF Coupeville. Off-Base investigation is ongoing to further determine the temporal and spatial variability and overall trends of PFAS in off-Base drinking water wells with previous PFAS detections and wells adjacent to PFAS exceedances. In accordance with the SAP, residences served by drinking water wells with PFAS exceedances will continue to receive alternate water sources until a long-term solution can be implemented.

Recommendations

Based upon the conclusions, the following path forward is recommended until a long-term solution is implemented or the Navy has remediated the PFOA/PFOS source and plume:

- Continue conducting biannual monitoring of residences with drinking water wells with PFAS detections and residences adjacent to PFOS and/or PFOA exceedances.
- Continue analyzing the samples for at least the 18 PFAS compounds listed in Method 537.1; the analyte list
 may be expanded as necessary in the future in accordance with Department of Defense policy.
- Reevaluate the continuation of drinking water sampling for wells that have had historical PFAS detections but more recently have had several consecutive non-detect results.

References

ALS Environmental. 2016. Analytical Report for Service Request No. K161172, Naval Air Station Outlying Field Coupeville, Coupeville, Washington. October.

CH2M HILL, Inc. (CH2M). 2021a. *Draft Phase 2 Site Inspection Report for Per- and Polyfluoralkyl Substances, Ault Field, Naval Air Station Whidbey Island, Oak Harbor, Washington*. June.

CH2M. 2021b. Draft Final Supplemental Site Inspection Report for Per-Polyfluoroalkyl Substances, Outlying Landing Field Coupeville, Naval Air Station Whidbey Island, Washington. July.

CH2M. 2020a. Final Sampling and Analysis Plan, Investigation of Per- and Polyfluoralkyl Substances in Off-Base Drinking Water, Ault Field, Area 6, and Outlying Landing Field Coupeville, Naval Air Station Whidbey Island Oak Harbor, Washington. April.

CH2M. 2020b. Evaluation of Per- and Polyfluoroalkyl Substances, 1,4 Dioxane, and Vinyl Chloride in Groundwater and Drinking Water, Ault Field, Area 6 Naval Air Station Whidbey Island, Oak Harbor, Washington. June.

CH2M. 2019a. Evaluation of Time-Critical Removal Action, Point-of-Use Treatment 12-Week Use Monitoring, Outlying Landing Field Coupeville, Naval Air Station Whidbey Island, Oak Harbor, Washington. April.

CH2M. 2019b. Results of Investigation of Per- and Polyfluoroalkyl Substances in Off-Base Drinking Water— Ault Field, Naval Air Station Whidbey Island, Washington. September.

CH2M. 2019c. Results of Investigation of Per- and Polyfluoroalkyl Substances in Off-Base Drinking Water—Outlying Landing Field Coupeville, Naval Air Station Whidbey Island, Coupeville, Washington. April.

CH2M. 2019d. Final Sampling and Analysis Plan Supplemental Site Inspection, Outlying Landing Field Coupeville, Naval Air Station Whidbey Island, Oak Harbor, Washington. August.

CH2M. 2019e. *Technical Memorandum Evaluation of Per – and Polyfluoroalkyl Substances in Groundwater, Ault Field, Naval Air Station Whidbey Island, Oak Harbor, Washington.* Final. March.

CH2M. 2018a. Preliminary Assessment for Per-and Polyfluoroalkyl Substances (PFAS), Ault Field, Naval Air Station Whidbey Island, Oak Harbor, Washington. November.

CH2M. 2018b. Final Sampling and Analysis Plan Addendum Investigation of Per- and Polyfluoroalkyl Substances in Drinking Water, Ault Field and Outlying Landing Field Coupeville, Naval Air Station Whidbey Island, Washington. October.

CH2M. 2017a. Final Sampling and Analysis Plan Investigation of Perfluorinated Compounds in Drinking Water, Naval Air Station Whidbey Island. January.

CH2M. 2017b. Final Sampling and Analysis Plan, Investigation of Per- and Polyfluoroalkyl Substances in Drinking Water, Ault Field and Outlying Landing Field Coupeville, Naval Air Station Whidbey Island, Oak Harbor and Coupeville, Washington. November.

Deputy of the Navy Office of the Assistant Secretary Energy, Installations, and Environment (DASN [E]). 2016a. Policy Memo: Perfluorinated Compounds (PFCs) Drinking Water System Requirement. June 14.

Department of the Navy (Navy). 1994. Final Remedial Investigation Report for Operable Unit 3, Naval Air Station Whidbey Island. Prepared for Engineering Field Activity Northwest, Naval Facilities Engineering Command by URS Consultants Under Contract No. N62474-89-D-9295, CTO 0074. January.

Gilbert, R.O. 1987. Statistical Methods for Environmental Pollution Monitoring. Wiley, New York.

Kaplan, E.L. and O. Meier. 1958. Nonparametric Estimation from Incomplete Observations. *Journal of the American Statistical Association*, 53, 457-481.

Kendall, M.G. 1975. Rank Correlation Techniques, 4th ed. Charles Griffen. London.

Mann, H.B. 1945. Nonparametric Tests Against Trend. Econometrica, 13, 245-259.

Department of the Navy (Navy). 2014. *Perfluorinated Compounds (PFCs) – An Emerging Environmental Issue*. October 21.

Navy. 2016a. Summary Report, Groundwater Sampling for Perfluorinated Compounds, Hangar 5 and Areas 16 and 31, NAS Whidbey, Oak Harbor, Washington. Prepared for Naval Facilities Engineering Command Northwest by MMEC Group under Contract. No. N62473-12-D-2012, CTP JP02. April 14.

Navy. 2016b. Perfluorinated Compounds (PFCs) Drinking Water System Testing Requirement. June 14.

Navy. 2016c. Perfluorinated Compounds/Perfluoroakyl Substances (PFC/PFAS) – Identification of Potential Areas of Concern (AOCs). June 20.

Polenz, M., S. Slaughter, and G. Thorsen (Polenz et al.). 2005. *Geologic Map of the Coupeville and Part of the Port Townsend North 7.5-minute Quadrangles, Island County, Washington*. June.

Washington Department of Ecology well database. Accessed 2016.

https://fortress.wa.gov/ecy/wellconstruction/map/WCLSWebMap/default.aspx

United States Environmental Protection Agency (USEPA). 2016a. *Drinking Water Health Advisory for Perfluorooctanoic Acid (PFOA)*. EPA 822-R-16-005. Office of Water. May.

USEPA. 2016b. *Drinking Water Health Advisory for Perfluorooctane Sulfonate (PFOS)*. EPA 822-R-16-004. Office of Water. May.

USEPA. 2021. Provisional Peer-Reviewed Toxicity Values for Perfluorobutane Sulfonic Acid (PFBS) and Related Compound Potassium Perfluorobutane Sulfonate. EPA/690/R-21/001F. May.

URS Consultants (URS). 1993. Remedial Investigation, Operable Unit, 1 Naval Air Station Whidbey Island, Oak Harbor, Washington. Poulsbo, Washington. June.

Tables

Table 1. Total Wells Sampled 2016-2021 Summary

Results of Investigation of Per- and Polyfluoroalkyl Substances in Off-Base Drinking Water—Ault Field, Area 6, and Outlying Landing Field Coupeville, November 2020 to April 2021

	Drinking Water Wells Sampled 2016-2021
Ault Field	150
Area 6	20
Coupeville	116
Total	286

Table 2. Ault Field Sample Summary

Results of Investigation of Per- and Polyfluoroalkyl Substances in Off-Base Drinking Water—Ault Field, Area 6, and Outlying Landing Field Coupeville, November 2020 to April 2021

Station ID	Sample ID	Sample Date/Time	QC Sample ID	Well Water Use
Fall 2020				
WI-AF-1RW01	WI-AF-1RW01-1120	11/12/20 14:20	WI-AF-1FB01-1120	Drinking
WI-AF-1RW12	WI-AF-1RW12-1120	11/10/20 16:10	WI-AF-1FB12-1120	Drinking
VVI-AF-TRVVTZ	WI-AF-1RW12P-1120	11/10/20 16:15	VVI-AF-1FD12-1120	Drinking
WI-AF-1RW25	WI-AF-1RW25-1220	12/30/20 11:35	WI-AF-1FB25-1120	Drinking
WI-AF-1RW28	WI-AF-1RW28-1120	11/12/20 12:55	WI-AF-1FB28-1120	Drinking
WI-AF-1RW32	WI-AF-1RW32-1120	11/10/20 7:55	WI-AF-1FB32-1120	Drinking
WI-AF-1RW33	WI-AF-1RW33-1120	11/10/20 10:10	WI-AF-1FB33-1120	Drinking
WI-AF-1RW40	WI-AF-1RW40-1120	11/10/20 9:10	WI-AF-1FB40-1120	Drinking
WI-AF-1RW51	WI-AF-1RW51-1120	11/18/20 14:00	WI-AF-1FB51-1120	Drinking
WI-AF-1RW68	WI-AF-1RW68-1120	11/10/20 14:10	WI-AF-1FB68-1120	Drinking
WI-AF-3RW18	WI-AF-3RW18-1220	12/30/20 11:00	WI-AF-3FB18-1120	Drinking
WI-AF-3RW41	WI-AF-3RW41-1120	11/10/20 13:05	WI-AF-3FB41-1120	Drinking
VVI-AL-SKVV41	WI-AF-3RW41P-1120	11/10/20 13:10	VVI-AF-3FD41-1120	Drinking
Spring 2021				
WI-AF-1RW01	WI-AF-1RW01-0421	4/13/21 14:01	WI-AF-1FB01-0421	Drinking
WI-AF-1RW12	WI-AF-1RW12-0421	4/13/21 9:12	WI-AF-1FB12-0421	Drinking
VVI-AI - 11(VV 12	WI-AF-1RW12P-0421	4/13/21 9:14	VVI-AI - 11 D12-0421	Drinking
WI-AF-1RW25	WI-AF-1RW25-0421	4/15/21 11:43	WI-AF-1FB25-0421	Drinking
WI-AF-1RW28	WI-AF-1RW28-0421	4/13/21 10:19	WI-AF-1FB28-0421	Drinking
WI-AF-1RW32	WI-AF-1RW32-0421	4/16/21 12:39	WI-AF-1FB32-0421	Drinking
WI-AF-1RW33	WI-AF-1RW33-0421	4/13/21 10:02	WI-AF-1FB33-0421	Drinking
WI-AF-1RW40	WI-AF-1RW40-0421	4/13/21 15:03	WI-AF-1FB40-0421	Drinking
WI-AF-1RW51	WI-AF-1RW51-0421	4/16/21 14:15	WI-AF-1FB51-0421	Drinking
WI-AF-1RW68	WI-AF-1RW68-0421	4/13/21 8:15	WI-AF-1FB68-0421	Drinking
WI-AF-3RW18	WI-AF-3RW18-0421	4/15/21 8:47	WI-AF-3FB18-0421	Drinking
WI-AF-3RW41	WI-AF-3RW41-0421	4/13/21 16:07	WI-AF-3FB41-0421	Drinking
VVI-71 -21/VV4 I	WI-AF-3RW41P-0421	4/13/21 16:09	VVI-AI -3I D4 I-042 I	Drinking

Notes:

AF - Ault Field

Table 3. Area 6 Sample Summary

Results of Investigation of Per- and Polyfluoroalkyl Substances in Off-Base Drinking Water—Ault Field, Area 6, and Outlying Landing Field Coupeville, November 2020 to April 2021

Station ID	Sample ID	Sample Date/Time	QC Sample ID	Well Water Use
Fall 2020				
WI-A06-RW03	WI-A06-RW03-1120	11/12/20 16:05	WI-A06-FB03-1120	Drinking
VVI-AUU-KVVU3	WI-A06-RW03P-1120	11/12/20 16:10	WI-AUG-FBUS-112U	Drinking
WI-A06-RW04	WI-A06-RW04-1120	11/12/20 16:20	WI-A06-FB04-1120	Drinking
WI-A06-RW05	WI-A06-RW05-1120	11/12/20 15:35	WI-A06-FB05-1120	Drinking
WI-A06-RW14	WI-A06-RW14-1120	11/12/20 11:30	WI-A06-FB14-1120	Drinking
WI-A06-RW18	WI-A06-RW18-1120	11/18/20 12:55	WI-A06-FB18-1120	Drinking
WI-A06-RW19	WI-A06-RW19-1120	11/10/20 11:10	WI-A06-FB19-1120	Drinking
WI-A06-RW20	WI-A06-RW20-1120	11/18/20 14:35	WI-A06-FB20-1120	Drinking
WI-A06-RW24	WI-A06-RW24-1120	11/10/20 15:00	WI-A06-FB24-1120	Drinking
Spring 2021				
WI-A06-RW03	WI-A06-RW03-0421	4/13/21 13:20	WI-A06-FB03-0421	Drinking
VVI-A00-KVV03	WI-A06-RW03P-0421	4/13/21 13:22	WI-A00-I D03-042 I	Drinking
WI-A06-RW04	WI-A06-RW04-0421	4/13/21 13:07	WI-A06-FB04-0421	Drinking
WI-A06-RW05	WI-A06-RW05-0421	4/15/21 9:15	WI-A06-FB05-0421	Drinking
WI-A06-RW08	WI-A06-RW08-0421	4/16/21 13:46	WI-A06-FB08-0421	Drinking
WI-A06-RW14	WI-A06-RW14-0421	4/15/21 12:07	WI-A06-FB14-0421	Drinking
WI-A06-RW19	WI-A06-RW19-0421	4/16/21 13:25	WI-A06-FB19-0421	Drinking
WI-A06-RW20	WI-A06-RW20-0421	4/15/21 9:32	WI-A06-FB20-0421	Drinking
WI-A06-RW24	WI-A06-RW24-0421	4/15/21 9:50	WI-A06-FB24-0421	Drinking

Notes:

A06 - Area 6

Table 4. OLF Coupeville Sample Summary

Results of Investigation of Per- and Polyfluoroalkyl Substances in Off-Base Drinking Water—Ault Field, Area 6, and Outlying Landing Field Coupeville, November 2020 to April 2021

Station ID	Sample ID	Sample Date/Time	QC Sample ID	Well Water Use
Fall 2020				
WI-CV-1RW01	WI-CV-1RW01-1120	11/9/2020 12:55	WI-CV-1FB01-1120	Drinking
WI-CV-1RW07	WI-CV-1RW07-1120	11/9/2020 13:40	WI-CV-1FB07-1120	Drinking
VVI-C V- 1 K VV O /	WI-CV-1RW07P-1120	11/9/2020 13:45	VVI-CV-1FD07-1120	Drinking
WI-CV-1RW14	WI-CV-1RW14-1120	11/11/2020 14:10	WI-CV-1FB14-1120	Drinking
WI-CV-1RW22	WI-CV-1RW22-1120	11/11/2020 15:05	WI-CV-1FB22-1120	Drinking
WI-CV-1RW23	WI-CV-1RW23-1120	11/11/2020 10:10	WI-CV-1FB23-1120	Drinking
WI-CV-1RW25	WI-CV-1RW25-1120	11/11/2020 9:30	WI-CV-1FB25-1120	Drinking
WI-CV-1RW26	WI-CV-1RW26-1120	11/11/2020 9:50	WI-CV-1FB26-1120	Drinking
VVI-CV-1KVV20	WI-CV-1RW26P-1120	11/11/2020 9:55	VVI-CV-1FD20-1120	Drinking
WI-CV-1RW27	WI-CV-1RW27-1120	11/11/2020 9:10	WI-CV-1FB27-1120	Drinking
WI-CV-1RW34	WI-CV-1RW34-1120	11/9/2020 12:40	WI-CV-1FB34-1120	Drinking
WI-CV-1RW37	WI-CV-1RW37-1120	11/13/2020 10:15	WI-CV-1FB37-1120	Drinking
WI-CV-1RW40	WI-CV-1RW40-1120	11/11/2020 13:10	WI-CV-1FB40-1120	Drinking
WI-CV-1RW72	WI-CV-1RW72-1120	11/18/2020 10:15	WI-CV-1FB72-1120	Drinking
WI-CV-1RW90	WI-CV-1RW90-1120	11/11/2020 16:05	WI-CV-1FB90-1120	Drinking
VVI-CV-1KVV9U	WI-CV-1RW90P-1120	11/11/2020 16:10	VVI-CV-1FD9U-112U	Drinking
WI-CV-2RW02	WI-CV-2RW02-1120	11/13/2020 14:20	WI-CV-2FB02-1120	Drinking
WI-CV-2RW04	WI-CV-2RW04-1120	11/13/2020 9:05	WI-CV-2FB04-1120	Drinking
WI-CV-3RW07	WI-CV-3RW07-1120	11/13/2020 11:15	WI-CV-3FB07-1120	Drinking
WI-CV-3RW10	WI-CV-3RW10-1120	11/9/2020 10:10	WI-CV-3FB10-1120	Drinking
WI-CV-3RW11	WI-CV-3RW11-1120	11/11/2020 11:00	WI-CV-3FB11-1120	Drinking
VVI-CV-SIXVVII	WI-CV-3RW11P-1120	11/11/2020 11:05	VVI-CV-31 D11-1120	Drinking
WI-CV-3RW17	WI-CV-3RW17-1120	11/9/2020 13:55	WI-CV-3FB17-1120	Drinking
WI-CV-3RW18	WI-CV-3RW18-1120	11/18/2020 11:15	WI-CV-3FB18-1120	Drinking
Spring 2021				
WI-CV-1RW01	WI-CV-1RW01-0421	4/12/21 10:31	WI-CV-1FB01-0421	Drinking
WI-CV-1RW07	WI-CV-1RW07-0421	4/12/21 10:53	WI-CV-1FB07-0421	Drinking
VVI-C V-11VVO7	WI-CV-1RW07P-0421	4/12/21 10:54		Drinking
WI-CV-1RW14	WI-CV-1RW14-0421	4/12/21 14:17	WI-CV-1FB14-0421	Drinking
WI-CV-1RW22	WI-CV-1RW22-0421	4/14/21 10:25	WI-CV-1FB22-0421	Drinking
WI-CV-1RW23	WI-CV-1RW23-0421	4/14/21 9:09	WI-CV-1FB23-0421	Drinking
WI-CV-1RW25	WI-CV-1RW25-0421	4/14/21 8:31	WI-CV-1FB25-0421	Drinking
WI-CV-1RW26	WI-CV-1RW26-0421	4/14/21 8:45	WI-CV-1FB26-0421	Drinking
	WI-CV-1RW26P-0421	4/14/21 8:47	OV 11 DZO 07Z1	Drinking
WI-CV-1RW27	WI-CV-1RW27-0421	4/14/21 8:16	WI-CV-1FB27-0421	Drinking
WI-CV-1RW37	WI-CV-1RW37-0421	4/16/21 10:41	WI-CV-1FB37-0421	Drinking
WI-CV-1RW40	WI-CV-1RW40-0421	4/14/21 13:11	WI-CV-1FB40-0421	Drinking
WI-CV-1RW67	WI-CV-1RW67-0421	4/14/21 11:42	WI-CV-1FB67-0421	Drinking
WI-CV-1RW72	WI-CV-1RW72-0421	4/12/21 16:08	WI-CV-1FB72-0421	Drinking
WI-CV-1RW90	WI-CV-1RW90-0421	4/21/21 15:50	WI-CV-1FB90-0421	Drinking
WI-CV-2RW02	WI-CV-2RW02-0421	4/14/21 15:33	WI-CV-2FB02-0421	Drinking
WI-CV-2RW04	WI-CV-2RW04-0421	4/12/21 14:39	WI-CV-2FB04-0421	Drinking

Table 4. OLF Coupeville Sample Summary

Results of Investigation of Per- and Polyfluoroalkyl Substances in Off-Base Drinking Water—Ault Field, Area 6, and Outlying Landing Field Coupeville, November 2020 to April 2021

Station ID	Sample ID	Sample Date/Time	QC Sample ID	Well Water Use
WI-CV-3RW07	WI-CV-3RW07-0421	4/14/21 14:20	WI-CV-3FB07-0421	Drinking
WI-CV-3RW10	WI-CV-3RW10-0421	4/14/21 14:00	WI-CV-3FB10-0421	Drinking
WI-CV-3RW11	WI-CV-3RW11-0421	4/16/21 9:09	WI-CV-3FB11-0421	Drinking
VVI-C V-3IVV I I	WI-CV-3RW11P-0421	4/16/21 9:11	VVI-CV-31 D11-0421	Drinking
WI-CV-3RW17	WI-CV-3RW17-0421	4/12/21 11:05	WI-CV-3FB17-0421	Drinking
WI-CV-3RW18	WI-CV-3RW18-0421	4/16/21 10:19	WI-CV-3FB18-0421	Drinking

Notes:

CV - Coupeville

Table 5. Detections of PFAS in Drinking Water

Results of Investigation of Per- and Polyfluoroalkyl Substances in Off-Base Drinking Water—Ault Field, Area 6, and Outlying Landing Field Coupeville, November 2020 to April 2021

Station ID	LICEDA Lifetime Lleelth	LICEDA DOLLIO	WI-AF	-1RW32	WI-AF-	1RW40	WI-AF-	WI-AF-1RW12		
Sample ID	USEPA Lifetime Health Advisory (May 2016)	USEPA RSL HQ = 0.1 (May 2021)	WI-AF-1RW32-1120	WI-AF-1RW32-0421	WI-AF-1RW40-1120	WI-AF-1RW40-0421	WI-AF-1RW12-1120	WI-AF-1RW12-0421		
Sample Date	Advisory (ividy 2010)	0.1 (IVIdy 2021)	11/10/20	11/10/20 04/16/21		11/10/20 04/13/21		04/13/21		
Chemical Name										
Semivolatile Organic Compounds (NG/L)										
Perfluorobutanesulfonic acid (PFBS)		600	1580	1170	1.6 J	1.15 J	1.58 J	2.49		
Perfluorooctane Sulfonate (PFOS)	70		43100 J	46800	3.78	3.91	1.72 J	2.63		
Perfluorooctanoic acid (PFOA)	70		289	306	5.6	3.20	2.35	6.88		
PFOA + PFOS ¹	70		43389	47106	9.38	7.11	4.07	9.51		

Notes:

Shading indicates detections

Bold indicates detection above lifetime health advisory or RSL

AF - Ault Field

J - Analyte present, value may or may not be accurate or precise

U - The material was analyzed for, but not detected

NG/L - Nanograms per liter

ND - Not detected

HQ - Hazard quotient

Table 5. Detections of PFAS in Drinking Water

Results of Investigation of Per- and Polyfluoroalkyl Substances in Off-Base Drinking Water—Ault Field, Area 6, and Outlying Landing Field Coupeville, November 2020 to April 2021

Station ID	USEPA Lifetime Health	LICEDA DOLLIO	WI-AF-1RW28			1RW33	WI-AF-	3RW41	WI-AF-1RW25
Sample ID	Advisory (May 2016)		WI-AF-1RW28-1120	WI-AF-1RW28-0421	WI-AF-1RW33-1120	WI-AF-1RW33-0421	WI-AF-3RW41-1120	WI-AF-3RW41-0421	WI-AF-1RW25-0421
Sample Date	Advisory (iviay 2010)	0.1 (IVIAY 2021)	11/12/20	04/13/21	11/10/20	04/13/21	11/10/20	04/13/21	04/15/21
Chemical Name									
Semivolatile Organic Compounds (NG/L)									
Perfluorobutanesulfonic acid (PFBS)		600	2.72	2.62	63.7	88.6	50.5	55.3	0.839 J
Perfluorooctane Sulfonate (PFOS)	70		0.961 J	0.969 J	ND	ND	14.1	17.7	ND
Perfluorooctanoic acid (PFOA)	70		31.4	37.3	ND	ND	4.39	4.8	ND
PFOA + PFOS ¹	70		32.36	38	ND	ND	18.5	22.50	ND

Notes:

Shading indicates detections

Bold indicates detection above lifetime health advisory or RSL

AF - Ault Field

J - Analyte present, value may or may not be accurate or precise

U - The material was analyzed for, but not detected

NG/L - Nanograms per liter

ND - Not detected

HQ - Hazard quotient

Table 6. Detections of PFAS in Drinking Water

Results of Investigation of Per- and Polyfluoroalkyl Substances in Off-Base Drinking Water—Ault Field, Area 6, and Outlying Landing Field Coupeville, November 2020 to April 2021

Station ID	USEPA Lifetime	USEPA RSL HQ = 0.1		WI-A06	6-RW03		WI-A06-RW04		
Sample ID	Health Advisory		WI-A06-RW03-1120	WI-A06-RW03P-1120	WI-A06-RW03-0421	WI-A06-RW03P-0421	WI-A06-RW04-1120	WI-A06-RW04-0421	
Sample Date	(May 2016)	(May 2021)	11/12/20	11/12/20	04/13/21	04/13/21	11/12/20	04/13/21	
Chemical Name									
Semivolatile Organic Compounds (NG/L)									
Perfluorobutanesulfonic acid (PFBS)		600	35.2	34.5	43	40.7	32.5	40.1	
Perfluorooctane Sulfonate (PFOS)	70		15.4	15.7	16.5	16.3	5.81	7.37	
Perfluorooctanoic acid (PFOA)	70		37.2	35.1	36.4	36.3	6.23	7.15	
PFOA + PFOS [†]	70		52.6	50.8	52.9	52.6	12.04	14.52	

Notes:

Shading indicates detections

Bold indicates detection above lifetime health advisory

A06 - Area 6

J - Analyte present, value may or may not be accurate or precise

U - The material was analyzed for, but not detected

NG/L - Nanograms per liter ND - Not detected

HQ - Hazard quotient

¹ PFOS and PFOA are summed only if both PFOS and PFOA are detected in the sample.

Table 6. Detections of PFAS in Drinking Water

Results of Investigation of Per- and Polyfluoroalkyl Substances in Off-Base Drinking Water—Ault Field, Area 6, and Outlying Landing Field Coupeville, November 2020 to April 2021

Station ID Sample ID Sample Date	USEPA Lifetime Health Advisory (May 2016)	USEPA RSL HQ = 0.1 (May 2021)	WI-A06 WI-A06-RW05-1120 11/12/20			WI-A06-RW08 WI-A06-RW14-1120 WI-A06-RW16/21 11/12/20		WI-A06-RW18 WI-A06-RW18-1120 11/18/20
Chemical Name								
Semivolatile Organic Compounds (NG/L)								
Perfluorobutanesulfonic acid (PFBS)		600	20.6	23.7	22	55.9	62.5	22.9
Perfluorooctane Sulfonate (PFOS)	70		62.3	64.2	82.1	14.4	16.6	18.6
Perfluorooctanoic acid (PFOA)	70		53.5	48.7	25.1	24.2	27.0	25.5
PFOA + PFOS'	70		115.8	112.9	107.2	38.6	43.6	44.1

Notes:

Shading indicates detections

Bold indicates detection above lifetime health advisory

A06 - Area 6

J - Analyte present, value may or may not be accurate or precise

U - The material was analyzed for, but not detected

NG/L - Nanograms per liter ND - Not detected

HQ - Hazard quotient

¹ PFOS and PFOA are summed only if both PFOS and PFOA are detected in the sample.

Table 6. Detections of PFAS in Drinking Water

Results of Investigation of Per- and Polyfluoroalkyl Substances in Off-Base Drinking Water—Ault Field, Area 6, and Outlying Landing Field Coupeville, November 2020 to April 2021

Station ID	USEPA Lifetime	USEPA RSL HQ = 0.1	WI-A06	o-RW19	WI-A06	5-RW20	WI-A0	6-RW24
Sample ID	Health Advisory		WI-A06-RW19-1120	WI-A06-RW19-0421	WI-A06-RW20-1120	WI-A06-RW20-0421	WI-A06-RW24-1120	WI-A06-RW24-0421
Sample Date	(May 2016)	(May 2021)	11/10/20	04/16/21	11/18/20	04/15/21	11/10/20	04/15/21
Chemical Name								
Semivolatile Organic Compounds (NG/L)								
Perfluorobutanesulfonic acid (PFBS)		600	55.3	65.6	18.6	23.7	22	29
Perfluorooctane Sulfonate (PFOS)	70		89.3	99.0	27.4	32.5	206	245
Perfluorooctanoic acid (PFOA)	70		46.5	48.6	46.4	50.1	52.1	57.2
PFOA + PFOS'	70		135.8	147.6	74	83	258.1	302.2

Notes:

Shading indicates detections

Bold indicates detection above lifetime health advisory

A06 - Area 6

J - Analyte present, value may or may not be accurate or precise

U - The material was analyzed for, but not detected

NG/L - Nanograms per liter ND - Not detected

HQ - Hazard quotient

¹ PFOS and PFOA are summed only if both PFOS and PFOA are detected in the sample.

Table 7. Detections of PFAS in Drinking Water

Results of Investigation of Per- and Polyfluoroalkyl Substances in Off-Base Drinking Water—Ault Field, Area 6, and Outlying Landing Field Coupeville, November 2020 to April 2021

Station ID	USEPA Lifetime	USEPA RSL	WI-CV-	WI-CV-1RW01		WI-C\	/-1RW07		WI-CV-1RW23		
Sample ID	Health Advisory	HQ = 0.1	WI-CV-1RW01-1120	WI-CV-1RW01-0421	WI-CV-1RW07-1120	WI-CV-1RW07P-1120	WI-CV-1RW07-0421	WI-CV-1RW07P-0421	WI-CV-1RW23-1120	WI-CV-1RW23-0421	
Sample Date	(May 2016)	(May 2021)	11/09/20	04/12/21	11/09/20	11/09/20	04/12/21	04/12/21	11/11/20	04/14/21	
Chemical Name											
Semivolatile Organic Compounds (NG/L)											
Perfluorobutanesulfonic acid (PFBS)		600	24.1	27.7	32.7	30.6	32.3	32.4	16.3	20.6	
Perfluorooctane Sulfonate (PFOS)	70		2.75	2.89	2.2	1.95 J	2.32	2.27	1.51 J	1.44 J	
Perfluorooctanoic acid (PFOA)	70		271	248	231	219	240	243	57.9	66.3	
PFOA + PFOS'	70		274	251	233	221	242	245	59.4	67.7	

Notes:

Shading indicates detections

Bold indicates detection above lifetime health advisory

CV - Coupeville

J - Analyte present, value may or may not be accurate or precise
U - The material was analyzed for, but not detected
NG/L - Nanograms per liter
ND - Not detected

HQ - Hazard quotient

-- - Results pending

Table 7. Detections of PFAS in Drinking Water

Results of Investigation of Per- and Polyfluoroalkyl Substances in Off-Base Drinking Water—Ault Field, Area 6, and Outlying Landing Field Coupeville, November 2020 to April 2021

Station ID	USEPA Lifetime USEPA RSL W		RSL WI-CV-1RW34 WI-CV-1RW72				WI-CV-1RW90		WI-CV-2RW02	
Sample ID	Health Advisory	HQ = 0.1	WI-CV-1RW34-1120	WI-CV-1RW72-1120	WI-CV-1RW72-0421	WI-CV-1RW90-1120	WI-CV-1RW90P-1120	WI-CV-1RW90-0421	WI-CV-2RW02-1120	WI-CV-2RW02-0421
Sample Date	(May 2016)	(May 2021)	11/09/20	11/18/20	04/12/21	11/11/20	11/11/20	04/21/21	11/13/20	04/14/21
Chemical Name										
Semivolatile Organic Compounds (NG/L)										
Perfluorobutanesulfonic acid (PFBS)		600	112	1.59 J	1.74 J	41.5	41.8	41.3	19.8	25.6
Perfluorooctane Sulfonate (PFOS)	70		ND	ND	ND	10.3	10.2	9.28	ND	ND
Perfluorooctanoic acid (PFOA)	70		332	1.18 J	1.1 J	169	165	161	263	298
PFOA + PFOS ¹	70		ND	ND	ND	179	175	170	ND	ND

Notes:

Shading indicates detections

Bold indicates detection above lifetime health advisory

CV - Coupeville

J - Analyte present, value may or may not be accurate or precise
U - The material was analyzed for, but not detected
NG/L - Nanograms per liter
ND - Not detected

HQ - Hazard quotient

-- - Results pending

Table 7. Detections of PFAS in Drinking Water

Results of Investigation of Per- and Polyfluoroalkyl Substances in Off-Base Drinking Water—Ault Field, Area 6, and Outlying Landing Field Coupeville, November 2020 to April 2021

Station ID	USEPA Lifetime	USEPA RSL	WI-CV-	-2RW04	WI-CV-	-3RW10	WI-CV-3RW11					
Sample ID	Health Advisory	HQ = 0.1	WI-CV-2RW04-1120	WI-CV-2RW04-0421	WI-CV-3RW10-1120	WI-CV-3RW10-0421	WI-CV-3RW11-1120	WI-CV-3RW11P-1120	WI-CV-3RW11-0421	WI-CV-3RW11P-0421		
Sample Date	(May 2016)	(May 2021)	11/13/20	04/12/21	11/09/20	04/14/21	11/11/20	11/11/20	04/16/21	04/16/21		
Chemical Name												
Semivolatile Organic Compounds (NG/L)												
Perfluorobutanesulfonic acid (PFBS)		600	17.2	9.04	190	229	32.9	30.7	33.5	33		
Perfluorooctane Sulfonate (PFOS)	70		21.6	11.1	2.12	2.4	1.92 J	1.5 J	1.66 J	1.85 J		
Perfluorooctanoic acid (PFOA)	70		10.8	3.59	106	133	396	384	346	375		
PFOA + PFOS ¹	70		32.4	14.7	108	135	398	386	348	377		

Notes:

Shading indicates detections

Bold indicates detection above lifetime health advisory

CV - Coupeville

J - Analyte present, value may or may not be accurate or precise
U - The material was analyzed for, but not detected
NG/L - Nanograms per liter
ND - Not detected

HQ - Hazard quotient

-- - Results pending

Table 8. Results of Mann-Kendall Analysis - PFOS + PFOA

Results of Investigation of Per- and Polyfluoroalkyl Substances in Off-Base Drinking Water—Ault Field, Area 6, and Outlying Landing Field Coupeville, November 2020 to April 2021

Drinking Water Well	Samples Collected	PFOS and/or PFOA Detections	% Detected	Minimum PFOS + PFOA Detection	Maximum PFOS + PFOA Detection	Mean	Median	Standard Deviation (SD)	Coefficient of Variation (CV)	Most Recent PFOS + PFOA Detection	Most Recent Sample Month	Mann-Kendall Test Statistic (S)	Calculated Probability (p-value)	Slope Result	Trend	Stability
WI-A06-RW03	5	5	100	35.49	60.2	49.678	52.9	9.226	0.186	52.9	21-Apr	3	0.325	67.5% (+)	No Trend	Stable
WI-A06-RW04	5	5	100	6.92	35.31	15.622	12.04	11.37	0.728	14.52	21-Apr	4	0.242	75.8% (+)	No Trend	Stable
WI-A06-RW05	6	6	100	97.1	150.7	118.45	114.35	17.785	0.15	112.9	21-Apr	-3	0.36	64% (-)	No Trend	Stable
WI-A06-RW08	4	4	100	103.6	126.9	110.45	105.65	11.082	0.1	107.2	21-Apr	2	0.375	62.5% (+)	No Trend	Stable
WI-A06-RW14	5	5	100	29.48	62.67	42.51	38.6	12.362	0.291	43.6	21-Apr	4	0.242	75.8% (+)	No Trend	Stable
WI-A06-RW18	5	5	100	35.2	73.8	48.54	44.1	14.703	0.303	44.1	20-Nov	-3	0.325	67.5% (-)	No Trend	Stable
WI-A06-RW19	6	6	100	119.4	147.6	135	139.55	12.534	0.093	147.6	21-Apr	7	0.136	86.4% (+)	No Trend	Stable
WI-A06-RW20	5	5	100	73.1	82.6	76.58	74.2	4.141	0.054	82.6	21-Apr	4	0.242	75.8% (+)	No Trend	Stable
WI-A06-RW24	4	4	100	233.9	302.2	262.25	256.45	28.708	0.109	302.2	21-Apr	4	0.167	83.3% (+)	No Trend	Stable
WI-AF-1RW12	6	6	100	4.07	10.1	7.157	6.855	2.398	0.335	9.51	21-Apr	1	0.5	50% (+)	No Trend	Stable
WI-AF-1RW28	8	8	100	28.8	38.2	31.438	30.25	3.216	0.102	38.2	21-Apr	4	0.36	64% (+)	No Trend	Stable
WI-AF-1RW32	8	8	100	543	47106	18895.375	7908.5	19835.851	1.05	47106	21-Apr	22	0.002	13263.201 99.8% (sig +)	Increasing	
WI-AF-1RW40	8	8	100	7.15	73.1	27.362	21.15	22.041	0.806	7.15	21-Apr	-26	0	-12.005 100% (sig -)	Decreasing	
WI-AF-3RW41	8	8	100	9.03	23	15.954	14.95	4.988	0.313	22.5	21-Apr	22	0.002	3.389 99.8% (sig +)	Increasing	
WI-CV-1RW01	9	9	100	250	443	359.556	352	80.444	0.224	250	21-Apr	-25	0.0045	-51.499 99.6% (sig -)	Decreasing	
WI-CV-1RW07	9	9	100	96.1	335	199.233	222	78.985	0.396	246	21-Apr	4	0.381	61.9% (+)	No Trend	Stable
WI-CV-1RW23	9	9	100	55	70.9	63.511	63.5	4.952	0.078	67.7	21-Apr	0	0.54	46% (+)	No Trend	Stable
WI-CV-1RW27	5	5	100	25.7	38	33.62	36.8	5.57	0.166	25.7	19-Apr	-8	0.042	-6.267 95.8% (sig -)	Decreasing	
WI-CV-1RW34	8	8	100	301	660	457.625	407	138.593	0.303	332	20-Nov	-16	0.031	-80.728 96.9% (sig -)	Decreasing	
WI-CV-1RW90	8	8	100	170	239	193.875	184	24.521	0.126	170	21-Apr	-16	0.031	-13.636 96.9% (sig -)	Decreasing	
WI-CV-2RW02	8	8	100	138	302	222	221.5	63.108	0.284	298	21-Apr	16	0.031	36.513 96.9% (sig +)	Increasing	
WI-CV-2RW04	9	9	100	4.96	45.9	25.862	28.5	12.463	0.482	14.6	21-Apr	-12	0.13	87% (-)	No Trend	Stable
WI-CV-2RW06	7	7	100	153	233	190.286	182	32.679	0.172	153	20-May	-17	0.005	-24.11 99.5% (sig -)	Decreasing	
WI-CV-3RW10	9	9	100	62	135	100.822	97.8	25.183	0.25	135	21-Apr	2	0.46	54% (+)	No Trend	Stable
WI-CV-3RW11	9	9	100	297	633	486.667	515	117.481	0.241	376	21-Apr	-30	0	-65.973 100% (sig -)	Decreasing	

Notes:

Shading indicates detections and mean/median concentrations above the health advisory.

A06 - Area 6 AF - Ault Field CV - Coupeville

Table 9. Results of Mann-Kendall Analysis - PFOS

Results of Investigation of Per- and Polyfluoroalkyl Substances in Off-Base Drinking Water—Ault Field, Area 6, and Outlying Landing Field Coupeville, November 2020 to April 2021

Drinking Water Well	Samples Collected	PFOS Detections	% Detected	Minimum PFOS Detection	Maximum PFOS Detection	Mean	Median	Standard Deviation (SD)	Coefficient of Variation (CV)	Most Recent PFOS Detection	Most Recent Sample Month	t Mann- Kendall Test Statistic (S)	Calculated Probability (p-value)	Slope	Result	Trend	Stability
WI-A06-RW03	5	5	100	7.59	17.2	14.138	15.7	3.8879	0.275	16.5	Apr-2021	4	0.242		75.8% (+)	No Trend	Stable
WI-A06-RW04	5	5	100	2.21	7.37	4.7	5.34	2.1619	0.46	7.37	Apr-2021	8	0.042	1.8537	95.8% (sig +)	Increasing	
WI-A06-RW05	6	6	100	56.2	95.3	69.7	64.15	14.1063	0.2024	64.2	Apr-2021	-3	0.36		64% (-)	No Trend	Stable
WI-A06-RW08	4	4	100	78.2	95.7	84.525	82.1	7.6735	0.0908	82.1	Apr-2021	1	0.5		50% (+)	No Trend	Stable
WI-A06-RW14	5	5	100	7.68	16.6	12.17	13.4	3.8023	0.3124	16.6	Apr-2021	10	0.008	3.1925	99.2% (sig +)	Increasing	
WI-A06-RW18	5	5	100	12.6	44.7	22.14	18	12.8272	0.5794	18.6	Nov-2020	-2	0.408		59.2% (-)	No Trend	Stable
WI-A06-RW19	6	6	100	73.8	99	87.5667	90.3	10.7677	0.123	99	Apr-2021	9	0.068		93.2% (+)	No Trend	Stable
WI-A06-RW20	5	5	100	27.4	32.5	29.82	30.5	2.1649	0.0726	32.5	Apr-2021	2	0.408		59.2% (+)	No Trend	Stable
WI-A06-RW24	4	4	100	189	245	216.25	215.5	24.1575	0.1117	245	Apr-2021	2	0.375		62.5% (+)	No Trend	Stable
WI-AF-1RW12	8	5	63	1.28	3.55	2.28	3.09	0.7814	0.3427	2.63	Apr-2021	5	0.317		68.3% (+)	No Trend	Stable
WI-AF-1RW32	8	8	100	538	46800	18773.375	7860	19706.2297	1.0497	46800	Apr-2021	22	0.002	13174.7075	99.8% (sig +)	Increasing	
WI-AF-1RW40	8	6	75	1.10	4.12	3.28	3.86	1.0394	0.3167	3.91	Apr-2021	15	0.0425	1.025	95.8% (sig +)	Increasing	
WI-AF-3RW41	8	8	100	4.01	17.7	10.97	10.4	5.0293	0.4585	17.7	Apr-2021	22	0.002	3.7383	99.8% (sig +)	Increasing	
WI-CV-1RW07	8	4	50	1.04	3.24	2.05	4.05	0.8022	0.3918	3.24	Apr-2021	14	0.054		94.6% (+)	No Trend	Stable
WI-CV-1RW90	8	8	100	3.28	10.5	6.76	6.575	3.2647	0.4829	9.28	Apr-2021	20	0.007	2.2032	99.3% (sig +)	Increasing	
WI-CV-2RW04	9	8	89	11.10	29.6	16.93	17.6	6.8217	0.403	11.10	Apr-2021	-10	0.179		82.1% (-)	No Trend	Stable
WI-CV-3RW10	9	5	56	1.18	2.41	1.91	2.41	0.432	0.2262	2.41	Apr-2021	14	0.09		91% (+)	No Trend	Stable
WI-CV-3RW11	9	6	67	1.20	43	6.17	1.92	13.0241	2.1109	1.85	Apr-2021	3	0.4205		58% (+)	No Trend	Not Stable

Notes:

Shading indicates detections and mean/median concentrations above the health advisory.

A06 - Area 6 AF - Ault Field CV - Coupeville

Table 10. Results of Mann-Kendall Analysis - PFOA
Results of Investigation of Per- and Polyfluoroalkyl Substances in
Off-Base Drinking Water—Ault Field, Area 6, and Outlying Landing Field Coupeville,
November 2020 to April 2021

Drinking Water Well	Samples Collected	PFOA Detections	% Detected	Minimum PFOA Detection	Maximum PFOA Detection	Mean	Median	Standard Deviation (SD)	Coefficient of Variation (CV)	Most Recent PFOA Detection	Most Recent Sample Month	Mann-Kendall Test Statistic (S)	Calculated Probability (p-value)	Slope	Result	Trend	Stability
WI-A06-RW03	5	5	100	27.9	37.2	34.24	36.4	3.8669	0.1129	36.4	Apr-2021	4	0.242		75.8% (+)	No Trend	Stable
WI-A06-RW04	5	5	100	3.86	7.15	5.074	4.15	1.5141	0.2984	7.15	Apr-2021	6	0.117		88.3% (+)	No Trend	Stable
WI-A06-RW05	6	6	100	48.7	57.7	53.9167	54.45	3.2493	0.0603	48.7	Apr-2021	-9	0.068		93.2% (-)	No Trend	Stable
WI-A06-RW08	4	4	100	25.1	31.2	27.575	27	2.8895	0.1048	25.1	Apr-2021	-2	0.375		62.5% (-)	No Trend	Stable
WI-A06-RW14	5	5	100	21.8	27	24.52	24.8	1.858	0.0758	27	Apr-2021	5	0.1795		82% (+)	No Trend	Stable
WI-A06-RW18	5	5	100	24.5	29.1	26.78	26.1	2.0229	0.0755	25.5	Nov-2020	-4	0.242		75.8% (-)	No Trend	Stable
WI-A06-RW19	6	6	100	41.4	48.6	45.5333	46	2.4031	0.0528	48.6	Apr-2021	11	0.028	1.2033	97.2% (sig +)	Increasing	
WI-A06-RW20	5	5	100	43.7	50.1	46.76	46.4	2.5076	0.0536	50.1	Apr-2021	8	0.042	2.0199	95.8% (sig +)	Increasing	
WI-A06-RW24	4	4	100	44.9	57.2	51.8	52.55	5.1088	0.0986	57.2	Apr-2021	2	0.375		62.5% (+)	No Trend	Stable
WI-AF-1RW12	8	6	75	2.35	6.88	4.7775	5.36	1.6566	0.3468	6.88	Apr-2021	1	0.5		50% (+)	No Trend	Stable
WI-AF-1RW28	8	8	100	28.4	37.3	31.1125	30.25	3.0154	0.0969	37.3	Apr-2021	0	0.548		45.2% (+)	No Trend	Stable
WI-AF-1RW32	8	8	100	5.99	306	122.35	48.9	129.4133	1.0577	306	Apr-2021	24	0.001	86.4371	99.9% (sig +)	Increasing	
WI-AF-1RW40	8	8	100	3.24	73.1	24.9138	17.65	23.5833	0.9466	3.24	Apr-2021	-26	0	-12.7324	100% (sig -)	Decreasing	
WI-AF-3RW41	8	8	100	4.39	6.13	5.03	4.875	0.601	0.1195	4.8	Apr-2021	-6	0.274		72.6% (-)	No Trend	Stable
WI-CV-1RW01	9	9	100			359	352	81.1095	0.2259	248	Apr-2021	-25	0.0045	-52.0534	99.6% (sig -)	Decreasing	
WI-CV-1RW07	9	9	100	96.1	334	198.4556	221	78.4106	0.3951	243	Apr-2021	4	0.381		61.9% (+)	No Trend	Stable
WI-CV-1RW23	9	9	100	55	70.9	63.0333	63.5	5.1286	0.0814	66.3	Apr-2021	0	0.54		46% (+)	No Trend	Stable
WI-CV-1RW27	5	5	100	25.7	38	33.62	36.8	5.5697	0.1657	25.7	Apr-2019	-8	0.042	-6.267	95.8% (sig -)	Decreasing	
WI-CV-1RW34	8	8	100	301	660	457.625	407	138.5929	0.3029	332	Nov-2020	-16	0.031		96.9% (sig -)	Decreasing	
WI-CV-1RW90	8	8	100	161	236	187.5	174.5	26.7795	0.1428	161	Apr-2021	-17	0.0235	-15.1718	97.7% (sig -)	Decreasing	
WI-CV-2RW02	8	8	100	138	302	222	221.5	63.1076	0.2843	298	Apr-2021	16	0.031	34.2615	96.9% (sig +)	Increasing	
WI-CV-2RW04	9	9	100	3.59	16.3	9.5089	9.55	4.6296	0.4869	3.59	Apr-2021	-18	0.038	-2.2384	96.2% (sig -)	Decreasing	
WI-CV-2RW06	7	7	100	153	233	190.2857	182	32.6788	0.1717	153	May-2020	-17	0.005	-24.1097	99.5% (sig -)	Decreasing	
WI-CV-3RW10	9	9	100	62	133	99.9111	95.7	24.7859	0.2481	133	Apr-2021	2	0.46		54% (+)	No Trend	Stable
WI-CV-3RW11	9	9	100	296	611	481.3333	515	111.6703	0.232	375	Apr-2021	-28	0.001	-62.4644	99.9% (sig -)	Decreasing	

Notes:

Shading indicates detections and mean/median concentrations above the health advisory.

A06 - Area 6

AF - Ault Field

CV - Coupeville

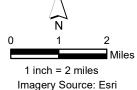
Figures

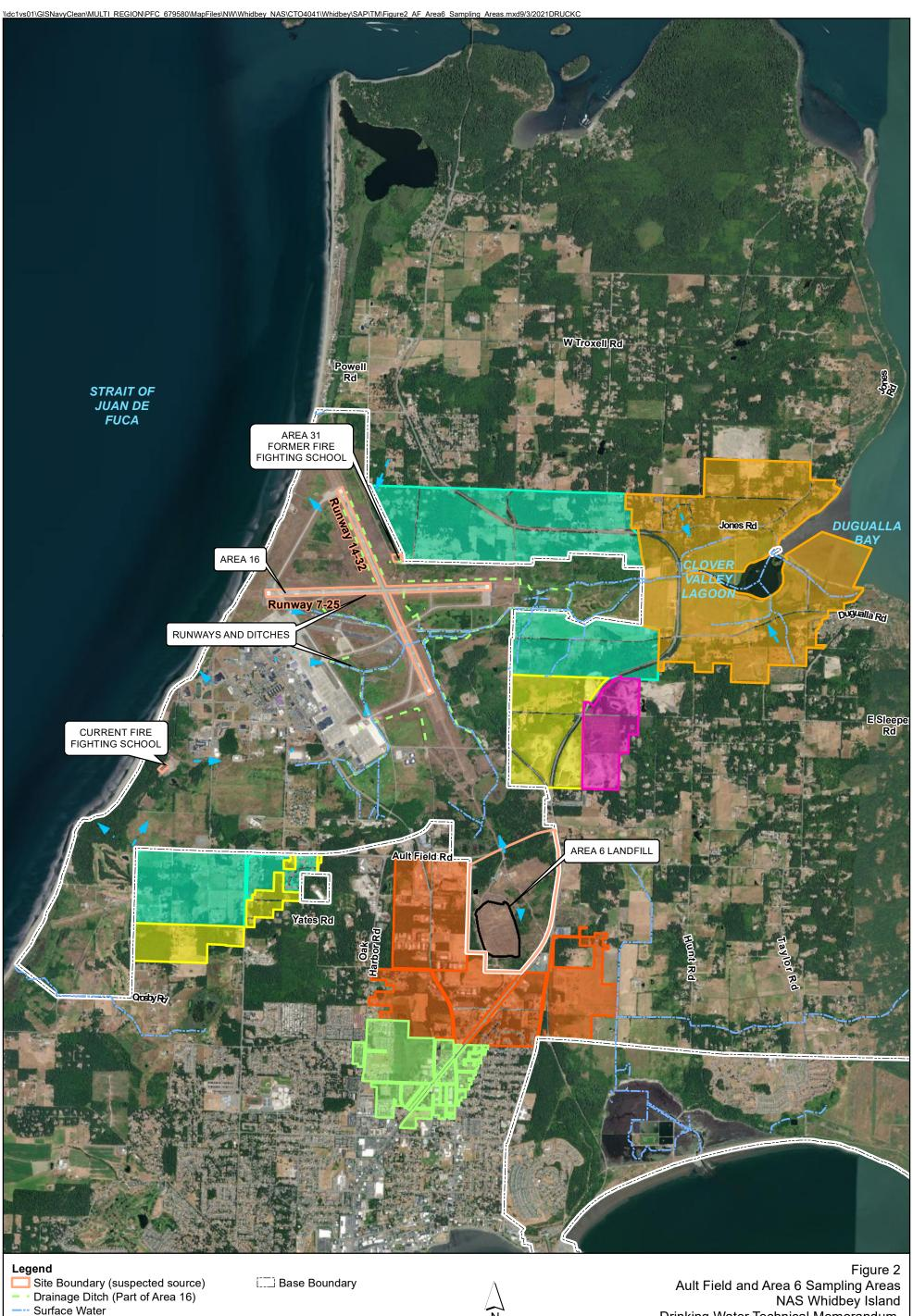


NAS - Naval Air Station OLF - Outlying Landing Field

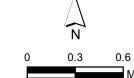
Important Local Road

Base Boundary





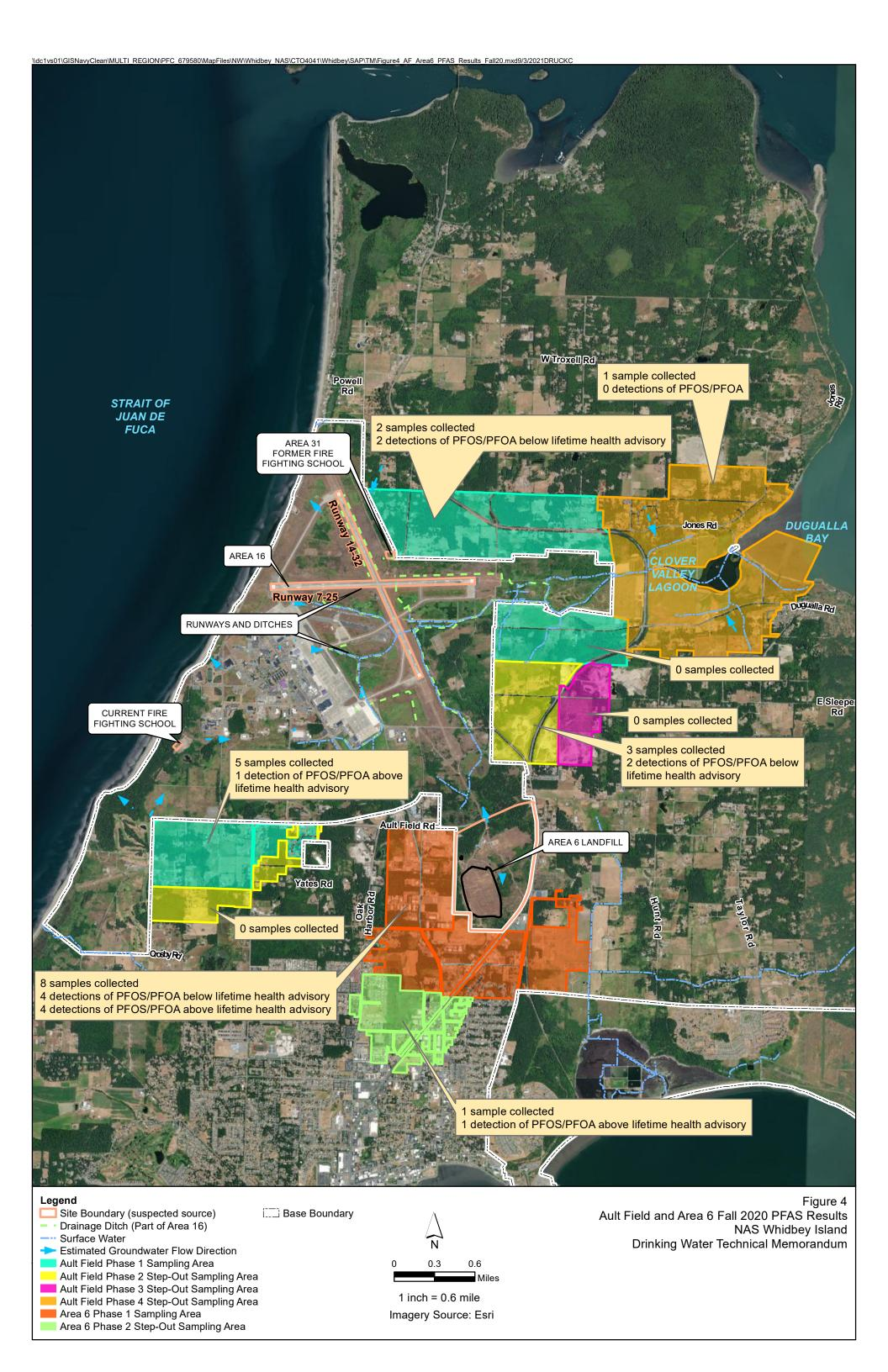
- Surface WaterEstimated Groundwater Flow Direction
- Ault Field Phase 1 Sampling Area
 - Ault Field Phase 2 Step-Out Sampling Area
- Ault Field Phase 3 Step-Out Sampling Area
 Ault Field Phase 4 Step-Out Sampling Area
- Area 6 Phase 1 Sampling Area
- Area 6 Phase 2 Step-Out Sampling Area

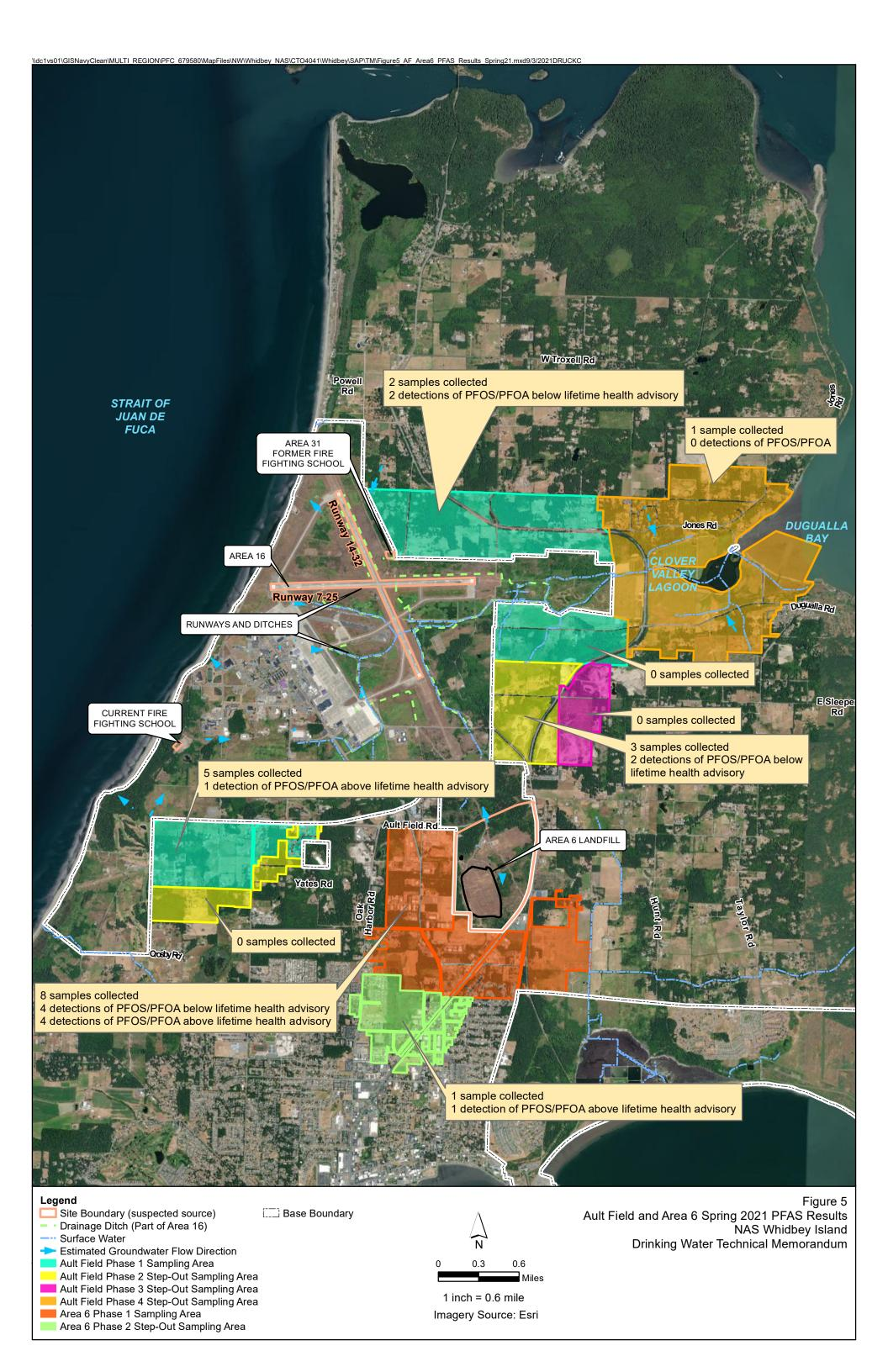


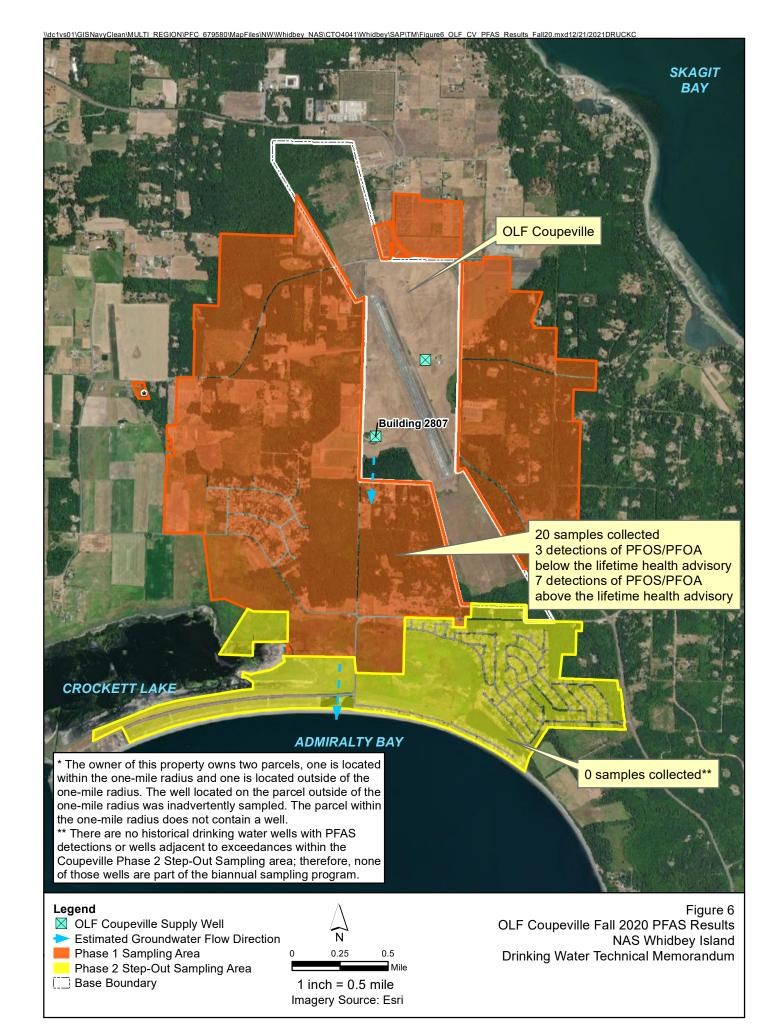
1 inch = 0.6 mile Imagery Source: Esri Figure 2
Ault Field and Area 6 Sampling Areas
NAS Whidbey Island
Drinking Water Technical Memorandum,
October 2017 to April 2019

1 inch = 0.5 mile Imagery Source: Esri

Base Boundary







Attachment 1 Chains-of-Custody

Vista Analytical Labo	ratory		CHAIN	OF	CI	JS	ΙΟΙ	Υ			For Laboratory Use Only Work Order #: Storage ID: TAT Stands					Temp: Storage Secured: Yes No		
Project ID: <u>9000NVT8</u>			PO#: 14801	021	<u>. </u>		Sample	 sr:	G.	Gardner, T. Cha (name)	lmer		TAT chect on	Standard Rush (sur X 14 d	rcharge	21 days may apply) 7 days S	pecify:	
Relinquished by (printed name	and signat.	ire)	// Date		Tim		R	eceive	d by (printed name and sign	nature)				-34-9-	Date	Time	
mChalmers Relinquished by (printed name	and signatu	ure)	Date Date	20	Time	00	Re	sceive	d by (printed name and sign	ature)					Date	Time	
SHIP TO: Vista Analytical Li 1104 Windfield W El Dorado Hills, C (916) 673-1520 * ATTN: Martha I	ay A 95762 Fax (916) 6	73-0106	Method of Shipment: FedEx Tracking No.:	Add	Analys		iner(s)	Colle	/33	1/5//	FAS DI		/334	///	Westrod 537 IDW	ONN		
Sample ID	Date	Time	Location/ Sample Description		AUS PURY	9/4	\$ \ \ \ \ \ \ \ \ \ \ \ \ \ \ \ \ \ \ \	NOS STATES	31.17	A Dreft Land of the Contract o	/«	PON SCH	2818 UE	il di		Comment		
WI-A06-RW14-1120	11/12/2020	11:30	Drinking Water	2	PP	DW		T					X			20.		
VI-A06-FB14-1120	11/12/2020	11:30	Drinking Water	2	PP	DW							X			3		
VI-AF-1RW28-1120	11/12/2020	12:55	Drinking Water	2	PP	DW							X					
VI-AF-1RW28-1120-MS	11/12/2020	12:55	Drinking Water	2	PP	DW							Х					
VI-AF-1RW28-1120-MSD	11/12/2020	12:55	Drinking Water	2	PP	DW							Х					
WI-AF-1FB28-1120	11/12/2020	12:55	Drinking Water	2	PP	DW							Х					
WI-AF-1RW01-1120	11/12/2020	14:20	Drinking Water	2	PP	DW							X					
VI-AF-1FB01-1120	11/12/2020	14:20	Drinking Water	2	PP	DW							X			A STATE OF THE STA		
WI-A06-RW05-1120	11/12/2020	15:35	Drinking Water	2	PP	DW							X					
WI-A06-RW05-1120-MS	11/12/2020	15:35	Drinking Water	2	PP	DW							X					
Special Instructions/Comments:							=			SEND CUMENTATION D RESULTS TO:	Comp Add	ress: City:	CH2M 41-76	Collins Hill (Jacob 8-3615 collins@ia		com		
Container Types: P= HDPE, PJ= PY= Polypropylene, O = Other,	HDPE Jar		Bottle Preserva TZ = Trizma:	tion Ty	pe:		_			Matrix Types: AQ = Ac SL = Sludge, SO = Soil,	Pt E Jueous, [mail: _g DW = Dri	inger.c	collins@ja er, EF = Effluen	ıt, PP = F		= Sedime	

Vista Analytical Labor	atory		CHAIN ()F	Cl	JS	ТО	DY			For Laboratory Use Only Work Order #: Storage ID: TAT Standard:				Temp: Storage Secured:	Yes No 🗆
Project ID: 9000NVT8			PO#:148010	215			Sam	pler:	G. G	ardner, T. Chaln (name)	ners		iT eck one):	Rush (surcharge	21 days may apply) 7 days Spe	ecify:
Relinquished by (printed name	and signatu	ire)	Date 11/16/	. /	Time			Receive	ed by (rinted name and signa	ture)				Date	Time
NG IMEVS Relinquished by (printed name	and signatu	Y/L	Date Date	20	Time	60	U	Receive	ed by (rinted name and signa	ture)				Date	Time
SHIP TO: Vista Analytical La 1104 Windfield Wa EI Dorado Hills, C/ (916) 673-1520 * F ATTN: Martha M	y A 95762 ax (916) 67	73-0106	Method of Shipment: FedEx Tracking No.:	SC		Conta	niner(and a second	//358//	AS by colopius		1 2 1 1 1 1 1 1 1 1 1 1 1 1 1 1 1 1 1 1	EP A METTO	Total	
Sample ID	Date	Time	Location/ Sample Description	/	usnit!	4 A	art Pr	OMPFOS OMPFOS	37	ADIR OTHER SES	Story.	ACHES!	3	/	Comments	
WI-A06-RW05-1120-MSD	11/12/2020	15:35	Drinking Water	2	PP	DW							X			
WI-A06-FB05-1120	11/12/2020	15:35	Drinking Water	2	PP	DW						_	X			
VI-A06-RW03-1120	11/12/2020	16:05	Drinking Water	2	PP	DW					\perp	_	Х			
WI-A06-RW03P-1120	11/12/2020	16:10	Drinking Water	2	PP	DW						_	X			
WI-A06-FB03-1120	11/12/2020	16:05	Drinking Water	2	PP	DW						_	X			
WI-A06-RW04-1120	11/12/2020	16:20	Drinking Water	2	PP	DW							X			
WI-A06-FB04-1120	11/12/2020	16:20	Drinking Water	2	PP	DW		+	-		++	+	х			
		-														
												- G	nger C	Collins		
Special Instructions/Comments:							_			SEND CUMENTATION D RESULTS TO:		y: Cl		ill (Jacobs)		

Rev. Date: 8/16/2019

Bottle Preservation Type:

Container Types: P= HDPE, PJ= HDPE Jar

ID: LR-537COC

Phone: 541-768-3615
Email: ginger.collins@jacobs.com

Matrix Types: AQ = Aqueous, DW = Drinking Water, EF = Effluent, PP = Pulp/Paper, SD = Sediment,

SL = Sludge, SO = Soil, WW = Wastewater, B = Blood/Serum, O = Other.

990	
60	Vista
	Analytical Laboratory

Vista Analytical Lab	oratory		CHAIN	OF	CU	ST	OD	Υ			For Laboratory Use Only Work Order #: Storage ID: TAT Stands				Storage Secured: Yes No		
roject ID: 9000NVT	3		PO#:14801	0215			ampler		G. G	ardner, T. Cha	lmers	100000000000000000000000000000000000000		Standard: Rush (surci	21 da narge may app	oly)	cify:
											•						
elinquished by (printed nam	e and signatu	ire)	Date	Ī	Time		Re	ceived	by (pr	nted name and sign	ature)				Date		Time
elinquished by (printed nam	e and signatu	ire)	Date		Time		Re	ceived	by (pr	nted name and sign	ature)			V	Date		Time
SHIP TO: Vista Analytical I 1104 Windfield V El Dorado Hills, (916) 673-1520 ATTN: Martha	Vay CA 95762 Fax (916) 6	73-0106	Method of Shipment: FedEx Tracking No.:	Add	Analysis (Contair	er(s)			//55//	FAS DI OPE		July 1		e trody orty)	7	and the second
Sample ID	Date	Time	Location/ Sample Description	1/	ANSWER TYPE	y set	2 404	SECRETA	613 LIE	Oren Line OTHER	1 /stol	JEUR S	13/11/3	Jan 19 19 19 19 19 19 19 19 19 19 19 19 19	Comr	ments	,
I-CV-2RW04-1120	11/13/2020	09:05	Drinking Water	2		DW	Ť				TT		X				
-CV-2FB04-1120	11/13/2020	09:05	Drinking Water	2	PP	DW			П				Х				
-CV-1RW37-1120	11/13/2020	10:15	Drinking Water	2	PP	DW							X				
-CV-1FB37-1120	11/13/2020	10:15	Drinking Water	2	PP	DW							X				
-CV-3RW07-1120	11/13/2020	11:15	Drinking Water	2	PP	DW							X				
-CV-3FB07-1120	11/13/2020	11:15	Drinking Water	2	PP	DW							Х				
I-CV-2RW02-1120	11/13/2020	14:20	Drinking Water	2	PP	DW			\sqcup		\perp		X				
I-CV-2FB02-1120	11/13/2020	14:20	Drinking Water	2	PP	DW	_		Н		\bot		Х				
				_	\sqcup	-		-	\vdash		\perp	_	-				
												بل		- 111			
cial Instructions/Comments:	,						_			SEND UMENTATION RESULTS TO:	Compar	y: C	nger 12M I	Collins Hill (Jacob	s)		
							_				Phor			3-3615 collins@ja	cobs.com		
ntainer Types: P= HDPE, PJ Polypropylene, O = Other;			Bottle Preserva TZ = Trizma:		pe:					latrix Types: AQ = A L = Sludge, SO = Soil	Contract Con		(300 E (300 C (300	are controlled to	a transfer and the same	per, SD	= Sediment,
LR-537COC			Rev. No. 1		-	ev. Da	te: 8	1/16/20	10						Page	: 10	11

Vista Analytical Labor	atory	*	CHAIN	OF	Cl	JST	ODY			Work Ord		se Only	Ten	np:
Project ID: 9000NVT8			PO#: 14801	0215		s	ampler:	on C	nalmers (name)		TAT (check o	Standard: ne): Rush (sur X 14 d		
Relinquished by (printed name	and signatu	Mure)	14/2 Date	1	30 Time		Receiv	ved by (prir	ited name and sign	ature)			Date	Time
Relinquished by (printed name	and signatu	ire)	Date		Time		Receiv	ved by (prin	ited name and sign	ature)	Y		Date	Time
SHIP TO: Vista Analytical La 1104 Windfield Wa El Dorado Hills, C/ (916) 673-1520 * F ATTN: Martha N	ay A 95762 Fax (916) 67	73-0106	Method of Shipment: FedEx Tracking No.:	Add	Analys	is(es) Re				AS Isolope division		EP	Metrod orty)	
	1				/.	//		\$12 LE	at later of the	Stratyle Har	02/842	;;\s\;		
Sample ID	Date	Time	Location/ Sample Description		JERUTY .	Pa Area	SEON SEO	RAPITATION OF THE PARTY OF THE	of 11 Certain	STATE BEOLIFE	od produ		Con	nments
IRW25-1220	Date 12/30/20	(135	Sample Description	2	P	DW	* FON SON	82 \$1 1 1 1 1 1 1 1 1 1 1 1 1 1 1 1 1 1 1	dilicing of the state of the st	PEON'S	X	Preserva		ments Trizma
F-1RW25-1220 AF-1FB25-1220	12/30/20	(135	Sample Description IRW25 IRW25	2	P	DW DW	PEOPLE CO	galfination of the state of the	of the state of th	PEON'S	X X	Preserva		
F-19W25-1220 AF-1FB25-1220 IF-1RW25-1220-M	12/30/20	(135 1135 1135	IRW25 IRW25 IRW25	222	PP	DW DW	, surfice	8 4 1 1 1 1 1 1 1 1 1 1 1 1 1 1 1 1 1 1	of light of the state of the st	graphe the graphity	L X	Preserva		
F-1RW25-1220 AF-1FB25-1220 IF-1RW25-1220-MSD F-1RW25-1220-MSD	12/30/20	(135 1135 1135	Sample Description [RW25] RW25] RW25 [RW25	222	PP	0W 0W 0W 0W 0W	FOLIPEO P		ortice of the state of the stat	graphe are	X X	Preserva		
F-1RW25-1220 AF-1FB25-1220-M F-1RW25-1220-MSD F-1RW25-1220-MSD F-3RW18-1220	12/30/20	(135 1135 1135	IRW25 IRW25 IRW25	222	PP	DW DW	, south		at ticketh of the of the office of the offic	REPORTE	X X	Preserva		
F-1RW25-1220 AF-1FB25-1220-M F-1RW25-1220-M F-1RW25-1220-MSD F-3RW18-1220 AF-3RW18-1220	12/30/20	(135 1135 1135 1135 1100	Sample Description [RW25] 1 RW25 1 RW25 1 RW25 3 RW18	2222	P P P	53 53 53 53 53 53	/ (0) (0) (0) (0) (0) (0) (0) (0) (0) (0)		STEERS AND	property (SOUTH	X X	Preserva	ed with	Trizma TC 1/4/21
F-19W25-1220 AF-1FB25-1220-M IF-1RW25-1220-MSD F-1RW25-1220-MSD IF-3RW18-1220 AF-3RW18-1220	12/30/20	(135 1135 1135 1135 1100	Sample Description [RW25] RW25] RW25 [RW25	222	P P P	0W 0W 0W 0W 0W	/ (c)		STEETH OF HERE	ROLL S	X X	Preserve	ed with	Trizma TC 1/4/21
F-1RW25-1220 AF-1FB25-1220-M F-1RW25-1220-MSD F-1RW25-1220-MSD F-3RW18-1220 AF-3RW18-1220	12/30/20	(135 1135 1135 1135 1100	Sample Description [RW25] 1 RW25 1 RW25 1 RW25 3 RW18	2222	P P P	53 53 53 53 53 53	484.87		STEETH OTHER BOOK	Treating to the state of the st	X X	Preserva	ed with	Trizma TC 1/4/21
F-1RW25-1220 AF-1FB25-1220-M F-1RW25-1220-MSD F-1RW25-1220-MSD F-3RW18-1220 AF-3RW18-1220	12/30/20	(135 1135 1135 1135 1100	Sample Description [RW25] 1 RW25 1 RW25 1 RW25 3 RW18	2222	P P P	53 53 53 53 53 53	430 430		STEER STEER STEER	gar et la	X X	Preserva	ed with	Trizma TC 1/4/21
F-1RW25-1220 AF-1FB25-1220-M F-1RW25-1220-M F-1RW15-1220-M HF-3RW16-1220 AF-3FB18-1220	12/30/20	(135 1135 1135 1135 1100	Sample Description [RW25] 1 RW25 1 RW25 1 RW25 3 RW18	2222	P P P	53 53 53 53 53 53	40040	DOC	SEND	Name:	X X X X	Preserva	ed with	Trizma TC 1/4/21
	12/30/20	(135 1135 1135 1135 1100	Sample Description [RW25] 1 RW25 1 RW25 1 RW25 3 RW18	2222	P P P	53 53 53 53 53 53		DOC	SEND	Name: Company: Address: City Phone:	X	Preserve Preserve er Collins	ed with	Trizma TC 1/4/21 Trizma

... on this page to print your label to your laser or inkjet printer. along the horizontal line.



Address:

4373 MITCHELL WAY

BELLINGHAM

WA 98226

Location:

BLIA

Device ID:

-BTC02

FedEx Express Package(s) - Dropped Off 772498652080

Total Pieces: 1

Subject to additional charges. See FedEx Service Guide at fedex.com for details. All merchandise sales final.

Visit us at: <u>fedex.com</u> Or call 1.800.GoFedEx 1.800.463.3339

Jan 04, 2021 12:56:11 PM



Temp:	-
Storage Socret	°C
- storage Secured	res No
	Temp: Storage Secured:

Project ID: 9000NVT8		<u> </u>		10215			Sampl	er:	G.	Gardner, T. Cha (name)	ilmers	TAT (check one):	Standard: Rush (surcharge X 14 days	21 days may apply) 7 days	
Crerrit Gardner	1	7	11/12/202	40_	11-0	00									
Relinquished by (printed name a	and signatu	re)	Date		Time		R	eceiv	ed by	(printed name and sign	nature)			Date	Time
Relinquished by (printed name	and signatu	re)	Date		Time		R	eceiv	ed by	(printed name and sign	nature)			Date	Τ
, (p.m.ou maine)	aria signate	110)	oute								•			Date	Time
the second second second second second second	1 - 15 x		Carrier State of the State of t	in a decision	n.j	·	1. 16 Th 2	.Z. 5	1975		or and the second	3868N 250 N 6 3			The state of the s
SHIP TO: Vista Analytical La 1104 Windfield Wa El Dorado Hills, C. (916) 673-1520 * F ATTN: Martha M	ay A 95762 Fax (916) 6	73-0106	Method of Shipment: FedEx Tracking No.:	5. H. 19.			equestiner(s)	State All Co	//2	Jet of Belle College of the Belle of the Bel	FASED OPE LINION	-/	EP & Meitod	only	
Sample ID	Date	Time	Location/ Sample Description	0	Januay	Do Ma	ent prot	JCM	38	EPA DIRECT OTHER BEREEL	ALCH ALCO	4 1 1 1 1 1 1 1 1 1 1 1 1 1 1 1 1 1 1 1	s.	Comment	5
WI-CV-3RW10-1120	11/9/2020	10:10	Drinking Water	2	PP	DW						IXI		9 3.1111.0110	
WI-CV-3FB10-1120	11/9/2020	10:10	Drinking Water	2	PP	DW						X			
WI-CV-1RW34-1120	11/9/2020	12:40	Drinking Water	2	PP	DW						X			
WI-CV-1RW34-1120-MS	11/9/2020	12:40	Drinking Water	2	PP	DW						Х			
WI-CV-1RW34-1120-MSD	11/9/2020	12:40	Drinking Water	2	PP	DW						X			
WI-CV-1FB34-1120	11/9/2020	12:40	Drinking Water	2	PP	DW		T				X			
WI-CV-1RW01-1120	11/9/2020	12:55	Drinking Water	2	PP	DW						X			
WI-CV-1FB01-1120	11/9/2020	12:55	Drinking Water	2	PP	DW						X			
WI-CV-1RW07-1120	11/9/2020	13:40	Drinking Water	2	PP	DW			7			X	***		
WI-CV-1RW07P-1120	11/9/2020	13:45	Drinking Water	2	PP	DW			\dashv			X			
Special Instructions/Comments:										SEND DOCUMENTATION AND RESULTS TO:	Company: Address: City: Phone: Email:	541-768 ginger.c	Hill (Jacobs) 3-3615 collins@jacob	 s.com	
Container Types: P= HDPE, PJ=	HDPE Jar		Bottle Prese		ype:				-	Matrix Types: AQ =	Aqueous, DW =	Drinking Wate	er, EF = Effluent, PP =	Pulp/Paper,	SD = Sediment,
PY= Polypropylene, O = Other:			TZ = Trizr	na:						SL = Sludge, SO = S	oil, WW = Waste	water, B = Blo	od/Serum, O = Other:		
ID: LR-537COC	***************************************		Rev. No. 1			Rev.	Date:	8/1	6/201					Page:	1 of 1



or Labor	ratory Use	Only		
Vork Orde	r #:		Temp:	°C
torage ID:			Storage Secured:	Yes 🗌 No 🗎
	TAT	Standard:	21 days	

Project ID: 9000NVT8			PO#: 148010	215			Sam	pler:_	G	. Ga	rdner, T. Chaln (name)		(ch	AT eck o	Standard: ne): Rush (surcharge X 14 days	21 days may apply) 7 days Sp	pecify:
Gerrit Gardner	Z	4	11/12/2	270	. 1	000	2					t					
Relinquished by (printed name	and cionat	<u> </u>	11/12/20 Date	100	Time			Recei	ved	by (pi	inted name and signa	ature)				Date	Time
remiquence by (printed flame	and signal	urej	Date		, ,,,,						_						
Relinquished by (printed name	e and signat	ure)	Date		Time	<u> </u>		Recei	ived	by (pi	inted name and sign	ature)	•			Date	Time
SHIP TO: Vista Analytical L 1104 Windfield W El Dorado Hills, C (916) 673-1520 * ATTN: Martha M	/ay CA 95762 Fax (916) 6	73-0106	Method of Shipment: FedEx Tracking No.:			is(es) F	iner(a constitution		_ list	/ SOR! /	FAS DY SOLO		//	EPA Mentod	n only	
Sample ID	Date	Time	Location/ Sample Description	1	Manity	De Ma	Rit P	ONPE	1839K	AS LIST	Digitule OTHER: affact	18	ON PEOS	31115	distribution	Comments	
WI-CV-1FB07-1120	11/9/2020	13:40	Drinking Water	2	PP	DW							<u> </u>	X		Comments	
WI-CV-3RW17-1120	11/9/2020	13:55	Drinking Water	2	PP	DW				\neg				X			
WI-CV-3FB17-1120	11/9/2020	13:55	Drinking Water	7	PP	DW				7			_	X			
WI-AF-1RW12-1120	11/10/2020	16:10	Drinking Water	7	PP	DW			\neg					X			
WI-AF-1RW12P-1120	11/10/2020	16:15	Drinking Water	1,	PP	DW			7	_			_	Î			
WI-AF-1FB12-1120	11/10/2020	16:10	Drinking Water	1,	PP	DW			\neg	\neg			-	-			
				1	1	DVV			\dashv	$\neg \dagger$			_	X			
				1				\vdash	\dashv	-	***************************************	-	-	+			
				1	†			-	+	\dashv		+		1_			
				T				\vdash	\dashv	\dashv		-		-			
Special Instructions/Comments:											SEND CUMENTATION RESULTS TO:	Comp Addr	any: C ess: City:	H2N	er Collins 1 Hill (Jacobs)		· · · · · · · · · · · · · · · · · · ·
								i.				Ph	one: 54	1-7	68-3615		
Container Types: P= HDPE, PJ	= HDPE Jar		Pottle Dances	tio- T								E	nail: gi	nger	collins@jacobs.		
PY= Palypropylene, O = Other:			Bottle Preserva TZ = Trizma:		/pe:					I	Matrix Types: AQ = Aq	ueous, C)W = Drin	king W	ater, EF = Effluent, PP =	Pulp/Paper, SD	= Sediment
ID: LR-537COC										;	SL = Sludge, SO = Soil,	WW = V	Vastewate	r, B =	Blood/Serum, O = Other:		
			Rev. No. 1			Rev. [Date:	8/1	6/201							Page: 10	f 1



or Labor	ratory Us	e Only		
Vork Orde	r#:		Temp:	•0
storage ID:			Storage Secured:	Yes 🗌 No 🗌
Т	TAT	Standard:	21 days	

Project ID: 9000NVT8			PO#:	1480102	215		Sampler	:G.	Gardner, T	. Chal	lmers		TAT heck one			21 day: e may apply) 7 days	
Relinquished by (printed name		ure)	11/17	2/2020 Date		. <i>OO</i>	Rec	eived by	(printed name ar	nd signa	ture)					Date	Time
Relinquished by (printed name	and signati	ure)		Date	Tir	me	Rec	eived by	printed name ar	nd signa	ture)					Date	Time
SHIP TO: Vista Analytical La 1104 Windfield W El Dorado Hills, C (916) 673-1520 * ATTN: Martha	ay A 95762 Fax (916) 6	73-0106	Method of S FedE: Tracking No	X	Add Anal	Contai	equested	3/10/2) 3/10/2) 3/10/2)	a do a la circia do a la circia de la circia del circia de la circia del circia de la circia del circia de la circia del circia dela circia del circia del circia del circia del circia del circia d		S by ope Isolopi		A SULLE ALL	//	A Method A S31 Ch	OUA	
Sample ID	Date	Time	Location/ Sample Descrip	otion	Quantity	TYPE WELL	A SECRIPE	1839FALLS	A Dian Lib STHER	attaci.	10	UCMP35	4 5 Listin 3 1 Listin 3 2 5 3 2 1	ster		0	
WI-AF-1RW32-1120	11/10/2020	0,735	Drinking Wate	er	2 PF	DW	V. 0	57 &	- 0 8v			30 6	X			Commen	ts
WI-AF-1FB32-1120	11/10/2020	07:55	Drinking Wate		2 PF		\dashv					+	x	-			
WI-AF-1RW40-1120	11/10/2020	09:10	Drinking Wate	er	2 PP						\vdash	+	x				
WI-AF-1FB40-1120	11/10/2020	09:10	Drinking Wate		2 PP	DW					\vdash	+	x				
WI-AF-1RW33-1120	11/10/2020	10:10	Drinking Wate		2 PP	DW						+	X				
WI-AF-1FB33-1120	11/10/2020	10:10	Drinking Wate		2 PP	_					+	+	 				
WI-A06-RW19-1120	11/10/2020	11:10	Drinking Wate	r	2 PP	DW	\top				\vdash	+	X				
WI-A06-FB19-1120	11/10/2020	11:10	Drinking Wate	r	2 PP	DW	$\top \top$	$\neg \neg$			\vdash						
WI-AF-3RW41-1120	11/10/2020	13:05	Drinking Wate	r	2 PP	DW					\vdash	-	X				
WI-AF-3RW41P-1120	11/10/2020	13:10	Drinking Water	r :	2 PP	DW		\top			++	+-	-				
Special Instructions/Comments:								DO AN	SEND CUMENTATION D RESULTS TO	1 ::	Compar Addre C Phor	ny:C ss: ity: ne: _5/	11-768	-3615			
Container Types: P= HDPE, PJ= F	IDDE Inc		0.41	Denonmention	Type:						Em	ail: gi	nger.co	ollins@	<u>jacobs</u>	.com	
PY= Polypropylene, O = Other:	TUPE Jai			Preservation = Trizma:	туре:				Matrix Types: At SL = Sludge, SO	Q = Aque = Soil. W	eous, DV W = W=	V = Drink	ting Water	, EF = Efflu	ent, PP =	Pulp/Paper, S	D = Sediment,
ID: LR-537COC			Rev. No. 1			Rev. Da	te: 8/16	2019					, B = B100	woerum, O	= Other:		



	-4	0-4-		-
For Labora	atory Use	Only		
Work Order	#:		Temp:	•0
Storage ID:			Storage Secured:	Yes 🗌 No 🗌
	TAT	Ctandard		

											i					
TO A DO CONNITO			PO#: 148010	215			Sample	er:	G. <u>G</u>	ardner, T. Chali	mers		TAT :heck o		21 days e may apply)	
Project ID: 9000NVT8				<u> </u>						(name)				X 14 days	7 days	Specify:
Gern't Crardner Relinquished by (printed name a	Jef and signature	e)	11/12/2 <i>6</i> 3 Date		<i>∐.≀</i> Time	00	R	eceive	ed by (printed name and sign	nature)				Date	Time
Relinquished by (printed name a	nd signature	e)	Date		Time		R	Receive	d by (printed name and sign	nature)				Date	Time
SHIP TO: Vista Analytical Lab 1104 Windfield Way El Dorado Hills, CA (916) 673-1520 * F ATTN: Martha Ma	y k 95762 ax (916) 67:	3-0106	Method of Shipment: FedEx Tracking No.:		•	s(es) R	iner(s)		, <u>, , , , , , , , , , , , , , , , , , </u>	/ Solis/	AS by		SU	EPA Meinol	Houny	
Sample ID	Date	Time	Location/ Sample Description	/	Jenity T	De Ma	et 800	AL PEOS	58 V	ed Dist Lit OTHER: a state	/8	ON PROS	81 15 81 15	\$1. 13 \$1. 14 8 13	Commer	ıts
WI-AF-3FB41-1120	11/10/2020	13:05	Drinking Water	2	PP	DW			T				ΪXΪ			
WI-AF-1RW68-1120	11/10/2020	14:10	Drinking Water	2	PP	DW							X			
WI-AF-1FB68-1120	11/10/2020	14:10	Drinking Water	2	PP	DW							X			
WI-A06-RW24-1120	11/10/2020	15:00	Drinking Water	2	PP	DW							X			
WI-A06-FB24-1120	11/10/2020	15:00	Drinking Water	2	PP	DW							X			
Special Instructions/Comments:										SEND DCUMENTATION ND RESULTS TO:	Comp Add Pt	ress: City: one: 5	H2M 41-76	r Collins Hill (Jacobs) 68-3615 Collins@jacobs		
Container Types: P= HDPE, PJ PY= Polypropylene, O = Other:			Bottle Preser TZ = Trizm		/pe:					Matrix Types: AQ = Ac	queous, [OW = Drir	iking Wa	ater, EF = Effluent, PP = Blood/Serum, O = Other:	Pulp/Paper, S	D = Sediment,
ID: LR-537COC			Rev. No. 1			Rev.	Date:	8/16/	2019	OL - Oldago, OO - Ool,	,	- watowali	a, D = E	olood/Serum, O = Other:		of 1



For Laboratory U	se Only		
Work Order #:		Temp:	°(
Storage ID:		Storage Secured:	Yes 🗌 No 🗍
TAT	Standard:	21 days	

Analytical Eabore	,												4.7	Standard:	21 days	
Project ID: 9000NVT8			PO#: <u>14801</u> ()215			Sample	er:	G.	Gardner, T. Chalr	ners		AT leck on			pecify:
Czrit Czardne Relinquished by (printed name	and signatu	of re)	11/12/2020 Date		1. 00 Time	2_	R	eceive	d by	(prinled name and signat	ure)				Date	Time
Relinquished by (printed name a	and signatu	re)	Date		Time		R	eceive	d by	(printed name and signat	ure)				Date	Time
and the state of t	But the later	Section .			ty diserver	Name of	VM	A Comment	4/6	de la companya del companya de la companya del companya de la comp			N. Carrie	Sit Assistance of the party of		
SHIP TO: Vista Analytical Lat 1104 Windfield Wa EI Dorado Hills, CA (916) 673-1520 * F ATTN: Martha M	y 95762 ax (916) 67	73-0106	Method of Shipment: FedEx Tracking No.:	Add A	Analys		ner(s)	34	(15)	1/200	S DY OPE		A Sule	Ela Heltodi	OTH	
Sample ID	Date	Time	Location/ Sample Description	0	Santify T	14 N	HIT PE	ad Pros	37	EPA DISPLE OTHER	PE	PLOS JCHOS	94 45 LIS	sil sir	Comment	<u>s</u>
WI-CV-1RW27-1120	11/11/2020	09:10	Drinking Water	2	PP	DW							1 X			
WI-CV-1RW27-1120-MS	11/11/2020	09:10	Drinking Water	2	PP	DW			_				Х			
WI-CV-1RW27-1120-MSD	11/11/2020	09:10	Drinking Water	2	PP	DW	\sqcup						Х			
WI-CV-1FB27-1120	11/11/2020	09:10	Drinking Water	2	pp	DW			_				X	Name of the October o		
WI-CV-1RW25-1120	11/11/2020	09:30	Drinking Water	2	PP	DW			_				X			
WI-CV-1FB25-1120	11/11/2020	09:30	Drinking Water	2	pp	DW	\vdash		1				Х	***************************************		
WI-CV-1RW26-1120	11/11/2020	09:50	Drinking Water	2	PP	DW			1				X			
WI-CV-1RW26P-1120	11/11/2020	09:55	Drinking Water	2	PP	DW			_				X			
WI-CV-1FB26-1120	11/11/2020	09:50	Drinking Water	2	PP	DW	\perp		1				X			
WI-CV-1RW23-1120	11/11/2020	10:10	Drinking Water	2	PΡ	DW			\perp				X		***************************************	
Special Instructions/Comments:										SEND DOCUMENTATION AND RESULTS TO:	Com Add	pany: lress: City: hone:	CH21	er Collins M Hill (Jacobs)	-	
		The second second	Dattle Comment		escare-						-	The state of the state of		er.collins@jaco		
Container Types: P= HDPE, PJ= PY= Polypropylene, O = Other:			Bottle Preserv TZ ≈ Trizma		ype:		and the same of th							Water, EF = Effluent, P = Blood/Serum, O = Oti		, SD = Sediment,
ID: LR-537COC			Rev. No. 1		-	Rev.	Date:	8/16	2019)					Page:	1 of 1



Temp:	۰ر
Storage Secured:	Yes 🗌 No 🗌

Project ID: <u>9000NVT8</u>			PO#: <u>1480</u>	10215			Sampler	:_G	. Ga	rdner, T. Chalm	iers_		AT eck one	Standard: [e): Rush (surcharg X 14 days [21 days e may apply) 7 days S	specify:
Gerrit Gardner	Ne	_	11/12/202	20	110	0				ĸ	•					
Relinquished by (printed name	Q /	re)	Date		Time		Re	ceived	by (p	rinted name and signa	ture)				Date	Time
Relinquished by (printed name	and signatu	re)	Date		Time	!	Re	ceived	by (p	rinted name and signa	ture)				Date	Time
SHIP TO: Vista Analytical La 1104 Windfield W: El Dorado Hills, C (916) 673-1520 * I ATTN: Martha M	ay A 95762 Fax (916) 67	73-0106	Method of Shipmer FedEx Tracking No.:	nt:	•		requeste	TO A ST. OF ST.	316	/ /s Or!! /	RS DY GOOD		Sust	EPA Metrol	Houn	
Sample ID	Date	Time	Location/ Sample Description		Quantity	Abe M	arit propi	JCMR38	51.115 51.115	A Draft Litt OTHER se attack	100	ALPEOS JUNES	8418 LIBE	3.10 (1.10) 3.11 (1.10)	Commen	ıts
WI-CV-1FB23-1120	11/11/2020	10:10	Drinking Water	2	PP	DW			M	,	TY	Ť	ÍΧΪ			
WI-CV-3RW11-1120	11/11/2020	11:00	Drinking Water	2	PP	DW					11		X			
WI-CV-3RW11P-1120	11/11/2020	11:05	Drinking Water	2	PP	DW							X			20 A North Co. (A. 19 Ann.) . W. (19 Ann.) . A North Co. (19 Ann.) . W. (19 Ann.) . W. (19 Ann.) . W. (19 Ann.)
WI-CV-3FB11-1120	11/11/2020	11:00	Drinking Water	2	PP	DW							Х			
	ļ															
													\perp			
•			 	-+	+	+	\vdash	-	+		+	-	+			
Special Instructions/Comments:										SEND OCUMENTATION ND RESULTS TO:	Comp Addi Ph	ress: City:	CH2N 541-7	er Collins M Hill (Jacobs) M Hill (Jacobs) M Hill (Jacobs) M Hill (Jacobs) M Hill (Jacobs) M Hill (Jacobs)	 obs.com	
Container Types: P= HDPE, PJ PY= Polypropylene, O = Other			Bottle Pre	eservation	Туре:					Matrix Types: AQ = A SL = Sludge, SO = So			_			, SD = Sediment,
ID: LR-537C0C		_	Rev. No. 1			Rev	Data	0400	040						Page:	1 of 1



For Laboratory Use Only		
Nork Order #:	Temp:	•0
Storage ID:	Storage Secured:	Yes 🗌 No 🗌

Project ID:	9000NVT8			PO#: 148010	0215			Samp	oler:	G.	Gardner, (name		nalme ,	rs	(chec	k one)	Standard Rush (so	urcharge	21 days e may apply) 7 days	
Gara	it Gare	Iner	MA	11/12/2	102	0	11:	OC)											
The second secon	d by (printed name	Name and Address of the Owner, where the Owner, which is the Owner, where the Owner, which is the Owner, where the Owner, which is the Owner, whic	re)	Date		Time				ed by	(printed name	and si	gnature)						Date	Time
Relinquished	by (printed name	and signatu	re)	Date		Time	·	ı	Receiv	ed by	(printed name	and si	gnature)						Date	Time
		-																		
	100 to 220 0 Au		Service of the service of		A. D. Salas	e i m	100	. 78.	45723	7.3.4.7	SCHOOL - 194. · 122	-	1901/201	¥ 1. 2000.		11. 11. 11. 11	A Charles	7	100	1
	Vista Analytical La 1104 Windfield W El Dorado Hills, C (916) 673-1520 *	/ay CA 95762 Fax (916) 6	73-0106	Method of Shipment: FedEx	Add		Conta		- constitution of the cons	1 12 A 17			PKAS 150		`		£2'	A Method 537 (DV	Outh	
ATTN:	Martha	Maier		Tracking No.:		-	CONTR	/	//		//00	· /		Δ		//		7		
							/	/,	OM PHOS	//	st d orth Circle of the state o		ach analyse i	(a)	/	Signal Signal	///			
		1		T	-	/.	/	/	ON DE OS	OKAS)	st'ld of List of	a: M	ach all	SEOW SE	55/268	1.65°				
Sar	nple ID	Date	Time	Location/ Sample Description	/	Sanity	10° M	AT PE	JU JCHR	317	PADE OTH	Please	/	Story 10	MR3 531	×33>			Commer	nts
WI-CV-1RV	W14-1120	11/11/2020	14:10	Drinking Water	2	PP	DW									X				
WI-CV-1FE	314-1120	11/11/2020	14:10	Drinking Water	2	PP	DW									X				
WI-CV-1RV	W22-1120	11/11/2020	15:05	Drinking Water	2	PP	DW									X				
WI-CV-1FE	322-1120	11/11/2020	15:05	Drinking Water	2	PP	DW									X				
WI-CV-1RV	N90-1120	11/11/2020	16:05	Drinking Water	2	PP	DW									X				
WI-CV-1RV	W90P-1120	11/11/2020	16:10	Drinking Water	2	PP	DW									X				
WI-CV-1FE	390-1120	11/11/2020	16:05	Drinking Water	2	PP	DW									X				
WI-CV-1RV	N40-1120	11/11/2020	13:10	Drinking Water	2	PP	DW									x T				
WI-CV-1FE	340-1120	11/11/2020	13:10	Drinking Water	2	PP	DW									X				
Special Instru	ctions/Comments:													Name:	Gin	ger (Collins			
										n	SEND OCUMENTAT	ION	Con	npany:_	CH	ME	lill (Jaco	bs)		
											ND RESULTS		Ad	dress:_			-			
														City: _	F 44	766	2645	•		
																	-3615 ollins@j	acobs	com	
Container Tu	pes: P= HDPE, PJ=	HDDE lar		Bottle Preserva	tion Tu	200		_			Made Trend	. ^^ -			-					D - Codiment
	ylene, O = Other:	HUFEJai		TZ = Trizma:		pe.					Matrix Types SL = Sludge,							10.0	ruip/raper, S	D = Sediment,
ID: LR-537CC				Rev. No. 1				_	9116		OL - Oldago,							Julet.	Page: 1	

cooler 1

For Laboratory Use Only

1 of 2

33	\/icta
2	Vista Analytical Laboratory

Vista Analytical Labo	ratory		C	CHAIN	OF	CU	IST	OE	YC				Order#: ge ID:	the second		Temp: Storage Secur	red: Yes 🗌 No 🗍
Project ID:	T8		PO#	14801	90.	55	s	Sample	er: $\mathcal{J}_{:}$	Scho	au & T. Peu (name)	y lemo	(ch	AT neck one	Standard: Rush (surch	21 days narge may apply) s 7 days	
Refinquished by (printed name		I Schr ature)	lau	U/15/2	21_	150 Time	0	Re	eceive	d by (prir	nted name and sig	gnature)				Date	Time
Relinquished by (printed name	and signa	iture)	- 1- 1- 1	Date		Time		Re	eceive	d by (prir	nted name and sig	gnature)				Date	Time
SHIP TO: Vista Analytical La 1104 Windfield W El Dorado Hills, C (916) 673-1520 * I ATTN: Macha	ay A 95762 Fax (916) (Method Fed Tracking		Add	,	Contain	er(s)		, ist	/ /sedf/ /	PFAS by Solop			////	strod only)	
Sample ID	Date	Time	Location/ Sample De	escription		Juantity Typ	Matri	, ton	PEO5 JUNES	PHASILETA STILETA	THERE SE SHE	sen å	DA PFOS	81 S1	Lite d'18	Comme	-10
WI-CY-112W01-0421	4/12/21	1031	Drickin	19 Water	12	PY	านโ	Ť	Ť	Ϋ́	0 4					Comme	nts .
WI-CV- IFB01-0421	1	1033		١	1	Til	1						\dashv	171			
WI-CY-1RW07-0421		1053				\sqcap	\top					\dashv	\dashv	+++			
WI-CV-1RW07P-0421		1054			\sqcap		11		1			\dashv	+	+++			
WI-CV-1F807-0421		1054				Π	11		1				_	+++			
WI-CV-3RW17-0421		1105			\sqcap	\prod	T							+++	•		
WI-CY-3FB17-0421		1107					11					\neg		+++		7	
WI-CY-18W14-0421		1417					11					\neg	\dashv	+++			
UI - CV - 1 FB14 - 0421		1419				\Box		3 .	1	\vdash		-	_	╂┼╂			
WI-CV-2RW04-0421	上	1439			1	\Box		1	+				+	╂		,	
Special Instructions/Comment						- 1		-						17	C 11 -		
											SEND UMENTATION RESULTS TO:	Compar Addres	ny: <u>(}</u> ss: ty:	t214	COUINS 14:11 (Jaco 18:3415	obs)	Zip:
												Fm:	ail: 60	2000	(M/100)	\aaa = ==	
ontainer Types: P = HDPE, PJ		Jar ———		Bottle Preserva TZ= Trizma:		уре:			M	latrix Typ	pes: AQ = Aqueo	ous, DW =	Dripkin	g Water	FF - Effluent	PP = Pulp/Pape	er, SD = Sediment,
10.533000						- 0/1			3	Jiuu	ge, SO = Soil, W	w = Wast	ewater,	B = Blo	od/Serum, O =	Other	

Cooler 1

For Laboratory Use Only

2 af 2

	11.
40	Vista
	Analytical Laboratory
	Analytical bubblictory

							_		D \/				Work (Order #:		1	Temp:	<u>•c</u>
Vista Analytical La	oratory		С	HAIN (OF	CU	S	10	DY					e ID:	4		Storage Sec	ured: Yes 🗌 No 🗌
Project ID: <u>9000N</u>	11 1 2 2 2 2 2 2 2 2 2 2 2 2 2 2 2 2 2	per a	PO#:_	1480	904	5		Samı	pler: <u><i>J.</i></u>	Sch	rlau tJ. (name)	Peery	umo	7 (ch		Standard:): Rush (surch	21 day arge may apply 7 days	
SIII Schrolau Relinquished by (printed na		ature)		4/15/21 Date		/ 50 Time	0		Receive	ed by (printed name a	and signa	ture)				Date	Time
Relinquished by (printed na	me and signa	ature)		Date		Time			Receive	ed by (printed name	and signa	iture)	7-1			Date	Time
SHIP TO: Vista Analytica 1104 Windfield El Dorado Hills (916) 673-1520 ATTN: Martha	Way , CA 95762 * Fax (916)			of Shipment:	Add A	Analysi		ainer(s	s)	//5	sit of school		A.S. DY LOPE		E 118	////	strod only	
Sample ID	Date	Time	Location/ Sample Des	scription	1/。	Januty TY	80 M	Strit of	ONIPFOS	384	EPA DIERLIE OTH	Please attach	SE SE	JAI PEOS	8 4 15 15 15 15 15 15 15 15 15 15 15 15 15	SIL SIL	Comm	ents
WI-CY-2FB04-04	21 4/12/2	1 1442	Donkin	g water	2	PY	DW					150 × 31		Ť	ÍXÍ			
WI-CV-1RW72-04		1008		1	17	T	1								1			
WI-CV-18872-042		1610													Π			1. 7:
UI-AF-1RW68-04		1 0815					П					1, 10			\mathbf{H}			
WI-AF-IFBUT-04	WATER TO THE PARTY OF THE PARTY	0817			77										+			
WI-AF- 1RW12-04	21	0912													111	1	y -	
WE-AF- 1RW12P-04	21	0914													111			
WI-AF-19312-04	21 1	0916			11		T					-			$\pm \pm$			
								(Mile)	8-						Ť			
Special Instructions/Comment											SEND DOCUMENTA AND RESULTS		Addre C Pho	ny: <u>C</u> ss: ity: ne: <u>5</u>	HZM 41-7	Collins Hill (Ja 08-31015	State:	Zip:
Container Types: P = HDPE	PJ = HDPE	E Jar		Bottle Presen	ation '	Гуре:				Matri	x Types: AO	= Aqueci	IS DW	Driel	riger	c. collins	Jacobs	com
Y = Polypropylene, O= Ott	ner			TZ= Trizma					-	SL =	Sludge, SO =	Soil, WV	V = Was	tewater	ig wate, B = B	er, EF = Effluen lood/Serum, O :	t, PP = Pulp/Pa = Other	aper, SD = Sediment,

For Laboratory Use Only



Analytical Labo	pratory	CHAIN	OF CUST	ODY		Work Order #: Storage ID:		Storage Secured: Yes No No
Project ID: <u>9000NN</u>	T8	PO#: 1480	19055	Sampler: <u>J.Sch.c</u>	lau & J.Peer	y Uman (check of	Standard: ne): Rush (surc	21 days harge may apply) ys 7 days Specify:
Jill Schri	lan <	Tu 4/151	1570					
Relinquished by (printed nam	e and signature)	Date	Time	Received by (pr	inted name and sign	ature)		Date Time
Relinquished by (printed name	e and signature)	Date	Time	Received by (pr	inted name and sign	ature)		Date Time
SHIP TO: Vista Analytical L 1104 Windfield W El Dorado Hills, C (916) 673-1520 *	/ay :A 95762 Fax (916) 673-010	Method of Shipment: 6	Add Analysis(es) R		/ /se ore /	anaye let	///	Method to the last of the last
Sample ID	Date Time	Location/ Sample Description	Cuentity Type Mai	** ***********************************	Dight list OTHER: a stace	Archite Trong Store	32 14 15 16 32 14 15 16	Comments
I AF IRWES-0421	4/13/21 08-15	Donking water	2 PY DW				1	
-AF-1868-0421	1 0817							
-AF-18W12-0421	0912			e [1]	W.			. 12
-AF-12W12P-0421	10914					76.		
-ME-1FB12-0421	0914						- 120m2	
-AF-IRW33-042	1002							AL VIST
AF-1833-0421	1004			\perp				
-AF-IRW28-0421	1019							
- IRWZF-0421-MS	1019	. 4		+				
E-12WZ8-0421-MSD	1 1019	1	17 7 7				1	
ecial Instructions/Comment					SEND CUMENTATION D RESULTS TO:	Company: CHZ Address: City: Phone: 511-	768- 301	State: Zip:



Vista Analytical Labo	ratory		CH	IAIN (OF	CL	JST	OD.	Y			Work	Order #	tory Use				Temp:	d: Yes 🗆	°C No □
Project ID: <u>9000 NY</u>	T8_		PO#:_	14801	90:	5		Sampler:	TSC.	chrlau (n	1 J.P.e ame) Lev	ery non		TAT heck one	e): R	tandard: ush (surch	arge ma	21 days y apply) 7 days Sp	pecify:	
A Relinquished by (printed name		Jule_ ature)		4/15/2 Date	/	180 Time		Rec	eived b	y (printed r	name and sig	nature)					Ċ	ate	Time	1
Relinquished by (printed name	and signa	ature)		Date		Time		Rec	eived b	y (printed r	name and sig	gnature)			_1,		D	ate	Time	
SHIP TO: Vista Analytical La 1104 Windfield W El Dorado Hills, C (916) 673-1520 * ATTN: Martha M	ay A 95762 Fax (916)	673-0106	Method of Federal Tracking N	×			Contair			Supra 18 18 18 18 18 18 18 18 18 18 18 18 18	OTHER BE	prago by core				EPAN	emod only			
Sample ID	Date	Time	Location/ Sample Descr	iption	QU	antity TY	Do Mari	* PEOPLE	OS PER	LISE A DIRECTION	OTHER: BEEF BAN	ger Pr	DAI PEOS	20111	3.7.151.0			Commen	ts	
WI-AF-17828-0421	4/13/2		Drinking	water	2	PY	DW		_	_			_	X						
WI-Adu-Rwd4-0421		1307	<u> </u>		H	Ш	\mathbf{H}	_	+				-	+H						140,00
VI-A06-FB64-0421		1309			H	\perp	+		_				_	-H					100 Y 11 X	
I-Adu - Rwd3-0421		1320			H	+	+	_	-				-	+H						
I-AGU-RWØ3P-0421		1322			Ш	+	++		\vdash	_			_	+H		Tables 1				
I-AGU-FB03-0421		1324			Ш	Н	+	_	\vdash	_			+	-H						
I-AF-1RWØ1-0421		1401			H	+-	+	_	-	-		\dashv	-	-H						
I-AF-17301-0421		1403			H	+	+		-			\dashv	-							263
AF-1RW40-0421		1503			H	4	11	-	\vdash	_		\dashv	_	+						
UZ-AF-19340-0421	1	1505			7	7	2							~		0.11	_			
pecial Instructions/Comment								=		SE DOCUME AND RES	NTATION	Compar Addres Ci Phor	ny:	71241 211-71	1/1	Collin II (Ja 3615 Uins C	State:		Zip:	
ontainer Types: P = HDPE, PJ Y = Polypropylene, O= Other_		Jar		ttle Preserva Z= Trizma:	tion Ty	pe:					AQ = Aque SO = Soil, W	ous, DW =	Drinki	ng Wate	er, EF	= Effluent	t, PP = F	ulp/Pape	er, SD = S	edime

Temp:

For Laboratory Use Only

Work Order#:



Analytical Labo	idioiy		100	-				and the		Storage	e ID:	199		Storage Secur	ed: Yes 🗌 No 🗌
Project ID: 9000NV	T8		PO#: 1480	190	55		Sampler	: <u>IS</u>	hrlau & J. Ree (name) (name)	ry mon	10	AT eck one):	Standard: Rush (surcharge		
Till Schrlau	1	The	4/15	61	15	7) /\									
Kelinquished by (printed name	e and signa	ature)	Date	<u>U</u>	Time		Red	eived by	(printed name and sign	ature)				Date	Time
Relinquished by (printed name	and signa	ature)	Date		Time	е	Red	eived by	(printed name and sign	ature)				Date	Time
SHIP TO: Vista Analytical La 1104 Windfield W El Dorado Hills, C (916) 673-1520 * 1	ay A 95762	673-0106	Method of Shipment:		120		Requested			FAS by ope	ution		EPA Wested	N Orly)	
ATTN:			Tracking No.:			Conta	iner(s)	///	///86///			SUBLE	/ / /		
Sample ID	Date	Time	Location/ Sample Description		Janity	Abe Ma	it Stop of	CHR3PFAS	EPA DIENTLE OTHER: BEE ATTE	orol	JCMP?	84 P5 11 8 1 3 1 3 1 3 1 3 1 3 1 3 1 3 1 3 1	piette .	Commer	nte
VI-AF-3RW41-0421		1607	Drinking water	2	PY					TY	Ť	X	7	Comme	113
WI-AF-3RW41P-0421		1609	7	11	4							11			
VI-AF-30041-0421		1611		+		H	-				-	\prod	a a	F-0.0	
WI-AF-1RW27-0421	4/14/21	0816		\mathbf{H}	\top	Ш					-	╫			
WI-AF-1F827-0421	I	0818			1					+	+			***************************************	
				\vdash				\vdash	1		_				
							+	\vdash		+	+	\vdash		7.5	
Special Instructions/Comment							_		SEND OCUMENTATION ND RESULTS TO:	Address City	: :: <u>·</u>		Collins Hill (Jacob State		čip:
							_						collins@ 10	ocohs co	m
Container Types: P = HDPE, PJ PY = Polypropylene, O= Other			Bottle Preserv TZ= Trizma:		уре:			Matrix	Types: AQ = Aqueou Sludge, SO = Soil, WW	s, DW = D	rinking	Water, E	F = Effluent, PP	= Pulp/Paper	, SD = Sediment.
D-1 P-537COC											- J.O., I	- DIOUU	Jerum, U = Uthe		455 A S



For Laboratory Use Only		
Work Order #:	Temp:	°C
Storage ID:	Storage Secured:	Yes 🗌 No 🗍

Project ID: <u>9000 N</u>	VT8		PO#:_ 14801	90	55		_Sa	mpler	I	SChrlau (name		Peery	TA (che	T ck one	Standard: e): Rush (sur	charge may	21 days (apply) days S	specify:
- Till Schrlo	M	1	4/15/	d r.	14	500				aud o					(yet)		,-	
Relinquished by (printed name	e and signa	ature)	Date		Tim			Rec	eived	by (printed name	ne and sign	ature)				D	ate	Time
Relinquished by (printed name	e and signa	iture)	Date		Tim	ie		Rec	eived	by (printed name	ne and sign	ature)				D:	ate	Time
SHIP TO: Vista Analytical L 1104 Windfield W El Dorado Hills, C (916) 673-1520 *	/ay CA 95762 Fax (916) (Method of Shipment: Led EX Tracking No.:	Add	Analy	csis(es)	tainer	7		State of Contract		R. S. D. S.	, J.	Just	///	we tod only		
Sample ID	Date	Time	Location/ Sample Description		Mantity	(Abe /	Matrix	SEOM SE	CMR3PF	AS LIBE OF A CORE OF	HER: BARBET	Stonia	FOS PE	AS LIST	Alled 18		commen	te.
12-CV-18-027-6421	4/14/21	0816	Drinking Water	2	PY		ų –				`	TY		x			ommen	
WE-CV- 1FB27-0481	1	0018	J	1	1	1								7				
WI-CN-1RW25-0421		0831												11				
NI- CV- 1FB25 -0421		0832		П		П							\Box	T				
VI-CV-1RWZU-0421		0845				\prod								1				
1I-CV-1KW24P-0421		0847		T	П	П								1				
UI-CV-1FB20-0421		0849		П	П	Π								\Box				100
VI-CV-1RW23-0421		0909		Π	П									\forall	W			
UI-CY-1F823-0421		0910		Π										T				
UI-CV-1RW22-0421	1	1025	1	IL		1								1				
Special Instructions/Comment								-		SEND DOCUMENTA AND RESULTS		Company: Address: City:	CH.	241	Colling 1911 [Jo	State:		lip:
								•							18-2615			
Container Types: P = HDPE, PJ PY = Polypropylene, O= Other_		lar	Bottle Preserva TZ= Trizma:		уре:			•		rix Types: AQ = = Sludge, SO =								, SD = Sedimer
ID: LR-537COC						Re	v. No.:	2 R	ev. Date	e: 08/03/2020						No.		Page:

For Laboratory Use Only



D. 10 (27000

VISTO Analytical Labo	ratory		CH	IAIN O	F	CU	ST	OD	Y				rder#: _ ID:			Temp: Storage Secur	°C red: Yes □ No □
Project ID: <u>9000 N</u>	IT8		PO#:	१५८०१९	05	5		Sampler	:_ <u>J.</u>	Sch	rlau & Jord (name) Pearl	dar	TAT (check		Standard: Rush (surcha	21 days	
Jill Schrla	11	Su	/	4/15/2	1	15	DD				J			4			
Relinquished by (printed name	and signat	ture)		Date		Time		Re	ceived	by (pi	rinted name and sign	ature)				Date	Time
Relinquished by (printed name	and signat	ure)	œ.	Date		Time		Re	ceived	by (pi	rinted name and sigr	nature)				Date	Time
SHIP TO: Vista Analytical La 1104 Windfield W. El Dorado Hills, C. (916) 673-1520 * I	ay A 95762 Fax (916) 6		Method of <u>Fed E</u> Tracking N	×	Add A			Requesteriner(s)		LAS LIST	//80%//	Pr AS Edicte		AS LIST		arcd only)	
Sample ID	Date	Time	Location/ Sample Desc	ription	0	Jantity	De Ms	Rit Story	JCMP3P	51.7.18 51.7.18	A Draft OTHER Se att	1	JALY OS S	(45 / 531 31 / 531	Lis	Comm	nents
I-CN-1F822-0421	4/14/21	1027	Danking	water	2	PY	au						-	X			
I-CV-1RW67-0421	1	1142	Í		1	1	Ш					-		H			
-CV-1RW47-0421-MS		1142				\perp	Ш						_	Н			
-CV- 1RW67 -0421-MSD		1142			Ш	Щ	Ш		_				_	H			
E-CV-1FB67-0421		1144			Ц	Ш		\vdash	_	17			-	H			
I-CV-18W40-0421		1311			Ш	Ш			_					H			AN AN
I-01-1FB40-0421		1313			Ц	Ц		\vdash		_				╂┼┤			
I-CV-3RW10-0421		1400			Ц	Н			_	_				HH			
J-CV-3FB10-0421	1	1402			7	1	7			-	45, 115	_	\vdash	1-1			
2-CV-31007-0421														2000	Collin	7	
pecial Instructions/Comment											SEND	Compa	me: CH	200	this (J	(cobs)	
6											OCUMENTATION	Addre					
					_					A	ND RESULTS TO:	(City:			State:	Zip:
												Pho	ne: 52	11- 7	168-3615	Q ioom =	0000
												En	nail: qu	nger	. collins	w Jucobs	, ('U/V'
	LIDDE	lor	В	ottle Preserva	ation 7	Гуре:			1	Matrix	Types: AQ = Aque	eous, DW	= Drihkir	ig Wat	er, EF = Efflue	ent, PP = Pulp/	Paper, SD = Sedimo
ontainer Types: P = HDPE, PJ				TZ= Trizma:					:	SL = S	Sludge, SO = Soil,	WW = Was	stewater	B = B	lood/Serum, C) = Other	
Y = Polypropylene, O= Other							Re	v. No.: 2	Rev.	Date: 0	08/03/2020						Pag

Rev. No.: 2

		_	
	1	Q	Ľ
	1		
	1	C	
	į	n	C
	1	C)
1	ľ	ĺ	
0	1	ċ	í
	1		7
	1	Ţ	C
-	C		1
		_	
,	4	C	
	ì	2	2
	•	1	
•	1	C	2
	١	٥	ľ
	1	č	_
	į	Č	
	î	ā	Ū
	ì	ï	7



For Lai	poratory Use O	nly		
Work Or	rder #:		Temp:	19
Storage				red: Yes 🗌 No 🏻
	TAT	Standard:	21 days	
100	(check one):	Rush (surcharg		
01		14 days	7 days §	Specify:
e)			Date	Time
e)	100		Date	Time
oy obe	iton	EP A Metro	d only	/
		///		
SEOM	schelen state		Commer	nts
	X			
			11	
	+			

Project ID:	9000N	VT8		PO#:	4801	905	5	e see per	Sampler	Isa	chrial	<u>u & J.</u> name)	Peen	1	TAT (check	one): Ru	andard: sh (surchar 14 days	21 days ge may apply) 7 days \$		
_90PS	reely-L	enos			4/15/2	1	15	000	X											
Relinquished	by (printed name	and signa	iture)		Date	-	Time			ceived b	y (printed	name and	d signatur	e)				Date	Time	- 47
Relinquished	by (printed name	and signa	ture)		Date		Time		Re	ceived b	y (printed	name and	d signatur	re)	-			Date	Time	
1 E (Vista Analytical La I 104 Windfield Wa El Dorado Hills, C/ 916) 673-1520 * F	ay A 95762 Fax (916)		Method of S FECHEN Tracking No	1	7.		8 %	equested		Silet do de	Cite Ore et d 14 et d 14 OTHER		by the list			EPA Meth	d du ouh)		
Samp	ole ID	Date	Time	Location/ Sample Descrip	tion	/6	Jantity	De Mai	EL SEOPT	FOS PER	LEPA DIBAL	OTHER:	se attach.	PFOALP	05 PFA5	18 1 1 1 1 1 1 1 1 1 1 1 1 1 1 1 1 1 1		Commer	nts	
WI-CN-3	RW07-0421	4/14/21	1420	Drinking	water	2	PY	au	1		-41 -1		F 1 24			1				
WI-CV-3	FB07-0421	1	1422	\mathcal{I}_{1}							1		estation is							
Committee of the commit	1240-204		1533						10.00	- 4	44 = 11	194					_			-
	802-0421	L	#847	1535 [®]		П														-
	3RW18-0421	4/15/21	0849							e 4 s					- 2			(a) (b)		1.60
	3FB18-0421	1	0849									- 1	1							
	RW05-0421		098							- 1	1715 30711 10	72.0								
	PB05-0421		6917		A.						d a man	-	1 100							1000
	05-0421-MS		6915	1									- ,1							- mark
	05-0421-MSD	工	0915	1	-	1	1	I			-	Tax I had				-				
Special Instruct							*					END ENTATION BULTS TO		City: Phone:	<u> </u>	No8-	3615		Zip:	
	s: P = HDPE, PJ lene, O= Other_		Jar		le Preserva Z= Trizma:		уре:				100.00		•	DW = Dri	nking W	ater, EF =	Effluent, P	P = Pulp/Pape	er, SD = Se	ediment,

For Laboratory Use Only



Analytical Labo	oratory		CHAIN	OF	CI	US	IOL	JΥ			Storage					Temp: age Secured	1: Yes 🗌 No [
Project ID:	NYT	8	PO#: 148019	105	5		_Sampl	er: J.S	chrlau d (name)	J.Pe	ery mon	TA (che		Standard: Rush (sure	charge may	21 days y apply) 7 days Sp	ecify:
_ budan Re	ery-	wwo	4/15/2	A	150	38						7		0 0 0			
Relinquished by (printed name	e and sign	ature)	Date		Time	е	R	eceived	by (printed name	and sign	ature)			U.	D	ate	Time
Relinquished by (printed name	and sign	ature)	Date		Time	e	R	eceived	by (printed name	and sign	ature)				C	Date	Time
SHIP TO: Vista Analytical L 1104 Windfield W El Dorado Hills, C (916) 673-1520 *	/ay A 95762 Fax (916)	673-0106	Method of Shipment: Fed EX Tracking No.:		5217	Cont	Requesto	—	Supra de le le le la		F.A.S. Ediches		Jugur	///	Method von	u /	
Sample ID	Date	Time	Location/ Sample Description	1/6	Juantity	Abe A	BUILT DEOL	PFOS PF	SLIBER DERLIE ON	ER. Please attack	100	PFO5	8 1 1 1 1 1 1 1 1 1 1 1 1 1 1 1 1 1 1 1	ile la la		Commen	ts
IA06-BR4-0421	4/15/2	10950	Drinking water	2	PY	Die				•		Ĭ	X				- 1 A T
I-A0U-FB24-0421		0952	4	11	LL	1			7 4				1				
T-A04-RW20-0421		0932		4	Ш			\perp					Ш				
I-19010 - FB20-0421		0934		11	Ш	Н		\perp					Ш				
I-AF-12W25-0421		1143		4	11	\sqcup	\perp	\perp					111				
I-AF-1FB25-0421		1145		#	1	\perp		\perp				\perp	111				
II-AF-PW14-0421		1207		44-	Ц_	H		\perp					111				
I-AF- FB14-0421	1	1209	L	17	7	17					\dashv		14				
				_	_	_	\vdash	-				_	1-1				
					7-0	1								2 11 .			
pecial Instructions/Comment							_		SEND DOCUMENTA AND RESULT		Addres Cit Phon	s: — y: <u>5</u> e: <u>5</u>	11-71	Collin BIL Co 8-3615 Collin	_ State:	<u></u>	Zip:
	HDDC	los	Bottle Preserv	ation 7	[vne:			M	atrix Types: AQ	- Anuer	us DW = I	Drinkin	ng Wate	FF = Ffflu	ent PP =	Puln/Pan	er. SD = Sec
tainer Types: P = HDPE, PJ			TZ= Trizma:		-				. = Sludge, SO =								
Polypropylene, O= Other_			12- 1112110.			-		31	. Jidago, JO .	JUIN 44					- 5000	-	





	For Lab	oratory Use Only		
	Work Ord	oratory Use Only der #: 2104195	Tem	p: <u>5-6</u> °c
	Storage I	10:12-13, WQ -2, A-4	Storage S	ecured. Yes 🗌 No 🗌
		TAT Standard:	21 d	
Peel	M	(check one): Rush (sure		
Len	ron	14 da	ys 7 day	ys Specify:
Jus	sa f	3420 OC	4/20/21	09:32
signatu	re)		Date	Time
signatur	e)		Date	Time
	E Park		CONTRACTOR OF THE PARTY	CONTRACTOR
			hethod only)	
CAS	sotope Dilutic	or /	Vethor Nour	
64,	les Ou	LIPA.	310	
$\overline{}$			ブ	
artach anal	Ne list			
ch anai	.,	(2) (12) (12) (13) (13) (13) (13) (13) (13) (13) (13		
attal	PEONIE			
	1 46 ×	10th 651 651	Comr	ments
		X		
		1 11		
		 		
		 		
		1 11		
	Name:	Canaer Collin	18	
Co	mpany:	Canger Collin CHZM (Jacon	25)	
	ddress:	The Control	· • · ·	
-	City:		State:	Zip:
	Dhone:	5711-208 260i	_	·F ·

Project ID:	VT8		РО#:_1480	196	155	<u> </u>			(name)	<u> </u>	mon		ck one); Rush (surcharge	21 days may apply) 7 days Spe	ecify:
Enz Cuttor Relinquished by (printed name	and signat	ure)	4-19-2 Date	1	/3: Time	9 <i>0</i>			Brisen y (printed name a			Bu	<u>A</u>	04/20	1/2/ 0 ^C	7: 32 Time
Relinquished by (printed name	and signat	ure)	Date		Time	e	Rec	eived b	y (printed name a	and signa	ature)				Date	Time
SHIP TO: Vista Analytical La 1104 Windfield Wa El Dorado Hills, CA (916) 673-1520 * F ATTN: Martha M	ay A 95762 ax (916) 6		Method of Shipment: Fedix Tracking No.:	Add	Analys	Contain	er(s)		Subject of the Chile of the Chi	-	AS DY OPE		55 11515	LEPA Metrod	OUA	
Sample ID	Date	Time	Location/ Sample Description	/。		YPO Matrix	PEONI	CMR3 PF	SUR'S A DIRLING THE	R. attac	Prof	JENR3P	4 1 1 1 1 1 1 1 1 1 1 1 1 1 1 1 1 1 1 1	Listo	Comments	
15151 5			Dnnking water	2	PY	DW							X			
WI-CV-32W11-0421	4/16/21	09 09		Li	Ĺ											
WI-CV-3RWIP-0421	1	0911														
WI-CV-3FB11-0421		0913			П								$\Box \Box$			
WI-CV-3RW18-0421		1019		11												
WI -CV-3FB18-0421		1021		11	T											-
WI-CV-1RW37-0421		1041		++	+	 	+					+	$\vdash \vdash \vdash$			
WI-CV-1837-0421		1043		++	++-	+++	+-	\vdash			+	+	╁			
WI CV - WEW 1906 - 0421		1325		+	+		+		 		++	_	H		<u> </u>	
		1327		++	╁	 					+	_	++			
WI-A0U-PB19-0421		1367		1-4	1	1								c (all.,00		
Special Instructions/Comment							_		SEND DOCUMENTATI AND RESULTS	ON	Company Address City	: <u>CH</u> : —	2/M	Collins (Jacobs) State 188 - 3615	: Zip:	
											Email	: 91	nger	-collins@	iacobs . c	con
Container Types: P = HDPE, P.	J = HDPE	Jar	Bottle Preserv	vation	Гуре:			Mat	rix Types: AQ =	Aqueous	s, DW = D	rinking	Water.	EF = Effluent, PP =	Pulp/Paper, S	D = Sediment,
PY = Polypropylene, O= Other			TZ= Trizma	:			_		• .			_		od/Serum, O = Other		



Vista Analytical Labor	atory		CHAIN	OF (CUST	ODY		Work Or	der#: 210 L	1195		5 .
Project ID: <u>9000N</u>	NT8		PO#:_ <u>148019</u>	<u> 1095</u>	s	Sampler: <u>J.S.</u>	chrlau & JPe (name)	enj	TAT (check one):	Standard: Rush (surcharge 14 days	21 days e may apply) 7 days S	
Relinquished by (printed name	and signatu	ure)	Date	1	Гime		BYSEÑO Q oy (printed name and s		man	04	20/21 (Date	09:32 Time
Relinquished by (printed name	and signatu	ure)	Date	—т	Гіте	Received b	y (printed name and si	ignature)			Date	Time
SHIP TO: Vista Analytical La 1104 Windfield W El Dorado Hills, C (916) 673-1520 * I ATTN: Manna I	ay A 95762 Fax (916) 6		Method of Shipment: Led EX Tracking No.:	Add An	nalysis(es) Re			PE WE POUNT	_//	EPA Method	N OHY)	
Sample ID	Date	Time	Location/ Sample Description	Quar	ritty Abe Mari	* REON SCHELSS	LEPA DIST. OTHER.	Rach and PEOM	ANTE STATE STATE	%	Commen	ıts
WI-AF-IRW32-0421 WI-AF-IFB32-0421 WI-AF-IRW51-0421 WI-AF-IFB51-0421 WI-A06-RW08-0421 WI-A06-FB08-0421 WI-AF-IRW32PP-0421 WI-AF-IFB32PP-0421	1	1239 1241 1415 1417 1338 1348 1243 1245	Danking Water		PY DW		SEND DOCUMENTATION AND RESULTS TO:	Name: Company: Address: City:	Canger	Collins (Tacobs		Zip:
Container Types: P = HDPE, P		Jar	Bottle Presen TZ= Trizma	1	pe:		rix Types: AQ = Aque = Sludge, SO = Soil, V	Email: eous, DW = Dri	nking Water, EF	= Effluent, PP =	= Pulp/Paper,	

Vista

FOR LABORATORY USE ONLY

CHAIN OF CUSTODY RECORD																	Temp	
Project I.D.: 900WVT3			P.O. #: 148019055 Sampler: E, Cutter Address City 1100112 Ave NE. St. See Bellevice Date: Time: Received by: (Signal						<u>.</u>	J. Perry Lemon					Standard 21 days Rush (surcharge may apply) 14 days 7 days Specify:			
Invoice to: Name	Com	ipany CHZM		idress 0	? Ave	NE.	Stree	City	Bella	vue.	WA	Sta 1200	e . 1	Zip	Ph#			Fax #
Relinquished by: (Printed Name Er' C	Catter 6	1	Date: 4-27-1 Date:	2[Time	:	JUSI Re	in beceive	d by: d by:	(Signature (Signature	and Printed	Name) Name)	_	04	D: -23- D:	ate: 21 ate:		Time: 09:43 Time:
		See "Sam	ple Log-in	Chec	klist	" fo	r add	itior	nal s	ampl	e infor	matic	n		_		_	
1104 Windfie El Dorado Hi	cal Laboratory Eld Way Ils. CA 95762 20 • Fax (916) 673-	Method of: Fed E		Add			s) Requ	ested		/	EPAIGI3		P A RIGIO		E.P.ABJAN		WAL	id Little Lighter
ATTN: Martha		Tracking N			Conta			1578/10 1578/10	anicat Scalard	ST CHO	odnitori Stringist	Tille Li	adiality of		\$ \\ \frac{\dagger{\dagger}{\dagger} \frac{\dagger}{\dagger} \frac{\dagger}{\d		MIO)	
Sample ID	Date Time	Location/Sample		<u> </u>	PV D		737	^}`^\		\\\\\\\\\\\\\\\\\\\\\\\\\\\\\\\\\\\\\\				1				<u> </u>
WI-CV-IRW90-0421 WI-CV-IFB90-0421	4-21-21 155-5-	Prinking h		1													X	
						\pm												
Special Instructions/Comn	nents:						DOCU and r		TAT		Compa Addre City: _	ss:	(HIN	1 (Ja	رطهی) Stat			
Container Types: A = 1 Liter P = PUF, T = MM5 Train, O		Jar 	*Bottle Preser	vative	Type:	□T= i そか	= Thiosu	lfate,			Email:	ijil\ ypes:	9W = DI	rinking \	Ω (4 (Nater Ε	<u>つわナ、C (</u> F = Efflu	ു <u>എ</u> uent, f	PP = Pulp/Paper, ewater, B=Blood/Seru

Attachment 2 Raw Data Tables

Whidbey Island CTO 4384 Unvalidated Results

Sample ID	WI-AF-1FB25-1220	WI-AF-1RW25-1220	WI-AF-3FB18-1220	WI-AF-3RW18-1220
Sample Date	12/30/20	12/30/20	12/30/20	12/30/20
Chemical Name				
Semivolatile Organic Compounds (NG/L)				
11-chloroeicosafluoro-3-oxaundecane-1-sulfonic acid (11Cl-PF3OUdS)	1.48 U	1.58 U	1.46 U	1.5 U
4,8-dioxa-3H-perfluorononanoic acid (ADONA)	1.48 U	1.58 U	1.46 U	1.5 U
9-chlorohexadecafluoro-3-oxanone-1-sulfonic acid (9CI-PF3ONS)	1.48 U	1.58 U	1.46 U	1.5 U
N-Ethyl Perfluorooctanesulfonamidoacetic Acid (EtFOSAA)	1.48 U	1.58 U	1.46 U	1.5 U
N-Methyl Perfluorooctanesulfonamidoacetic Acid (MeFOSAA)	1.48 U	1.58 U	1.46 U	1.5 U
Perfluoro-2-methyl-3-oxahexanoic acid (HFPO-DA)	1.48 U	1.58 U	1.46 U	1.5 U
Perfluorobutanesulfonic acid (PFBS)	1.48 U	1.58 U	1.46 U	1.5 U
Perfluorodecanoic Acid (PFDA)	1.48 U	1.58 U	1.46 U	1.5 U
Perfluorododecanoic Acid (PFDoA)	1.48 U	1.58 U	1.46 U	1.5 U
Perfluoroheptanoic acid (PFHpA)	1.48 U	1.58 U	1.46 U	1.5 U
Perfluorohexanesulfonic acid (PFHxS)	1.48 U	1.58 U	1.46 U	1.5 U
Perfluorohexanoic Acid (PFHxA)	1.48 U	1.58 U	1.46 U	1.5 U
Perfluorononanoic acid (PFNA)	1.48 U	1.58 U	1.46 U	1.5 U
Perfluorooctane Sulfonate (PFOS)	1.48 U	1.58 U	1.46 U	1.5 U
Perfluorooctanoic acid (PFOA)	1.48 U	1.58 U	1.46 U	1.5 U
Perfluorotetradecanoic Acid (PFTeDA)	1.48 U	1.58 U	1.46 U	1.5 U
Perfluorotridecanoic Acid (PFTrDA)	1.48 U	1.58 U	1.46 U	1.5 U
Perfluoroundecanoic Acid (PFUnA)	1.48 U	1.58 U	1.46 U	1.5 U

Notes:

NG/L - Nanograms per liter

U - The material was analyzed for, but not detected

CTO4384 Whidbey Island Residential DW

Sample ID	WI-A06-FB03-1120	WI-A06-FB04-1120	WI-A06-FB05-1120	WI-A06-FB14-1120	WI-A06-FB19-1120	WI-A06-FB24-1120	WI-A06-RW03-1120	WI-A06-RW03P-1120
Sample Date	11/12/20	11/12/20	11/12/20	11/12/20	11/10/20	11/10/20	11/12/20	11/12/20
Chemical Name								
Semivolatile Organic Compounds (NG/L)								
11-chloroeicosafluoro-3-oxaundecane-1-sulfonic acid (11Cl-PF3OUdS)	1.49 U	1.5 U	1.45 U	1.51 U	1.49 U	1.49 U	1.45 U	1.54 U
4,8-dioxa-3H-perfluorononanoic acid (ADONA)	1.49 U	1.5 U	1.45 U	1.51 U	1.49 U	1.49 U	1.45 U	1.54 U
9-chlorohexadecafluoro-3-oxanone-1-sulfonic acid (9CI-PF3ONS)	1.49 U	1.5 U	1.45 U	1.51 U	1.49 U	1.49 U	1.45 U	1.54 U
N-Ethyl Perfluorooctanesulfonamidoacetic Acid (EtFOSAA)	1.49 U	1.5 U	1.45 U	1.51 U	1.49 U	1.49 U	1.45 U	1.54 U
N-Methyl Perfluorooctanesulfonamidoacetic Acid (MeFOSAA)	1.49 U	1.5 U	1.45 U	1.51 U	1.49 U	1.49 U	1.45 U	1.54 U
Perfluoro-2-methyl-3-oxahexanoic acid (HFPO-DA)	1.49 U	1.5 U	1.45 U	1.51 U	1.49 U	1.49 U	1.45 U	1.54 U
Perfluorobutanesulfonic acid (PFBS)	1.49 U	1.5 U	1.45 U	1.51 U	1.49 U	1.49 U	35.2	34.5
Perfluorodecanoic Acid (PFDA)	1.49 U	1.5 U	1.45 U	1.51 U	1.49 U	1.49 U	1.45 U	1.54 U
Perfluorododecanoic Acid (PFDoA)	1.49 U	1.5 U	1.45 U	1.51 U	1.49 U	1.49 U	1.45 U	1.54 U
Perfluoroheptanoic acid (PFHpA)	1.49 U	1.5 U	1.45 U	1.51 U	1.49 U	1.49 U	19.5	19.3
Perfluorohexanesulfonic acid (PFHxS)	1.49 U	1.5 U	1.45 U	1.51 U	1.49 U	1.49 U	117	103
Perfluorohexanoic Acid (PFHxA)	1.49 U	1.5 U	1.45 U	1.51 U	1.49 U	1.49 U	56.4	54.4
Perfluorononanoic acid (PFNA)	1.49 U	1.5 U	1.45 U	1.51 U	1.49 U	1.49 U	1.45 U	1.54 U
Perfluorooctane Sulfonate (PFOS)	1.49 U	1.5 U	1.45 U	1.51 U	1.49 U	1.49 U	15.4	15.7
Perfluorooctanoic acid (PFOA)	1.49 U	1.5 U	1.45 U	1.51 U	1.49 U	1.49 U	37.2	35.1
Perfluorotetradecanoic Acid (PFTeDA)	1.49 U	1.5 U	1.45 U	1.51 U	1.49 U	1.49 U	1.45 U	1.54 U
Perfluorotridecanoic Acid (PFTrDA)	1.49 U	1.5 U	1.45 U	1.51 U	1.49 U	1.49 U	1.45 U	1.54 U
Perfluoroundecanoic Acid (PFUnA)	1.49 U	1.5 U	1.45 U	1.51 U	1.49 U	1.49 U	1.45 U	1.54 U

Notes:

DD - Analyte reported from a dilution

DDE - Analyte exceeds the calibration range and is reported from a dilution J - Analyte present. Value may or may not be accurate or precise NG/L - Nanograms per liter NS - Not sampled U - The material was analyzed for, but not detected

Sample ID	WI-A06-RW04-1120	WI-A06-RW05-1120	WI-A06-RW14-1120	WI-A06-RW19-1120	WI-A06-RW24-1120	WI-AF-1FB01-1120	WI-AF-1FB12-1120	WI-AF-1FB28-1120
Sample Date	11/12/20	11/12/20	11/12/20	11/10/20	11/10/20	11/12/20	11/10/20	11/12/20
Chemical Name								
Semivolatile Organic Compounds (NG/L)								
11-chloroeicosafluoro-3-oxaundecane-1-sulfonic acid (11CI-PF3OUdS)	1.51 U	1.45 U	1.49 U	1.49 U	1.51 U	1.51 U	1.48 U	1.49 U
4,8-dioxa-3H-perfluorononanoic acid (ADONA)	1.51 U	1.45 U	1.49 U	1.49 U	1.51 U	1.51 U	1.48 U	1.49 U
9-chlorohexadecafluoro-3-oxanone-1-sulfonic acid (9CI-PF3ONS)	1.51 U	1.45 U	1.49 U	1.49 U	1.51 U	1.51 U	1.48 U	1.49 U
N-Ethyl Perfluorooctanesulfonamidoacetic Acid (EtFOSAA)	1.51 U	1.45 U	1.49 U	1.49 U	1.51 U	1.51 U	1.48 U	1.49 U
N-Methyl Perfluorooctanesulfonamidoacetic Acid (MeFOSAA)	1.51 U	1.45 U	1.49 U	1.49 U	1.51 U	1.51 U	1.48 U	1.49 U
Perfluoro-2-methyl-3-oxahexanoic acid (HFPO-DA)	1.51 U	1.45 U	1.49 U	1.49 U	1.51 U	1.51 U	1.48 U	1.49 U
Perfluorobutanesulfonic acid (PFBS)	32.5	20.6	55.9	55.3	22	1.51 U	1.48 U	1.49 U
Perfluorodecanoic Acid (PFDA)	1.51 U	1.45 U	1.49 U	1.49 U	1.51 U	1.51 U	1.48 U	1.49 U
Perfluorododecanoic Acid (PFDoA)	1.51 U	1.45 U	1.49 U	1.49 U	1.51 U	1.51 U	1.48 U	1.49 U
Perfluoroheptanoic acid (PFHpA)	3.17	15.4	16.7	32.1	8.22	1.51 U	1.48 U	1.49 U
Perfluorohexanesulfonic acid (PFHxS)	75.1	170	220	211	367	1.51 U	1.48 U	1.49 U
Perfluorohexanoic Acid (PFHxA)	5.6	45.2	65.2	69.7	59.5	1.51 U	1.48 U	1.49 U
Perfluorononanoic acid (PFNA)	1.51 U	1.03 J	1.49 U	2.76	1.51 U	1.51 U	1.48 U	1.49 U
Perfluorooctane Sulfonate (PFOS)	5.81	62.3	14.4	89.3	206	1.51 U	1.48 U	1.49 U
Perfluorooctanoic acid (PFOA)	6.23	53.5	24.2	46.5	52.1	1.51 U	1.48 U	1.49 U
Perfluorotetradecanoic Acid (PFTeDA)	1.51 U	1.45 U	1.49 U	1.49 U	1.51 U	1.51 U	1.48 U	1.49 U
Perfluorotridecanoic Acid (PFTrDA)	1.51 U	1.45 U	1.49 U	1.49 U	1.51 U	1.51 U	1.48 U	1.49 U
Perfluoroundecanoic Acid (PFUnA)	1.51 U	1.45 U	1.49 U	1.49 U	1.51 U	1.51 U	1.48 U	1.49 U

Notes:

DD - Analyte reported from a dilution

Sample ID	WI-AF-1FB32-1120	WI-AF-1FB33-1120	WI-AF-1FB40-1120	WI-AF-1FB68-1120	WI-AF-1RW01-1120	WI-AF-1RW12-1120	WI-AF-1RW12P-1120	WI-AF-1RW28-1120
Sample Date	11/10/20	11/10/20	11/10/20	11/10/20	11/12/20	11/10/20	11/10/20	11/12/20
Chemical Name								
Semivolatile Organic Compounds (NG/L)								
11-chloroeicosafluoro-3-oxaundecane-1-sulfonic acid (11Cl-PF3OUdS)	1.45 U	1.45 U	1.49 U	1.48 U	1.51 U	1.48 U	1.53 U	1.48 U
4,8-dioxa-3H-perfluorononanoic acid (ADONA)	1.45 U	1.45 U	1.49 U	1.48 U	1.51 U	1.48 U	1.53 U	1.48 U
9-chlorohexadecafluoro-3-oxanone-1-sulfonic acid (9CI-PF3ONS)	1.45 U	1.45 U	1.49 U	1.48 U	1.51 U	1.48 U	1.53 U	1.48 U
N-Ethyl Perfluorooctanesulfonamidoacetic Acid (EtFOSAA)	1.45 U	1.45 U	1.49 U	1.48 U	1.51 U	1.48 U	1.53 U	1.48 U
N-Methyl Perfluorooctanesulfonamidoacetic Acid (MeFOSAA)	1.45 U	1.45 U	1.49 U	1.48 U	1.51 U	1.48 U	1.53 U	1.48 U
Perfluoro-2-methyl-3-oxahexanoic acid (HFPO-DA)	1.45 U	1.45 U	1.49 U	1.48 U	1.51 U	1.48 U	1.53 U	1.48 U
Perfluorobutanesulfonic acid (PFBS)	1.45 U	1.45 U	1.49 U	1.48 U	1.51 U	1.58 J	1.49 J	2.72
Perfluorodecanoic Acid (PFDA)	1.45 U	1.45 U	1.49 U	1.48 U	1.51 U	1.48 U	1.53 U	1.48 U
Perfluorododecanoic Acid (PFDoA)	1.45 U	1.45 U	1.49 U	1.48 U	1.51 U	1.48 U	1.53 U	1.48 U
Perfluoroheptanoic acid (PFHpA)	1.45 U	1.45 U	1.49 U	1.48 U	1.51 U	1.48 U	1.53 U	3.77
Perfluorohexanesulfonic acid (PFHxS)	1.45 U	1.45 U	1.49 U	1.48 U	1.51 U	1.48 U	1.53 U	9.23
Perfluorohexanoic Acid (PFHxA)	1.45 U	1.45 U	1.49 U	1.48 U	1.51 U	0.959 J	0.832 J	5.85
Perfluorononanoic acid (PFNA)	1.45 U	1.45 U	1.49 U	1.48 U	1.51 U	1.48 U	1.53 U	1.48 U
Perfluorooctane Sulfonate (PFOS)	1.45 U	1.45 U	1.49 U	1.48 U	1.51 U	1.63 J	1.72 J	0.961 J
Perfluorooctanoic acid (PFOA)	1.45 U	1.45 U	1.49 U	1.48 U	1.51 U	2.24	2.35	31.4
Perfluorotetradecanoic Acid (PFTeDA)	1.45 U	1.45 U	1.49 U	1.48 U	1.51 U	1.48 U	1.53 U	1.48 U
Perfluorotridecanoic Acid (PFTrDA)	1.45 U	1.45 U	1.49 U	1.48 U	1.51 U	1.48 U	1.53 U	1.48 U
Perfluoroundecanoic Acid (PFUnA)	1.45 U	1.45 U	1.49 U	1.48 U	1.51 U	1.48 U	1.53 U	1.48 U

Notes:

DD - Analyte reported from a dilution

Sample ID	WI-AF-1RW32-1120	WI-AF-1RW33-1120	WI-AF-1RW40-1120	WI-AF-1RW68-1120	WI-AF-3FB41-1120	WI-AF-3RW41-1120	WI-AF-3RW41P-1120	WI-CV-1FB01-1120
Sample Date	11/10/20	11/10/20	11/10/20	11/10/20	11/10/20	11/10/20	11/10/20	11/9/20
Chemical Name								
Semivolatile Organic Compounds (NG/L)								
11-chloroeicosafluoro-3-oxaundecane-1-sulfonic acid (11Cl-PF3OUdS)	1.58 U	1.46 U	1.51 U	1.5 U	1.45 U	1.51 U	1.52 U	1.48 U
4,8-dioxa-3H-perfluorononanoic acid (ADONA)	1.58 U	1.46 U	1.51 U	1.5 U	1.45 U	1.51 U	1.52 U	1.48 U
9-chlorohexadecafluoro-3-oxanone-1-sulfonic acid (9CI-PF3ONS)	1.58 U	1.46 U	1.51 U	1.5 U	1.45 U	1.51 U	1.52 U	1.48 U
N-Ethyl Perfluorooctanesulfonamidoacetic Acid (EtFOSAA)	1.58 U	1.46 U	1.51 U	1.5 U	1.45 U	1.51 U	1.52 U	1.48 U
N-Methyl Perfluorooctanesulfonamidoacetic Acid (MeFOSAA)	1.58 U	1.46 U	1.51 U	1.5 U	1.45 U	1.51 U	1.52 U	1.48 U
Perfluoro-2-methyl-3-oxahexanoic acid (HFPO-DA)	1.58 U	1.46 U	1.51 U	1.5 U	1.45 U	1.51 U	1.52 U	1.48 U
Perfluorobutanesulfonic acid (PFBS)	1,580 DD	63.7	1.6 J	1.5 U	1.45 U	50.5	49.4	1.48 U
Perfluorodecanoic Acid (PFDA)	1.01 J	1.46 U	1.51 U	1.5 U	1.45 U	1.51 U	1.52 U	1.48 U
Perfluorododecanoic Acid (PFDoA)	1.58 U	1.46 U	1.51 U	1.5 U	1.45 U	1.51 U	1.52 U	1.48 U
Perfluoroheptanoic acid (PFHpA)	94.2	1.72 J	0.758 J	1.5 U	1.45 U	2.86	2.89	1.48 U
Perfluorohexanesulfonic acid (PFHxS)	13,000 DD	6.2	6	1.5 U	1.45 U	45.2	43.3	1.48 U
Perfluorohexanoic Acid (PFHxA)	1,010 DD	81.4	2.23	1.5 U	1.45 U	16	14.9	1.48 U
Perfluorononanoic acid (PFNA)	2.08 J	1.46 U	1.51 U	1.5 U	1.45 U	1.51 U	1.52 U	1.48 U
Perfluorooctane Sulfonate (PFOS)	43,100 DDE	1.46 U	3.78	1.5 U	1.45 U	14.1	12.3	1.48 U
Perfluorooctanoic acid (PFOA)	289	1.46 U	5.57	1.5 U	1.45 U	4.39	3.91	1.48 U
Perfluorotetradecanoic Acid (PFTeDA)	1.58 U	1.46 U	1.51 U	1.5 U	1.45 U	1.51 U	1.52 U	1.48 U
Perfluorotridecanoic Acid (PFTrDA)	1.58 U	1.46 U	1.51 U	1.5 U	1.45 U	1.51 U	1.52 U	1.48 U
Perfluoroundecanoic Acid (PFUnA)	1.58 U	1.46 U	1.51 U	1.5 U	1.45 U	1.51 U	1.52 U	1.48 U

Notes:

DD - Analyte reported from a dilution

Sample ID	WI-CV-1FB07-1120	WI-CV-1FB14-1120	WI-CV-1FB22-1120	WI-CV-1FB23-1120	WI-CV-1FB25-1120	WI-CV-1FB26-1120	WI-CV-1FB27-1120	WI-CV-1FB34-1120
Sample Date	11/9/20	11/11/20	11/11/20	11/11/20	11/11/20	11/11/20	11/11/20	11/9/20
Chemical Name								
Semivolatile Organic Compounds (NG/L)								
11-chloroeicosafluoro-3-oxaundecane-1-sulfonic acid (11Cl-PF3OUdS)	1.49 U	1.49 U	1.49 U	1.49 U	1.46 U	1.46 U	1.49 U	1.48 U
4,8-dioxa-3H-perfluorononanoic acid (ADONA)	1.49 U	1.49 U	1.49 U	1.49 U	1.46 U	1.46 U	1.49 U	1.48 U
9-chlorohexadecafluoro-3-oxanone-1-sulfonic acid (9CI-PF3ONS)	1.49 U	1.49 U	1.49 U	1.49 U	1.46 U	1.46 U	1.49 U	1.48 U
N-Ethyl Perfluorooctanesulfonamidoacetic Acid (EtFOSAA)	1.49 U	1.49 U	1.49 U	1.49 U	1.46 U	1.46 U	1.49 U	1.48 U
N-Methyl Perfluorooctanesulfonamidoacetic Acid (MeFOSAA)	1.49 U	1.49 U	1.49 U	1.49 U	1.46 U	1.46 U	1.49 U	1.48 U
Perfluoro-2-methyl-3-oxahexanoic acid (HFPO-DA)	1.49 U	1.49 U	1.49 U	1.49 U	1.46 U	1.46 U	1.49 U	1.48 U
Perfluorobutanesulfonic acid (PFBS)	1.49 U	1.49 U	1.49 U	1.49 U	1.46 U	1.46 U	1.49 U	1.48 U
Perfluorodecanoic Acid (PFDA)	1.49 U	1.49 U	1.49 U	1.49 U	1.46 U	1.46 U	1.49 U	1.48 U
Perfluorododecanoic Acid (PFDoA)	1.49 U	1.49 U	1.49 U	1.49 U	1.46 U	1.46 U	1.49 U	1.48 U
Perfluoroheptanoic acid (PFHpA)	1.49 U	1.49 U	1.49 U	1.49 U	1.46 U	1.46 U	1.49 U	1.48 U
Perfluorohexanesulfonic acid (PFHxS)	1.49 U	1.49 U	1.49 U	1.49 U	1.46 U	1.46 U	1.49 U	1.48 U
Perfluorohexanoic Acid (PFHxA)	1.49 U	1.49 U	1.49 U	1.49 U	1.46 U	1.46 U	1.49 U	1.48 U
Perfluorononanoic acid (PFNA)	1.49 U	1.49 U	1.49 U	1.49 U	1.46 U	1.46 U	1.49 U	1.48 U
Perfluorooctane Sulfonate (PFOS)	1.49 U	1.49 U	1.49 U	1.49 U	1.46 U	1.46 U	1.49 U	1.48 U
Perfluorooctanoic acid (PFOA)	1.49 U	1.49 U	1.49 U	1.49 U	1.46 U	1.46 U	1.49 U	1.48 U
Perfluorotetradecanoic Acid (PFTeDA)	1.49 U	1.49 U	1.49 U	1.49 U	1.46 U	1.46 U	1.49 U	1.48 U
Perfluorotridecanoic Acid (PFTrDA)	1.49 U	1.49 U	1.49 U	1.49 U	1.46 U	1.46 U	1.49 U	1.48 U
Perfluoroundecanoic Acid (PFUnA)	1.49 U	1.49 U	1.49 U	1.49 U	1.46 U	1.46 U	1.49 U	1.48 U

Notes:

DD - Analyte reported from a dilution

Sample ID	WI-CV-1FB40-1120	WI-CV-1FB90-1120	WI-CV-1RW01-1120	WI-CV-1RW07-1120	WI-CV-1RW07P-1120	WI-CV-1RW14-1120	WI-CV-1RW22-1120	WI-CV-1RW23-1120
Sample Date	11/11/20	11/11/20	11/9/20	11/9/20	11/9/20	11/11/20	11/11/20	11/11/20
Chemical Name								
Semivolatile Organic Compounds (NG/L)								
11-chloroeicosafluoro-3-oxaundecane-1-sulfonic acid (11Cl-PF3OUdS)	1.45 U	1.52 U	1.54 U	1.51 U	1.51 U	1.51 U	1.49 U	1.5 U
4,8-dioxa-3H-perfluorononanoic acid (ADONA)	1.45 U	1.52 U	1.54 U	1.51 U	1.51 U	1.51 U	1.49 U	1.5 U
9-chlorohexadecafluoro-3-oxanone-1-sulfonic acid (9CI-PF3ONS)	1.45 U	1.52 U	1.54 U	1.51 U	1.51 U	1.51 U	1.49 U	
N-Ethyl Perfluorooctanesulfonamidoacetic Acid (EtFOSAA)	1.45 U	1.52 U	1.54 U	1.51 U	1.51 U	1.51 U	1.49 U	
N-Methyl Perfluorooctanesulfonamidoacetic Acid (MeFOSAA)	1.45 U	1.52 U	1.54 U	1.51 U	1.51 U	1.51 U	1.49 U	
Perfluoro-2-methyl-3-oxahexanoic acid (HFPO-DA)	1.45 U	1.52 U	1.54 U	1.51 U	1.51 U	1.51 U	1.49 U	
Perfluorobutanesulfonic acid (PFBS)	1.45 U	1.52 U	24.1	32.7	30.6	1.51 U	1.49 U	16.3
Perfluorodecanoic Acid (PFDA)	1.45 U	1.52 U	1.54 U	1.51 U	1.51 U	1.51 U	1.49 U	
Perfluorododecanoic Acid (PFDoA)	1.45 U	1.52 U	1.54 U	1.51 U	1.51 U	1.51 U	1.49 U	1.5 U
Perfluoroheptanoic acid (PFHpA)	1.45 U	1.52 U	20.2	15.6	14.9	1.51 U	1.49 U	9.94
Perfluorohexanesulfonic acid (PFHxS)	1.45 U	1.52 U	287	75.1	71.1	1.51 U	1.49 U	53.7
Perfluorohexanoic Acid (PFHxA)	1.45 U	1.52 U	79.5	83.7	77.9	1.51 U	1.49 U	
Perfluorononanoic acid (PFNA)	1.45 U	1.52 U	1.54 U	1.51 U	1.51 U	1.51 U	1.49 U	1.5 U
Perfluorooctane Sulfonate (PFOS)	1.45 U	1.52 U	2.75	2.2	1.95 J	1.51 U	1.49 U	
Perfluorooctanoic acid (PFOA)	1.45 U	1.52 U	271	231	219	1.51 U	1.49 U	57.9
Perfluorotetradecanoic Acid (PFTeDA)	1.45 U	1.52 U	1.54 U	1.51 U	1.51 U	1.51 U	1.49 U	1.5 U
Perfluorotridecanoic Acid (PFTrDA)	1.45 U	1.52 U	1.54 U	1.51 U	1.51 U	1.51 U	1.49 U	
Perfluoroundecanoic Acid (PFUnA)	1.45 U	1.52 U	1.54 U	1.51 U	1.51 U	1.51 U	1.49 U	1.5 U

Notes:

DD - Analyte reported from a dilution

Sample ID	WI-CV-1RW25-1120	WI-CV-1RW26-1120	WI-CV-1RW26P-1120	WI-CV-1RW27-1120	WI-CV-1RW34-1120	WI-CV-1RW40-1120	WI-CV-1RW90-1120	WI-CV-1RW90P-1120
Sample Date	11/11/20	11/11/20	11/11/20	11/11/20	11/9/20	11/11/20	11/11/20	11/11/20
Chemical Name								
Semivolatile Organic Compounds (NG/L)								
11-chloroeicosafluoro-3-oxaundecane-1-sulfonic acid (11Cl-PF3OUdS)	1.51 U	1.51 U	1.54 U	1.56 U	1.54 U	1.5 U	1.49 U	1.49 U
4,8-dioxa-3H-perfluorononanoic acid (ADONA)	1.51 U	1.51 U	1.54 U	1.56 U	1.54 U	1.5 U	1.49 U	1.49 U
9-chlorohexadecafluoro-3-oxanone-1-sulfonic acid (9CI-PF3ONS)	1.51 U	1.51 U	1.54 U	1.56 U	1.54 U	1.5 U	1.49 U	1.49 U
N-Ethyl Perfluorooctanesulfonamidoacetic Acid (EtFOSAA)	1.51 U	1.51 U	1.54 U	1.56 U	1.54 U	1.5 U	1.49 U	1.49 U
N-Methyl Perfluorooctanesulfonamidoacetic Acid (MeFOSAA)	1.51 U	1.51 U	1.54 U	1.56 U	1.54 U	1.5 U	1.49 U	1.49 U
Perfluoro-2-methyl-3-oxahexanoic acid (HFPO-DA)	1.51 U	1.51 U	1.54 U	1.56 U	1.54 U	1.5 U	1.49 U	1.49 U
Perfluorobutanesulfonic acid (PFBS)	1.51 U	1.51 U	1.54 U	1.56 U	112	1.5 U	41.5	41.8
Perfluorodecanoic Acid (PFDA)	1.51 U	1.51 U	1.54 U	1.56 U	1.54 U	1.5 U	1.49 U	1.49 U
Perfluorododecanoic Acid (PFDoA)	1.51 U	1.51 U	1.54 U	1.56 U	1.54 U	1.5 U	1.49 U	1.49 U
Perfluoroheptanoic acid (PFHpA)	1.51 U	1.51 U	1.54 U	1.56 U	37.7	1.5 U	17.6	17.6
Perfluorohexanesulfonic acid (PFHxS)	1.51 U	1.51 U	1.54 U	1.56 U	98.2	1.5 U	191	189
Perfluorohexanoic Acid (PFHxA)	1.51 U	1.51 U	1.54 U	1.56 U	337	1.5 U	60.4	61.7
Perfluorononanoic acid (PFNA)	1.51 U	1.51 U	1.54 U	1.56 U	1.54 U	1.5 U	1.49 U	1.49 U
Perfluorooctane Sulfonate (PFOS)	1.51 U	1.51 U	1.54 U	1.56 U	1.54 U	1.5 U	10.3	10.2
Perfluorooctanoic acid (PFOA)	1.51 U	1.51 U	1.54 U	1.56 U	332	1.5 U	169	165
Perfluorotetradecanoic Acid (PFTeDA)	1.51 U	1.51 U	1.54 U	1.56 U	1.54 U	1.5 U	1.49 U	1.49 U
Perfluorotridecanoic Acid (PFTrDA)	1.51 U	1.51 U	1.54 U	1.56 U	1.54 U	1.5 U	1.49 U	1.49 U
Perfluoroundecanoic Acid (PFUnA)	1.51 U	1.51 U	1.54 U	1.56 U	1.54 U	1.5 U	1.49 U	1.49 U

Notes:

DD - Analyte reported from a dilution

Sample ID	WI-CV-3FB10-1120	WI-CV-3FB11-1120	WI-CV-3FB17-1120	WI-CV-3RW10-1120	WI-CV-3RW11-1120	WI-CV-3RW11P-1120	WI-CV-3RW17-1120
Sample Date	11/9/20	11/11/20	11/9/20	11/9/20	11/11/20	11/11/20	11/9/20
Chemical Name							
Semivolatile Organic Compounds (NG/L)							
11-chloroeicosafluoro-3-oxaundecane-1-sulfonic acid (11CI-PF3OUdS)	1.51 U	1.44 U	1.52 U	1.51 U	1.52 U	1.51 U	1.55 U
4,8-dioxa-3H-perfluorononanoic acid (ADONA)	1.51 U	1.44 U	1.52 U	1.51 U	1.52 U	1.51 U	1.55 U
9-chlorohexadecafluoro-3-oxanone-1-sulfonic acid (9CI-PF3ONS)	1.51 U	1.44 U	1.52 U	1.51 U	1.52 U	1.51 U	1.55 U
N-Ethyl Perfluorooctanesulfonamidoacetic Acid (EtFOSAA)	1.51 U	1.44 U	1.52 U	1.51 U	1.52 U	1.51 U	1.55 U
N-Methyl Perfluorooctanesulfonamidoacetic Acid (MeFOSAA)	1.51 U	1.44 U	1.52 U	1.51 U	1.52 U	1.51 U	1.55 U
Perfluoro-2-methyl-3-oxahexanoic acid (HFPO-DA)	1.51 U	1.44 U	1.52 U	1.51 U	1.52 U	1.51 U	1.55 U
Perfluorobutanesulfonic acid (PFBS)	1.51 U	1.44 U	1.52 U	190	32.9	30.7	1.55 U
Perfluorodecanoic Acid (PFDA)	1.51 U	1.44 U	1.52 U	1.51 U	1.52 U	1.51 U	1.55 U
Perfluorododecanoic Acid (PFDoA)	1.51 U	1.44 U	1.52 U	1.51 U	1.52 U	1.51 U	1.55 U
Perfluoroheptanoic acid (PFHpA)	1.51 U	1.44 U	1.52 U	19.9	14.6	14.4	1.55 U
Perfluorohexanesulfonic acid (PFHxS)	1.51 U	1.44 U	1.52 U	80.9	80.4	76.8	1.55 U
Perfluorohexanoic Acid (PFHxA)	1.51 U	1.44 U	1.52 U	250	91.9	90.1	1.55 U
Perfluorononanoic acid (PFNA)	1.51 U	1.44 U	1.52 U	1.51 U	1.52 U	1.51 U	1.55 U
Perfluorooctane Sulfonate (PFOS)	1.51 U	1.44 U	1.52 U	2.12	1.92 J	1.5 J	1.55 U
Perfluorooctanoic acid (PFOA)	1.51 U	1.44 U	1.52 U	106	396	384	1.55 U
Perfluorotetradecanoic Acid (PFTeDA)	1.51 U	1.44 U	1.52 U	1.51 U	1.52 U	1.51 U	1.55 U
Perfluorotridecanoic Acid (PFTrDA)	1.51 U	1.44 U	1.52 U	1.51 U	1.52 U	1.51 U	1.55 U
Perfluoroundecanoic Acid (PFUnA)	1.51 U	1.44 U	1.52 U	1.51 U	1.52 U	1.51 U	1.55 U

Notes:

DD - Analyte reported from a dilution

Sample ID	WI-A06-FB18-1120	WI-A06-FB20-1120	WI-A06-RW18-1120	WI-A06-RW20-1120	WI-AF-1FB51-1120	WI-AF-1RW51-1120	WI-CV-1FB37-1120	WI-CV-1FB72-1120	WI-CV-1RW37-1120
Sample Date	11/18/20	11/18/20	11/18/20	11/18/20	11/18/20	11/18/20	11/13/20	11/18/20	11/13/20
Chemical Name									
Semivolatile Organic Compounds (NG/L)									
11-chloroeicosafluoro-3-oxaundecane-1-sulfonic acid (11Cl-PF3OUdS)	1.49 U	1.49 U	1.53 U	1.54 U	1.48 U	1.48 U	1.51 U	1.47 U	1.5
4,8-dioxa-3H-perfluorononanoic acid (ADONA)	1.49 U	1.49 U	1.53 U	1.54 U	1.48 U	1.48 U	1.51 U	1.47 U	1.5
9-chlorohexadecafluoro-3-oxanone-1-sulfonic acid (9CI-PF3ONS)	1.49 U	1.49 U	1.53 U	1.54 U	1.48 U	1.48 U	1.51 U	1.47 U	1.5
N-Ethyl Perfluorooctanesulfonamidoacetic Acid (EtFOSAA)	1.49 U	1.49 U	1.53 U	1.54 U	1.48 U	1.48 U	1.51 U	1.47 U	1.5
N-Methyl Perfluorooctanesulfonamidoacetic Acid (MeFOSAA)	1.49 U	1.49 U	1.53 U	1.54 U	1.48 U	1.48 U	1.51 U	1.47 U	1.5
Perfluoro-2-methyl-3-oxahexanoic acid (HFPO-DA)	1.49 U	1.49 U	1.53 U	1.54 U	1.48 U	1.48 U	1.51 U	1.47 U	1.5
Perfluorobutanesulfonic acid (PFBS)	1.49 U	1.49 U	22.9	18.6	1.48 U	1.48 U	1.51 U	1.47 U	1.5
Perfluorodecanoic Acid (PFDA)	1.49 U	1.49 U	1.53 U	1.54 U	1.48 U	1.48 U	1.51 U	1.47 U	1.5
Perfluorododecanoic Acid (PFDoA)	1.49 U	1.49 U	1.53 U	1.54 U	1.48 U	1.48 U	1.51 U	1.47 U	1.5
Perfluoroheptanoic acid (PFHpA)	1.49 U	1.49 U	8.51	3.76	1.48 U	1.48 U	1.51 U	1.47 U	1.5
Perfluorohexanesulfonic acid (PFHxS)	1.49 U	1.49 U	91.3	122	1.48 U	1.48 U	1.51 U	1.47 U	1.5
Perfluorohexanoic Acid (PFHxA)	1.49 U	1.49 U	26.8	21.6	1.48 U	1.48 U	1.51 U	1.47 U	1.5
Perfluorononanoic acid (PFNA)	1.49 U	1.49 U	1.53 U	1.54 U	1.48 U	1.48 U	1.51 U	1.47 U	1.5
Perfluorooctane Sulfonate (PFOS)	1.49 U	1.49 U	18.6	27.4	1.48 U	1.48 U	1.51 U	1.47 U	1.5
Perfluorooctanoic acid (PFOA)	1.49 U	1.49 U	25.5	46.4	1.48 U	1.48 U	1.51 U	1.47 U	1.5
Perfluorotetradecanoic Acid (PFTeDA)	1.49 U	1.49 U	1.53 U	1.54 U	1.48 U	1.48 U	1.51 U	1.47 U	1.5
Perfluorotridecanoic Acid (PFTrDA)	1.49 U	1.49 U	1.53 U	1.54 U	1.48 U	1.48 U	1.51 U	1.47 U	1.5
Perfluoroundecanoic Acid (PFUnA)	1.49 U	1.49 U	1.53 U	1.54 U	1.48 U	1.48 U	1.51 U	1.47 U	1.5

Notes:

J - Analyte present. Value may or may not be accurate or precise NG/L - Nanograms per liter

U - The material was analyzed for, but not detected

Sample ID	WI-CV-1RW72-1120	WI-CV-2FB02-1120	WI-CV-2FB04-1120	WI-CV-2RW02-1120	WI-CV-2RW04-1120	WI-CV-3FB07-1120	WI-CV-3FB18-1120	WI-CV-3RW07-1120
Sample Date	11/18/20	11/13/20	11/13/20	11/13/20	11/13/20	11/13/20	11/18/20	11/13/20
Chemical Name								
Semivolatile Organic Compounds (NG/L)								
11-chloroeicosafluoro-3-oxaundecane-1-sulfonic acid (11Cl-PF3OUdS)	J 1.57 U	1.51 U	1.51 U	1.52 U	1.52 U	1.44 U	1.48 U	1.52 U
4,8-dioxa-3H-perfluorononanoic acid (ADONA)	J 1.57 U	1.51 U	1.51 U	1.52 U	1.52 U	1.44 U	1.48 U	1.52 U
9-chlorohexadecafluoro-3-oxanone-1-sulfonic acid (9CI-PF3ONS)	J 1.57 U	1.51 U	1.51 U	1.52 U	1.52 U	1.44 U	1.48 U	1.52 U
N-Ethyl Perfluorooctanesulfonamidoacetic Acid (EtFOSAA)	J 1.57 U	1.51 U	1.51 U	1.52 U	1.52 U	1.44 U	1.48 U	1.52 U
N-Methyl Perfluorooctanesulfonamidoacetic Acid (MeFOSAA)	J 1.57 U	1.51 U	1.51 U	1.52 U	1.52 U	1.44 U	1.48 U	1.52 U
Perfluoro-2-methyl-3-oxahexanoic acid (HFPO-DA)	J 1.57 U	1.51 U	1.51 U	1.52 U	1.52 U	1.44 U	1.48 U	1.52 U
Perfluorobutanesulfonic acid (PFBS)	J 1.59 J	1.51 U	1.51 U	19.8	17.2	1.44 U	1.48 U	1.52 U
Perfluorodecanoic Acid (PFDA)	J 1.57 U	1.51 U	1.51 U	1.52 U	1.52 U	1.44 U	1.48 U	1.52 U
Perfluorododecanoic Acid (PFDoA)	J 1.57 U	1.51 U	1.51 U	1.52 U	1.52 U	1.44 U	1.48 U	1.52 U
Perfluoroheptanoic acid (PFHpA)	J 1.57 U	1.51 U	1.51 U	17.1	2.95	1.44 U	1.48 U	1.52 U
Perfluorohexanesulfonic acid (PFHxS)	J 1.15 J	1.51 U	1.51 U	53.4	21.7	1.44 U	1.48 U	1.52 U
Perfluorohexanoic Acid (PFHxA)	J 1.86 J	1.51 U	1.51 U	78.9	6.33	1.44 U	1.48 U	1.52 U
Perfluorononanoic acid (PFNA)	J 1.57 U	1.51 U	1.51 U	1.52 U	1.52 U	1.44 U	1.48 U	1.52 U
Perfluorooctane Sulfonate (PFOS)	J 1.57 U	1.51 U	1.51 U	1.52 U	21.6	1.44 U	1.48 U	1.52 U
Perfluorooctanoic acid (PFOA)	J 1.18 J	1.51 U	1.51 U	263	10.8	1.44 U	1.48 U	1.52 U
Perfluorotetradecanoic Acid (PFTeDA)	J 1.57 U	1.51 U	1.51 U	1.52 U		1.44 U	1.48 U	1.52 U
Perfluorotridecanoic Acid (PFTrDA)	J 1.57 U	1.51 U	1.51 U	1.52 U		1.44 U	1.48 U	1.52 U
Perfluoroundecanoic Acid (PFUnA)	J 1.57 U	1.51 U	1.51 U	1.52 U	1.52 U	1.44 U	1.48 U	1.52 U

Notes:

J - Analyte present. Value may or may not be accurate or precise NG/L - Nanograms per liter

U - The material was analyzed for, but not detected

Sample ID	WI-CV-3RW18-1120
Sample Date	11/18/20
Chemical Name	
Semivolatile Organic Compounds (NG/L)	
11-chloroeicosafluoro-3-oxaundecane-1-sulfonic acid (11Cl-PF3OUdS)	1.54 U
4,8-dioxa-3H-perfluorononanoic acid (ADONA)	1.54 U
9-chlorohexadecafluoro-3-oxanone-1-sulfonic acid (9CI-PF3ONS)	1.54 U
N-Ethyl Perfluorooctanesulfonamidoacetic Acid (EtFOSAA)	1.54 U
N-Methyl Perfluorooctanesulfonamidoacetic Acid (MeFOSAA)	1.54 U
Perfluoro-2-methyl-3-oxahexanoic acid (HFPO-DA)	1.54 U
Perfluorobutanesulfonic acid (PFBS)	1.54 U
Perfluorodecanoic Acid (PFDA)	1.54 U
Perfluorododecanoic Acid (PFDoA)	1.54 U
Perfluoroheptanoic acid (PFHpA)	1.54 U
Perfluorohexanesulfonic acid (PFHxS)	1.54 U
Perfluorohexanoic Acid (PFHxA)	1.54 U
Perfluorononanoic acid (PFNA)	1.54 U
Perfluorooctane Sulfonate (PFOS)	1.54 U
Perfluorooctanoic acid (PFOA)	1.54 U
Perfluorotetradecanoic Acid (PFTeDA)	1.54 U
Perfluorotridecanoic Acid (PFTrDA)	1.54 U
Perfluoroundecanoic Acid (PFUnA)	1.54 U

Notes:

J - Analyte present. Value may or may not be accurate or precise NG/L - Nanograms per liter

U - The material was analyzed for, but not detected

Whidbey Island Residential CTO 4384

Page 3 of 3

Sample ID	WI-A06-FB03-0421	WI-A06-FB04-0421	WI-A06-RW03-0421	WI-A06-RW03P-0421	WI-A06-RW04-0421	WI-AF-1FB01-0421	WI-AF-1FB12-0421	WI-AF-1FB28-0421
Sample Date	4/13/21	4/13/21	4/13/21	4/13/21	4/13/21	4/13/21	4/13/21	4/13/21
Chemical Name								
Semivolatile Organic Compounds (NG/L)								
11-chloroeicosafluoro-3-oxaundecane-1-sulfonic acid (11Cl-PF3OUdS)	1.51 U	1.48 U	1.42 U	1.43 U	1.46 U	1.47 U	1.45 U	1.49 U
4,8-dioxa-3H-perfluorononanoic acid (ADONA)	1.51 U	1.48 U	1.42 U	1.43 U	1.46 U	1.47 U	1.45 U	1.49 U
9-chlorohexadecafluoro-3-oxanone-1-sulfonic acid (9CI-PF3ONS)	1.51 U	1.48 U	1.42 U	1.43 U	1.46 U	1.47 U	1.45 U	1.49 U
N-Ethyl Perfluorooctanesulfonamidoacetic Acid (EtFOSAA)	1.51 U	1.48 U	1.42 U	1.43 U	1.46 U	1.47 U	1.45 U	1.49 U
N-Methyl Perfluorooctanesulfonamidoacetic Acid (MeFOSAA)	1.51 U	1.48 U	1.42 U	1.43 U	1.46 U	1.47 U	1.45 U	1.49 U
Perfluoro-2-methyl-3-oxahexanoic acid (HFPO-DA)	1.51 U	1.48 U	1.42 U	1.43 U	1.46 U	1.47 U	1.45 U	1.49 U
Perfluorobutanesulfonic acid (PFBS)	1.51 U	1.48 U	43	40.7	40.1	1.47 U	1.45 U	1.49 U
Perfluorodecanoic Acid (PFDA)	1.51 U	1.48 U	1.42 U	1.43 U	1.46 U	1.47 U	1.45 U	1.49 U
Perfluorododecanoic Acid (PFDoA)	1.51 U	1.48 U	1.42 U	1.43 U	1.46 U	1.47 U	1.45 U	1.49 U
Perfluoroheptanoic acid (PFHpA)	1.51 U	1.48 U	18.6	18.4	3.08	1.47 U	1.45 U	1.49 U
Perfluorohexanesulfonic acid (PFHxS)	1.51 U	1.48 U	131	120	101	1.47 U	1.45 U	1.49 U
Perfluorohexanoic Acid (PFHxA)	1.51 U	1.48 U	52.6	51.7	5.99	1.47 U	1.45 U	1.49 U
Perfluorononanoic acid (PFNA)	1.51 U	1.48 U	1.42 U	1.43 U	1.46 U	1.47 U	1.45 U	1.49 U
Perfluorooctane Sulfonate (PFOS)	1.51 U	1.48 U	16.5	16.3	7.37	1.47 U	1.45 U	1.49 U
Perfluorooctanoic acid (PFOA)	1.51 U	1.48 U	36.4	36.3	7.15	1.47 U	1.45 U	1.49 U
Perfluorotetradecanoic Acid (PFTeDA)	1.51 U	1.48 U	1.42 U	1.43 U	1.46 U	1.47 U	1.45 U	1.49 U
Perfluorotridecanoic Acid (PFTrDA)	1.51 U	1.48 U	1.42 U	1.43 U	1.46 U	1.47 U	1.45 U	1.49 U
Perfluoroundecanoic Acid (PFUnA)	1.51 U	1.48 U	1.42 U	1.43 U	1.46 U	1.47 U	1.45 U	1.49 U

Sample ID	WI-AF-1FB33-0421	WI-AF-1FB40-0421	WI-AF-1FB68-0421	WI-AF-1RW01-0421	WI-AF-1RW12-0421	WI-AF-1RW12P-0421	WI-AF-1RW28-0421	WI-AF-1RW33-0421
Sample Date	4/13/21	4/13/21	4/13/21	4/13/21	4/13/21	4/13/21	4/13/21	4/13/21
Chemical Name								
	•							
Semivolatile Organic Compounds (NG/L)								
11-chloroeicosafluoro-3-oxaundecane-1-sulfonic acid (11Cl-PF3OUdS)	1.58 U	1.47 U	1.49 U	1.46 U	1.43 U	1.42 U	1.41 U	1.52 U
4,8-dioxa-3H-perfluorononanoic acid (ADONA)	1.58 U	1.47 U	1.49 U	1.46 U	1.43 U	1.42 U	1.41 U	1.52 U
9-chlorohexadecafluoro-3-oxanone-1-sulfonic acid (9CI-PF3ONS)	1.58 U	1.47 U	1.49 U	1.46 U	1.43 U	1.42 U	1.41 U	1.52 U
N-Ethyl Perfluorooctanesulfonamidoacetic Acid (EtFOSAA)	1.58 U	1.47 U	1.49 U	1.46 U	1.43 U	1.42 U	1.41 U	1.52 U
N-Methyl Perfluorooctanesulfonamidoacetic Acid (MeFOSAA)	1.58 U	1.47 U	1.49 U	1.46 U	1.43 U	1.42 U	1.41 U	1.52 U
Perfluoro-2-methyl-3-oxahexanoic acid (HFPO-DA)	1.58 U	1.47 U	1.49 U	1.46 U	1.43 U	1.42 U	1.41 U	1.52 U
Perfluorobutanesulfonic acid (PFBS)	1.58 U	1.47 U	1.49 U	1.46 U	2.49	2.44	2.62	88.6
Perfluorodecanoic Acid (PFDA)	1.58 U	1.47 U	1.49 U	1.46 U	1.43 U	1.42 U	1.41 U	1.52 U
Perfluorododecanoic Acid (PFDoA)	1.58 U	1.47 U	1.49 U	1.46 U	1.43 U	1.42 U	1.41 U	1.52 U
Perfluoroheptanoic acid (PFHpA)	1.58 U	1.47 U	1.49 U	1.46 U	1.17 J	1.11 J	3.96	2.57
Perfluorohexanesulfonic acid (PFHxS)	1.58 U	1.47 U	1.49 U	1.46 U	1.71 J	1.45 J	10.8	11.1
Perfluorohexanoic Acid (PFHxA)	1.58 U	1.47 U	1.49 U	1.46 U	1.35 J	1.33 J	6.1	84.5
Perfluorononanoic acid (PFNA)	1.58 U	1.47 U	1.49 U	1.46 U	1.43 U	1.42 U	1.41 U	1.52 U
Perfluorooctane Sulfonate (PFOS)	1.58 U	1.47 U	1.49 U	1.46 U	2.63	2.13	0.969 J	1.52 U
Perfluorooctanoic acid (PFOA)	1.58 U	1.47 U	1.49 U	1.46 U	6.73	6.88	37.3	1.52 U
Perfluorotetradecanoic Acid (PFTeDA)	1.58 U	1.47 U	1.49 U	1.46 U	1.43 U	1.42 U	1.41 U	1.52 U
Perfluorotridecanoic Acid (PFTrDA)	1.58 U	1.47 U	1.49 U	1.46 U	1.43 U	1.42 U	1.41 U	1.52 U
Perfluoroundecanoic Acid (PFUnA)	1.58 U	1.47 U	1.49 U	1.46 U	1.43 U	1.42 U	1.41 U	1.52 U

Sample ID	WI-AF-1RW40-0421	WI-AF-1RW68-0421	WI-AF-3FB41-0421	WI-AF-3RW41-0421	WI-AF-3RW41P-0421	WI-CV-1FB01-0421	WI-CV-1FB07-0421	WI-CV-1FB14-0421
Sample Date	4/13/21	4/13/21	4/13/21	4/13/21	4/13/21	4/12/21	4/12/21	4/12/21
Chemical Name								
Semivolatile Organic Compounds (NG/L)								
11-chloroeicosafluoro-3-oxaundecane-1-sulfonic acid (11Cl-PF3OUdS)	1.45 U	1.5 U	1.48 U	1.46 U	1.41 U	1.48 U	1.45 U	1.47 U
4,8-dioxa-3H-perfluorononanoic acid (ADONA)	1.45 U	1.5 U	1.48 U	1.46 U	1.41 U	1.48 U	1.45 U	1.47 U
9-chlorohexadecafluoro-3-oxanone-1-sulfonic acid (9CI-PF3ONS)	1.45 U	1.5 U	1.48 U	1.46 U	1.41 U	1.48 U	1.45 U	1.47 U
N-Ethyl Perfluorooctanesulfonamidoacetic Acid (EtFOSAA)	1.45 U	1.5 U	1.48 U	1.46 U	1.41 U	1.48 U	1.45 U	1.47 U
N-Methyl Perfluorooctanesulfonamidoacetic Acid (MeFOSAA)	1.45 U	1.5 U	1.48 U	1.46 U	1.41 U	1.48 U	1.45 U	1.47 U
Perfluoro-2-methyl-3-oxahexanoic acid (HFPO-DA)	1.45 U	1.5 U	1.48 U	1.46 U	1.41 U	1.48 U	1.45 U	1.47 U
Perfluorobutanesulfonic acid (PFBS)	1.15 J	1.5 U	1.48 U	53.6	55.3	1.48 U	1.45 U	1.47 U
Perfluorodecanoic Acid (PFDA)	1.45 U	1.5 U	1.48 U	1.46 U	1.41 U	1.48 U	1.45 U	1.47 U
Perfluorododecanoic Acid (PFDoA)	1.45 U	1.5 U	1.48 U	1.46 U	1.41 U	1.48 U	1.45 U	1.47 U
Perfluoroheptanoic acid (PFHpA)	1.45 U	1.5 U	1.48 U	2.84	2.84	1.48 U	1.45 U	1.47 U
Perfluorohexanesulfonic acid (PFHxS)	6.51	1.5 U	1.48 U	60.1	60.2	1.48 U	1.45 U	1.47 U
Perfluorohexanoic Acid (PFHxA)	0.913 J	1.5 U	1.48 U	12.5	12.6	1.48 U	1.45 U	1.47 U
Perfluorononanoic acid (PFNA)	1.45 U	1.5 U	1.48 U	1.46 U	1.41 U	1.48 U	1.45 U	1.47 U
Perfluorooctane Sulfonate (PFOS)	3.91	1.5 U	1.48 U	17.7	17.5	1.48 U	1.45 U	1.47 U
Perfluorooctanoic acid (PFOA)	3.24	1.5 U	1.48 U	4.68	4.8	1.48 U	1.45 U	1.47 U
Perfluorotetradecanoic Acid (PFTeDA)	1.45 U	1.5 U	1.48 U	1.46 U	1.41 U	1.48 U	1.45 U	1.47 U
Perfluorotridecanoic Acid (PFTrDA)	1.45 U	1.5 U	1.48 U	1.46 U	1.41 U	1.48 U	1.45 U	1.47 U
Perfluoroundecanoic Acid (PFUnA)	1.45 U	1.5 U	1.48 U	1.46 U	1.41 U	1.48 U	1.45 U	1.47 U

Sample ID	WI-CV-1FB27-0421	WI-CV-1FB72-0421	WI-CV-1RW01-0421	WI-CV-1RW07-0421	WI-CV-1RW07P-0421	WI-CV-1RW14-0421	WI-CV-1RW27-0421	WI-CV-1RW72-0421
Sample Date	4/14/21	4/12/21	4/12/21	4/12/21	4/12/21	4/12/21	4/14/21	4/12/21
Chemical Name								
Semivolatile Organic Compounds (NG/L)								I
11-chloroeicosafluoro-3-oxaundecane-1-sulfonic acid (11CI-PF3OUdS)	1.48 U	1.47 U	1.41 U	1.43 U	1.51 U	1.42 U	1.43 U	1.46 U
4,8-dioxa-3H-perfluorononanoic acid (ADONA)	1.48 U	1.47 U	1.41 U	1.43 U	1.51 U	1.42 U	1.43 U	1.46 U
9-chlorohexadecafluoro-3-oxanone-1-sulfonic acid (9CI-PF3ONS)	1.48 U	1.47 U	1.41 U	1.43 U	1.51 U	1.42 U	1.43 U	1.46 U
N-Ethyl Perfluorooctanesulfonamidoacetic Acid (EtFOSAA)	1.48 U	1.47 U	1.41 U	1.43 U	1.51 U	1.42 U	1.43 U	1.46 U
N-Methyl Perfluorooctanesulfonamidoacetic Acid (MeFOSAA)	1.48 U	1.47 U	1.41 U	1.43 U	1.51 U	1.42 U	1.43 U	1.46 U
Perfluoro-2-methyl-3-oxahexanoic acid (HFPO-DA)	1.48 U	1.47 U	1.41 U	1.43 U	1.51 U	1.42 U	1.43 U	1.46 U
Perfluorobutanesulfonic acid (PFBS)	1.48 U	1.47 U	27.7	32.3	32.4	1.42 U	1.43 U	1.74 J
Perfluorodecanoic Acid (PFDA)	1.48 U	1.47 U	1.41 U	1.43 U	1.51 U	1.42 U	1.43 U	1.46 U
Perfluorododecanoic Acid (PFDoA)	1.48 U	1.47 U	1.41 U	1.43 U	1.51 U	1.42 U	1.43 U	1.46 U
Perfluoroheptanoic acid (PFHpA)	1.48 U	1.47 U	20.5	13.7	14	1.42 U	1.43 U	1.46 U
Perfluorohexanesulfonic acid (PFHxS)	1.48 U	1.47 U	276	80.1	83.3	1.42 U	1.43 U	1.09 J
Perfluorohexanoic Acid (PFHxA)	1.48 U	1.47 U	73	64.2	67.1	1.42 U	1.87 J	1.53 J
Perfluorononanoic acid (PFNA)	1.48 U	1.47 U	1.41 U	1.43 U	1.51 U	1.42 U	1.43 U	1.46 U
Perfluorooctane Sulfonate (PFOS)	1.48 U	1.47 U	2.89	2.32	2.27	1.42 U	1.43 U	1.46 U
Perfluorooctanoic acid (PFOA)	1.48 U	1.47 U	248	240	243	1.42 U	1.43 U	1.1 J
Perfluorotetradecanoic Acid (PFTeDA)	1.48 U	1.47 U	1.41 U	1.43 U	1.51 U	1.42 U	1.43 U	1.46 U
Perfluorotridecanoic Acid (PFTrDA)	1.48 U	1.47 U	1.41 U	1.43 U	1.51 U	1.42 U	1.43 U	1.46 U
Perfluoroundecanoic Acid (PFUnA)	1.48 U	1.47 U	1.41 U	1.43 U	1.51 U	1.42 U	1.43 U	1.46 U

Sample ID	WI-CV-2FB04-0421	WI-CV-2RW04-0421	WI-CV-3FB17-0421	WI-CV-3RW17-0421
Sample Date	4/12/21	4/12/21	4/12/21	4/12/21
Chemical Name				
Semivolatile Organic Compounds (NG/L)				
11-chloroeicosafluoro-3-oxaundecane-1-sulfonic acid (11Cl-PF3OUdS)	1.48 U	1.43 U	1.46 U	1.49 U
4,8-dioxa-3H-perfluorononanoic acid (ADONA)	1.48 U	1.43 U	1.46 U	1.49 U
9-chlorohexadecafluoro-3-oxanone-1-sulfonic acid (9CI-PF3ONS)	1.48 U	1.43 U	1.46 U	1.49 U
N-Ethyl Perfluorooctanesulfonamidoacetic Acid (EtFOSAA)	1.48 U	1.43 U	1.46 U	1.49 U
N-Methyl Perfluorooctanesulfonamidoacetic Acid (MeFOSAA)	1.48 U	1.43 U	1.46 U	1.49 U
Perfluoro-2-methyl-3-oxahexanoic acid (HFPO-DA)	1.48 U	1.43 U	1.46 U	1.49 U
Perfluorobutanesulfonic acid (PFBS)	1.48 U	9.04	1.46 U	1.49 U
Perfluorodecanoic Acid (PFDA)	1.48 U	1.43 U	1.46 U	1.49 U
Perfluorododecanoic Acid (PFDoA)	1.48 U	1.43 U	1.46 U	1.49 U
Perfluoroheptanoic acid (PFHpA)	1.48 U	1.43 U	1.46 U	1.49 U
Perfluorohexanesulfonic acid (PFHxS)	1.48 U	15.2	1.46 U	1.49 U
Perfluorohexanoic Acid (PFHxA)	1.48 U	1.11 J	1.46 U	1.49 U
Perfluorononanoic acid (PFNA)	1.48 U	1.43 U	1.46 U	1.49 U
Perfluorooctane Sulfonate (PFOS)	1.48 U	11.1	1.46 U	1.49 U
Perfluorooctanoic acid (PFOA)	1.48 U	3.59	1.46 U	1.49 U
Perfluorotetradecanoic Acid (PFTeDA)	1.48 U	1.43 U	1.46 U	1.49 U
Perfluorotridecanoic Acid (PFTrDA)	1.48 U	1.43 U	1.46 U	1.49 U
Perfluoroundecanoic Acid (PFUnA)	1.48 U	1.43 U	1.46 U	1.49 U

Whidbey Island CTO 4384 Unvalidated

Sample ID	WI-A06-FB05-0421	WI-A06-FB14-0421	WI-A06-FB20-0421	WI-A06-FB24-0421	WI-A06-RW05-0421	WI-A06-RW14-0421	WI-A06-RW20-0421	WI-A06-RW24-0421
Sample Date	4/15/21	4/15/21	4/15/21	4/15/21	4/15/21	4/15/21	4/15/21	4/15/21
Chemical Name								
Semivolatile Organic Compounds (NG/L)								
11-chloroeicosafluoro-3-oxaundecane-1-sulfonic acid (11Cl-PF3OUdS)	1.49 U	1.45 U	1.48 U	1.48 U	1.46 U	1.46 U	1.48 U	1.45 U
4,8-dioxa-3H-perfluorononanoic acid (ADONA)	1.49 U	1.45 U	1.48 U	1.48 U	1.46 U	1.46 U	1.48 U	1.45 U
9-chlorohexadecafluoro-3-oxanone-1-sulfonic acid (9CI-PF3ONS)	1.49 U	1.45 U	1.48 U	1.48 U	1.46 U	1.46 U	1.48 U	1.45 U
N-Ethyl Perfluorooctanesulfonamidoacetic Acid (EtFOSAA)	1.49 U	1.45 U	1.48 U	1.48 U	1.46 U	1.46 U	1.48 U	1.45 U
N-Methyl Perfluorooctanesulfonamidoacetic Acid (MeFOSAA)	1.49 U	1.45 U	1.48 U	1.48 U	1.46 U	1.46 U	1.48 U	1.45 U
Perfluoro-2-methyl-3-oxahexanoic acid (HFPO-DA)	1.49 U	1.45 U	1.48 U	1.48 U	1.46 U	1.46 U	1.48 U	1.45 U
Perfluorobutanesulfonic acid (PFBS)	1.49 U	1.45 U	1.48 U	1.48 U	23.7	62.5	23.7	29
Perfluorodecanoic Acid (PFDA)	1.49 U	1.45 U	1.48 U	1.48 U	1.46 U	1.46 U	1.48 U	1.45 U
Perfluorododecanoic Acid (PFDoA)	1.49 U	1.45 U	1.48 U	1.48 U	1.46 U	1.46 U	1.48 U	1.45 U
Perfluoroheptanoic acid (PFHpA)	1.49 U	1.45 U	1.48 U	1.48 U	13.2	17.9	3.93	8.69
Perfluorohexanesulfonic acid (PFHxS)	1.49 U	1.45 U	1.48 U	1.48 U	181	275	166	418 DD
Perfluorohexanoic Acid (PFHxA)	1.49 U	1.45 U	1.48 U	1.48 U	37.1	68.8	22	53
Perfluorononanoic acid (PFNA)	1.49 U	1.45 U	1.48 U	1.48 U	0.875 J	1.46 U	1.48 U	1.45 U
Perfluorooctane Sulfonate (PFOS)	1.49 U	1.45 U	1.48 U	1.48 U	64.2	16.6	32.5	245
Perfluorooctanoic acid (PFOA)	1.49 U	1.45 U	1.48 U	1.48 U	48.7	27	50.1	57.2
Perfluorotetradecanoic Acid (PFTeDA)	1.49 U	1.45 U	1.48 U	1.48 U	1.46 U	1.46 U	1.48 U	1.45 U
Perfluorotridecanoic Acid (PFTrDA)	1.49 U	1.45 U	1.48 U	1.48 U	1.46 U	1.46 U	1.48 U	1.45 U
Perfluoroundecanoic Acid (PFUnA)	1.49 U	1.45 U	1.48 U	1.48 U	1.46 U	1.46 U	1.48 U	1.45 U

Notes:

DD - Diluted result
J - Analyte present. Value may or may not be accurate or precise
NG/L - Nanograms per liter

U - The material was analyzed for, but not detected

Whidbey Island CTO 4384 Unvalidated

Sample ID	WI-AF-1FB25-0421	WI-AF-1RW25-0421	WI-AF-3FB18-0421	WI-AF-3RW18-0421	WI-CV-2FB02-0421	WI-CV-2RW02-0421	WI-CV-3FB07-0421	WI-CV-3RW07-0421
Sample Date	4/15/21	4/15/21	4/15/21	4/15/21	4/14/21	4/14/21	4/14/21	4/14/21
Chemical Name								
Semivolatile Organic Compounds (NG/L)								
11-chloroeicosafluoro-3-oxaundecane-1-sulfonic acid (11CI-PF3OUdS)	1.46 U	1.47 U	1.43 U	1.51 U	1.46 U	1.42 U	1.5 U	1.48 U
4,8-dioxa-3H-perfluorononanoic acid (ADONA)	1.46 U	1.47 U	1.43 U	1.51 U	1.46 U	1.42 U	1.5 U	1.48 U
9-chlorohexadecafluoro-3-oxanone-1-sulfonic acid (9CI-PF3ONS)	1.46 U	1.47 U	1.43 U	1.51 U	1.46 U	1.42 U	1.5 U	1.48 U
N-Ethyl Perfluorooctanesulfonamidoacetic Acid (EtFOSAA)	1.46 U	1.47 U	1.43 U	1.51 U	1.46 U	1.42 U	1.5 U	1.48 U
N-Methyl Perfluorooctanesulfonamidoacetic Acid (MeFOSAA)	1.46 U	1.47 U	1.43 U	1.51 U	1.46 U	1.42 U	1.5 U	1.48 U
Perfluoro-2-methyl-3-oxahexanoic acid (HFPO-DA)	1.46 U	1.47 U	1.43 U	1.51 U	1.46 U	1.42 U	1.5 U	1.48 U
Perfluorobutanesulfonic acid (PFBS)	1.46 U	0.839 J	1.43 U	1.51 U	1.46 U	25.6	1.5 U	1.48 U
Perfluorodecanoic Acid (PFDA)	1.46 U	1.47 U	1.43 U	1.51 U	1.46 U	1.42 U	1.5 U	1.48 U
Perfluorododecanoic Acid (PFDoA)	1.46 U	1.47 U	1.43 U	1.51 U	1.46 U	1.42 U	1.5 U	1.48 U
Perfluoroheptanoic acid (PFHpA)	1.46 U	1.47 U	1.43 U	1.51 U	1.46 U	17.2	1.5 U	1.48 U
Perfluorohexanesulfonic acid (PFHxS)	1.46 U	1.47 U	1.43 U	1.51 U	1.46 U	66.9	1.5 U	1.48 U
Perfluorohexanoic Acid (PFHxA)	1.46 U	1.47 U	1.43 U	1.51 U	1.46 U	70.7	1.5 U	1.48 U
Perfluorononanoic acid (PFNA)	1.46 U	1.47 U	1.43 U	1.51 U	1.46 U	1.42 U	1.5 U	1.48 U
Perfluorooctane Sulfonate (PFOS)	1.46 U	1.47 U	1.43 U	1.51 U	1.46 U	1.42 U	1.5 U	1.48 U
Perfluorooctanoic acid (PFOA)	1.46 U	1.47 U	1.43 U	1.51 U	1.46 U	298	1.5 U	1.48 U
Perfluorotetradecanoic Acid (PFTeDA)	1.46 U	1.47 U	1.43 U	1.51 U	1.46 U	1.42 U	1.5 U	1.48 U
Perfluorotridecanoic Acid (PFTrDA)	1.46 U	1.47 U	1.43 U	1.51 U	1.46 U	1.42 U	1.5 U	1.48 U
Perfluoroundecanoic Acid (PFUnA)	1.46 U	1.47 U	1.43 U	1.51 U	1.46 U	1.42 U	1.5 U	1.48 L

Notes:

DD - Diluted result

J - Analyte present. Value may or may not be accurate or precise NG/L - Nanograms per liter

U - The material was analyzed for, but not detected

Sample ID	WI-A06-FB08-0421	WI-A06-FB19-0421	WI-A06-RW08-0421	WI-A06-RW19-0421	WI-AF-1FB32-0421	WI-AF-1FB32PP-0421	WI-AF-1FB51-0421	WI-AF-1RW32-0421
Sample Date	4/16/21	4/16/21	4/16/21	4/16/21	4/16/21	4/16/21	4/16/21	4/16/21
Chemical Name								
Semivolatile Organic Compounds (NG/L)								
11-chloroeicosafluoro-3-oxaundecane-1-sulfonic acid (11Cl-PF3OUdS)	1.49 U	1.53 U	1.42 U	1.45 U	1.48 U	1.55 U	1.48 U	1.52 U
4,8-dioxa-3H-perfluorononanoic acid (ADONA)	1.49 U	1.53 U	1.42 U	1.45 U	1.48 U	1.55 U	1.48 U	1.52 U
9-chlorohexadecafluoro-3-oxanone-1-sulfonic acid (9CI-PF3ONS)	1.49 U	1.53 U	1.42 U	1.45 U	1.48 U	1.55 U	1.48 U	1.52 U
N-Ethyl Perfluorooctanesulfonamidoacetic Acid (EtFOSAA)	1.49 U	1.53 U	1.42 U	1.45 U	1.48 U	1.55 U	1.48 U	1.52 U
N-Methyl Perfluorooctanesulfonamidoacetic Acid (MeFOSAA)	1.49 U	1.53 U	1.42 U	1.45 U	1.48 U	1.55 U	1.48 U	1.52 U
Perfluoro-2-methyl-3-oxahexanoic acid (HFPO-DA)	1.49 U	1.53 U	1.42 U	1.45 U	1.48 U	1.55 U	1.48 U	1.52 U
Perfluorobutanesulfonic acid (PFBS)	1.49 U	1.53 U	22	65.6	1.48 U	1.55 U	1.48 U	1,170 DD
Perfluorodecanoic Acid (PFDA)	1.49 U	1.53 U	1.42 U	1.45 U	1.48 U	1.55 U	1.48 U	0.948 J
Perfluorododecanoic Acid (PFDoA)	1.49 U	1.53 U	1.42 U	1.45 U	1.48 U	1.55 U	1.48 U	1.52 U
Perfluoroheptanoic acid (PFHpA)	1.49 U	1.53 U	7.58	30.9	1.48 U	1.55 U	1.48 U	99.6
Perfluorohexanesulfonic acid (PFHxS)	1.49 U	1.53 U	112	299	1.48 U	1.55 U	1.48 U	10,800 DD
Perfluorohexanoic Acid (PFHxA)	1.49 U	1.53 U	13.9	61.7	1.48 U	1.55 U	1.48 U	863 DD
Perfluorononanoic acid (PFNA)	1.49 U	1.53 U	2.91	2.87	1.48 U	1.55 U	1.48 U	3.24
Perfluorooctane Sulfonate (PFOS)	1.49 U	1.53 U	82.1	99	1.48 U	1.55 U	1.48 U	46,800 DD
Perfluorooctanoic acid (PFOA)	1.49 U	1.53 U	25.1	48.6	1.48 U	1.55 U	1.48 U	306
Perfluorotetradecanoic Acid (PFTeDA)	1.49 U	1.53 U	1.42 U	1.45 U	1.48 U	1.55 U	1.48 U	1.52 U
Perfluorotridecanoic Acid (PFTrDA)	1.49 U	1.53 U	1.42 U	1.45 U	1.48 U	1.55 U	1.48 U	1.52 U
Perfluoroundecanoic Acid (PFUnA)	1.49 U	1.53 U	1.42 U	1.45 U	1.48 U	1.55 U	1.48 U	1.52 U

Notes:

Sample ID	WI-AF-1RW32PP-0421	WI-AF-1RW51-0421	WI-CV-1FB22-0421	WI-CV-1FB23-0421	WI-CV-1FB25-0421	WI-CV-1FB26-0421	WI-CV-1FB37-0421	WI-CV-1FB40-0421
Sample Date	4/16/21	4/16/21	4/14/21	4/14/21	4/14/21	4/14/21	4/16/21	4/14/21
Chemical Name								
Semivolatile Organic Compounds (NG/L)								
11-chloroeicosafluoro-3-oxaundecane-1-sulfonic acid (11CI-PF3OUdS)	1.54 U	1.43 U	1.44 U	1.49 U	1.48 U	1.51 U	1.48 U	1.48 U
4,8-dioxa-3H-perfluorononanoic acid (ADONA)	1.54 U	1.43 U	1.44 U	1.49 U	1.48 U	1.51 U	1.48 U	1.48 U
9-chlorohexadecafluoro-3-oxanone-1-sulfonic acid (9CI-PF3ONS)	1.54 U	1.43 U	1.44 U	1.49 U	1.48 U	1.51 U	1.48 U	1.48 U
N-Ethyl Perfluorooctanesulfonamidoacetic Acid (EtFOSAA)	1.54 U	1.43 U	1.44 U	1.49 U	1.48 U	1.51 U	1.48 U	1.48 U
N-Methyl Perfluorooctanesulfonamidoacetic Acid (MeFOSAA)	1.54 U	1.43 U	1.44 U	1.49 U	1.48 U	1.51 U	1.48 U	1.48 U
Perfluoro-2-methyl-3-oxahexanoic acid (HFPO-DA)	1.54 U	1.43 U	1.44 U	1.49 U	1.48 U	1.51 U	1.48 U	1.48 U
Perfluorobutanesulfonic acid (PFBS)	38.4	1.43 U	1.44 U	1.49 U	1.48 U	1.51 U	1.48 U	1.48 U
Perfluorodecanoic Acid (PFDA)	1.54 U	1.43 U	1.44 U	1.49 U	1.48 U	1.51 U	1.48 U	1.48 U
Perfluorododecanoic Acid (PFDoA)	1.54 U	1.43 U	1.44 U	1.49 U	1.48 U	1.51 U	1.48 U	1.48 U
Perfluoroheptanoic acid (PFHpA)	1.54 U	1.43 U	1.44 U	1.49 U	1.48 U	1.51 U	1.48 U	1.48 U
Perfluorohexanesulfonic acid (PFHxS)	1.54 U	0.922 J	1.44 U	1.49 U	1.48 U	1.51 U	1.48 U	1.48 U
Perfluorohexanoic Acid (PFHxA)	1.54 U	1.43 U	1.44 U	1.49 U	1.48 U	1.51 U	1.48 U	1.48 U
Perfluorononanoic acid (PFNA)	1.54 U	1.43 U	1.44 U	1.49 U	1.48 U	1.51 U	1.48 U	1.48 U
Perfluorooctane Sulfonate (PFOS)	78.6	1.43 U	1.44 U	1.49 U	1.48 U	1.51 U	1.48 U	1.48 U
Perfluorooctanoic acid (PFOA)	43.4	1.43 U	1.44 U	1.49 U	1.48 U	1.51 U	1.48 U	1.48 U
Perfluorotetradecanoic Acid (PFTeDA)	1.54 U	1.43 U	1.44 U	1.49 U	1.48 U	1.51 U	1.48 U	1.48 U
Perfluorotridecanoic Acid (PFTrDA)	1.54 U	1.43 U	1.44 U	1.49 U	1.48 U	1.51 U	1.48 U	1.48 U
Perfluoroundecanoic Acid (PFUnA)	1.54 U	1.43 U	1.44 U	1.49 U	1.48 U	1.51 U	1.48 U	1.48 U

Notes:

Sample ID	WI-CV-1FB67-0421	WI-CV-1RW22-0421	WI-CV-1RW23-0421	WI-CV-1RW25-0421	WI-CV-1RW26-0421	WI-CV-1RW26P-0421	WI-CV-1RW37-0421	WI-CV-1RW40-0421
Sample Date	4/14/21	4/14/21	4/14/21	4/14/21	4/14/21	4/14/21	4/16/21	4/14/21
Chemical Name								
Semivolatile Organic Compounds (NG/L)								
11-chloroeicosafluoro-3-oxaundecane-1-sulfonic acid (11CI-PF3OUdS)	1.43 U	1.48 U	1.45 U	1.46 U	1.46 U	1.49 U	1.47 U	1.42 U
4,8-dioxa-3H-perfluorononanoic acid (ADONA)	1.43 U	1.48 U	1.45 U	1.46 U	1.46 U	1.49 U	1.47 U	1.42 U
9-chlorohexadecafluoro-3-oxanone-1-sulfonic acid (9CI-PF3ONS)	1.43 U	1.48 U	1.45 U	1.46 U	1.46 U	1.49 U	1.47 U	1.42 U
N-Ethyl Perfluorooctanesulfonamidoacetic Acid (EtFOSAA)	1.43 U	1.48 U	1.45 U	1.46 U	1.46 U	1.49 U	1.47 U	1.42 U
N-Methyl Perfluorooctanesulfonamidoacetic Acid (MeFOSAA)	1.43 U	1.48 U	1.45 U	1.46 U	1.46 U	1.49 U	1.47 U	1.42 U
Perfluoro-2-methyl-3-oxahexanoic acid (HFPO-DA)	1.43 U	1.48 U	1.45 U	1.46 U	1.46 U	1.49 U	1.47 U	1.42 U
Perfluorobutanesulfonic acid (PFBS)	1.43 U	1.48 U	20.6	1.46 U	1.46 U	1.49 U	1.47 U	1.42 U
Perfluorodecanoic Acid (PFDA)	1.43 U	1.48 U	1.45 U	1.46 U	1.46 U	1.49 U	1.47 U	1.42 U
Perfluorododecanoic Acid (PFDoA)	1.43 U	1.48 U	1.45 U	1.46 U	1.46 U	1.49 U	1.47 U	1.42 U
Perfluoroheptanoic acid (PFHpA)	1.43 U	1.48 U	9.96	1.46 U	1.46 U	1.49 U	1.47 U	1.42 U
Perfluorohexanesulfonic acid (PFHxS)	1.43 U	1.48 U	69.7	1.46 U	1.46 U	1.49 U	1.47 U	1.42 U
Perfluorohexanoic Acid (PFHxA)	1.43 U	1.48 U	39.6	1.46 U	1.46 U	1.49 U	1.47 U	1.42 U
Perfluorononanoic acid (PFNA)	1.43 U	1.48 U	1.45 U	1.46 U	1.46 U	1.49 U	1.47 U	1.42 U
Perfluorooctane Sulfonate (PFOS)	1.43 U	1.48 U	1.44 J	1.46 U	1.46 U	1.49 U	1.47 U	1.42 U
Perfluorooctanoic acid (PFOA)	1.43 U	1.48 U	66.3	1.46 U	1.46 U	1.49 U	1.47 U	1.42 U
Perfluorotetradecanoic Acid (PFTeDA)	1.43 U	1.48 U	1.45 U	1.46 U	1.46 U	1.49 U	1.47 U	1.42 U
Perfluorotridecanoic Acid (PFTrDA)	1.43 U	1.48 U	1.45 U	1.46 U	1.46 U	1.49 U	1.47 U	1.42 U
Perfluoroundecanoic Acid (PFUnA)	1.43 U	1.48 U	1.45 U	1.46 U	1.46 U	1.49 U	1.47 U	1.42 U

Notes:
DD - Analyzed at a dilution
J - Analyte present. Value may or may not be accurate or precise
NG/L - Nanograms per liter
U - The material was analyzed for, but not detected

Sample ID	WI-CV-1RW67-0421	WI-CV-3FB10-0421	WI-CV-3FB11-0421	WI-CV-3FB18-0421	WI-CV-3RW10-0421	WI-CV-3RW11-0421	WI-CV-3RW11P-0421	WI-CV-3RW18-0421
Sample Date	4/14/21	4/14/21	4/16/21	4/16/21	4/14/21	4/16/21	4/16/21	4/16/21
Chemical Name								
Semivolatile Organic Compounds (NG/L)								
11-chloroeicosafluoro-3-oxaundecane-1-sulfonic acid (11CI-PF3OUdS)	1.46 U	1.45 U	1.48 U	1.48 U	1.44 U	1.54 U	1.53 U	1.44 U
4,8-dioxa-3H-perfluorononanoic acid (ADONA)	1.46 U	1.45 U	1.48 U	1.48 U	1.44 U	1.54 U	1.53 U	1.44 U
9-chlorohexadecafluoro-3-oxanone-1-sulfonic acid (9CI-PF3ONS)	1.46 U	1.45 U	1.48 U	1.48 U	1.44 U	1.54 U	1.53 U	1.44 U
N-Ethyl Perfluorooctanesulfonamidoacetic Acid (EtFOSAA)	1.46 U	1.45 U	1.48 U	1.48 U	1.44 U	1.54 U	1.53 U	1.44 U
N-Methyl Perfluorooctanesulfonamidoacetic Acid (MeFOSAA)	1.46 U	1.45 U	1.48 U	1.48 U	1.44 U	1.54 U	1.53 U	1.44 U
Perfluoro-2-methyl-3-oxahexanoic acid (HFPO-DA)	1.46 U	1.45 U	1.48 U	1.48 U	1.44 U	1.54 U	1.53 U	1.44 U
Perfluorobutanesulfonic acid (PFBS)	1.46 U	1.45 U	1.48 U	1.48 U	229	33.5	33	1.44 U
Perfluorodecanoic Acid (PFDA)	1.46 U	1.45 U	1.48 U	1.48 U	1.44 U	1.54 U	1.53 U	1.44 U
Perfluorododecanoic Acid (PFDoA)	1.46 U	1.45 U	1.48 U	1.48 U	1.44 U	1.54 U	1.53 U	1.44 U
Perfluoroheptanoic acid (PFHpA)	1.46 U	1.45 U	1.48 U	1.48 U	22.9	12.5	12.6	1.44 U
Perfluorohexanesulfonic acid (PFHxS)	1.46 U	1.45 U	1.48 U	1.48 U	117	91.1	87.6	1.44 U
Perfluorohexanoic Acid (PFHxA)	1.46 U	1.45 U	1.48 U	1.48 U	237	69.6	70.8	1.44 U
Perfluorononanoic acid (PFNA)	1.46 U	1.45 U	1.48 U	1.48 U	1.44 U	1.54 U	1.53 U	1.44 U
Perfluorooctane Sulfonate (PFOS)	1.46 U	1.45 U	1.48 U	1.48 U	2.41	1.66 J	1.85 J	1.44 U
Perfluorooctanoic acid (PFOA)	1.46 U	1.45 U	1.48 U	1.48 U	133	346	375	1.44 U
Perfluorotetradecanoic Acid (PFTeDA)	1.46 U	1.45 U	1.48 U	1.48 U	1.44 U	1.54 U	1.53 U	1.44 U
Perfluorotridecanoic Acid (PFTrDA)	1.46 U	1.45 U	1.48 U	1.48 U	1.44 U	1.54 U	1.53 U	1.44 U
Perfluoroundecanoic Acid (PFUnA)	1.46 U	1.45 U	1.48 U	1.48 U	1.44 U	1.54 U	1.53 U	1.44 U

Notes:

Sample ID	WI-CV-1FB90-0421	WI-CV-1RW90-0421
Sample Date	4/21/21	4/21/21
Chemical Name		
Semivolatile Organic Compounds (NG/L)		
11-chloroeicosafluoro-3-oxaundecane-1-sulfonic acid (11Cl-PF3OUdS)	1.51 U	1.45 U
4,8-dioxa-3H-perfluorononanoic acid (ADONA)	1.51 U	1.45 U
9-chlorohexadecafluoro-3-oxanone-1-sulfonic acid (9CI-PF3ONS)	1.51 U	1.45 U
N-Ethyl Perfluorooctanesulfonamidoacetic Acid (EtFOSAA)	1.51 U	1.45 U
N-Methyl Perfluorooctanesulfonamidoacetic Acid (MeFOSAA)	1.51 U	1.45 U
Perfluoro-2-methyl-3-oxahexanoic acid (HFPO-DA)	1.51 U	1.45 U
Perfluorobutanesulfonic acid (PFBS)	1.51 U	41.3
Perfluorodecanoic Acid (PFDA)	1.51 U	1.45 U
Perfluorododecanoic Acid (PFDoA)	1.51 U	1.45 U
Perfluoroheptanoic acid (PFHpA)	1.51 U	18.2
Perfluorohexanesulfonic acid (PFHxS)	1.51 U	174
Perfluorohexanoic Acid (PFHxA)	1.51 U	58
Perfluorononanoic acid (PFNA)	1.51 U	1.45 U
Perfluorooctane Sulfonate (PFOS)	1.51 U	9.28
Perfluorooctanoic acid (PFOA)	1.51 U	161
Perfluorotetradecanoic Acid (PFTeDA)	1.51 U	1.45 U
Perfluorotridecanoic Acid (PFTrDA)	1.51 U	1.45 U
Perfluoroundecanoic Acid (PFUnA)	1.51 U	1.45 U

Notes:

NG/L - Nanograms per liter U - The material was analyzed for, but not detected

Attachment 3
Data Validation Summary Reports



DATA VALIDATION SUMMARY REPORT NAS WHIDBEY ISLAND, WASHINGTON

Client:

CH2M HILL, Inc., Corvallis, Oregon

SDG:

2104150

Laboratory:

Vista Analytical Laboratory, El Dorado Hills, California

Site:

NAS Whidbey Island, Residential Wells, CTO-4384, Washington

Date: May 26, 2021

		PFAS	
EDS ID	Client Sample ID	Laboratory Sample ID	Matrix
1	WI-CV-1RW01-0421	2104150-01	Water
2	WI-CV-1FB01-0421	2104150-02	Water
3	WI-CV-1RW07-0421	2104150-03	Water
4	WI-CV-1RW07P-0421	2104150-04	Water
5	WI-CV-1FB07-0421	2104150-05	Water
6	WI-CV-3RW17-0421	2104150-06	Water
7	WI-CV-3FB17-0421	2104150-07	Water
8	WI-CV-1RW14-0421	2104150-08	Water
9	WI-CV-1FB14-0421	2104150-09	Water
10	WI-CV-2RW04-0421	2104150-10	Water
11	WI-CV-2FB04-0421	2104150-11	Water
12	WI-CV-1RW72-0421	2104150-12	Water
13	WI-CV-1FB72-0421	2104150-13	Water
14	WI-AF-1RW68-0421	2104150-14	Water
15	WI-AF-1FB68-0421	2104150-15	Water
16	WI-AF-1RW12-0421	2104150-16	Water
17	WI-AF-1RW12P-0421	2104150-17	Water
18	WI-AF-1FB12-0421	2104150-18	Water

A Stage 2B/4 data validation was performed on the analytical data for ten water samples and eight aqueous field blank samples collected on April 12-13, 2021 by CH2M Hill at the NAS Whidbey Island site in Washington. The samples were analyzed under the EPA Method "Determination of Selected Perfluorinated Alkyl Acids in Drinking Water by Solid Phase Extraction and Liquid Chromatography/Tandem Mass Spectrometry (LC/MS/MS)".

Specific method references are as follows:

Analysis PFAS Method References
USEPA Method 537.1

The data have been validated according to the protocols and quality control (QC) requirements of the analytical method, the Final Sampling and Analysis Plan Investigation of Per- and Polyfluoroalkyl Substances in Off-Base Drinking Water Ault Field, Area 6, and Outlying Landing Field Coupeville, Naval Air Station Whidbey Island, April, 2020, Field Change Request (FCR) No. 1,

September 2020, FCR No. 2, November 2020, and the DoD Final General Data Validation Guidelines, November 2019, and the USEPA Data Review and Validation Guidelines as follows:

- The USEPA "Data Review and Validation Guidelines for Perfluoroalkyl Substances (PFASs) Analyzed Using EPA Method 537," November 2018;
- and the reviewer's professional judgment.

The following data quality indicators were reviewed for this report:

Organics

- Date Completeness, Case Narrative & Custody Documentation
- Holding times
- Liquid Chromatography/Mass Spectrometry (LC/MS) Tuning
- Initial and continuing calibration summaries
- Method blank and field QC blank contamination
- Surrogate Spike recoveries
- Matrix Spike/Matrix Spike Duplicate (MS/MSD) recoveries
- Laboratory Control Sample/Laboratory Control Sample Duplicate (LCS/LCSD) recoveries
- Internal standard area and retention time summary forms
- Target Compound Identification
- Compound Quantitation
- Field Duplicate sample precision

A Stage 2B/4 data validation was performed with this review including a recalculation of 100% of the detected results in the samples.

Data Usability Assessment

There were no serious deficiencies of data.

The data are acceptable for the intended purposes. There were no qualifications.

Perfluorinated Alkyl Substances (PFAS)

Data Completeness, Case Narrative & Custody Documentation

• The case narrative and chain-of-custody documentation were included in the data package as required. All criteria were met.

Holding Times

• All samples were extracted within 14 days for water samples and analyzed within 28 days.

LC/MS Tuning

All criteria were met.

Initial Calibration

All relative standard deviation (%RSD) and/or correlation coefficients criteria were met.

Continuing Calibration

• All percent difference (%D) and RRF criteria were met.

Method Blank

• The method blanks were free of contamination.

Field QC Blank

• Field QC sample results are summarized in the table below.

Blank ID	Compound	Conc. ng/L	Qualifier	Affected Samples
WI-CV-1FB01-0421	None - ND	-8/-	-	(*:
WI-CV-1FB07-0421	None - ND		=	7.5
WI-CV-3FB17-0421	None - ND		#	- H
WI-CV-1FB14-0421	None - ND	-	¥) E
WI-CV-2FB04-0421	None - ND	90	¥	(6)
WI-CV-1FB72-0421	None - ND		8	72
WI-AF-1FB68-0421	None - ND		2	=
WI-AF-1FB12-0421	None - ND	(4)	-	<u> </u>

Surrogate Spike Recoveries

All samples exhibited acceptable surrogate %R values.

Matrix Spike/Matrix Spike Duplicate (MS/MSD) Recoveries

MS/MSD samples were not analyzed.

Laboratory Control Samples (LCS)

The LCS samples exhibited acceptable percent recoveries (%R).

Internal Standard (IS) Area Performance

All internal standards met response and retention time (RT) criteria.

Target Compound Identification

All mass spectra and quantitation criteria were met.

Compound Quantitation

All criteria were met.

Field Duplicate Sample Precision

Field duplicate samples are summarized below. The precision was acceptable.

Compound	WI-CV-1RW07-0421 ng/L	WI-CV-1RW07P-0421 ng/L	RPD	Qualifier
PFBS	32.3	32.4	0%	None
PFHxA	64.2	67.1	4%	
PFHpA	13.7	14.0	2%	
PFHxS	80.1	83.3	4%	
PFOA	240	243	1%	
PFOS	2.32	2.27	2%	

Compound	WI-AF-1RW12-0421 ng/L	WI-AF-1RW12P-0421 ng/L	RPD	Qualifier
PFBS	2.49	2.44	2%	None
PFHxA	1.35	1.33	1%	
PFHpA	1.17	1.11	5%	
PFHxS	1.71	1.45	16%	
PFOA	6.73	6.88	2%	
PFOS	2.63	2.13	21%	

Please contact the undersigned at (561) 475-2000 if you have any questions or need further information.

Signed:

Nancy Weaver

Dated: 5/28/21

Senior Chemist

Qualifier	Definition
U	The analyte was not detected and was reported as less than the LOD or as defined by the customer. The LOD has been adjusted for any dilution or concentration of the sample.
J	The reported result was an estimated value with an unknown bias.
J+	The result was an estimated quantity, but the result may be biased high.
J÷	The result was an estimated quantity, but the result may be biased low.
N	The analysis indicates the presence of an analyte for which there was presumptive evidence to make a "tentative identification."
NJ	The analyte has been "tentatively identified" or "presumptively" as present and the associated numerical value was the estimated concentration in the sample.
UJ	The analyte was not detected and was reported as less than the LOD or as defined by the customer. However, the associated numerical value is approximate.
Х	The sample results (including non-detects) were affected by serious deficiencies in the ability to analyze the sample and to meet published method and project quality control criteria. The presence or absence of the analyte cannot be substantiated by the data provided. Acceptance or rejection of the data should be decided by the project team (which should include a project chemist), but exclusion of the data is recommended.



Sample ID: V	WI-CV-1RW01-04	21									EPA Metho	d 537.1
Client Data						Labo	oratory Data					
Name:	CH2M Hill		Matrix:	Drin	king Water	Lab S	Sample:	2104150-0)1	Column	BEH C18	
Project:	9000NVT8		Date Coll		Apr-21 10:31	Date	Received:	16-Apr-21	09:58			
Location:	Drinking Water											
Analyte		CAS Number	Conc. (ng/L)	DL	LOD	LOQ	Qualifiers	Batch	Extracted	Samp Size	Analyzed	Dilution
PFBS	ter Baltimerick	375-73-5	27.7	0.704	1.41	1.88		B1D0135	20-Apr-21	0.266 L	21-Apr-21 20:14	1
PFHxA		307-24-4	73.0	0.704	1.41	1.88		B1D0135	20-Apr-21	0.266 L	21-Apr-21 20:14	1
HFPO-DA		13252-13-6	ND	0.704	1.41	1.88		B1D0135	20-Apr-21	0.266 L	21-Apr-21 20:14	1
PFHpA		375-85-9	20.5	0.704	1.41	1.88		B1D0135	20-Apr-21	0.266 L	21-Apr-21 20:14	1
ADONA		919005-14-4	ND	0.704	1.41	1.88		B1D0135	20-Apr-21	0.266 L	21-Apr-21 20:14	1
PFHxS		355-46-4	276	0.704	1.41	1.88		B1D0135	20-Apr-21	0.266 L	21-Apr-21 20:14	1
PFOA		335-67-1	248	0.704	1.41	1.88		B1D0135	20-Apr-21	0.266 L	21-Apr-21 20:14	1
PFNA		375-95-1	ND	0.704	1.41	1.88		B1D0135	20-Apr-21	0.266 L	21-Apr-21 20:14	1
PFOS		1763-23-1	2.89	0.704	1.41	1.88		B1D0135	20-Apr-21	0.266 L	21-Apr-21 20:14	1
9Cl-PF3ONS		756426-58-1	ND	0.704	1.41	1.88		B1D0135	20-Apr-21	0.266 L	21-Apr-21 20:14	1
PFDA		335-76-2	ND	0.704	1.41	1.88		B1D0135	20-Apr-21	0.266 L	21-Apr-21 20:14	1 -
MeFOSAA		2355-31-9	ND	0.704	1.41	1.88		B1D0135	20-Apr-21	0.266 L	21-Apr-21 20:14	1
EtFOSAA		2991-50-6	ND	0.704	1.41	1.88		B1D0135	20-Apr-21	0.266 L	21-Apr-21 20:14	1
PFUnA		2058-94-8	ND	0.704	1.41	1.88		B1D0135	20-Apr-21	0.266 L	21-Apr-21 20:14	1
PFDoA		307-55-1	ND	0.704	1.41	1.88		B1D0135	20-Apr-21	0.266 L	21-Арг-21 20:14	1
PFTrDA		72629-94-8	ND	0.704	1.41	1.88		B1D0135	20-Арг-21	0.266 L	21-Арт-21 20:14	1
11CI-PF3OUdS		763051-92-9	ND	0.704	1.41	1.88		B1D0135	20-Apr-21	0.266 L	21-Apr-21 20:14	1
PFTeDA		376-06-7	ND	0.704	1.41	1.88		B1D0135	20-Apr-21	0.266 L	21-Apr-21 20:14	1
Labeled Stands	ards	Туре	% Recovery		Limits		Qualifiers	Batch	Extracted	Samp Size	Analyzed	Dilution
13C2-PFHxA		SURR	109		70 - 130			B1D0135	20-Apr-21	0.266 L	21-Apr-21 20:14	1
13C2-PFDA		SURR	109		70 - 130			B1D0135	20-Apr-21	0.266 L	21-Apr-21 20:14	1
d5-EtFOSAA		SURR	90.4		70 - 130			B1D0135	20-Apr-21	0.266 L	21-Apr-21 20:14	
13C3-HFPO-DA	A	SURR	107		70 - 130			B1D0135	20-Apr-21	0.266 L	21-Apr-21 20:14	1

LOD - Limit of Detection LOQ - Limit of quantitation Results reported to the DL.

When reported, PFHxS, PFOA, PFOS, MeFOSAA and EtFOSAA include both linear and branched isomers. Only the linear isomer is reported for all other analytes.

DL - Detection Limit



Sample ID: WI-CV-	IFB01-0421										EPA Metho	d 537.1
Client Data Name: CH2M Project: 9000N		Matrix: Date Collecte			Drinking Water				02 09:58	Column: BEH C18		
.	ng Water		Dail Com		2-/1pi-21 10.55	Dun	received.	10 11pi 21	07.50			
Analyte	CAS Nu	nber C	onc. (ng/L)	DL	LOD	LOQ	Qualifiers	Batch	Extracted	Samp Size	Analyzed	Dilution
PFBS	375-73	-5	ND	0.740	1,48	1.97		B1D0135	20-Apr-21	0.253 L	21-Apr-21 20:25	1
PFHxA	307-24	-4	ND	0.740	1.48	1.97		B1D0135	20-Apr-21	0.253 L	21-Apr-21 20:25	1
HFPO-DA	13252-1	3-6	ND	0.740	1.48	1.97		B1D0135	20-Apr-21	0.253 L	21-Apr-21 20:25	1
PFHpA	375-85	-9	ND	0.740	1.48	1.97		B1D0135	20-Apr-21	0.253 L	21-Арг-21 20:25	1
ADONA	919005-	14-4	ND	0.740	1.48	1.97		B1D0135	20-Apr-21	0.253 L	21-Apr-21 20:25	1
PFHxS	355-46	-4	ND	0.740	1.48	1.97		B1D0135	20-Apr-21	0.253 L	21-Арг-21 20:25	1
PFOA	335-67	-1	ND	0.740	1.48	1.97		B1D0135	20-Apr-21	0.253 L	21-Арг-21 20:25	1
PFNA	375-95	-1	ND	0.740	1.48	1.97		B1D0135	20-Apr-21	0.253 L	21-Apr-21 20:25	1
PFOS	1763-2	3-1	ND	0.740	1.48	1.97		B1D0135	20-Apr-21	0.253 L	21-Apr-21 20:25	1
9CI-PF3ONS	756426-	58-1	ND	0.740	1.48	1.97		B1D0135	20-Арг-21	0.253 L	21-Apr-21 20:25	1
PFDA	335-76	-2	ND	0.740	1.48	1.97		B1D0135	20-Apr-21	0.253 L	21-Apr-21 20:25	1
MeFOSAA	2355-3	1-9	ND	0.740	1.48	1.97		B1D0135	20-Apr-21	0.253 L	21-Apr-21 20:25	1
EtFOSAA	2991-5	0-6	ND	0.740	1.48	1.97		B1D0135	20-Apr-21	0.253 L	21-Apr-21 20:25	1
PFUnA	2058-9	1-8	ND	0.740	1.48	1.97		B1D0135	20-Apr-21	0.253 L	21-Apr-21 20:25	1
PFDoA	307-55	-1	ND	0.740	1.48	1.97		B1D0135	20-Apr-21	0.253 L	21-Apr-21 20:25	1
PFTrDA	72629-9	4-8	ND	0.740	1.48	1.97		B1D0135	20-Apr-21	0.253 L	21-Apr-21 20:25	1
11CI-PF3OUdS	763051-	92-9	ND	0.740	1.48	1.97		B1D0135	20-Apr-21	0.253 L	21-Apr-21 20:25	1
PFTeDA	376-06	- 7	ND	0.740	1.48	1.97		B1D0135	20-Apr-21	0.253 L	21-Apr-21 20:25	11
Labeled Standards	Type		% Recovery		Limits		Qualifiers	Batch	Extracted	Samp Size	Analyzed	Dilution
13C2-PFHxA	SURF		109		70 - 130			B1D0135	20-Apr-21	0.253 L	21-Apr-21 20:25	1
13C2-PFDA	SURF		107		70 - 130			B1D0135	20-Apr-21	0.253 L	21-Apr-21 20:25	1
d5-EtFOSAA	SURF	1	104		70 - 130			B1D0135	20-Apr-21	0.253 L	21-Apr-21 20:25	1
13C3-HFPO-DA	SURF		110		70 - 130			B1D0135	20-Арг-21	0.253 L	21-Apr-21 20:25	I

LOD - Limit of Detection LOQ - Limit of quantitation Results reported to the DL.

When reported, PFHxS, PFOA, PFOS, MeFOSAA and EtFOSAA include both linear and branched isomers. Only the linear isomer is reported for all other analytes.



Sample ID: WI	-CV-1RW07-04	21									EPA Metho	d 537.1
Project:	CH2M Hill 9000NVT8 Drinking Water		Matrix: Date Coll		inking Water -Apr-21 10:53	Lab S	oratory Data Sample: Received:	2104150-0 16-Apr-21		Column	BEH C18	
Analyte		CAS Number	Conc. (ng/L)	DL	LOD	LOQ	Qualifiers	Batch	Extracted	Samp Size	Analyzed	Dilution
PFBS		375-73-5	32.3	0.713	1.43	1.90		B1D0135	20-Apr-21	0.263 L	21-Apr-21 20:36	1
PFHxA		307-24-4	64.2	0.713	1.43	1.90		B1D0135	20-Apr-21	0.263 L	21-Apr-21 20:36	1
HFPO-DA		13252-13-6	ND	0.713	1.43	1.90		B1D0135	20-Apr-21	0.263 L	21-Apr-21 20:36	1
PFHpA		375-85-9	13.7	0.713	1.43	1.90		B1D0135	20-Apr-21	0.263 L	21-Apr-21 20:36	1
ADONA		919005-14-4	ND	0.713	1.43	1.90		B1D0135	20-Apr-21	0.263 L	21-Apr-21 20:36	1
PFHxS		355-46-4	80.1	0.713	1.43	1.90		B1D0135	20-Apr-21	0.263 L	21-Арг-21 20:36	1
PFOA		335-67-1	240	0.713	1.43	1.90		B1D0135	20-Apr-21	0.263 L	21-Apr-21 20:36	1
PFNA		375-95-1	ND	0.713	1.43	1.90		B1D0135	20-Apr-21	0.263 L	21-Apr-21 20:36	1
PFOS		1763-23-1	2.32	0.713	1.43	1.90		B1D0135	20-Apr-21	0.263 L	21-Apr-21 20:36	1
9CI-PF3ONS		756426-58-1	ND	0.713	1.43	1.90		B1D0135	20-Apr-21	0.263 L	21-Apr-21 20:36	1
PFDA		335-76-2	ND	0.713	1.43	1.90		B1D0135	20-Арг-21	0.263 L	21-Apr-21 20:36	1
MeFOSAA		2355-31-9	ND	0.713	1.43	1.90		B1D0135	20-Apr-21	0.263 L	21-Apr-21 20:36	1
EtFOSAA		2991-50-6	ND	0.713	1.43	1.90		B1D0135	20-Apr-21	0.263 L	21-Apr-21 20:36	1
PFUnA		2058-94-8	ND	0.713	1.43	1.90		B1D0135	20-Apr-21	0.263 L	21-Apr-21 20:36	1
PFDoA		307-55-1	ND	0.713	1.43	1.90		B1D0135	20-Apr-21	0.263 L	21-Apr-21 20:36	1
PFTrDA		72629-94-8	ND	0.713	1.43	1.90		B1D0135	20-Apr-21	0.263 L	21-Apr-21 20:36	1
11CI-PF3OUdS		763051-92-9	ND	0.713	1.43	1.90		B1D0135	20-Apr-21	0.263 L	21-Apr-21 20:36	1
PFTeDA		376-06-7	ND	0.713	1.43	1.90		B1D0135	20-Apr-21	0.263 L	21-Apr-21 20:36	1
Labeled Standard	s	Туре	% Recovery		Limits		Qualifiers	Batch	Extracted	Samp Size	Analyzed	Dilution
13C2-PFHxA		SURR	103		70 - 130			B1D0135	20-Apr-21	0.263 L	21-Apr-21 20:36	
13C2-PFDA		SURR	95.4		70 - 130			B1D0135	20-Apr-21	0.263 L	21-Apr-21 20:36	
d5-EtFOSAA		SURR	89.6		70 - 130			B1D0135	20-Арг-21	0.263 L	21-Apr-21 20:36	
13C3-HFPO-DA		SURR	102		70 - 130			B1D0135	20-Apr-21	0.263 L	21-Apr-21 20:36	1

LOD - Limit of Detection LOQ - Limit of quantitation Results reported to the DL.

When reported, PFHxS, PFOA, PFOS, MeFOSAA and EtFOSAA include both linear and branched isomers. Only the linear isomer is reported for all other analytes.

M S/26/21

Work Order 2104150 Page 10 of 327



Sample ID: V	VI-CV-1RW07P-0	421									EPA Metho	d 537.1
Client Data Name: Project: Location:	CH2M Hill 9000NVT8 Drinking Water		Matrix: Date Colle		ng Water r-21 10:54	Lab S	oratory Data Sample: Received:	2104150-0 16-Apr-21		Column	ВЕН С18	
Analyte		CAS Number	Conc. (ng/L)	DL	LOD	LOQ	Qualifiers	Batch	Extracted	Samp Size	Analyzed	Dilution
PFBS		375-73-5	32.4	0.758	1.51	2.02		B1D0135	20-Apr-21	0.248 L	21-Apr-21 20:47	1
PFHxA		307-24-4	67.1	0.758	1.51	2.02		B1D0135	20-Apr-21	0.248 L	21-Apr-21 20:47	1
HFPO-DA		13252-13-6	ND	0.758	1.51	2.02		B1D0135	20-Apr-21	0.248 L	21-Apr-21 20:47	1
PFHpA		375-85-9	14.0	0.758	1.51	2.02		B1D0135	20-Apr-21	0.248 L	21-Apr-21 20:47	1
ADONA		919005-14-4	ND	0.758	1.51	2.02		B1D0135	20-Apr-21	0.248 L	21-Apr-21 20:47	1
PFHxS		355-46-4	83.3	0.758	1.51	2.02		B1D0135	20-Apr-21	0.248 L	21-Apr-21 20:47	1
PFOA		335-67-1	243	0.758	1.51	2.02		B1D0135	20-Apr-21	0.248 L	21-Apr-21 20:47	1
PFNA		375-95-1	ND	0.758	1.51	2.02		B1D0135	20-Apr-21	0.248 L	21-Apr-21 20:47	1
PFOS		1763-23-1	2.27	0.758	1.51	2.02		B1D0135	20-Apr-21	0.248 L	21-Apr-21 20:47	_ 1
9CI-PF3ONS		756426-58-1	ND	0.758	1.51	2.02		B1D0135	20-Apr-21	0.248 L	21-Apr-21 20:47	Ĩ
PFDA		335-76-2	ND	0.758	1.51	2.02		B1D0135	20-Apr-21	0.248 L	21-Apr-21 20:47	1
MeFOSAA		2355-31-9	ND	0.758	1.51	2.02		B1D0135	20-Apr-21	0.248 L	21-Apr-21 20:47	1
EtFOSAA		2991-50-6	ND	0.758	1.51	2.02		B1D0135	20-Apr-21	0.248 L	21-Apr-21 20:47	1
PFUnA		2058-94-8	ND	0.758	1.51	2.02		B1D0135	20-Apr-21	0.248 L	21-Apr-21 20:47	1
PFDoA		307-55-1	ND	0.758	1.51	2.02		B1D0135	20-Apr-21	0.248 L	21-Apr-21 20:47	1
PFTrDA		72629-94-8	ND	0.758	1.51	2.02		B1D0135	20-Apr-21	0.248 L	21-Apr-21 20:47	1
11CI-PF3OUdS		763051-92-9	ND	0.758	1.51	2.02		B1D0135	20-Apr-21	0.248 L	21-Apr-21 20:47	1
PFTeDA		376-06-7	ND	0.758	1.51	2.02		B1D0135	20-Apr-21	0.248 L	21-Apr-21 20:47	1
Labeled Standa	rds	Туре	% Recovery		Limits		Qualifiers	Batch	Extracted	Samp Size	Analyzed	Dilution
13C2-PFHxA		SURR	108		70 - 130			B1D0135	20-Apr-21	0.248 L	21-Apr-21 20:47	1
13C2-PFDA		SURR	103		70 - 130			B1D0135	20-Apr-21	0.248 L	21-Apr-21 20:47	1
d5-EtFOSAA		SURR	98.2		70 - 130			B1D0135	20-Apr-21	0.248 L	21-Apr-21 20:47	
13C3-HFPO-DA		SURR	112		70 - 130			B1D0135	20-Apr-21	0.248 L	21-Apr-21 20:47	1

LOD - Limit of Detection LOQ - Limit of quantitation Results reported to the DL.

When reported, PFHxS, PFOA, PFOS, MeFOSAA and EtFOSAA include both linear and branched isomers. Only the linear isomer is reported for all other analytes.

Work Order 2104150 Page 11 of 327



Sample ID: W	VI-CV-1FB07-042	1									EPA Metho	d 537.1
Client Data Name: Project: Location:	CH2M Hill 9000NVT8 Drinking Water		Matrix: Date Coll		nking Water Apr-21 10:56	Lab :	Sample: Received:	2104150-0 16-Apr-21	-	Column	BEH C18	
Analyte		CAS Number	Conc. (ng/L)	DL	LOD	LOQ	Qualifiers	Batch	Extracted	Samp Size	Analyzed	Dilution
PFBS	2 1-11-17	375-73-5	ND	0.723	1.45	1.93		B1D0135	20-Apr-21	0.259 L	21-Apr-21 20:58	1
PFHxA		307-24-4	ND	0.723	1.45	1.93		B1D0135	20-Apr-21	0.259 L	21-Apr-21 20:58	1
HFPO-DA		13252-13-6	ND	0.723	1.45	1.93		B1D0135	20-Apr-21	0.259 L	21-Apr-21 20:58	1
PFHpA		375-85-9	ND	0.723	1.45	1.93		B1D0135	20-Apr-21	0.259 L	21-Apr-21 20:58	1
ADONA		919005-14-4	ND	0.723	1.45	1.93		B1D0135	20-Apr-21	0.259 L	21-Apr-21 20:58	1
PFHxS		355-46-4	ND	0.723	1.45	1.93		B1D0135	20-Apr-21	0.259 L	21-Apr-21 20:58	1
PFOA		335-67-1	ND	0.723	1.45	1.93		B1D0135	20-Apr-21	0.259 L	21-Apr-21 20:58	1
PFNA		375-95-1	ND	0.723	1.45	1.93		B1D0135	20-Apr-21	0.259 L	21-Apr-21 20:58	1
PFOS		1763-23-1	ND	0.723	1.45	1.93		B1D0135	20-Apr-21	0.259 L	21-Apr-21 20:58	1
9CI-PF3ONS		756426-58-1	ND	0.723	1.45	1.93		B1D0135	20-Apr-21	0.259 L	21-Apr-21 20:58	1
PFDA		335-76-2	ND	0.723	1.45	1.93		B1D0135	20-Apr-21	0.259 L	21-Apr-21 20:58	1
MeFOSAA		2355-31-9	ND	0.723	1.45	1.93		B1D0135	20-Apr-21	0.259 L	21-Apr-21 20:58	1
EtFOSAA		2991-50-6	ND	0.723	1.45	1.93		B1D0135	20-Apr-21	0.259 L	21-Apr-21 20:58	1
PFUnA		2058-94-8	ND	0.723	1.45	1.93		B1D0135	20-Apr-21	0.259 L	21-Apr-21 20:58	1
PFDoA		307-55-1	ND	0.723	1.45	1.93		B1D0135	20-Apr-21	0.259 L	21-Apr-21 20:58	1
PFTrDA		72629-94-8	ND	0.723	1.45	1.93		B1D0135	20-Apr-21	0.259 L	21-Apr-21 20:58	1
11Cl-PF3OUdS		763051-92-9	ND	0.723	1.45	1.93		B1D0135	20-Apr-21	0.259 L	21-Apr-21 20:58	1
PFTeDA		376-06-7	ND	0.723	1.45	1.93		B1D0135	20-Apr-21	0.259 L	21-Apr-21 20:58	1
Labeled Standar	rds	Type	% Recovery		Limits		Qualifiers	Batch	Extracted	Samp Size	Analyzed	Dilution
13C2-PFHxA		SURR	108		70 - 130			B1D0135	20-Apr-21	0.259 L	21-Apr-21 20:58	
13C2-PFDA		SURR	107		70 - 130			B1D0135	20-Apr-21	0.259 L	21-Apr-21 20:58	
d5-EtFOSAA		SURR	99.0		70 - 130			B1D0135	20-Apr-21	0.259 L	21-Apr-21 20:58	
13C3-HFPO-DA		SURR	109		70 - 130			B1D0135	20-Apr-21	0.259 L	21-Apr-21 20:58	1

LOD - Limit of Detection LOQ - Limit of quantitation Results reported to the DL.

When reported, PFHxS, PFOA, PFOS, MeFOSAA and EtFOSAA include both linear and branched isomers. Only the linear isomer is reported for all other analytes.

Work Order 2104150 Page 12 of 327



Sample ID: WI-C	V-3RW17-042	21									EPA Metho	d 537.1
Project: 90	H2M Hill 00NVT8 rinking Water		Matrix: Date Colle		king Water Apr-21 11:05	Lab S	oratory Data Sample: Received:	2104150-0 16-Apr-21		Column	BEH C18	
Analyte		CAS Number	Conc. (ng/L)	DL	LOD	LOQ	Qualifiers	Batch	Extracted	Samp Size	Analyzed	Dilution
PFBS		375-73-5	ND	0.745	1.49	1.99		B1D0135	20-Apr-21	0.252 L	21-Apr-21 21:09	1
PFHxA		307-24-4	ND	0.745	1.49	1.99		B1D0135	20-Apr-21	0.252 L	21-Apr-21 21:09	1
HFPO-DA		13252-13-6	ND	0.745	1.49	1.99		B1D0135	20-Apr-21	0.252 L	21-Apr-21 21:09	1
PFHpA		375-85-9	ND	0.745	1.49	1.99		B1D0135	20-Apr-21	0.252 L	21-Apr-21 21:09	1
ADONA		919005-14-4	ND	0.745	1.49	1.99		B1D0135	20-Apr-21	0.252 L	21-Apr-21 21:09	1
PFHxS		355-46-4	ND	0.745	1.49	1.99		B1D0135	20-Apr-21	0.252 L	21-Apr-21 21:09	1
PFOA		335-67-1	ND	0.745	1.49	1.99		B1D0135	20-Арг-21	0.252 L	21-Apr-21 21:09	1
PFNA		375-95-1	ND	0.745	1.49	1.99		B1D0135	20-Apr-21	0.252 L	21-Apr-21 21:09	1
PFOS		1763-23-1	ND	0.745	1.49	1.99		B1D0135	20-Apr-21	0.252 L	21-Apr-21 21:09	1
9CI-PF3ONS		756426-58-1	ND	0.745	1.49	1.99		B1D0135	20-Apr-21	0.252 L	21-Apr-21 21:09	1
PFDA		335-76-2	ND	0.745	1.49	1.99		B1D0135	20-Apr-21	0.252 L	21-Apr-21 21:09	- 1
MeFOSAA		2355-31-9	ND	0.745	1.49	1.99		B1D0135	20-Apr-21	0.252 L	21-Apr-21 21:09	1
EtFOSAA		2991-50-6	ND	0.745	1.49	1.99		B1D0135	20-Apr-21	0.252 L	21-Apr-21 21:09	1
PFUnA		2058-94-8	ND	0.745	1.49	1.99		B1D0135	20-Apr-21	0.252 L	21-Apr-21 21:09	1
PFDoA		307-55-1	ND	0.745	1.49	1.99		B1D0135	20-Apr-21	0.252 L	21-Apr-21 21:09	1
PFTrDA		72629-94-8	ND	0.745	1.49	1.99		B1D0135	20-Apr-21	0.252 L	21-Apr-21 21:09	1
11CI-PF3OUdS		763051-92-9	ND	0.745	1.49	1.99		B1D0135	20-Apr-21	0.252 L	21-Apr-21 21:09	1
PFTeDA		376-06-7	ND	0.745	1.49	1.99		B1D0135	20-Apr-21	0.252 L	21-Apr-21 21:09	1
Labeled Standards		Туре	% Recovery		Limits		Qualifiers	Batch	Extracted	Samp Size	Analyzed	Dilution
13C2-PFHxA	- A. A	SURR	102		70 - 130			B1D0135	20-Apr-21	0.252 L	21-Apr-21 21:09	
13C2-PFDA		SURR	99.5		70 - 130			B1D0135	20-Apr-21	0.252 L	21-Apr-21 21:09	
d5-EtFOSAA		SURR	92.1		70 - 130			B1D0135	20-Apr-21	0.252 L	21-Apr-21 21:09	
13C3-HFPO-DA		SURR	101		70 - 130			B1D0135	20-Apr-21	0.252 L	21-Apr-21 21:09	I

LOD - Limit of Detection LOQ - Limit of quantitation Results reported to the DL.

When reported, PFHxS, PFOA, PFOS, MeFOSAA and EtFOSAA include both linear and branched isomers. Only the linear isomer is reported for all other analytes.



Sample ID: V	VI-CV-3FB17-042	1									EPA Metho	d 537.1
Client Data Name:	CH2M Hill		Matrix:	Drir	nking Water		Laboratory Data Lab Sample: 2104150-07 Column		Column:	BEH C18		
Project: Location:	9000NVT8 Drinking Water		Date Coll	Арт-21 11:07	-21 11:07 Date Received: 1		16-Apr-21	09:58				
Analyte		CAS Number	Conc. (ng/L)	DL	LOD	LOQ	Qualifiers	Batch	Extracted	Samp Size	Analyzed	Dilution
PFBS		375-73-5	ND	0.729	1.46	1.94		B1D0135	20-Apr-21	0.257 L	21-Apr-21 21:20	1
PFHxA		307-24-4	ND	0.729	1.46	1.94		B1D0135	20-Apr-21	0.257 L	21-Apr-21 21:20	1
HFPO-DA		13252-13-6	ND	0.729	1.46	1.94		B1D0135	20-Apr-21	0.257 L	21-Apr-21 21:20	1
PFHpA		375-85-9	ND	0.729	1.46	1.94		B1D0135	20-Apr-21	0.257 L	21-Apr-21 21:20	1
ADONA		919005-14-4	ND	0.729	1.46	1.94		B1D0135	20-Apr-21	0.257 L	21-Apr-21 21:20	1
PFHxS		355-46-4	ND	0.729	1.46	1.94		B1D0135	20-Apr-21	0.257 L	21-Apr-21 21:20	1
PFOA		335-67-1	ND	0.729	1.46	1.94		B1D0135	20-Apr-21	0.257 L	21-Apr-21 21:20	1
PFNA		375-95-1	ND	0.729	1.46	1.94		B1D0135	20-Арг-21	0.257 L	21-Apr-21 21:20	1
PFOS		1763-23-1	ND	0.729	1.46	1.94		B1D0135	20-Apr-21	0.257 L	21-Apr-21 21:20	1
9CI-PF3ONS		756426-58-1	ND	0.729	1.46	1.94		B1D0135	20-Apr-21	0.257 L	21-Apr-21 21:20	1
PFDA		335-76-2	ND	0.729	1.46	1.94		B1D0135	20-Apr-21	0.257 L	21-Apr-21 21:20	1
MeFOSAA		2355-31-9	ND	0.729	1.46	1.94		B1D0135	20-Apr-21	0.257 L	21-Apr-21 21:20	1
EtFOSAA		2991-50-6	ND	0.729	1.46	1.94		B1D0135	20-Apr-21	0.257 L	21-Apr-21 21:20	
PFUnA		2058-94-8	ND	0.729	1.46	1.94		B1D0135	20-Apr-21	0.257 L	21-Apr-21 21:20	1
PFDoA		307-55-1	ND	0.729	1.46	1.94		B1D0135	20-Apr-21	0.257 L	21-Apr-21 21:20	1
PFTrDA		72629-94-8	ND	0.729	1.46	1.94		B1D0135	20-Арг-21	0.257 L	21-Apr-21 21:20	1
11CI-PF3OUdS		763051-92-9	ND	0.729	1.46	1.94		B1D0135	20-Apr-21	0.257 L	21-Apr-21 21:20	1
PFTeDA		376-06-7	ND	0.729	1.46	1.94		B1D0135	20-Apr-21	0.257 L	21-Apr-21 21:20	11
Labeled Standa	rds	Туре	% Recovery		Limits		Qualifiers	Batch	Extracted	Samp Size	Analyzed	Dilution
13C2-PFHxA		SURR	107		70 - 130			B1D0135	20-Apr-21	0.257 L	21-Apr-21 21:20	
13C2-PFDA		SURR	101		70 - 130			B1D0135	20-Арг-21	0.257 L	21-Apr-21 21:20	
d5-EtFOSAA		SURR	92.5		70 - 130			B1D0135	20-Apr-21	0.257 L	21-Apr-21 21:20	
13C3-HFPO-DA		SURR	107		70 - 130			B1D0135	20-Apr-21	0.257 L	21-Apr-21 21:20	11

LOD - Limit of Detection LOQ - Limit of quantitation Results reported to the DL.

When reported, PFHxS, PFOA, PFOS, MeFOSAA and EtFOSAA include both linear and branched isomers. Only the linear isomer is reported for all other analytes.

Work Order 2104150 Page 14 of 327



Sample ID: W	I-CV-1RW14-04	21									EPA Metho	d 537.1
Client Data Name: Project: Location:	CH2M Hill 9000NVT8 Drinking Water		Matrix: Date Coll		inking Water -Apr-21 14:17	Lab S	oratory Data Sample: Received:	2104150-0 16-Apr-21		Column:	BEH C18	
Analyte		CAS Number	Conc. (ng/L)	DL	LOD	LOQ	Qualifiers	Batch	Extracted	Samp Size	Analyzed	Dilution
PFBS	58 707010	375-73-5	ND	0.710	1.42	1.89		B1D0135	20-Apr-21	0.264 L	21-Apr-21 21:31	1
PFHxA		307-24-4	ND	0.710	1.42	1.89		B1D0135	20-Apr-21	0.264 L	21-Apr-21 21:31	4.
HFPO-DA		13252-13-6	ND	0.710	1.42	1.89		B1D0135	20-Apr-21	0.264 L	21-Apr-21 21:31	1
PFHpA		375-85-9	ND	0.710	1.42	1.89		B1D0135	20-Apr-21	0.264 L	21-Apr-21 21:31	1
ADONA		919005-14-4	ND	0.710	1.42	1.89		B1D0135	20-Apr-21	0.264 L	21-Apr-21 21:31	1
PFHxS		355-46-4	ND	0.710	1.42	1.89		B1D0135	20-Apr-21	0.264 L	21-Apr-21 21:31	1
PFOA		335-67-1	ND	0.710	1.42	1.89		B1D0135	20-Apr-21	0.264 L	21-Apr-21 21:31	1
PFNA		375-95-1	ND	0.710	1.42	1.89		B1D0135	20-Apr-21	0.264 L	21-Apr-21 21:31	1
PFOS		1763-23-1	ND	0.710	1.42	1.89		B1D0135	20-Apr-21	0.264 L	21-Apr-21 21:31	1
9CI-PF3ONS		756426-58-1	ND	0.710	1.42	1.89		B1D0135	20-Apr-21	0.264 L	21-Apr-21 21:31	1
PFDA		335-76-2	ND	0.710	1.42	1.89		B1D0135	20-Apr-21	0.264 L	21-Apr-21 21:31	1
MeFOSAA		2355-31-9	ND	0.710	1.42	1.89		B1D0135	20-Apr-21	0.264 L	21-Apr-21 21:31	1
EtFOSAA		2991-50-6	ND	0.710	1.42	1.89		B1D0135	20-Apr-21	0.264 L	21-Apr-21 21:31	1
PFUnA		2058-94-8	ND	0.710	1.42	1.89		B1D0135	20-Apr-21	0.264 L	21-Apr-21 21:31	1
PFDoA		307-55-1	ND	0.710	1.42	1.89		B1D0135	20-Apr-21	0.264 L	21-Apr-21 21:31	1
PFT _r DA		72629-94-8	ND	0.710	1.42	1.89		B1D0135	20-Арг-21	0.264 L	21-Apr-21 21:31	1
11CI-PF3OUdS		763051-92-9	ND	0.710	1.42	1.89		B1D0135	20-Apr-21	0.264 L	21-Apr-21 21:31	1
PFTeDA		376-06-7	ND	0.710	1.42	1.89		B1D0135	20-Apr-21	0.264 L	21-Apr-21 21:31	1
Labeled Standar	ds	Туре	% Recovery		Limits		Qualifiers	Batch	Extracted	Samp Size	Analyzed	Dilution
13C2-PFHxA	THE RESERVE	SURR	109		70 - 130			B1D0135	20-Apr-21	0.264 L	21-Apr-21 21:31	
13C2-PFDA		SURR	105		70 - 130			B1D0135	20-Apr-21	0.264 L	21-Apr-21 21:31	1
d5-EtFOSAA		SURR	88.4		70 - 130			B1D0135	20-Apr-21	0.264 L	21-Apr-21 21:31	1
13C3-HFPO-DA		SURR	109		70 - 130			B1D0135	20-Арг-21	0.264 L	21-Apr-21 21:31	1

LOD - Limit of Detection LOQ - Limit of quantitation Results reported to the DL.

When reported, PFHxS, PFOA, PFOS, MeFOSAA and EtFOSAA include both linear and branched isomers. Only the linear isomer is reported for all other analytes.

NW 5/26/21

Work Order 2104150 Page 15 of 327



Sample ID: WI-CV-1FB14	1-0421									EPA Metho	d 537.1
Client Data Name: CH2M Hill Project: 9000NVT8 Location: Drinking Wat	er	Matrix: Date Coll		king Water Apr-21 14:19	Lab S	Pratory Data Sample: Received:	2104150-0 16-Apr-21		Column:	BEH C18	
Analyte	CAS Number	Conc. (ng/L)	DL	LOD	LOQ	Qualifiers	Batch	Extracted	Samp Size	Analyzed	Dilution
PFBS	375-73-5	ND	0.734	1.47	1.96		B1D0135	20-Apr-21	0.255 L	21-Apr-21 21:42	1
PFHxA	307-24-4	ND	0.734	1.47	1.96		B1D0135	20-Арг-21	0.255 L	21-Apr-21 21:42	1
HFPO-DA	13252-13-6	ND	0.734	1.47	1.96		B1D0135	20-Apr-21	0.255 L	21-Apr-21 21:42	1
PFHpA	375-85-9	ND	0.734	1.47	1.96		B1D0135	20-Apr-21	0.255 L	21-Apr-21 21:42	1
ADONA	919005-14-4	ND	0.734	1.47	1.96		B1D0135	20-Apr-21	0.255 L	21-Apr-21 21:42	1
PFHxS	355-46-4	ND	0.734	1.47	1.96		B1D0135	20-Apr-21	0.255 L	21-Apr-21 21:42	1
PFOA	335-67-1	ND	0.734	1.47	1.96		B1D0135	20-Apr-21	0.255 L	21-Apr-21 21:42	1
PFNA	375-95-1	ND	0.734	1.47	1.96		B1D0135	20-Apr-21	0.255 L	21-Apr-21 21:42	1
PFOS	1763-23-1	ND	0.734	1.47	1.96		B1D0135	20-Apr-21	0.255 L	21-Apr-21 21:42	1
9CI-PF3ONS	756426-58-1	ND	0.734	1.47	1.96		BID0135	20-Apr-21	0.255 L	21-Apr-21 21:42	1
PFDA	335-76-2	ND	0.734	1.47	1.96		B1D0135	20-Apr-21	0.255 L	21-Apr-21 21:42	1
MeFOSAA	2355-31-9	ND	0.734	1.47	1.96		B1D0135	20-Apr-21	0.255 L	21-Apr-21 21:42	1
EtFOSAA	2991-50-6	ND	0.734	1.47	1.96		B1D0135	20-Apr-21	0.255 L	21-Apr-21 21:42	1
PFUnA	2058-94-8	ND	0.734	1.47	1.96		B1D0135	20-Apr-21	0.255 L	21-Apr-21 21:42	1
PFDoA	307-55-1	ND	0.734	1.47	1.96		B1D0135	20-Apr-21	0.255 L	21-Apr-21 21:42	1
PFTrDA	72629-94-8	ND	0.734	1.47	1.96		B1D0135	20-Apr-21	0.255 L	21-Apr-21 21:42	1
11Cl-PF3OUdS	763051-92-9	ND	0.734	1.47	1.96		B1D0135	20-Apr-21	0.255 L	21-Apr-21 21:42	1
PFTeDA	376-06-7	ND	0.734	1.47	1.96		B1D0135	20-Apr-21	0.255 L	21-Apr-21 21:42	I
Labeled Standards	Туре	% Recovery		Limits		Qualifiers	Batch	Extracted	Samp Size	Analyzed	Dilution
13C2-PFHxA	SURR	104		70 - 130			B1D0135	20-Apr-21	0.255 L	21-Apr-21 21:42	1
13C2-PFDA	SURR	98.0		70 - 130			B1D0135	20-Apr-21	0.255 L	21-Apr-21 21:42	1
d5-EtFOSAA	SURR	92.2		70 - 130			B1D0135	20-Apr-21	0.255 L	21-Apr-21 21:42	1
13C3-HFPO-DA	SURR	107		70 - 130			B1D0135	20-Apr-21	0.255 L	21-Apr-21 21:42	1

LOD - Limit of Detection LOQ - Limit of quantitation Results reported to the DL.

When reported, PFHxS, PFOA, PFOS, MeFOSAA and EtFOSAA include both linear and branched isomers. Only the linear isomer is reported for all other analytes.

nu 5/26/21

Work Order 2104150 Page 16 of 327



Sample ID: V	WI-CV-2RW04-04	21									EPA Metho	d 537.1
Client Data Name: Project: Location:	CH2M Hill 9000NVT8 Drinking Water		Matrix: Date Colle		ing Water pr-21 14:39	Lab S	Pratory Data Sample: Received:	2104150-1 16-Apr-21		Column	BEH C18	
Analyte		CAS Number	Conc. (ng/L)	DL	LOD	LOQ	Qualifiers	Batch	Extracted	Samp Size	Analyzed	Dilution
PFBS		375-73-5	9.04	0.714	1.43	1.90		B1D0135	20-Apr-21	0.263 L	21-Apr-21 21:53	1
PFHxA		307-24-4	1.11	0.714	1.43	1.90	J	B1D0135	20-Apr-21	0.263 L	21-Apr-21 21:53	1
HFPO-DA		13252-13-6	ND	0.714	1.43	1.90		B1D0135	20-Apr-21	0.263 L	21-Apr-21 21:53	1
PFHpA		375-85-9	ND	0.714	1.43	1.90		B1D0135	20-Apr-21	0.263 L	21-Apr-21 21:53	1
ADONA		919005-14-4	ND	0.714	1.43	1.90		B1D0135	20-Apr-21	0.263 L	21-Apr-21 21:53	1
PFHxS		355-46-4	15.2	0.714	1.43	1.90		B1D0135	20-Apr-21	0.263 L	21-Apr-21 21:53	1
PFOA		335-67-1	3.59	0.714	1.43	1.90		B1D0135	20-Apr-21	0.263 L	21-Apr-21 21:53	1
PFNA		375-95-1	ND	0.714	1.43	1.90		B1D0135	20-Apr-21	0.263 L	21-Apr-21 21:53	1
PFOS		1763-23-1	11.1	0.714	1.43	1.90		B1D0135	20-Apr-21	0.263 L	21-Apr-21 21:53	1
9CI-PF3ONS		756426-58-1	ND	0.714	1.43	1.90		B1D0135	20-Apr-21	0.263 L	21-Apr-21 21:53	1
PFDA		335-76-2	ND	0.714	1.43	1.90		B1D0135	20-Apr-21	0.263 L	21-Apr-21 21:53	1
MeFOSAA		2355-31-9	ND	0.714	1.43	1.90		B1D0135	20-Apr-21	0.263 L	21-Apr-21 21:53	I
EtFOSAA		2991-50-6	ND	0.714	1.43	1.90		B1D0135	20-Apr-21	0.263 L	21-Apr-21 21:53	1
PFUnA		2058-94-8	ND	0.714	1.43	1.90		B1D0135	20-Apr-21	0.263 L	21-Apr-21 21:53	1
PFDoA		307-55-1	ND	0.714	1.43	1.90		B1D0135	20-Apr-21	0.263 L	21-Apr-21 21:53	1
PFTrDA		72629-94-8	ND	0.714	1.43	1.90		B1D0135	20-Apr-21	0.263 L	21-Apr-21 21:53	1
11CI-PF3OUdS		763051-92-9	ND	0.714	1.43	1.90		B1D0135	20-Apr-21	0.263 L	21-Apr-21 21:53	1
PFTeDA		376-06-7	ND	0.714	1.43	1.90		B1D0135	20-Apr-21	0.263 L	21-Apr-21 21:53	11
Labeled Standa	ırds	Туре	% Recovery		Limits		Qualifiers	Batch	Extracted	Samp Size	Analyzed	Dilution
13C2-PFHxA		SURR	106		70 - 130			B1D0135	20-Apr-21	0.263 L	21-Apr-21 21:53	1
13C2-PFDA		SURR	96.3		70 - 130			B1D0135	20-Apr-21	0.263 L	21-Apr-21 21:53	1
d5-EtFOSAA		SURR	90.9		70 - 130			B1D0135	20-Apr-21	0.263 L	21-Apr-21 21:53	
13C3-HFPO-DA		SURR	108		70 - 130			B1D0135	20-Apr-21	0.263 L	21-Apr-21 21:53	1

LOD - Limit of Detection LOQ - Limit of quantitation Results reported to the DL.

When reported, PFHxS, PFOA, PFOS, MeFOSAA and EtFOSAA include both linear and branched isomers. Only the linear isomer is reported for all other analytes.

Work Order 2104150 Page 17 of 327



Sample ID: WI	-CV-2FB04-0421										EPA Metho	d 537.1
Project:	CH2M Hill 9000NVT8 Drinking Water		Matrix: Date Colle		rinking Water 2-Apr-21 14:42	Lab S	Sample: Received:	2104150-1 16-Apr-21		Column:	ВЕН С18	
Analyte		CAS Number	Conc. (ng/L)	DL	LOD	LOQ	Qualifiers	Batch	Extracted	Samp Size	Analyzed	Dilution
PFBS	William III	375-73-5	ND	0.743	1.48	1.98		B1D0135	20-Apr-21	0.253 L	21-Apr-21 22:04	1
PFHxA		307-24-4	ND	0.743	1.48	1.98		B1D0135	20-Apr-21	0.253 L	21-Apr-21 22:04	1
HFPO-DA		13252-13-6	ND	0.743	1.48	1.98		B1D0135	20-Apr-21	0.253 L	21-Apr-21 22:04	1
PFHpA		375-85-9	ND	0.743	1.48	1.98		B1D0135	20-Apr-21	0.253 L	21-Apr-21 22:04	1
ADONA		919005-14-4	ND	0.743	1.48	1.98		B1D0135	20-Apr-21	0.253 L	21-Apr-21 22:04	1
PFHxS		355-46-4	ND	0.743	1.48	1.98		B1D0135	20-Apr-21	0.253 L	21-Apr-21 22:04	1
PFOA		335-67-1	ND	0.743	1.48	1.98		B1D0135	20-Apr-21	0.253 L	21-Apr-21 22:04	1
PFNA		375-95-1	ND	0.743	1.48	1.98		B1D0135	20-Apr-21	0.253 L	21-Apr-21 22:04	i i
PFOS		1763-23-1	ND	0.743	1.48	1.98		B1D0135	20-Apr-21	0.253 L	21-Apr-21 22:04	1
9CI-PF3ONS		756426-58-1	ND	0.743	1.48	1.98		B1D0135	20-Apr-21	0.253 L	21-Apr-21 22:04	1
PFDA		335-76-2	ND	0.743	1.48	1.98		B1D0135	20-Apr-21	0.253 L	21-Apr-21 22:04	1
MeFOSAA		2355-31-9	ND	0.743	1.48	1.98		B1D0135	20-Apr-21	0.253 L	21-Apr-21 22:04	1
EtFOSAA		2991-50-6	ND	0.743	1.48	1.98		B1D0135	20-Apr-21	0.253 L	21-Apr-21 22:04	1
PFUnA		2058-94-8	ND	0.743	1.48	1.98		B1D0135	20-Apr-21	0.253 L	21-Apr-21 22:04	1
PFDoA		307-55-1	ND	0.743	1.48	1.98		B1D0135	20-Apr-21	0.253 L	21-Apr-21 22:04	1
PFTrDA		72629-94-8	ND	0.743	1.48	1.98		B1D0135	20-Apr-21	0.253 L	21-Apr-21 22:04	1
11CI-PF3OUdS		763051-92-9	ND	0.743	1.48	1.98		B1D0135	20-Apr-21	0.253 L	21-Apr-21 22:04	1
PFTeDA		376-06-7	ND	0.743	1.48	1.98		B1D0135	20-Apr-21	0.253 L	21-Apr-21 22:04	1
Labeled Standards	S	Туре	% Recovery		Limits		Qualifiers	Batch	Extracted	Samp Size	Analyzed	Dilution
13C2-PFHxA	** and ** 14 m	SURR	105		70 - 130			B1D0135	20-Apr-21	0.253 L	21-Apr-21 22:04	
13C2-PFDA		SURR	98.6		70 - 130			B1D0135	20-Apr-21	0.253 L	21-Apr-21 22:04	
d5-EtFOSAA		SURR	94.1		70 - 130			B1D0135	20-Apr-21	0.253 L	21-Apr-21 22:04	
13C3-HFPO-DA		SURR	108		70 - 130			B1D0135	20-Apr-21	0.253 L	21-Apr-21 22:04	1

LOD - Limit of Detection LOQ - Limit of quantitation Results reported to the DL.

When reported, PFHxS, PFOA, PFOS, MeFOSAA and EtFOSAA include both linear and branched isomers. Only the linear isomer is reported for all other analytes.



Sample ID: W	'I-CV-1RW72-04	21									EPA Metho	d 537.1
Client Data Name: Project:	CH2M Hill 9000NVT8		Matrix: Date Coll		nking Water Apr-21 16:08	Lab S	oratory Data Sample: Received:	2104150-1 16-Apr-21		Column	BEH C18	
Location:	Drinking Water				100		0 116	Dist	D 4 - 4-1	C (1)		Dil di
Analyte		CAS Number	Conc. (ng/L)	DL	LOD	LOQ	Qualifiers	Batch	Extracted	Samp Size	Analyzed	Dilution
PFBS		375-73-5	1.74	0.733	1.46	1.95	1	B1D0135	20-Apr-21	0.256 L	21-Apr-21 22:15	1
PFHxA		307-24-4	1.53	0.733	1.46	1.95	J	B1D0135	20-Арг-21	0.256 L	21-Apr-21 22:15	1
HFPO-DA		13252-13-6	ND	0.733	1.46	1.95		B1D0135	20-Apr-21	0.256 L	21-Арт-21 22:15	1
PFHpA		375-85-9	ND	0.733	1.46	1.95		B1D0135	20-Apr-21	0.256 L	21-Apr-21 22:15	1
ADONA		919005-14-4	ND	0.733	1.46	1.95		B1D0135	20-Apr-21	0.256 L	21-Apr-21 22:15	I
PFHxS		355-46-4	1.09	0.733	1.46	1.95	J	B1D0135	20-Apr-21	0.256 L	21-Арг-21 22:15	1
PFOA		335-67-1	1.10	0.733	1.46	1.95	J	B1D0135	20-Apr-21	0.256 L	21-Apr-21 22:15	1
PFNA		375-95-1	ND	0.733	1.46	1.95		B1D0135	20-Apr-21	0.256 L	21-Apr-21 22:15	1
PFOS		1763-23-1	ND	0.733	1.46	1.95		B1D0135	20-Apr-21	0.256 L	21-Apr-21 22:15	1
9CI-PF3ONS		756426-58-1	ND	0.733	1.46	1.95		B1D0135	20-Apr-21	0.256 L	21-Apr-21 22:15	1
PFDA		335-76-2	ND	0.733	1.46	1.95		B1D0135	20-Apr-21	0.256 L	21-Арг-21 22:15	1
MeFOSAA		2355-31-9	ND	0.733	1.46	1.95		B1D0135	20-Apr-21	0.256 L	21-Apr-21 22:15	1
EtFOSAA		2991-50-6	ND	0.733	1.46	1.95		B1D0135	20-Apr-21	0.256 L	21-Apr-21 22:15	1
PFUnA		2058-94-8	ND	0.733	1.46	1.95		B1D0135	20-Apr-21	0.256 L	21-Apr-21 22:15	1
PFDoA		307-55-1	ND	0.733	1.46	1.95		B1D0135	20-Apr-21	0.256 L	21-Apr-21 22:15	1
PFTrDA		72629-94-8	ND	0.733	1.46	1.95		B1D0135	20-Apr-21	0.256 L	21-Apr-21 22:15	1
11CI-PF3OUdS		763051-92-9	ND	0.733	1.46	1.95		B1D0135	20-Apr-21	0.256 L	21-Apr-21 22:15	1
PFTeDA		376-06-7	ND	0.733	1.46	1.95		B1D0135	20-Apr-21	0.256 L	21-Apr-21 22:15	1
Labeled Standard	ds	Туре	% Recovery		Limits		Qualifiers	Batch	Extracted	Samp Size	Analyzed	Dilution
13C2-PFHxA	TO STATE OF	SURR	108		70 - 130			B1D0135	20-Apr-21	0.256 L	21-Apr-21 22:15	- 1
13C2-PFDA		SURR	96.8		70 - 130			B1D0135	20-Арг-21	0.256 L	21-Apr-21 22:15	1
d5-EtFOSAA		SURR	79.5		70 - 130			B1D0135	20-Apr-21	0.256 L	21-Apr-21 22:15	- 1
13C3-HFPO-DA		SURR	107		70 - 130			B1D0135	20-Apr-21	0.256 L	21-Apr-21 22:15	1

LOD - Limit of Detection LOQ - Limit of quantitation Results reported to the DL.

When reported, PFHxS, PFOA, PFOS, MeFOSAA and EtFOSAA include both linear and branched isomers. Only the linear isomer is reported for all other analytes.

M 5/26/21

Work Order 2104150 Page 19 of 327



Sample ID: V	VI-CV-1FB72-042	1									EPA Metho	d 537.1
Client Data Name: Project: Location:	CH2M Hill 9000NVT8 Drinking Water		Matrix: Date Colle		inking Water -Apr-21 16:10	Lab S	oratory Data Sample: Received:	2104150-1 16-Apr-21		Column	BEH C18	
Analyte		CAS Number	Conc. (ng/L)	DL	LOD	LOQ	Qualifiers	Batch	Extracted	Samp Size	Analyzed	Dilution
PFBS		375-73-5	ND	0.734	1.47	1.96		B1D0135	20-Apr-21	0.255 L	21-Apr-21 22:26	1
PFHxA		307-24-4	ND	0.734	1.47	1.96		B1D0135	20-Apr-21	0.255 L	21-Apr-21 22:26	1
HFPO-DA		13252-13-6	ND	0.734	1.47	1.96		B1D0135	20-Apr-21	0.255 L	21-Apr-21 22:26	1
PFHpA		375-85-9	ND	0.734	1.47	1.96		B1D0135	20-Apr-21	0.255 L	21-Apr-21 22:26	1
ADONA		919005-14-4	ND	0.734	1.47	1.96		B1D0135	20-Apr-21	0.255 L	21-Apr-21 22:26	1
PFHxS		355-46-4	ND	0.734	1.47	1.96		B1D0135	20-Apr-21	0.255 L	21-Apr-21 22:26	1
PFOA		335-67-1	ND	0.734	1.47	1.96		B1D0135	20-Apr-21	0.255 L	21-Apr-21 22:26	1
PFNA		375-95-1	ND	0.734	1.47	1.96		B1D0135	20-Apr-21	0.255 L	21-Apr-21 22:26	1
PFOS		1763-23-1	ND	0.734	1.47	1.96		B1D0135	20-Apr-21	0.255 L	21-Apr-21 22:26	1
9Cl-PF3ONS		756426-58-1	ND	0.734	1.47	1.96		B1D0135	20-Apr-21	0.255 L	21-Apr-21 22:26	1
PFDA		335-76-2	ND	0.734	1.47	1.96		B1D0135	20-Apr-21	0.255 L	21-Apr-21 22:26	1
MeFOSAA		2355-31-9	ND	0.734	1.47	1.96		B1D0135	20-Apr-21	0.255 L	21-Apr-21 22:26	1
EtFOSAA		2991-50-6	ND	0.734	1.47	1.96		B1D0135	20-Apr-21	0.255 L	21-Apr-21 22:26	l
PFUnA		2058-94-8	ND	0.734	1.47	1.96		B1D0135	20-Apr-21	0.255 L	21-Apr-21 22:26	1
PFDoA		307-55-1	ND	0.734	1.47	1.96		B1D0135	20-Apr-21	0.255 L	21-Apr-21 22:26	1
PFTrDA		72629-94-8	ND	0.734	1.47	1.96		B1D0135	20-Apr-21	0.255 L	21-Apr-21 22:26	1
11CI-PF3OUdS		763051-92-9	ND	0.734	1.47	1.96		B1D0135	20-Apr-21	0.255 L	21-Apr-21 22:26	1
PFTeDA		376-06-7	ND	0.734	1.47	1.96		B1D0135	20-Apr-21	0.255 L	21-Apr-21 22:26	1
Labeled Standa	rds	Туре	% Recovery		Limits		Qualifiers	Batch	Extracted	Samp Size	Analyzed	Dilution
13C2-PFHxA		SURR	112		70 - 130			B1D0135	20-Apr-21	0.255 L	21-Apr-21 22:26	1
13C2-PFDA		SURR	107		70 - 130			B1D0135	20-Apr-21	0.255 L	21-Apr-21 22:26	1
d5-EtFOSAA		SURR	103		70 - 130			B1D0135	20-Apr-21	0.255 L	21-Apr-21 22:26	
13C3-HFPO-DA		SURR	114		70 - 130			B1D0135	20-Apr-21	0.255 L	21-Apr-21 22:26	1

LOD - Limit of Detection LOQ - Limit of quantitation Results reported to the DL.

When reported, PFHxS, PFOA, PFOS, MeFOSAA and EtFOSAA include both linear and branched isomers. Only the linear isomer is reported for all other analytes.

Work Order 2104150 Page 20 of 327



Sample ID:	WI-AF-1RW68-04	21									EPA Metho	d 537.1
Client Data Name: Project: Location:	CH2M Hill 9000NVT8 Drinking Water		Matrix: Date Coll		aking Water Apr-21 08:15	Lab S	oratory Data Sample: Received:	2104150-1 16-Apr-21		Column	BEH C18	
Analyte		CAS Number	Conc. (ng/L)	DL	LOD	LOQ	Qualifiers	Batch	Extracted	Samp Size	Analyzed	Dilution
PFBS	1 3 3-01V	375-73-5	ND	0.750	1.50	2,00		B1D0135	20-Apr-21	0.250 L	21-Apr-21 22:37	1
PFHxA		307-24-4	ND	0.750	1.50	2.00		B1D0135	20-Apr-21	0.250 L	21-Apr-21 22:37	1
HFPO-DA		13252-13-6	ND	0.750	1.50	2.00		B1D0135	20-Apr-21	0.250 L	21-Apr-21 22:37	1
PFHpA		375-85-9	ND	0.750	1.50	2.00		B1D0135	20-Apr-21	0.250 L	21-Apr-21 22:37	1
ADONA		919005-14-4	ND	0.750	1.50	2.00		B1D0135	20-Apr-21	0.250 L	21-Apr-21 22:37	1
PFHxS		355-46-4	ND	0.750	1.50	2.00		B1D0135	20-Apr-21	0.250 L	21-Apr-21 22:37	1
PFOA		335-67-1	ND	0.750	1.50	2.00		B1D0135	20-Apr-21	0.250 L	21-Apr-21 22:37	1
PFNA		375-95-1	ND	0.750	1.50	2.00		B1D0135	20-Apr-21	0.250 L	21-Apr-21 22:37	ľ
PFOS		1763-23-1	ND	0.750	1.50	2.00		B1D0135	20-Apr-21	0.250 L	21-Apr-21 22:37	1
9CI-PF3ONS		756426-58-1	ND	0.750	1.50	2.00		B1D0135	20-Apr-21	0.250 L	21-Apr-21 22:37	1
PFDA		335-76-2	ND	0.750	1.50	2.00		B1D0135	20-Apr-21	0.250 L	21-Apr-21 22:37	1
MeFOSAA		2355-31-9	ND	0.750	1.50	2.00		B1D0135	20-Apr-21	0.250 L	21-Apr-21 22:37	12
EtFOSAA		2991-50-6	ND	0.750	1.50	2.00		B1D0135	20-Apr-21	0.250 L	21-Apr-21 22:37	1
PFUnA		2058-94-8	ND	0.750	1.50	2.00		B1D0135	20-Apr-21	0.250 L	21-Apr-21 22:37	1
PFDoA		307-55-1	ND	0.750	1.50	2.00		B1D0135	20-Apr-21	0.250 L	21-Apr-21 22:37	1
PFTrDA		72629-94-8	ND	0.750	1.50	2.00		B1D0135	20-Apr-21	0.250 L	21-Apr-21 22:37	1
11CI-PF3OUdS		763051-92-9	ND	0.750	1.50	2.00		B1D0135	20-Apr-21	0.250 L	21-Apr-21 22:37	1
PFTeDA		376-06-7	ND	0.750	1.50	2.00		B1D0135	20-Apr-21	0.250 L	21-Apr-21 22:37	1
Labeled Stand	ards	Туре	% Recovery		Limits		Qualifiers	Batch	Extracted	Samp Size	Analyzed	Dilution
13C2-PFHxA		SURR	110		70 - 130			B1D0135	20-Apr-21	0.250 L	21-Apr-21 22:37	
13C2-PFDA		SURR	102		70 - 130			B1D0135	20-Apr-21	0.250 L	21-Apr-21 22:37	
d5-EtFOSAA		SURR	90.2		70 - 130			B1D0135	20-Apr-21	0.250 L	21-Apr-21 22:37	
13C3-HFPO-D	A	SURR	111		70 - 130			B1D0135	20-Apr-21	0.250 L	21-Apr-21 22:37	1

LOD - Limit of Detection LOQ - Limit of quantitation Results reported to the DL.

When reported, PFHxS, PFOA, PFOS, MeFOSAA and EtFOSAA include both linear and branched isomers. Only the linear isomer is reported for all other analytes.

Work Order 2104150 Page 21 of 327



Sample ID: W	VI-AF-1FB68-042	1									EPA Metho	d 537.1
Client Data Name: Project: Location:	CH2M Hill 9000NVT8 Drinking Water		Matrix: Date Coll		nking Water Apr-21 08:17	Lab S	oratory Data Sample: Received:	2104150-1 16-Apr-21		Column	BEH C18	
Analyte	<u>_</u>	CAS Number	Conc. (ng/L)	DL	LOD	LOQ	Qualifiers	Batch	Extracted	Samp Size	Analyzed	Dilution
PFBS		375-73-5	ND	0.745	1.49	1.99		B1D0135	20-Apr-21	0.252 L	21-Apr-21 22:48	- 1
PFHxA		307-24-4	ND	0.745	1.49	1.99		B1D0135	20-Apr-21	0.252 L	21-Apr-21 22:48	1
HFPO-DA		13252-13-6	ND	0.745	1.49	1.99		B1D0135	20-Apr-21	0.252 L	21-Apr-21 22:48	1
PFHpA		375-85-9	ND	0.745	1.49	1.99		B1D0135	20-Apr-21	0.252 L	21-Apr-21 22:48	1
ADONA		919005-14-4	ND	0.745	1.49	1.99		B1D0135	20-Apr-21	0.252 L	21-Apr-21 22:48	- 1
PFHxS		355-46-4	ND	0.745	1.49	1.99		B1D0135	20-Apr-21	0.252 L	21-Apr-21 22:48	1
PFOA		335-67-1	ND	0.745	1.49	1.99		B1D0135	20-Apr-21	0.252 L	21-Apr-21 22:48	1
PFNA		375-95-1	ND	0.745	1.49	1.99		B1D0135	20-Apr-21	0.252 L	21-Apr-21 22:48	Ĩ
PFOS		1763-23-1	ND	0.745	1.49	1.99		B1D0135	20-Apr-21	0.252 L	21-Apr-21 22:48	1
9CI-PF3ONS		756426-58-1	ND	0.745	1.49	1.99		B1D0135	20-Apr-21	0.252 L	21-Apr-21 22:48	1
PFDA		335-76-2	ND	0.745	1.49	1.99		B1D0135	20-Apr-21	0.252 L	21-Apr-21 22:48	1
MeFOSAA		2355-31-9	ND	0.745	1.49	1.99		B1D0135	20-Apr-21	0.252 L	21-Apr-21 22:48	1
EtFOSAA		2991-50-6	ND	0.745	1.49	1.99		B1D0135	20-Apr-21	0.252 L	21-Apr-21 22:48	1
PFUnA		2058-94-8	ND	0.745	1.49	1.99		B1D0135	20-Apr-21	0.252 L	21-Apr-21 22:48	1
PFDoA		307-55-1	ND	0.745	1.49	1.99		B1D0135	20-Apr-21	0.252 L	21-Apr-21 22:48	1
PFTrDA		72629-94-8	ND	0.745	1.49	1.99		B1D0135	20-Apr-21	0.252 L	21-Apr-21 22:48	1
11CI-PF3OUdS		763051-92-9	ND	0.745	1.49	1.99		B1D0135	20-Apr-21	0.252 L	21-Apr-21 22:48	1
PFTeDA		376-06-7	ND	0.745	1.49	1.99		B1D0135	20-Apr-21	0.252 L	21-Apr-21 22:48	1
Labeled Standar	rds	Type	% Recovery		Limits		Qualifiers	Batch	Extracted	Samp Size	Analyzed	Dilution
13C2-PFHxA	A PARTY OF THE PAR	SURR	106		70 - 130			B1D0135	20-Apr-21	0.252 L	21-Apr-21 22:48	1
13C2-PFDA		SURR	100		70 - 130			B1D0135	20-Apr-21	0.252 L	21-Apr-21 22:48	
d5-EtFOSAA		SURR	93.9		70 - 130			B1D0135	20-Apr-21	0.252 L	21-Apr-21 22:48	
13C3-HFPO-DA		SURR	106		70 - 130			B1D0135	20-Арг-21	0.252 L	21-Apr-21 22:48	1

LOD - Limit of Detection LOQ - Limit of quantitation Results reported to the DL.

When reported, PFHxS, PFOA, PFOS, MeFOSAA and EtFOSAA include both linear and branched isomers. Only the linear isomer is reported for all other analytes.

Work Order 2104150 Page 22 of 327



Sample ID: WI-AF-1RW12	-0421									EPA Metho	d 537.1
Client Data Name: CH2M Hill Project: 9000NVT8 Location: Drinking Water	г	Matrix: Date Coll		king Water Apr-21 09:12	Lab S	oratory Data Sample: Received:	2104150-1 16-Apr-21		Column	BEH C18	
Analyte	CAS Number	Conc. (ng/L)	DL	LOD	LOQ	Qualifiers	Batch	Extracted	Samp Size	Analyzed	Dilution
PFBS	375-73-5	2.49	0.712	1.43	1.90		B1D0135	20-Apr-21	0.263 L	21-Apr-21 22:59	1
PFHxA	307-24-4	1.35	0.712	1.43	1.90	J	B1D0135	20-Apr-21	0.263 L	21-Apr-21 22:59	1
HFPO-DA	13252-13-6	ND	0.712	1.43	1.90		B1D0135	20-Apr-21	0.263 L	21-Apr-21 22:59	1
PFHpA	375-85-9	1.17	0.712	1.43	1.90	J	B1D0135	20-Apr-21	0.263 L	21-Apr-21 22:59	1
ADONA	919005-14-4	ND	0.712	1.43	1.90		B1D0135	20-Apr-21	0.263 L	21-Apr-21 22:59	1
PFHxS	355-46-4	1.71	0.712	1.43	1.90	J	B1D0135	20-Apr-21	0.263 L	21-Apr-21 22:59	1
PFOA	335-67-1	6.73	0.712	1.43	1.90		B1D0135	20-Apr-21	0.263 L	21-Apr-21 22:59	1
PFNA	375-95-1	ND	0.712	1.43	1.90		B1D0135	20-Apr-21	0.263 L	21-Apr-21 22:59	1
PFOS	1763-23-1	2.63	0.712	1.43	1.90		B1D0135	20-Apr-21	0.263 L	21-Apr-21 22:59	1
9CI-PF3ONS	756426-58-1	ND	0.712	1.43	1.90		B1D0135	20-Apr-21	0.263 L	21-Apr-21 22:59	Ī
PFDA	335-76-2	ND	0.712	1.43	1.90		B1D0135	20-Apr-21	0.263 L	21-Apr-21 22:59	1
MeFOSAA	2355-31-9	ND	0.712	1.43	1.90		B1D0135	20-Apr-21	0.263 L	21-Apr-21 22:59	1
EtFOSAA	2991-50-6	ND	0.712	1.43	1.90		B1D0135	20-Apr-21	0.263 L	21-Apr-21 22:59	1
PFUnA	2058-94-8	ND	0.712	1.43	1.90		B1D0135	20-Apr-21	0.263 L	21-Apr-21 22:59	1
PFDoA	307-55-1	ND	0.712	1.43	1.90		B1D0135	20-Apr-21	0.263 L	21-Apr-21 22:59	1
PFTrDA	72629-94-8	ND	0.712	1.43	1.90		B1D0135	20-Apr-21	0.263 L	21-Apr-21 22:59	1
11CI-PF3OUdS	763051-92-9	ND	0.712	1.43	1.90		B1D0135	20-Apr-21	0.263 L	21-Apr-21 22:59	1
PFTeDA	376-06-7	ND	0.712	1.43	1.90		B1D0135	20-Apr-21	0.263 L	21-Apr-21 22:59	-1
Labeled Standards	Туре	% Recovery		Limits		Qualifiers	Batch	Extracted	Samp Size	Analyzed	Dilution
13C2-PFHxA	SURR	103		70 - 130			B1D0135	20-Apr-21	0.263 L	21-Apr-21 22:59	1
13C2-PFDA	SURR	99.7		70 - 130			B1D0135	20-Apr-21	0.263 L	21-Apr-21 22:59	1
d5-EtFOSAA	SURR	86.5		70 - 130			B1D0135	20-Apr-21	0.263 L	21-Apr-21 22:59	1
13C3-HFPO-DA	SURR	106		70 - 130			B1D0135	20-Apr-21	0.263 L	21-Apr-21 22:59	1

LOD - Limit of Detection LOQ - Limit of quantitation Results reported to the DL.

When reported, PFHxS, PFOA, PFOS, MeFOSAA and EtFOSAA include both linear and branched isomers. Only the linear isomer is reported for all other analytes.



Sample ID: W	T-AF-1RW12P-0	421									EPA Metho	d 537.1
Client Data Name: Project: Location:	CH2M Hill 9000NVT8 Drinking Water		Matrix: Date Coll		ing Water pr-21 09:14	Lab S	Fratory Data Sample: Received:	2104150-1 16-Apr-21		Column	BEH C18	
Analyte		CAS Number	Conc. (ng/L)	DL	LOD	LOQ	Qualifiers	Batch	Extracted	Samp Size	Analyzed	Dilution
PFBS		375-73-5	2.44	0.707	1.42	1.89		B1D0135	20-Apr-21	0.265 L	22-Apr-21 18:54	1
PFHxA		307-24-4	1.33	0.707	1.42	1.89	J	B1D0135	20-Apr-21	0.265 L	22-Apr-21 18:54	1
HFPO-DA		13252-13-6	ND	0.707	1.42	1.89		B1D0135	20-Apr-21	0.265 L	22-Apr-21 18:54	1
PFHpA		375-85-9	1.11	0.707	1.42	1.89	J	B1D0135	20-Apr-21	0.265 L	22-Apr-21 18:54	1
ADONA		919005-14-4	ND	0.707	1.42	1.89		B1D0135	20-Apr-21	0.265 L	22-Apr-21 18:54	1
PFHxS		355-46-4	1.45	0.707	1.42	1.89	J	B1D0135	20-Apr-21	0.265 L	22-Apr-21 18:54	1
PFOA		335-67-1	6.88	0.707	1.42	1.89		B1D0135	20-Apr-21	0.265 L	22-Apr-21 18:54	1
PFNA		375-95-1	ND	0.707	1.42	1.89		B1D0135	20-Apr-21	0.265 L	22-Apr-21 18:54	1
PFOS		1763-23-1	2.13	0.707	1.42	1.89		B1D0135	20-Apr-21	0.265 L	22-Apr-21 18:54	1
9CI-PF3ONS		756426-58-1	ND	0.707	1.42	1.89		B1D0135	20-Apr-21	0.265 L	22-Apr-21 18:54	1
PFDA		335-76-2	ND	0.707	1.42	1.89		B1D0135	20-Apr-21	0.265 L	22-Apr-21 18:54	1
MeFOSAA		2355-31-9	ND	0.707	1.42	1.89		B1D0135	20-Apr-21	0.265 L	22-Apr-21 18:54	1
EtFOSAA		2991-50-6	ND	0.707	1.42	1.89		B1D0135	20-Apr-21	0.265 L	22-Apr-21 18:54	1
PFUnA		2058-94-8	ND	0.707	1.42	1.89		B1D0135	20-Apr-21	0.265 L	22-Apr-21 18:54	1
PFDoA		307-55-1	ND	0.707	1.42	1.89		B1D0135	20-Apr-21	0.265 L	22-Apr-21 18:54	1
PFTrDA		72629-94-8	ND	0.707	1.42	1.89		B1D0135	20-Apr-21	0.265 L	22-Apr-21 18:54	1
11CI-PF3OUdS		763051-92-9	ND	0.707	1.42	1.89		B1D0135	20-Apr-21	0.265 L	22-Apr-21 18:54	1
PFTeDA		376-06-7	ND	0.707	1.42	1.89		B1D0135	20-Apr-21	0.265 L	22-Apr-21 18:54	1
Labeled Standar	ds	Туре	% Recovery		Limits		Qualifiers	Batch	Extracted	Samp Size	Analyzed	Dilution
13C2-PFHxA		SURR	94.7		70 - 130			B1D0135	20-Apr-21	0.265 L	22-Apr-21 18:54	1
13C2-PFDA		SURR	114		70 - 130			B1D0135	20-Apr-21	0.265 L	22-Apr-21 18:54	
d5-EtFOSAA		SURR	97.7		70 - 130			B1D0135	20-Apr-21	0.265 L	22-Apr-21 18:54	
13C3-HFPO-DA		SURR	72.8		70 - 130			B1D0135	20-Арг-21	0.265 L	22-Apr-21 18:54	

LOD - Limit of Detection LOQ - Limit of quantitation Results reported to the DL.

When reported, PFHxS, PFOA, PFOS, MeFOSAA and EtFOSAA include both linear and branched isomers. Only the linear isomer is reported for all other analytes.

Work Order 2104150 Page 24 of 327



Sample ID: WI	I-AF-1FB12-0421										EPA Metho	d 537.1
Client Data Name: Project: Location:	CH2M Hill 9000NVT8 Drinking Water		Matrix: Date Colle		ting Water pr-21 09:16	Lab S	oratory Data Sample: Received:	2104150-1 16-Арг-21		Column	: ВЕН С18	
Analyte		CAS Number	Conc. (ng/L)	DL	LOD	LOQ	Qualifiers	Batch	Extracted	Samp Size	Analyzed	Dilution
PFBS		375-73-5	ND	0.727	1.45	1.94		B1D0135	20-Apr-21	0.258 L	21-Apr-21 23:55	1
PFHxA		307-24-4	ND	0.727	1.45	1.94		B1D0135	20-Apr-21	0.258 L	21-Apr-21 23:55	1
HFPO-DA		13252-13-6	ND	0.727	1.45	1.94		B1D0135	20-Apr-21	0.258 L	21-Apr-21 23:55	1
PFHpA		375-85-9	ND	0.727	1.45	1.94		B1D0135	20-Apr-21	0.258 L	21-Apr-21 23:55	1
ADONA		919005-14-4	ND	0.727	1.45	1.94		B1D0135	20-Apr-21	0.258 L	21-Apr-21 23:55	- 1
PFHxS		355-46-4	ND	0.727	1.45	1.94		B1D0135	20-Apr-21	0.258 L	21-Apr-21 23:55	1
PFOA		335-67-1	ND	0.727	1.45	1.94		B1D0135	20-Apr-21	0.258 L	21-Apr-21 23:55	1
PFNA		375-95-1	ND	0.727	1.45	1.94		B1D0135	20-Apr-21	0.258 L	21-Apr-21 23:55	1
PFOS		1763-23-1	ND	0.727	1.45	1.94		B1D0135	20-Apr-21	0.258 L	21-Apr-21 23:55	1
9CI-PF3ONS		756426-58-1	ND	0.727	1.45	1.94		B1D0135	20-Apr-21	0.258 L	21-Apr-21 23:55	1
PFDA		335-76-2	ND	0.727	1.45	1.94		B1D0135	20-Apr-21	0.258 L	21-Apr-21 23:55	1
MeFOSAA		2355-31-9	ND	0.727	1.45	1.94		B1D0135	20-Apr-21	0.258 L	21-Apr-21 23:55	1
EtFOSAA		2991-50-6	ND	0.727	1.45	1.94		B1D0135	20-Apr-21	0.258 L	21-Apr-21 23:55	1
PFUnA		2058-94-8	ND	0.727	1.45	1.94		B1D0135	20-Apr-21	0.258 L	21-Apr-21 23:55	E
PFDoA		307-55-1	ND	0.727	1.45	1.94		B1D0135	20-Apr-21	0.258 L	21-Apr-21 23:55	1
PFTrDA		72629-94-8	ND	0.727	1.45	1.94		B1D0135	20-Apr-21	0.258 L	21-Apr-21 23:55	1
11Cl-PF3OUdS		763051-92-9	ND	0.727	1.45	1.94		B1D0135	20-Apr-21	0.258 L	21-Apr-21 23:55	1
PFTeDA		376-06-7	ND	0.727	1.45	1.94		B1D0135	20-Apr-21	0.258 L	21-Apr-21 23:55	I
Labeled Standard	ls	Туре	% Recovery		Limits		Qualifiers	Batch	Extracted	Samp Size	Analyzed	Dilution
13C2-PFHxA		SURR	104		70 - 130			B1D0135	20-Apr-21	0.258 L	21-Apr-21 23:55	1
13C2-PFDA		SURR	99.9		70 - 130			B1D0135	20-Apr-21	0.258 L	21-Apr-21 23:55	1
d5-EtFOSAA		SURR	94.7		70 - 130			B1D0135	20-Apr-21	0.258 L	21-Apr-21 23:55	1
13C3-HFPO-DA		SURR	106		70 - 130			B1D0135	20-Apr-21	0.258 L	21-Apr-21 23:55	1

LOD - Limit of Detection LOQ - Limit of quantitation Results reported to the DL.

When reported, PFHxS, PFOA, PFOS, MeFOSAA and EtFOSAA include both linear and branched isomers. Only the linear isomer is reported for all other analytes.

Work Order 2104150 Page 25 of 327



DATA VALIDATION SUMMARY REPORT NAS WHIDBEY ISLAND, WASHINGTON

Client:

CH2M HILL, Inc., Corvallis, Oregon

SDG:

2104163

Laboratory:

Vista Analytical Laboratory, El Dorado Hills, California

Site:

NAS Whidbey Island, Residential Wells, CTO-4384, Washington

Date: May 26, 2021

		PFAS	
EDS ID	Client Sample ID	Laboratory Sample ID	Matrix
1	WI-CV-3RW07-0421	2104163-01	Water
2	WI-CV-3FB07-0421	2104163-02	Water
3	WI-CV-2RW02-0421	2104163-03	Water
4	WI-CV-2FB02-0421	2104163-04	Water
5	WI-AF-3RW18-0421	2104163-05	Water
6	WI-AF-3FB18-0421	2104163-06	Water
7	WI-A06-RW05-0421	2104163-07	Water
7MS	WI-A06-RW05-0421MS	2104163-07MS	Water
7MSD	WI-A06-RW05-0421MSD	2104163-07MSD	Water
8	WI-A06-FB05-0421	2104163-08	Water
9	WI-A06-RW24-0421	2104163-09	Water
10	WI-A06-FB24-0421	2104163-10	Water
11	WI-A06-RW20-0421	2104163-11	Water
12	WI-A06-FB20-0421	2104163-12	Water
13	WI-AF-1RW25-0421	2104163-13	Water
14	WI-AF-1FB25-0421	2104163-14	Water
15	WI-A06-RW14-0421	2104163-15	Water
16	WI-A06-FB14-0421	2104163-16	Water

A Stage 2B/4 data validation was performed on the analytical data for eight water samples and eight aqueous field blank samples collected on April 14-15, 2021 by CH2M Hill at the NAS Whidbey Island site in Washington. The samples were analyzed under the EPA Method "Determination of Selected Perfluorinated Alkyl Acids in Drinking Water by Solid Phase Extraction and Liquid Chromatography/Tandem Mass Spectrometry (LC/MS/MS)".

Specific method references are as follows:

<u>Analysis</u> PEAS Method References
USEPA Method 537.1

The data have been validated according to the protocols and quality control (QC) requirements of the analytical method, the Final Sampling and Analysis Plan Investigation of Per- and Polyfluoroalkyl Substances in Off-Base Drinking Water Ault Field, Area 6, and Outlying Landing Field Coupeville, Naval Air Station Whidbey Island, April, 2020, Field Change Request (FCR) No. 1,

September 2020, FCR No. 2, November 2020, and the DoD Final General Data Validation Guidelines, November 2019, and the USEPA Data Review and Validation Guidelines as follows:

- The USEPA "Data Review and Validation Guidelines for Perfluoroalkyl Substances (PFASs) Analyzed Using EPA Method 537," November 2018;
- and the reviewer's professional judgment.

The following data quality indicators were reviewed for this report:

Organics

- Date Completeness, Case Narrative & Custody Documentation
- Holding times
- Liquid Chromatography/Mass Spectrometry (LC/MS) Tuning
- Initial and continuing calibration summaries
- Method blank and field QC blank contamination
- Surrogate Spike recoveries
- Matrix Spike/Matrix Spike Duplicate (MS/MSD) recoveries
- Laboratory Control Sample/Laboratory Control Sample Duplicate (LCS/LCSD) recoveries
- Internal standard area and retention time summary forms
- Target Compound Identification
- Compound Quantitation
- Field Duplicate sample precision

A Stage 2B/4 data validation was performed with this review including a recalculation of 100% of the detected results in the samples.

Data Usability Assessment

There were no serious deficiencies of data.

The data are acceptable for the intended purposes. There were no qualifications.

Perfluorinated Alkyl Substances (PFAS)

Data Completeness, Case Narrative & Custody Documentation

• The case narrative and chain-of-custody documentation were included in the data package as required. All criteria were met.

Holding Times

• All samples were extracted within 14 days for water samples and analyzed within 28 days.

LC/MS Tuning

All criteria were met.

Initial Calibration

• All relative standard deviation (%RSD) and/or correlation coefficients criteria were met.

Continuing Calibration

• All percent difference (%D) and RRF criteria were met.

Method Blank

• The method blanks were free of contamination.

Field QC Blank

• Field QC sample results are summarized in the table below.

Blank ID	Compound	Conc. ng/L	Qualifier	Affected Samples
WI-CV-3FB07-0421	None - ND		5=1	
WI-CV-2FB02-0421	None - ND	-	7 - 2	U±0
WI-AF-3FB18-0421	None - ND		265	140
WI-A06-FB05-0421	None - ND		22	
WI-A06-FB24-0421	None - ND	i i	(E)	
WI-A06-FB20-0421	None - ND	12	122	*
WI-AF-1FB25-0421	None - ND	9		:54
WI-A06-FB14-0421	None - ND	-	-5) T-;

Surrogate Spike Recoveries

All samples exhibited acceptable surrogate %R values.

Matrix Spike/Matrix Spike Duplicate (MS/MSD) Recoveries

• The MS/MSD samples exhibited acceptable percent recoveries (%R) and RPD values.

Laboratory Control Samples (LCS)

• The LCS samples exhibited acceptable percent recoveries (%R).

Internal Standard (IS) Area Performance

• All internal standards met response and retention time (RT) criteria.

Target Compound Identification

• All mass spectra and quantitation criteria were met.

Compound Quantitation

• All criteria were met.

Field Duplicate Sample Precision

• Field duplicate samples were not collected.

Please contact the undersigned at (561) 475-2000 if you have any questions or need further information.

Dated: 5/28/21

Signed:

Nancy Weaver

Nancy Weaver Senior Chemist

Qualifier	Definition
U	The analyte was not detected and was reported as less than the LOD or as defined by the customer. The LOD has been adjusted for any dilution or concentration of the sample.
J	The reported result was an estimated value with an unknown bias.
J+	The result was an estimated quantity, but the result may be biased high.
J-	The result was an estimated quantity, but the result may be biased low.
N	The analysis indicates the presence of an analyte for which there was presumptive evidence to make a "tentative identification."
NJ	The analyte has been "tentatively identified" or "presumptively" as present and the associated numerical value was the estimated concentration in the sample.
UJ	The analyte was not detected and was reported as less than the LOD or as defined by the customer. However, the associated numerical value is approximate.
X	The sample results (including non-detects) were affected by serious deficiencies in the ability to analyze the sample and to meet published method and project quality control criteria. The presence or absence of the analyte cannot be substantiated by the data provided. Acceptance or rejection of the data should be decided by the project team (which should include a project chemist), but exclusion of the data is recommended.



Sample ID: W	I-CV-3RW07-04	21									EPA Metho	d 537.1
Client Data Name:	CH2M Hill		Matrix:	Dri	nking Water		oratory Data Sample:	2104163-0	01	Column:	BEH C18	
Project: Location:	9000NVT8 Drinking Water		Date Colle	ected: 14-	Apr-21 14:20	Date	Received:	16-Apr-21	09:58			
Analyte		CAS Number	Conc. (ng/L)	DL	LOD	LOQ	Qualifiers	Batch	Extracted	Samp Size	Analyzed	Dilution
PFBS	2-0	375-73-5	ND	0.741	1.48	1.97		B1D0137	25-Apr-21	0.253 L	26-Apr-21 20:05	1
PFHxA		307-24-4	ND	0.741	1.48	1.97		B1D0137	25-Арг-21	0.253 L	26-Apr-21 20:05	1
HFPO-DA		13252-13-6	ND	0.741	1.48	1.97		B1D0137	25-Apr-21	0.253 L	26-Apr-21 20:05	1
PFHpA		375-85-9	ND	0.741	1.48	1.97		B1D0137	25-Apr-21	0.253 L	26-Арг-21 20:05	1
ADONA		919005-14-4	ND	0.741	1.48	1.97		B1D0137	25-Арг-21	0.253 L	26-Apr-21 20:05	1
PFHxS		355-46-4	ND	0.741	1.48	1.97		B1D0137	25-Apr-21	0.253 L	26-Apr-21 20:05	1
PFOA		335-67-1	ND	0.741	1.48	1.97		B1D0137	25-Apr-21	0.253 L	26-Арг-21 20:05	1
PFNA		375-95-1	ND	0.741	1.48	1.97		B1D0137	25-Apr-21	0.253 L	26-Apr-21 20:05	1
PFOS		1763-23-1	ND	0.741	1.48	1.97		B1D0137	25-Apr-21	0.253 L	26-Apr-21 20:05	1
9CI-PF3ONS		756426-58-1	ND	0.741	1.48	1.97		B1D0137	25-Apr-21	0.253 L	26-Apr-21 20:05	1
PFDA		335-76-2	ND	0.741	1.48	1.97		B1D0137	25-Apr-21	0.253 L	26-Apr-21 20:05	1
MeFOSAA		2355-31-9	ND	0.741	1.48	1.97		B1D0137	25-Apr-21	0.253 L	26-Apr-21 20:05	1
EtFOSAA		2991-50-6	ND	0.741	1.48	1.97		B1D0137	25-Apr-21	0.253 L	26-Apr-21 20:05	1
PFUnA		2058-94-8	ND	0.741	1.48	1.97		B1D0137	25-Apr-21	0.253 L	26-Apr-21 20:05	1
PFDoA		307-55-1	ND	0.741	1.48	1.97		B1D0137	25-Apr-21	0.253 L	26-Apr-21 20:05	1
PFTrDA		72629-94-8	ND	0.741	1.48	1.97		B1D0137	25-Apr-21	0.253 L	26-Apr-21 20:05	1
11CI-PF3OUdS		763051-92-9	ND	0.741	1.48	1.97		B1D0137	25-Apr-21	0.253 L	26-Apr-21 20:05	1
PFTeDA		376-06-7	ND	0.741	1.48	1.97		B1D0137	25-Apr-21	0.253 L	26-Apr-21 20:05	11
Labeled Standard	ls	Туре	% Recovery		Limits		Qualifiers	Batch	Extracted	Samp Size	Analyzed	Dilution
13C2-PFHxA		SURR	98.7		70 - 130			B1D0137	25-Apr-21	0.253 L	26-Apr-21 20:05	1
13C2-PFDA		SURR	92.3		70 - 130			B1D0137	25-Apr-21	0.253 L	26-Apr-21 20:05	1
d5-EtFOSAA		SURR	89.5		70 - 130			B1D0137	25-Apr-21	0.253 L	26-Apr-21 20:05	1
13C3-HFPO-DA		SURR	105		70 - 130			B1D0137	25-Apr-21	0.253 L	26-Apr-21 20:05	1

LOD - Limit of Detection LOQ - Limit of quantitation Results reported to the DL.

When reported, PFHxS, PFOA, PFOS, MeFOSAA and EtFOSAA include both linear and branched isomers. Only the linear isomer is reported for all other analytes.

m 5/26/21

Work Order 2104163 Page 8 of 341



Sample ID: W	VI-CV-3FB07-042	1									EPA Metho	d 537.1
Client Data Name: Project: Location:	CH2M Hill 9000NVT8 Drinking Water		Matrix: Date Coll		rinking Water -Apr-21 14:22	Lab S	oratory Data Sample: Received:	2104163-0 16-Apr-21		Column	BEH C18	
Analyte	-	CAS Number	Conc. (ng/L)	DL	LOD	LOQ	Qualifiers	Batch	Extracted	Samp Size	Analyzed	Dilution
PFBS		375-73-5	ND	0.751	1.50	2.00		B1D0137	25-Apr-21	0.250 L	26-Apr-21 20:17	- 1
PFHxA		307-24-4	ND	0.751	1.50	2.00		B1D0137	25-Apr-21	0.250 L	26-Apr-21 20:17	1
HFPO-DA		13252-13-6	ND	0.751	1.50	2.00		B1D0137	25-Apr-21	0.250 L	26-Apr-21 20:17	1
PFHpA		375-85-9	ND	0.751	1.50	2.00		B1D0137	25-Apr-21	0.250 L	26-Apr-21 20:17	1
ADONA		919005-14-4	ND	0.751	1.50	2.00		B1D0137	25-Apr-21	0.250 L	26-Apr-21 20:17	1
PFHxS		355-46-4	ND	0.751	1.50	2.00		B1D0137	25-Apr-21	0.250 L	26-Apr-21 20:17	1
PFOA		335-67-1	ND	0.751	1.50	2.00		B1D0137	25-Apr-21	0.250 L	26-Apr-21 20:17	1
PFNA		375-95-1	ND	0.751	1.50	2.00		B1D0137	25-Apr-21	0.250 L	26-Apr-21 20:17	1
PFOS		1763-23-1	ND	0.751	1.50	2.00		B1D0137	25-Apr-21	0.250 L	26-Apr-21 20:17	1
9CI-PF3ONS		756426-58-1	ND	0.751	1.50	2.00		B1D0137	25-Apr-21	0.250 L	26-Apr-21 20:17	1
PFDA		335-76-2	ND	0.751	1.50	2.00		B1D0137	25-Apr-21	0.250 L	26-Apr-21 20:17	1
MeFOSAA		2355-31-9	ND	0.751	1.50	2.00		B1D0137	25-Apr-21	0.250 L	26-Apr-21 20:17	1
EtFOSAA		2991-50-6	ND	0.751	1.50	2.00		B1D0137	25-Apr-21	0.250 L	26-Apr-21 20:17	1
PFUnA		2058-94-8	ND	0.751	1.50	2.00		B1D0137	25-Apr-21	0.250 L	26-Apr-21 20:17	1
PFDoA		307-55-1	ND	0.751	1.50	2.00		B1D0137	25-Apr-21	0.250 L	26-Apr-21 20:17	1
PFTrDA		72629-94-8	ND	0.751	1.50	2.00		B1D0137	25-Apr-21	0.250 L	26-Apr-21 20:17	1
11CI-PF3OUdS		763051-92-9	ND	0.751	1.50	2.00		B1D0137	25-Apr-21	0.250 L	26-Арг-21 20:17	1
PFTeDA		376-06-7	ND	0.751	1.50	2.00		B1D0137	25-Apr-21	0.250 L	26-Apr-21 20:17	1
Labeled Standar	rds	Type	% Recovery		Limits		Qualifiers	Batch	Extracted	Samp Size	Analyzed	Dilution
13C2-PFHxA		SURR	101		70 - 130			BID0137	25-Apr-21	0.250 L	26-Apr-21 20:17	1
13C2-PFDA		SURR	95.5		70 - 130			B1D0137	25-Apr-21	0.250 L	26-Apr-21 20:17	
d5-EtFOSAA		SURR	92.5		70 - 130			B1D0137	25-Apr-21	0.250 L	26-Apr-21 20:17	1
13C3-HFPO-DA		SURR	104		70 - 130			B1D0137	25-Apr-21	0.250 L	26-Apr-21 20:17	1

LOD - Limit of Detection LOQ - Limit of quantitation Results reported to the DL.

When reported, PFHxS, PFOA, PFOS, MeFOSAA and EtFOSAA include both linear and branched isomers. Only the linear isomer is reported for all other analytes.

m 5/2/12/

Work Order 2104163 Page 9 of 341



Sample ID: WI	-CV-2RW02-04	21									EPA Metho	d 537.1
Client Data Name: Project: Location:	CH2M Hill 9000NVT8 Drinking Water		Matrix: Date Coll		nking Water Apr-21 15:33	Lab S	oratory Data Sample: Received:	2104163-0 16-Apr-21		Column:	BEH C18	
Analyte		CAS Number	Conc. (ng/L)	DL	LOD	LOQ	Qualifiers	Batch	Extracted	Samp Size	Analyzed	Dilution
PFBS	- K 1 4-5	375-73-5	25.6	0.710	1.42	1.89		B1D0137	25-Арг-21	0.264 L	26-Apr-21 20:28	1
PFHxA		307-24-4	70.7	0.710	1.42	1.89		B1D0137	25-Apr-21	0.264 L	26-Apr-21 20:28	1
HFPO-DA		13252-13-6	ND	0.710	1.42	1.89		B1D0137	25-Apr-21	0.264 L	26-Арг-21 20:28	1
PFHpA		375-85-9	17.2	0.710	1.42	1.89		B1D0137	25-Apr-21	0.264 L	26-Apr-21 20:28	1
ADONA		919005-14-4	ND	0.710	1.42	1.89		B1D0137	25-Apr-21	0.264 L	26-Apr-21 20:28	1
PFHxS		355-46-4	66.9	0.710	1.42	1.89		B1D0137	25-Apr-21	0.264 L	26-Apr-21 20:28	1
PFOA		335-67-1	298	0.710	1.42	1.89		B1D0137	25-Apr-21	0.264 L	26-Apr-21 20:28	1
PFNA		375-95-1	ND	0.710	1.42	1.89		B1D0137	25-Apr-21	0.264 L	26-Apr-21 20:28	1
PFOS		1763-23-1	ND	0.710	1.42	1.89		B1D0137	25-Apr-21	0.264 L	26-Apr-21 20:28	1
9CI-PF3ONS		756426-58-1	ND	0.710	1.42	1.89		B1D0137	25-Apr-21	0.264 L	26-Apr-21 20:28	1
PFDA		335-76-2	ND	0.710	1.42	1.89		B1D0137	25-Apr-21	0.264 L	26-Apr-21 20:28	1
MeFOSAA		2355-31-9	ND	0.710	1.42	1.89		B1D0137	25-Apr-21	0.264 L	26-Apr-21 20:28	1
EtFOSAA		2991-50-6	ND	0.710	1.42	1.89		B1D0137	25-Apr-21	0.264 L	26-Apr-21 20:28	1
PFUnA		2058-94-8	ND	0.710	1.42	1.89		B1D0137	25-Apr-21	0.264 L	26-Apr-21 20:28	1
PFDoA		307-55-1	ND	0.710	1.42	1.89		B1D0137	25-Apr-21	0.264 L	26-Apr-21 20:28	1
PFTrDA		72629-94-8	ND	0.710	1.42	1.89		B1D0137	25-Apr-21	0.264 L	26-Apr-21 20:28	1
11CI-PF3OUdS		763051-92-9	ND	0.710	1.42	1.89		B1D0137	25-Apr-21	0.264 L	26-Арг-21 20:28	1
PFTeDA		376-06-7	ND	0.710	1.42	1.89		B1D0137	25-Apr-21	0.264 L	26-Apr-21 20:28	11
Labeled Standard	ls	Type	% Recovery		Limits		Qualifiers	Batch	Extracted	Samp Size	Analyzed	Dilution
13C2-PFHxA	THE RESERVE	SURR	102		70 - 130			B1D0137	25-Apr-21	0.264 L	26-Apr-21 20:28	
13C2-PFDA		SURR	100		70 - 130			B1D0137	25-Apr-21	0.264 L	26-Apr-21 20:28	
d5-EtFOSAA		SURR	87.8		70 - 130			B1D0137	25-Apr-21	0.264 L	26-Арг-21 20:28	
13C3-HFPO-DA		SURR	106		70 - 130			B1D0137	25-Apr-21	0.264 L	26-Apr-21 20:28	1

LOD - Limit of Detection LOQ - Limit of quantitation Results reported to the DL.

When reported, PFHxS, PFOA, PFOS, MeFOSAA and EtFOSAA include both linear and branched isomers. Only the linear isomer is reported for all other analytes.

NUS/26/21

Work Order 2104163 Page 10 of 341



Sample ID: W	I-CV-2FB02-042	1									EPA Metho	d 537.1
Client Data Name: Project: Location:	CH2M Hill 9000NVT8		Matrix: Date Colle		inking Water -Apr-21 15:35	Lab S	Sample: Received:	2104163-0 16-Apr-21		Column	BEH C18	
Analyte	Drinking Water	CAS Number	Conc. (ng/L)	DL	LOD	LOQ	Qualifiers	Batch	Extracted	Samp Size	Analyzed	Dilution
PFBS	7 - 2 -	375-73-5	ND	0.732	1.46	1.95		B1D0137	25-Apr-21	0.256 L	26-Apr-21 20:39	1
PFHxA		307-24-4	ND	0.732	1.46	1.95		B1D0137	25-Apr-21	0.256 L	26-Apr-21 20:39	
HFPO-DA		13252-13-6	ND	0.732	1.46	1.95		B1D0137	25-Apr-21	0.256 L	26-Apr-21 20:39	1
PFHpA		375-85-9	ND	0.732	1.46	1.95		B1D0137	-	0.256 L	26-Apr-21 20:39	
ADONA		919005-14-4	ND	0.732	1.46	1.95		B1D0137	25-Apr-21	0.256 L	26-Apr-21 20:39	1
PFHxS		355-46-4	ND	0.732	1.46	1.95		B1D0137	25-Apr-21	0.256 L	26-Apr-21 20:39	1
PFOA		335-67-1	ND	0,732	1.46	1.95		B1D0137	25-Apr-21	0.256 L	26-Apr-21 20:39	1
PFNA		375-95-1	ND	0.732	1.46	1.95		B1D0137	25-Apr-21	0.256 L	26-Apr-21 20:39	1
PFOS		1763-23-1	ND	0,732	1.46	1.95		B1D0137	25-Apr-21	0.256 L	26-Apr-21 20:39	
9CI-PF3ONS		756426-58-1	ND	0.732	1.46	1.95		B1D0137	25-Apr-21	0.256 L	26-Apr-21 20:39	1
PFDA		335-76-2	ND	0.732	1.46	1.95		B1D0137	25-Apr-21	0.256 L	26-Apr-21 20:39	1
MeFOSAA		2355-31-9	ND	0.732	1.46	1.95		B1D0137	25-Apr-21	0.256 L	26-Apr-21 20:39	1
EtFOSAA		2991-50-6	ND	0.732	1.46	1.95		BID0137	25-Apr-21	0.256 L	26-Apr-21 20:39	1
PFUnA		2058-94-8	ND	0.732	1.46	1.95		B1D0137	25-Apr-21	0.256 L	26-Арг-21 20:39	1
PFDoA		307-55-1	ND	0.732	1.46	1.95		B1D0137	25-Apr-21	0.256 L	26-Apr-21 20:39	1
PFTrDA		72629-94-8	ND	0.732	1.46	1.95		B1D0137	25-Apr-21	0.256 L	26-Apr-21 20:39	1
11CI-PF3OUdS		763051-92-9	ND	0.732	1.46	1.95		B1D0137	25-Apr-21	0.256 L	26-Apr-21 20:39	1
PFTeDA		376-06-7	ND	0.732	1.46	1.95		B1D0137	25-Apr-21	0.256 L	26-Apr-21 20:39	I
Labeled Standard	ls	Туре	% Recovery		Limits		Qualifiers	Batch	Extracted	Samp Size	Analyzed	Dilution
13C2-PFHxA	1	SURR	98.6		70 - 130			B1D0137	25-Apr-21	0.256 L	26-Apr-21 20:39	1
13C2-PFDA		SURR	97.7		70 - 130			B1D0137	25-Apr-21	0.256 L	26-Apr-21 20:39	
d5-EtFOSAA		SURR	87.1		70 - 130			B1D0137	25-Apr-21	0.256 L	26-Apr-21 20:39	
13C3-HFPO-DA		SURR	105		70 - 130			B1D0137	25-Apr-21	0.256 L	26-Apr-21 20:39	11

LOD - Limit of Detection LOQ - Limit of quantitation Results reported to the DL.

When reported, PFHxS, PFOA, PFOS, MeFOSAA and EtFOSAA include both linear and branched isomers. Only the linear isomer is reported for all other analytes.

m S/28/21

Work Order 2104163 Page 11 of 341



Sample ID: W	VI-AF-3RW18-042	21									EPA Metho	d 537.1
Client Data						Labo	oratory Data					
Name:	CH2M Hill		Matrix:	Drink	ing Water	Lab	Sample:	2104163-0)5	Column	BEH C18	
Project:	9000NVT8		Date Colle		pr-21 08:47	Date	Received:	16-Apr-21	09:58			
Location:	Drinking Water			•								
Analyte		CAS Number	Conc. (ng/L)	DL	LOD	LOQ	Qualifiers	Batch	Extracted	Samp Size	Analyzed	Dilution
PFBS	4-7-7	375-73-5	ND	0.754	1.51	2.01		B1D0137	25-Apr-21	0.249 L	26-Apr-21 20:50	1
PFHxA		307-24-4	ND	0.754	1.51	2.01		B1D0137	25-Apr-21	0.249 L	26-Apr-21 20:50	1
HFPO-DA		13252-13-6	ND	0.754	1.51	2.01		B1D0137	25-Apr-21	0.249 L	26-Apr-21 20:50	1
PFHpA		375-85-9	ND	0.754	1.51	2.01		B1D0137	25-Apr-21	0.249 L	26-Apr-21 20:50	1
ADONA		919005-14-4	ND	0.754	1.51	2.01		B1D0137	25-Apr-21	0.249 L	26-Apr-21 20:50	1
PFHxS		355-46-4	ND	0.754	1.51	2.01		B1D0137	25-Apr-21	0.249 L	26-Apr-21 20:50	1
PFOA		335-67-1	ND	0.754	1.51	2.01		B1D0137	25-Apr-21	0.249 L	26-Apr-21 20:50	1
PFNA		375-95-1	ND	0.754	1.51	2.01		B1D0137	25-Apr-21	0.249 L	26-Apr-21 20:50	1
PFOS		1763-23-1	ND	0.754	1.51	2.01		B1D0137	25-Apr-21	0.249 L	26-Apr-21 20:50	1
9CI-PF3ONS		756426-58-1	ND	0.754	1.51	2.01		B1D0137	25-Арг-21	0.249 L	26-Apr-21 20:50	1
PFDA		335-76-2	ND	0.754	1.51	2.01		B1D0137	25-Apr-21	0.249 L	26-Apr-21 20:50	- 1
MeFOSAA		2355-31-9	ND	0.754	1.51	2.01		B1D0137	25-Apr-21	0.249 L	26-Apr-21 20:50	1
EtFOSAA		2991-50-6	ND	0.754	1.51	2.01		B1D0137	25-Apr-21	0.249 L	26-Apr-21 20:50	1
PFUnA		2058-94-8	ND	0.754	1.51	2.01		B1D0137	25-Apr-21	0.249 L	26-Apr-21 20:50	1
PFDoA		307-55-1	ND	0.754	1.51	2.01		B1D0137	25-Apr-21	0.249 L	26-Apr-21 20:50	1
PFTrDA		72629-94-8	ND	0.754	1.51	2.01		B1D0137	25-Apr-21	0.249 L	26-Apr-21 20:50	1
11Cl-PF3OUdS		763051-92-9	ND	0.754	1.51	2.01		B1D0137	25-Apr-21	0.249 L	26-Apr-21 20:50	1
PFTeDA		376-06-7	ND	0.754	1.51	2.01		B1D0137	25-Apr-21	0.249 L	26-Apr-21 20:50	1
Labeled Standar	rds	Туре	% Recovery		Limits		Qualifiers	Batch	Extracted	Samp Size	Analyzed	Dilution
13C2-PFHxA		SURR	102		70 - 130			B1D0137	25-Apr-21	0.249 L	26-Apr-21 20:50	1
13C2-PFDA		SURR	97.8		70 - 130			B1D0137	25-Apr-21	0.249 L	26-Apr-21 20:50	
d5-EtFOSAA		SURR	88.6		70 - 130			B1D0137	25-Apr-21	0.249 L	26-Apr-21 20:50	
13C3-HFPO-DA		SURR	104		70 - 130			B1D0137	25-Apr-21	0.249 L	26-Apr-21 20:50	11

LOD - Limit of Detection LOQ - Limit of quantitation Results reported to the DL.

When reported, PFHxS, PFOA, PFOS, MeFOSAA and EtFOSAA include both linear and branched isomers. Only the linear isomer is reported for all other analytes.



Sample ID: WI	-AF-3FB18-042										EPA Metho	d 537.1
Project:	CH2M Hill 9000NVT8 Drinking Water		Matrix: Date Colle		Orinking Water 5-Apr-21 08:49	Lab S	oratory Data Sample: Received:	2104163-0 16-Apr-21		Column:	BEH C18	
Analyte		CAS Number	Conc. (ng/L)	DL	LOD	LOQ	Qualifiers	Batch	Extracted	Samp Size	Analyzed	Dilution
PFBS		375-73-5	ND	0.717	1.43	1.91		B1D0137	25-Арг-21	0.262 L	26-Apr-21 21:01	1
PFHxA		307-24-4	ND	0.717	1.43	1.91		B1D0137	25-Apr-21	0.262 L	26-Apr-21 21:01	1
HFPO-DA		13252-13-6	ND	0.717	1.43	1.91		B1D0137	25-Apr-21	0.262 L	26-Арт-21 21:01	1
PFHpA		375-85-9	ND	0.717	1.43	1.91		B1D0137	25-Apr-21	0.262 L	26-Apr-21 21:01	1
ADONA		919005-14-4	ND	0.717	1.43	1.91		B1D0137	25-Apr-21	0.262 L	26-Apr-21 21:01	1
PFHxS		355-46-4	ND	0.717	1.43	1.91		B1D0137	25-Apr-21	0.262 L	26-Apr-21 21:01	1
PFOA		335-67-1	ND	0.717	1.43	1.91		B1D0137	25-Apr-21	0.262 L	26-Apr-21 21:01	1
PFNA		375-95-1	ND	0.717	1.43	1.91		B1D0137	25-Apr-21	0.262 L	26-Apr-21 21:01	1
PFOS		1763-23-1	ND	0.717	1.43	1.91		B1D0137	25-Apr-21	0.262 L	26-Apr-21 21:01	1
9Cl-PF3ONS		756426-58-1	ND	0.717	1.43	1.91		B1D0137	25-Apr-21	0.262 L	26-Apr-21 21:01	1
PFDA		335-76-2	ND	0.717	1.43	1.91		B1D0137	25-Apr-21	0.262 L	26-Apr-21 21:01	1
MeFOSAA		2355-31-9	ND	0.717	1.43	1.91		B1D0137	25-Apr-21	0.262 L	26-Apr-21 21:01	1
EtFOSAA		2991-50-6	ND	0.717	1.43	1.91		B1D0137	25-Apr-21	0.262 L	26-Apr-21 21:01	1
PFUnA		2058-94-8	ND	0.717	1.43	1.91		B1D0137	25-Apr-21	0.262 L	26-Apr-21 21:01	1
PFDoA		307-55-1	ND	0.717	1.43	1.91		B1D0137	25-Apr-21	0.262 L	26-Apr-21 21:01	1
PFTrDA		72629-94-8	ND	0.717	1.43	1.91		B1D0137	25-Apr-21	0.262 L	26-Apr-21 21:01	1
11CI-PF3OUdS		763051-92-9	ND	0.717	1.43	1.91		B1D0137	25-Apr-21	0.262 L	26-Apr-21 21:01	1
PFTeDA		376-06-7	ND	0.717	1.43	1.91		B1D0137	25-Apr-21	0.262 L	26-Apr-21 21:01	1
Labeled Standards	s	Type	% Recovery		Limits		Qualifiers	Batch	Extracted	Samp Size	Analyzed	Dilution
13C2-PFHxA	THE RESERVE OF THE PERSON NAMED IN	SURR	95.8		70 - 130			B1D0137	25-Apr-21	0,262 L	26-Apr-21 21:01	1
13C2-PFDA		SURR	93.8		70 - 130			B1D0137	25-Apr-21	0.262 L	26-Apr-21 21:01	1
d5-EtFOSAA		SURR	91.1		70 - 130			B1D0137	25-Арг-21	0.262 L	26-Apr-21 21:01	1
13C3-HFPO-DA		SURR	102		70 - 130			B1D0137	25-Apr-21	0.262 L	26-Apr-21 21:01	1

LOD - Limit of Detection LOQ - Limit of quantitation Results reported to the DL.

When reported, PFHxS, PFOA, PFOS, MeFOSAA and EtFOSAA include both linear and branched isomers. Only the linear isomer is reported for all other analytes.

Work Order 2104163 Page 13 of 341



Sample ID: W	I-A06-RW05-042	21									EPA Metho	d 537.1
Client Data Name: Project: Location:	CH2M Hill 9000NVT8 Drinking Water		Matrix: Date Coll		Drinking Water 15-Apr-21 09:15	Lab	oratory Data Sample: e Received:	2104163-0 16-Apr-21		Column	BEH C18	
Analyte		CAS Number	Conc. (ng/L)	DL	LOD	LOQ	Qualifiers	Batch	Extracted	Samp Size	Analyzed	Dilution
PFBS	Descripted.	375-73-5	23.7	0.73	0 1.46	1.95		B1D0137	25-Apr-21	0.257 L	26-Apr-21 21:12	1
PFHxA		307-24-4	37.1	0.730	0 1.46	1.95		B1D0137	25-Apr-21	0.257 L	26-Apr-21 21:12	1
HFPO-DA		13252-13-6	ND	0.730	0 1.46	1.95		B1D0137	25-Apr-21	0.257 L	26-Apr-21 21:12	1
PFHpA		375-85-9	13.2	0.730	0 1.46	1.95		B1D0137	25-Apr-21	0.257 L	26-Apr-21 21:12	1
ADONA		919005-14-4	ND	0.73	0 1.46	1.95		B1D0137	25-Apr-21	0.257 L	26-Apr-21 21:12	1
PFHxS		355-46-4	181	0.730	0 1.46	1.95		B1D0137	25-Apr-21	0.257 L	26-Apr-21 21:12	1
PFOA		335-67-1	48.7	0.730	0 1.46	1.95		B1D0137	25-Apr-21	0.257 L	26-Apr-21 21:12	1
PFNA		375-95-1	0.875	0.730	0 1.46	1.95	J	B1D0137	25-Apr-21	0.257 L	26-Apr-21 21:12	1
PFOS		1763-23-1	64.2	0.730	0 1.46	1.95		B1D0137	25-Apr-21	0.257 L	26-Apr-21 21:12	1
9CI-PF3ONS		756426-58-1	ND	0.730	0 1.46	1.95		B1D0137	25-Apr-21	0.257 L	26-Apr-21 21:12	1
PFDA		335-76-2	ND	0.730	0 1.46	1.95		B1D0137	25-Apr-21	0.257 L	26-Apr-21 21:12	1
MeFOSAA		2355-31-9	ND	0.730	0 1.46	1.95		B1D0137	25-Apr-21	0.257 L	26-Apr-21 21:12	1
EtFOSAA		2991-50-6	ND	0.730	0 1.46	1.95		B1D0137	25-Apr-21	0.257 L	26-Apr-21 21:12	1
PFUnA		2058-94-8	ND	0.730	0 1.46	1.95		B1D0137	25-Apr-21	0.257 L	26-Арг-21 21:12	1
PFDoA		307-55-1	ND	0.730	0 1.46	1.95		B1D0137	25-Apr-21	0.257 L	26-Apr-21 21:12	1
PFTrDA		72629-94-8	ND	0.730	0 1.46	1.95		B1D0137	25-Apr-21	0.257 L	26-Apr-21 21:12	1
11Cl-PF3OUdS		763051-92-9	ND	0.730	0 1.46	1.95		B1D0137	25-Apr-21	0.257 L	26-Apr-21 21:12	1
PFTeDA		376-06-7	ND	0.730	0 1.46	1.95		B1D0137	25-Apr-21	0.257 L	26-Apr-21 21:12	11
Labeled Standard	ds	Туре	% Recovery		Limits		Qualifiers	Batch	Extracted	Samp Size	Analyzed	Dilution
13C2-PFHxA		SURR	99.3		70 - 130			B1D0137	25-Apr-21	0.257 L	26-Apr-21 21:12	
13C2-PFDA		SURR	94.1		70 - 130			B1D0137	25-Apr-21	0.257 L	26-Apr-21 21:12	
d5-EtFOSAA		SURR	96.1		70 - 130			B1D0137	25-Арг-21	0.257 L	26-Apr-21 21:12	
13C3-HFPO-DA		SURR	106		70 - 130			B1D0137	25-Apr-21	0.257 L	26-Apr-21 21:12	1

LOD - Limit of Detection LOQ - Limit of quantitation Results reported to the DL.

When reported, PFHxS, PFOA, PFOS, MeFOSAA and EtFOSAA include both linear and branched isomers. Only the linear isomer is reported for all other analytes.

nu stablat

Work Order 2104163 Page 14 of 341



Sample ID: V	WI-A06-FB05-0421										EPA Metho	d 537.1
Client Data Name: Project:	CH2M Hill 9000NVT8		Matrix: Date Colle		nking Water Apr-21 09:17	Lab S	oratory Data Sample: Received:	2104163-0 16-Apr-21		Column	BEH C18	
Location:	Drinking Water						0 11 5	D. (I	T ()	G 0;		7011
Analyte		CAS Number	Conc. (ng/L)	DL	LOD	LOQ	Qualifiers	Batch	Extracted	Samp Size	Analyzed	Dilution
PFBS		375-73-5	ND	0.745	1.49	1.99		B1D0137	25-Apr-21	0.252 L	26-Apr-21 21:23	1
PFHxA		307-24-4	ND	0.745	1.49	1.99		B1D0137	25-Apr-21	0.252 L	26-Apr-21 21:23	I
HFPO-DA		13252-13-6	ND	0.745	1.49	1.99		B1D0137	25-Apr-21	0.252 L	26-Apr-21 21:23	1
PFHpA		375-85-9	ND	0.745	1.49	1.99		B1D0137	25-Apr-21	0.252 L	26-Apr-21 21:23	I
ADONA		919005-14-4	ND	0.745	1.49	1.99		B1D0137	25-Apr-21	0.252 L	26-Apr-21 21:23	- 1
PFHxS		355-46-4	ND	0.745	1.49	1.99		B1D0137	25-Apr-21	0.252 L	26-Apr-21 21:23	1
PFOA		335-67-1	ND	0.745	1.49	1.99		B1D0137	25-Apr-21	0.252 L	26-Apr-21 21:23	1
PFNA		375-95-1	ND	0.745	1.49	1.99		B1D0137	25-Apr-21	0.252 L	26-Apr-21 21:23	1
PFOS		1763-23-1	ND	0.745	1.49	1.99		B1D0137	25-Apr-21	0.252 L	26-Apr-21 21:23	1
9CI-PF3ONS		756426-58-1	ND	0.745	1.49	1.99		B1D0137	25-Apr-21	0.252 L	26-Apr-21 21:23	1
PFDA		335-76-2	ND	0.745	1.49	1.99		B1D0137	25-Apr-21	0.252 L	26-Apr-21 21:23	1
MeFOSAA		2355-31-9	ND	0.745	1.49	1.99		B1D0137	25-Apr-21	0.252 L	26-Apr-21 21:23	1
EtFOSAA		2991-50-6	ND	0.745	1.49	1.99		B1D0137	25-Apr-21	0.252 L	26-Apr-21 21:23	1
PFUnA		2058-94-8	ND	0.745	1.49	1.99		B1D0137	25-Apr-21	0.252 L	26-Apr-21 21:23	1
PFDoA		307-55-1	ND	0.745	1.49	1.99		B1D0137	25-Apr-21	0.252 L	26-Apr-21 21:23	1
PFT _T DA		72629-94-8	ND	0.745	1.49	1.99		B1D0137	25-Apr-21	0.252 L	26-Apr-21 21:23	1
11Cl-PF3OUdS		763051-92-9	ND	0.745	1.49	1.99		B1D0137	25-Apr-21	0.252 L	26-Apr-21 21:23	1
PFTeDA		376-06-7	ND	0.745	1.49	1.99		B1D0137	25-Apr-21	0.252 L	26-Apr-21 21:23	1
Labeled Standa	rds	Туре	% Recovery		Limits		Qualiflers	Batch	Extracted	Samp Size	Analyzed	Dilution
13C2-PFHxA		SURR	98.9		70 - 130			B1D0137	25-Apr-21	0.252 L	26-Apr-21 21:23	1
13C2-PFDA		SURR	97.4		70 - 130			B1D0137	25-Apr-21	0.252 L	26-Apr-21 21:23	1
d5-EtFOSAA		SURR	82.8		70 - 130			B1D0137	25-Apr-21	0.252 L	26-Apr-21 21:23	1
13C3-HFPO-DA		SURR	103		70 - 130			B1D0137	25-Apr-21	0.252 L	26-Apr-21 21:23	

LOD - Limit of Detection LOQ - Limit of quantitation Results reported to the DL.

When reported, PFHxS, PFOA, PFOS, MeFOSAA and EtFOSAA include both linear and branched isomers. Only the linear isomer is reported for all other analytes.

m s/26/21

Work Order 2104163 Page 16 of 341



Sample ID: W	/I-A06-RW24-042	21									EPA Metho	d 537.1
Client Data Name: Project: Location:	CH2M Hill 9000NVT8 Drinking Water		Matrix: Date Coll		nking Water Apr-21 09:50	Lab S	oratory Data Sample: Received:	2104163-0 16-Apr-21		Column	BEH C18	
Analyte		CAS Number	Conc. (ng/L)	DL	LOD	LOQ	Qualifiers	Batch	Extracted	Samp Size	Analyzed	Dilution
PFBS	The state of	375-73-5	29.0	0.724	1.45	1.93		B1D0137	25-Apr-21	0.259 L	26-Apr-21 21:34	1
PFHxA		307-24-4	53.0	0.724	1.45	1.93		B1D0137	25-Apr-21	0.259 L	26-Apr-21 21:34	1
HFPO-DA		13252-13-6	ND	0.724	1.45	1.93		B1D0137	25-Apr-21	0.259 L	26-Apr-21 21:34	1
PFHpA		375-85-9	8.69	0.724	1.45	1.93		B1D0137	25-Apr-21	0.259 L	26-Apr-21 21:34	1
ADONA		919005-14-4	ND	0.724	1.45	1.93		B1D0137	25-Apr-21	0.259 L	26-Apr-21 21:34	1
PFHxS		355-46-4	418	36.2	72.4	96.5	D	B1D0137	25-Apr-21	0.259 L	28-Apr-21 15:17	50
PFOA		335-67-1	57.2	0.724	1.45	1.93		B1D0137	25-Apr-21	0.259 L	26-Apr-21 21:34	1
PFNA		375-95-1	ND	0.724	1.45	1.93		B1D0137	25-Apr-21	0.259 L	26-Apr-21 21:34	. 1
PFOS		1763-23-1	245	0.724	1.45	1.93		B1D0137	25-Apr-21	0.259 L	26-Apr-21 21:34	1
9CI-PF3ONS		756426-58-1	ND	0.724	1.45	1.93		B1D0137	25-Apr-21	0.259 L	26-Apr-21 21:34	1
PFDA		335-76-2	ND	0.724	1.45	1.93		B1D0137	25-Apr-21	0.259 L	26-Apr-21 21:34	1
MeFOSAA		2355-31-9	ND	0.724	1.45	1.93		B1D0137	25-Apr-21	0.259 L	26-Apr-21 21:34	. 1
EtFOSAA		2991-50-6	ND	0.724	1.45	1.93		B1D0137	25-Apr-21	0.259 L	26-Apr-21 21:34	1
PFUnA		2058-94-8	ND	0.724	1.45	1.93		B1D0137	25-Apr-21	0.259 L	26-Apr-21 21:34	1
PFDoA		307-55-1	ND	0.724	1.45	1.93		B1D0137	25-Apr-21	0.259 L	26-Apr-21 21:34	1
PFTrDA		72629-94-8	ND	0.724	1.45	1.93		B1D0137	25-Apr-21	0.259 L	26-Apr-21 21:34	. 1
11Cl-PF3OUdS		763051-92-9	ND	0.724	1.45	1.93		B1D0137	25-Apr-21	0.259 L	26-Apr-21 21:34	1
PFTeDA		376-06-7	ND	0.724	1.45	1.93		B1D0137	25-Apr-21	0.259 L	26-Apr-21 21:34	1
Labeled Standar	ds	Туре	% Recovery		Limits		Qualifiers	Batch	Extracted	Samp Size	Analyzed	Dilution
13C2-PFHxA	TOTAL STORE	SURR	103		70 - 130			B1D0137	25-Apr-21	0.259 L	26-Apr-21 21:34	. 1
13C2-PFDA		SURR	99.6		70 - 130			B1D0137	25-Apr-21	0.259 L	26-Apr-21 21:34	
d5-EtFOSAA		SURR	83.1		70 - 130			B1D0137	25-Apr-21	0.259 L	26-Арг-21 21:34	
13C3-HFPO-DA		SURR	106		70 - 130			B1D0137	25-Apr-21	0.259 L	26-Apr-21 21:34	1

LOD - Limit of Detection LOQ - Limit of quantitation Results reported to the DL.

When reported, PFHxS, PFOA, PFOS, MeFOSAA and EtFOSAA include both linear and branched isomers. Only the linear isomer is reported for all other analytes.

Work Order 2104163 Page 17 of 341



Sample ID: WI	-A06-FB24-0421										EPA Metho	d 537.1
Project:	CH2M Hill 9000NVT8 Drinking Water		Matrix: Date Colle		Orinking Water 15-Apr-21 09:52	Lab :	oratory Data Sample: Received:	2104163-1 16-Apr-21		Column	BEH C18	
Analyte	Dilliking water	CAS Number	Conc. (ng/L)	DL	LOD	LOQ	Qualifiers	Batch	Extracted	Samp Size	Analyzed	Dilution
PFBS		375-73-5	ND	0.740	1.48	1.97		B1D0137	25-Apr-21	0.253 L	26-Apr-21 21:45	1
PFHxA		307-24-4	ND	0.740	1.48	1.97		B1D0137	25-Apr-21	0.253 L	26-Apr-21 21:45	1
HFPO-DA		13252-13-6	ND	0.740		1.97		B1D0137	25-Apr-21	0.253 L	26-Apr-21 21:45	1
PFHpA		375-85-9	ND	0.740	1.48	1.97		B1D0137	25-Apr-21	0.253 L	26-Apr-21 21:45	1
ADONA		919005-14-4	ND	0.740	1.48	1.97		B1D0137	25-Apr-21	0.253 L	26-Apr-21 21:45	1
PFHxS		355-46-4	ND	0.740	1.48	1.97		B1D0137	25-Apr-21	0.253 L	26-Apr-21 21:45	1
PFOA		335-67-1	ND	0.740	1.48	1.97		B1D0137	25-Apr-21	0.253 L	26-Apr-21 21:45	1
PFNA		375-95-1	ND	0.740	1.48	1.97		B1D0137	25-Apr-21	0.253 L	26-Apr-21 21:45	1
PFOS		1763-23-1	ND	0.740	1.48	1.97		B1D0137	25-Apr-21	0.253 L	26-Apr-21 21:45	1
9CI-PF3ONS		756426-58-1	ND	0.740	1.48	1.97		B1D0137	25-Арг-21	0.253 L	26-Apr-21 21:45	1
PFDA		335-76-2	ND	0.740	1.48	1.97		B1D0137	25-Apr-21	0.253 L	26-Арт-21 21:45	- 1
MeFOSAA		2355-31-9	ND	0.740	1.48	1.97		B1D0137	25-Apr-21	0.253 L	26-Apr-21 21:45	1
EtFOSAA		2991-50-6	ND	0.740	1.48	1.97		B1D0137	25-Apr-21	0.253 L	26-Apr-21 21:45	1
PFUnA		2058-94-8	ND	0.740	1.48	1.97		B1D0137	25-Apr-21	0.253 L	26-Apr-21 21:45	1
PFDoA		307-55-1	ND	0.740	1.48	1.97		B1D0137	25-Apr-21	0.253 L	26-Apr-21 21:45	- 1
PFTrDA		72629-94-8	ND	0.740	1.48	1.97		B1D0137	25-Apr-21	0.253 L	26-Apr-21 21:45	1
11CI-PF3OUdS		763051-92-9	ND	0.740	1.48	1.97		B1D0137	25-Apr-21	0.253 L	26-Apr-21 21:45	- 1
PFTeDA		376-06-7	ND	0.740	1.48	1.97		B1D0137	25-Apr-21	0.253 L	26-Apr-21 21:45	1
Labeled Standards	s	Туре	% Recovery		Limits		Qualifiers	Batch	Extracted	Samp Size	Analyzed	Dilution
13C2-PFHxA		SURR	99.9		70 - 130			B1D0137	25-Apr-21	0.253 L	26-Apr-21 21:45	
13C2-PFDA		SURR	94.3		70 - 130			B1D0137	25-Apr-21	0.253 L	26-Apr-21 21:45	
d5-EtFOSAA		SURR	94.5		70 - 130			B1D0137	25-Apr-21	0.253 L	26-Apr-21 21:45	
13C3-HFPO-DA		SURR	107		70 - 130			B1D0137	25-Apr-21	0.253 L	26-Apr-21 21:45	1

LOD - Limit of Detection LOQ - Limit of quantitation Results reported to the DL.

When reported, PFHxS, PFOA, PFOS, MeFOSAA and EtFOSAA include both linear and branched isomers. Only the linear isomer is reported for all other analytes.

M S/26/21

Work Order 2104163 Page 18 of 341



Sample ID: \	WI-A06-RW20-042	21									EPA Metho	d 537.1
Client Data						- 1	oratory Data					
Name:	CH2M Hill		Matrix:		king Water		Sample:	2104163-1		Column	BEH C18	
Project:	9000NVT8		Date Coll	ected: 15-A	pr-21 09:32	Date	Received:	16-Apr-21	09:58			
Location:	Drinking Water											
Analyte		CAS Number	Conc. (ng/L)	DL	LOD	LOQ	Qualifiers	Batch	Extracted	Samp Size	Analyzed	Dilution
PFBS		375-73-5	23.7	0.737	1.48	1.97		B1D0137	25-Apr-21	0.254 L	26-Apr-21 21:56	1
PFHxA		307-24-4	22.0	0.737	1.48	1.97		B1D0137	25-Apr-21	0.254 L	26-Apr-21 21:56	1
HFPO-DA		13252-13-6	ND	0.737	1.48	1.97	-	B1D0137	25-Apr-21	0.254 L	26-Apr-21 21:56	1
PFHpA		375-85-9	3.93	0.737	1.48	1.97		B1D0137	25-Apr-21	0.254 L	26-Apr-21 21:56	1
ADONA		919005-14-4	ND	0.737	1.48	1.97		B1D0137	25-Apr-21	0.254 L	26-Apr-21 21:56	1
PFHxS		355-46-4	166	0.737	1.48	1.97		B1D0137	25-Apr-21	0.254 L	26-Apr-21 21:56	1
PFOA		335-67-1	50.1	0.737	1.48	1.97		B1D0137	25-Apr-21	0.254 L	26-Apr-21 21:56	1
PFNA		375-95-1	ND	0.737	1.48	1.97		B1D0137	25-Apr-21	0.254 L	26-Apr-21 21:56	1
PFOS		1763-23-1	32.5	0.737	1.48	1.97		B1D0137	25-Apr-21	0.254 L	26-Apr-21 21:56	1
9CI-PF3ONS		756426-58-1	ND	0.737	1.48	1.97		B1D0137	25-Apr-21	0.254 L	26-Apr-21 21:56	1
PFDA		335-76-2	ND	0.737	1.48	1.97		B1D0137	25-Apr-21	0.254 L	26-Арг-21 21:56	1
MeFOSAA		2355-31-9	ND	0.737	1.48	1.97		B1D0137	25-Apr-21	0.254 L	26-Apr-21 21:56	1
EtFOSAA		2991-50-6	ND	0.737	1.48	1.97		B1D0137	25-Apr-21	0.254 L	26-Apr-21 21:56	1
PFUnA		2058-94-8	ND	0.737	1.48	1.97		B1D0137	25-Apr-21	0.254 L	26-Apr-21 21:56	1
PFDoA		307-55-1	ND	0.737	1.48	1.97		B1D0137	25-Apr-21	0.254 L	26-Apr-21 21:56	1
PFT _T DA		72629-94-8	ND	0.737	1.48	1.97		B1D0137	25-Apr-21	0.254 L	26-Арг-21 21:56	1
11CI-PF3OUdS		763051-92-9	ND	0.737	1.48	1.97		B1D0137	25-Apr-21	0.254 L	26-Apr-21 21:56	1
PFTeDA		376-06-7	ND	0.737	1.48	1.97		B1D0137	25-Apr-21	0.254 L	26-Apr-21 21:56	1
Labeled Standa	ards	Туре	% Recovery		Limits		Qualifiers	Batch	Extracted	Samp Size	Analyzed	Dilution
13C2-PFHxA	AND THE RESERVE	SURR	97.1		70 - 130			B1D0137	25-Apr-21	0.254 L	26-Apr-21 21:56	1
13C2-PFDA		SURR	89.6		70 - 130			B1D0137	25-Арг-21	0.254 L	26-Apr-21 21:56	1
d5-EtFOSAA		SURR	82.1		70 - 130			B1D0137	25-Apr-21	0.254 L	26-Apr-21 21:56	1
13C3-HFPO-DA	4	SURR	101		70 - 130			B1D0137	25-Apr-21	0.254 L	26-Apr-21 21:56	I

LOD - Limit of Detection LOQ - Limit of quantitation Results reported to the DL.

When reported, PFHxS, PFOA, PFOS, MeFOSAA and EtFOSAA include both linear and branched isomers. Only the linear isomer is reported for all other analytes.



Sample ID: W	'I-A06-FB20-0421	l									EPA Metho	d 537.1
Client Data Name: Project: Location:	CH2M Hill 9000NVT8 Drinking Water		Matrix: Date Coll	ected:	Drinking Water 15-Apr-21 09:34	La	boratory Data b Sample: ate Received:	2104163-1 16-Apr-21		Column	BEH C18	
Analyte		CAS Number	Conc. (ng/L)	DI	LOD	LOQ	Qualifiers	Batch	Extracted	Samp Size	Analyzed	Dilution
PFBS	7-03-1-1-1	375-73-5	ND	0.74	2 1.48	1.98		B1D0137	25-Apr-21	0.253 L	26-Арг-21 22:07	1
PFHxA		307-24-4	ND	0.74	1.48	1.98		B1D0137	25-Apr-21	0.253 L	26-Apr-21 22:07	1
HFPO-DA		13252-13-6	ND	0.74	1.48	1.98		B1D0137	25-Арг-21	0.253 L	26-Apr-21 22:07	1
PFHpA		375-85-9	ND	0.74	1.48	1.98		B1D0137	25-Apr-21	0.253 L	26-Apr-21 22:07	I
ADONA		919005-14-4	ND	0.74	1.48	1.98		B1D0137	25-Apr-21	0.253 L	26-Apr-21 22:07	1
PFHxS		355-46-4	ND	0.74	1.48	1.98		B1D0137	25-Apr-21	0.253 L	26-Арг-21 22:07	1
PFOA		335-67-1	ND	0.74	1.48	1.98		B1D0137	25-Apr-21	0.253 L	26-Apr-21 22:07	1
PFNA		375-95-1	ND	0.74		1.98		B1D0137	25-Apr-21	0.253 L	26-Apr-21 22:07	1
PFOS		1763-23-1	ND	0.74	2 1.48	1.98		B1D0137	25-Apr-21	0.253 L	26-Apr-21 22:07	1
9CI-PF3ONS		756426-58-1	ND	0.74	1.48	1.98		B1D0137	25-Apr-21	0.253 L	26-Apr-21 22:07	1
PFDA		335-76-2	ND	0.74		1.98		B1D0137	25-Apr-21	0.253 L	26-Apr-21 22:07	- 1
MeFOSAA		2355-31-9	ND	0.74	1.48	1.98		B1D0137	25-Apr-21	0.253 L	26-Арг-21 22:07	1
EtFOSAA		2991-50-6	ND	0.74		1.98		B1D0137	25-Apr-21	0.253 L	26-Apr-21 22:07	1
PFUnA		2058-94-8	ND	0.74	1.48	1.98		B1D0137	25-Apr-21	0.253 L	26-Арг-21 22:07	1
PFDoA		307-55-1	ND	0.74	1.48	1.98		B1D0137	25-Apr-21	0.253 L	26-Apr-21 22:07	1
PFTrDA		72629-94-8	ND	0.74	1.48	1.98		B1D0137	25-Apr-21	0.253 L	26-Арг-21 22:07	1
11CI-PF3OUdS		763051-92-9	ND	0.74	1.48	1.98		B1D0137	25-Apr-21	0.253 L	26-Apr-21 22:07	1
PFTeDA		376-06-7	ND	0.74		1.98		B1D0137	25-Apr-21	0.253 L	26-Apr-21 22:07	I
Labeled Standar	ds	Type	% Recovery		Limits		Qualifiers	Batch	Extracted	Samp Size	Analyzed	Dilution
13C2-PFHxA		SURR	101		70 - 130			B1D0137	25-Apr-21	0.253 L	26-Apr-21 22:07	- 1
13C2-PFDA		SURR	97.9		70 - 130			B1D0137	25-Apr-21	0.253 L	26-Apr-21 22:07	1
d5-EtFOSAA		SURR	87.9		70 - 130			B1D0137	25-Арг-21	0.253 L	26-Apr-21 22:07	1
13C3-HFPO-DA		SURR	106		70 - 130			B1D0137	25-Apr-21	0.253 L	26-Apr-21 22:07	1

LOD - Limit of Detection LOQ - Limit of quantitation Results reported to the DL.

When reported, PFHxS, PFOA, PFOS, MeFOSAA and EtFOSAA include both linear and branched isomers. Only the linear isomer is reported for all other analytes.

nu 5/26/21

Work Order 2104163 Page 20 of 341



Sample ID: W	/I-AF-1RW25-042	21									EPA Metho	d 537.1
Client Data Name: Project: Location:	CH2M Hill 9000NVT8 Drinking Water		Matrix: Date Coll		king Water pr-21 11:43	Lab S	oratory Data Sample: Received:	2104163-1 16-Apr-21		Column	BEH C18	
Analyte		CAS Number	Conc. (ng/L)	DL	LOD	LOQ	Qualifiers	Batch	Extracted	Samp Size	Analyzed	Dilution
PFBS	A STATE SHAPE	375-73-5	0.839	0.734	1.47	1.96	J	B1D0137	25-Apr-21	0.255 L	26-Apr-21 22:18	- 1
PFHxA		307-24-4	ND	0.734	1.47	1.96		B1D0137	25-Арг-21	0.255 L	26-Apr-21 22:18	1
HFPO-DA		13252-13-6	ND	0.734	1.47	1.96		B1D0137	25-Арг-21	0.255 L	26-Apr-21 22:18	1
PFHpA		375-85-9	ND	0.734	1.47	1.96		B1D0137	25-Apr-21	0.255 L	26-Apr-21 22:18	1
ADONA		919005-14-4	ND	0.734	1.47	1.96		B1D0137	25-Apr-21	0.255 L	26-Apr-21 22:18	1
PFHxS		355-46-4	ND	0.734	1.47	1.96		B1D0137	25-Apr-21	0.255 L	26-Арг-21 22:18	1
PFOA		335-67-1	ND	0.734	1.47	1.96		B1D0137	25-Apr-21	0.255 L	26-Apr-21 22:18	1
PFNA		375-95-1	ND	0.734	1.47	1.96		B1D0137	25-Apr-21	0.255 L	26-Apr-21 22:18	1
PFOS		1763-23-1	ND	0.734	1.47	1.96		B1D0137	25-Apr-21	0.255 L	26-Apr-21 22:18	1
9CI-PF3ONS		756426-58-1	ND	0.734	1.47	1.96		B1D0137	25-Apr-21	0.255 L	26-Apr-21 22:18	1
PFDA		335-76-2	ND	0.734	1.47	1.96		B1D0137	25-Apr-21	0.255 L	26-Арг-21 22:18	1
MeFOSAA		2355-31-9	ND	0.734	1.47	1.96		B1D0137	25-Apr-21	0.255 L	26-Apr-21 22:18	1
EtFOSAA		2991-50-6	ND	0.734	1.47	1.96		B1D0137	25-Apr-21	0.255 L	26-Apr-21 22:18	1
PFUnA		2058-94-8	ND	0.734	1.47	1.96		B1D0137	25-Apr-21	0.255 L	26-Apr-21 22:18	1
PFDoA		307-55-1	ND	0.734	1.47	1.96		B1D0137	25-Apr-21	0.255 L	26-Apr-21 22:18	1
PFTrDA		72629-94-8	ND	0.734	1.47	1.96		B1D0137	25-Apr-21	0.255 L	26-Apr-21 22:18	1
11CI-PF3OUdS	***********	763051-92-9	ND	0.734	1.47	1.96		B1D0137	25-Apr-21	0.255 L	26-Apr-21 22:18	1
PFTeDA		376-06-7	ND	0.734	1.47	1.96		B1D0137	25-Apr-21	0.255 L	26-Apr-21 22:18	1
Labeled Standar	ds	Type	% Recovery		Limits		Qualifiers	Batch	Extracted	Samp Size	Analyzed	Dilution
13C2-PFHxA		SURR	99.8		70 - 130			BID0137	25-Apr-21	0.255 L	26-Apr-21 22:18	1
13C2-PFDA		SURR	89.8		70 - 130			B1D0137	25-Apr-21	0.255 L	26-Apr-21 22:18	
d5-EtFOSAA		SURR	74.9		70 - 130			B1D0137	25-Apr-21	0.255 L	26-Apr-21 22:18	
13C3-HFPO-DA		SURR	102		70 - 130			B1D0137	25-Apr-21	0.255 L	26-Apr-21 22:18	1

LOD - Limit of Detection LOQ - Limit of quantitation Results reported to the DL.

When reported, PFHxS, PFOA, PFOS, MeFOSAA and EtFOSAA include both linear and branched isomers. Only the linear isomer is reported for all other analytes.

nu 5/26/21

Work Order 2104163 Page 21 of 341



Sample ID: WI	-AF-1FB25-0421										EPA Metho	d 537.1
Client Data Name: Project: Location:	CH2M Hill 9000NVT8 Drinking Water		Matrix: Date Coll		aking Water Apr-21 11:45	Lab S	oratory Data Sample: Received:	2104163-1 16-Apr-21		Column	BEH C18	
Analyte		CAS Number	Conc. (ng/L)	DL	LOD	LOQ	Qualifiers	Batch	Extracted	Samp Size	Analyzed	Dilution
PFBS		375-73-5	ND	0.733	1.46	1.96		B1D0137	25-Apr-21	0.256 L	26-Apr-21 22:29	1
PFHxA		307-24-4	ND	0.733	1.46	1.96		B1D0137	25-Apr-21	0.256 L	26-Apr-21 22:29	1
HFPO-DA		13252-13-6	ND	0.733	1.46	1.96		B1D0137	25-Арг-21	0.256 L	26-Apr-21 22:29	1
PFHpA		375-85-9	ND	0.733	1.46	1.96		B1D0137	25-Apr-21	0.256 L	26-Apr-21 22:29	1
ADONA		919005-14-4	ND	0.733	1.46	1.96		B1D0137	25-Арг-21	0.256 L	26-Apr-21 22:29	1
PFHxS		355-46-4	ND	0.733	1.46	1.96		B1D0137	25-Apr-21	0.256 L	26-Apr-21 22:29	1
PFOA		335-67-1	ND	0.733	1.46	1.96		B1D0137	25-Apr-21	0.256 L	26-Apr-21 22:29	1
PFNA		375-95-1	ND	0.733	1.46	1.96		B1D0137	25-Apr-21	0.256 L	26-Apr-21 22:29	1
PFOS		1763-23-1	ND	0.733	1.46	1.96		B1D0137	25-Apr-21	0.256 L	26-Apr-21 22:29	1
9CI-PF3ONS		756426-58-1	ND	0.733	1.46	1.96		B1D0137	25-Apr-21	0.256 L	26-Apr-21 22:29	1
PFDA		335-76-2	ND	0.733	1.46	1.96		B1D0137	25-Apr-21	0.256 L	26-Apr-21 22:29	1
MeFOSAA		2355-31-9	ND	0.733	1.46	1.96		B1D0137	25-Apr-21	0.256 L	26-Apr-21 22:29	1
EtFOSAA		2991-50-6	ND	0.733	1.46	1.96		B1D0137	25-Apr-21	0.256 L	26-Apr-21 22:29	1
PFUnA		2058-94-8	ND	0.733	1.46	1.96		B1D0137	25-Apr-21	0.256 L	26-Apr-21 22:29	1
PFDoA		307-55-1	ND	0.733	1.46	1.96		B1D0137	25-Apr-21	0.256 L	26-Apr-21 22:29	1
PFTrDA		72629-94-8	ND	0.733	1.46	1.96		B1D0137	25-Apr-21	0.256 L	26-Apr-21 22:29	1
11Cl-PF3OUdS		763051-92-9	ND	0.733	1.46	1.96		BID0137	25-Apr-21	0.256 L	26-Apr-21 22:29	1
PFTeDA		376-06-7	ND	0.733	1.46	1.96		B1D0137	25-Apr-21	0.256 L	26-Apr-21 22:29	11
Labeled Standard	s	Туре	% Recovery		Limits		Qualifiers	Batch	Extracted	Samp Size	Analyzed	Dilution
13C2-PFHxA		SURR	101		70 - 130			B1D0137	25-Apr-21	0.256 L	26-Apr-21 22:29	
13C2-PFDA		SURR	97.5		70 - 130			B1D0137	25-Apr-21	0.256 L	26-Apr-21 22:29	
d5-EtFOSAA		SURR	89.9		70 - 130			B1D0137	25-Apr-21	0.256 L	26-Арг-21 22:29	
13C3-HFPO-DA		SURR	103		70 - 130			B1D0137	25-Apr-21	0.256 L	26-Apr-21 22:29	1

LOD - Limit of Detection LOQ - Limit of quantitation Results reported to the DL.

When reported, PFHxS, PFOA, PFOS, MeFOSAA and EtFOSAA include both linear and branched isomers. Only the linear isomer is reported for all other analytes.

NW 5/24/21

Work Order 2104163 Page 22 of 341



Sample ID: WI	I-A06-RW14-042	:1									EPA Metho	d 537.1
Client Data						- 1	oratory Data	2104162				
Name:	CH2M Hill		Matrix:		cing Water		Sample:	2104163-1		Column	BEH C18	
Project:	9000NVT8		Date Colle	ected: 15-A	pr-21 12:07	Date	Received:	16-Apr-21	09:58			
Location:	Drinking Water											
Analyte		CAS Number	Conc. (ng/L)	DL	LOD	LOQ	Qualifiers	Batch	Extracted	Samp Size	Analyzed	Dilution
PFBS	1 - 1 - 1 - Y	375-73-5	62.5	0.732	1.46	1.95		B1D0137	25-Apr-21	0.256 L	26-Apr-21 22:40	_ 1
PFHxA		307-24-4	68.8	0.732	1.46	1.95		B1D0137	25-Арг-21	0.256 L	26-Apr-21 22:40	1
HFPO-DA		13252-13-6	ND	0.732	1.46	1.95		B1D0137	25-Apr-21	0.256 L	26-Apr-21 22:40	_ 1
PFHpA		375-85-9	17.9	0.732	1.46	1.95		B1D0137	25-Apr-21	0.256 L	26-Арг-21 22:40	1
ADONA		919005-14-4	ND	0.732	1.46	1.95		B1D0137	25-Apr-21	0.256 L	26-Apr-21 22:40	1
PFHxS		355-46-4	275	0.732	1.46	1.95		B1D0137	25-Apr-21	0.256 L	26-Apr-21 22:40	
PFOA		335-67-1	27.0	0.732	1.46	1.95		B1D0137	25-Apr-21	0.256 L	26-Apr-21 22:40	- 1
PFNA		375-95-1	ND	0.732	1.46	1.95		B1D0137	25-Apr-21	0.256 L	26-Apr-21 22:40	1
PFOS		1763-23-1	16.6	0.732	1.46	1.95		B1D0137	25-Apr-21	0.256 L	26-Apr-21 22:40	1
9CI-PF3ONS		756426-58-1	ND	0.732	1.46	1.95		B1D0137	25-Apr-21	0.256 L	26-Apr-21 22:40	1
PFDA		335-76-2	ND	0.732	1.46	1.95		B1D0137	25-Apr-21	0.256 L	26-Apr-21 22:40	1
MeFOSAA		2355-31-9	ND	0.732	1.46	1.95		B1D0137	25-Apr-21	0.256 L	26-Apr-21 22:40	1
EtFOSAA		2991-50-6	ND	0.732	1.46	1.95		B1D0137	25-Apr-21	0.256 L	26-Apr-21 22:40	1
PFUnA		2058-94-8	ND	0.732	1.46	1.95		B1D0137	25-Apr-21	0.256 L	26-Apr-21 22:40	1
PFDoA		307-55-1	ND	0.732	1.46	1.95		B1D0137	25-Apr-21	0.256 L	26-Apr-21 22:40	1
PFTrDA		72629-94-8	ND	0.732	1.46	1.95		B1D0137	25-Apr-21	0.256 L	26-Apr-21 22:40	1
11Cl-PF3OUdS		763051-92-9	ND	0.732	1.46	1.95		B1D0137	25-Арг-21	0.256 L	26-Apr-21 22:40	_ 1
PFTeDA		376-06-7	ND	0.732	1.46	1.95		B1D0137	25-Apr-21	0.256 L	26-Apr-21 22:40	
Labeled Standard	ls	Type	% Recovery		Limits		Qualifiers	Batch	Extracted	Samp Size	Analyzed	Dilution
13C2-PFHxA		SURR	101		70 - 130			B1D0137	25-Apr-21	0.256 L	26-Apr-21 22:40	_ 1
13C2-PFDA		SURR	94.8		70 - 130			B1D0137	25-Apr-21	0.256 L	26-Apr-21 22:40	
d5-EtFOSAA		SURR	86.5		70 - 130			B1D0137	25-Apr-21	0.256 L	26-Apr-21 22:40	
13C3-HFPO-DA		SURR	102		70 - 130			B1D0137	25-Apr-21	0.256 L	26-Apr-21 22:40	1

LOD - Limit of Detection LOQ - Limit of quantitation Results reported to the DL.

When reported, PFHxS, PFOA, PFOS, MeFOSAA and EtFOSAA include both linear and branched isomers. Only the linear isomer is reported for all other analytes.

NU 5/26/21

Work Order 2104163 Page 23 of 341



Sample ID: W	I-A06-FB14-0421										EPA Metho	d 537.1
Client Data Name: Project: Location:	CH2M Hill 9000NVT8 Drinking Water		Matrix: Date Colle		aking Water Apr-21 12:09	Lab :	oratory Data Sample: Received:	2104163-1 16-Apr-21	-	Column	BEH C18	
Analyte	Diffixing water	CAS Number	Conc. (ng/L)	DL	LOD	LOQ	Qualifiers	Batch	Extracted	Samp Size	Analyzed	Dilution
PFBS		375-73-5	ND	0.727	1.45	1.94		B1D0137	25-Apr-21	0.258 L	26-Apr-21 22:51	1
PFHxA		307-24-4	ND	0.727	1.45	1.94		B1D0137	25-Apr-21	0.258 L	26-Apr-21 22:51	1
HFPO-DA		13252-13-6	ND	0.727	1.45	1.94		B1D0137	25-Apr-21	0.258 L	26-Apr-21 22:51	1
PFHpA		375-85-9	ND	0.727	1.45	1.94		B1D0137	25-Apr-21	0.258 L	26-Apr-21 22:51	1
ADONA		919005-14-4	ND	0.727	1.45	1.94		B1D0137	25-Apr-21	0.258 L	26-Apr-21 22:51	1
PFHxS		355-46-4	ND	0.727	1.45	1.94		B1D0137	25-Apr-21	0.258 L	26-Apr-21 22:51	1
PFOA		335-67-1	ND	0.727	1.45	1.94		B1D0137	25-Apr-21	0.258 L	26-Apr-21 22:51	1
PFNA		375-95-1	ND	0.727	1.45	1.94		B1D0137	25-Apr-21	0.258 L	26-Apr-21 22:51	1
PFOS		1763-23-1	ND	0.727	1.45	1.94		B1D0137	25-Apr-21	0.258 L	26-Apr-21 22:51	1
9CI-PF3ONS		756426-58-1	ND	0.727	1.45	1.94		B1D0137	25-Apr-21	0.258 L	26-Apr-21 22:51	1
PFDA		335-76-2	ND	0.727	1.45	1.94		B1D0137	25-Арг-21	0.258 L	26-Apr-21 22:51	1
MeFOSAA		2355-31-9	ND	0.727	1.45	1.94		B1D0137	25-Apr-21	0.258 L	26-Арг-21 22:51	1
EtFOSAA		2991-50-6	ND	0.727	1.45	1.94		B1D0137	25-Apr-21	0.258 L	26-Apr-21 22:51	1
PFUnA		2058-94-8	ND	0.727	1.45	1.94		B1D0137	25-Apr-21	0.258 L	26-Apr-21 22:51	1
PFDoA		307-55-1	ND	0.727	1.45	1.94		B1D0137	25-Apr-21	0.258 L	26-Apr-21 22:51	1
PFT _T DA		72629-94-8	ND	0.727	1.45	1.94		B1D0137	25-Apr-21	0.258 L	26-Apr-21 22:51	1
11CI-PF3OUdS		763051-92-9	ND	0.727	1.45	1.94		B1D0137	25-Apr-21	0.258 L	26-Apr-21 22:51	1
PFTeDA		376-06-7	ND	0.727	1.45	1.94		B1D0137	25-Apr-21	0.258 L	26-Apr-21 22:51	1
Labeled Standard	is	Туре	% Recovery		Limits		Qualifiers	Batch	Extracted	Samp Size	Analyzed	Dilution
13C2-PFHxA	THE STATE OF THE S	SURR	99.4		70 - 130			B1D0137	25-Apr-21	0.258 L	26-Apr-21 22:51	1
13C2-PFDA		SURR	93.2		70 - 130			B1D0137	25-Apr-21	0.258 L	26-Apr-21 22:51	T)
d5-EtFOSAA		SURR	93.8		70 - 130			B1D0137	25-Арг-21	0.258 L	26-Apr-21 22:51	1
13C3-HFPO-DA		SURR	104		70 - 130			B1D0137	25-Apr-21	0.258 L	26-Apr-21 22:51	1

LOD - Limit of Detection LOQ - Limit of quantitation Results reported to the DL.

When reported, PFHxS, PFOA, PFOS, MeFOSAA and EtFOSAA include both linear and branched isomers. Only the linear isomer is reported for all other analytes.

NU 5/28/21

Work Order 2104163 Page 24 of 341



DATA VALIDATION SUMMARY REPORT NAS WHIDBEY ISLAND, WASHINGTON

Client: CH2M HILL, Inc., Corvallis, Oregon

SDG: 2104164

Laboratory: Vista Analytical Laboratory, El Dorado Hills, California

Site: NAS Whidbey Island, Residential Wells, CTO-4384, Washington

Date: May 26, 2021

		PFAS	
EDS ID	Client Sample ID	Laboratory Sample ID	Matrix
1	WI-AF-1RW33-0421	2104164-01	Water
2	WI-AF-1FB33-0421	2104164-02	Water
3	WI-AF-1RW28-0421	2104164-03	Water
3MS	WI-AF-1RW28-0421MS	2104164-03MS	Water
3MSD	WI-AF-1RW28-0421MSD	2104164-03MSD	Water
4	WI-AF-1FB28-0421	2104164-04	Water
5	WI-A06-RW04-0421	2104164-05	Water
6	WI-A06-FB04-0421	2104164-06	Water
7	WI-A06-RW03-0421	2104164-07	Water
8	WI-A06-RW03P-0421	2104164-08	Water
9	WI-A06-FB03-0421	2104164-09	Water
10	WI-AF-1RW01-0421	2104164-10	Water
11	WI-AF-1FB01-0421	2104164-11	Water
12	WI-AF-1RW40-0421	2104164-12	Water
13	WI-AF-1FB40-0421	2104164-13	Water
14	WI-AF-3RW41-0421	2104164-14	Water
15	WI-AF-3RW41P-0421	2104164-15	Water
16	WI-AF-3FB41-0421	2104164-16	Water
17	WI-CV-1RW27-0421	2104164-17	Water
18	WI-CV-1FB27-0421	2104164-18	Water

A Stage 2B/4 data validation was performed on the analytical data for ten water samples and eight aqueous field blank samples collected on April 13-14, 2021 by CH2M Hill at the NAS Whidbey Island site in Washington. The samples were analyzed under the EPA Method "Determination of Selected Perfluorinated Alkyl Acids in Drinking Water by Solid Phase Extraction and Liquid Chromatography/Tandem Mass Spectrometry (LC/MS/MS)".

Specific method references are as follows:

Analysis Method References
PFAS USEPA Method 537.1

The data have been validated according to the protocols and quality control (QC) requirements of the analytical method, the Final Sampling and Analysis Plan Investigation of Per- and

Polyfluoroalkyl Substances in Off-Base Drinking Water Ault Field, Area 6, and Outlying Landing Field Coupeville, Naval Air Station Whidbey Island, April, 2020, Field Change Request (FCR) No. 1, September 2020, FCR No. 2, November 2020, and the DoD Final General Data Validation Guidelines, November 2019, and the USEPA Data Review and Validation Guidelines as follows:

- The USEPA "Data Review and Validation Guidelines for Perfluoroalkyl Substances (PFASs) Analyzed Using EPA Method 537," November 2018;
- and the reviewer's professional judgment.

The following data quality indicators were reviewed for this report:

Organics

- Date Completeness, Case Narrative & Custody Documentation
- Holding times
- Liquid Chromatography/Mass Spectrometry (LC/MS) Tuning
- Initial and continuing calibration summaries
- Method blank and field QC blank contamination
- Surrogate Spike recoveries
- Matrix Spike/Matrix Spike Duplicate (MS/MSD) recoveries
- Laboratory Control Sample/Laboratory Control Sample Duplicate (LCS/LCSD) recoveries
- Internal standard area and retention time summary forms
- Target Compound Identification
- Compound Quantitation
- Field Duplicate sample precision

A Stage 2B/4 data validation was performed with this review including a recalculation of 100% of the detected results in the samples.

Data Usability Assessment

There were no serious deficiencies of data.

The data are acceptable for the intended purposes. There were no qualifications.

Perfluorinated Alkyl Substances (PFAS)

Data Completeness, Case Narrative & Custody Documentation

• The case narrative and chain-of-custody documentation were included in the data package as required. All criteria were met.

Holding Times

• All samples were extracted within 14 days for water samples and analyzed within 28 days.

LC/MS Tuning

All criteria were met.

Initial Calibration

• All relative standard deviation (%RSD) and/or correlation coefficients criteria were met.

Continuing Calibration

• All percent difference (%D) and RRF criteria were met.

Method Blank

• The method blanks were free of contamination.

Field QC Blank

• Field QC sample results are summarized in the table below.

Blank ID	Compound	Conc. ng/L	Qualifier	Affected Samples
WI-AF-1FB33-0421	None - ND	9		(4)
WI-AF-1FB28-0421	None - ND	=	525	148
WI-A06-FB04-0421	None - ND		(4)	
WI-A06-FB03-0421	None - ND		22	হ্ল
WI-AF-1FB01-0421	None - ND	9		
WI-AF-1FB40-0421	None - ND	8	na:	125
WI-AF-3FB41-0421	None - ND	÷	(4)	
WI-CV-1FB27-0421	None - ND	=======================================	. 	

Surrogate Spike Recoveries

• All samples exhibited acceptable surrogate %R values.

Matrix Spike/Matrix Spike Duplicate (MS/MSD) Recoveries

• The MS/MSD samples exhibited acceptable percent recoveries (%R) and RPD values.

Laboratory Control Samples (LCS)

• The LCS samples exhibited acceptable percent recoveries (%R).

Internal Standard (IS) Area Performance

• All internal standards met response and retention time (RT) criteria.

Target Compound Identification

• All mass spectra and quantitation criteria were met.

Compound Quantitation

• All criteria were met.

Field Duplicate Sample Precision

• Field duplicate samples are summarized below. The precision was acceptable.

Compound	WI-A06-RW03-0421 ng/L	WI-A06-RW03P-0421 ng/L	RPD	Qualifier
PFBS	43.0	40.7	5%	None
PFHxA	52.6	51.7	2%	
PFHpA	18.6	18.4	1%	
PFHxS	131	120	9%	
PFOA	36.4	36.3	0%	
PFOS	16.5	16.3	1%	

Compound	WI-AF-3RW41-0421 ng/L	WI-AF-3RW41P-0421 ng/L	RPD	Qualifier
PFBS	53.6	55.3	3%	None
PFHxA	12.5	12.6	1%	
PFHpA	2.84	2.84	0%	
PFHxS	60.1	60.2	0%	
PFOA	4.68	4.80	3%	
PFOS	17.7	17.5	1%	

Please contact the undersigned at (561) 475-2000 if you have any questions or need further information.

Signed:

Nancy Weaver

Dated: 5/28/21

Nancy Weaver Senior Chemist

Qualifier	Definition
U	The analyte was not detected and was reported as less than the LOD or as defined by the customer. The LOD has been adjusted for any dilution or concentration of the sample.
J	The reported result was an estimated value with an unknown bias.
J+	The result was an estimated quantity, but the result may be biased high.
J-	The result was an estimated quantity, but the result may be biased low.
N	The analysis indicates the presence of an analyte for which there was presumptive evidence to make a "tentative identification."
NJ	The analyte has been "tentatively identified" or "presumptively" as present and the associated numerical value was the estimated concentration in the sample.
UJ	The analyte was not detected and was reported as less than the LOD or as defined by the customer. However, the associated numerical value is approximate.
X	The sample results (including non-detects) were affected by serious deficiencies in the ability to analyze the sample and to meet published method and project quality control criteria. The presence or absence of the analyte cannot be substantiated by the data provided. Acceptance or rejection of the data should be decided by the project team (which should include a project chemist), but exclusion of the data is recommended.



Sample ID: W	I-AF-1RW33-042	21									EPA Metho	d 537.1
Client Data Name: Project: Location:	CH2M Hill 9000NVT8 Drinking Water		Matrix: Date Coll		nking Water -Apr-21 10:02	Lab S	oratory Data Sample: Received:	2104164-0 16-Apr-21		Column	BEH C18	
Analyte		CAS Number	Conc. (ng/L)	DL	LOD	LOQ	Qualifiers	Batch	Extracted	Samp Size	Analyzed	Dilution
PFBS		375-73-5	88.6	0.762	1.52	2.03		B1D0136	21-Apr-21	0.246 L	22-Apr-21 19:49	1
PFHxA		307-24-4	84.5	0.762	1.52	2.03		B1D0136	21-Apr-21	0.246 L	22-Apr-21 19:49	1
HFPO-DA		13252-13-6	ND	0.762	1.52	2.03		B1D0136	21-Apr-21	0.246 L	22-Apr-21 19:49	1
PFHpA		375-85-9	2.57	0.762	1.52	2.03		B1D0136	21-Apr-21	0.246 L	22-Apr-21 19:49	1
ADONA		919005-14-4	ND	0.762	1.52	2.03		B1D0136	21-Apr-21	0.246 L	22-Apr-21 19:49	1
PFHxS		355-46-4	11.1	0.762	1.52	2.03		B1D0136	21-Apr-21	0.246 L	22-Apr-21 19:49	1
PFOA		335-67-1	ND	0.762	1.52	2.03		B1D0136	21-Apr-21	0.246 L	22-Арг-21 19:49	1
PFNA		375-95-1	ND	0.762	1.52	2.03		B1D0136	21-Apr-21	0.246 L	22-Apr-21 19:49	1
PFOS		1763-23-1	ND	0.762	1.52	2.03		B1D0136	21-Apr-21	0.246 L	22-Apr-21 19:49	1
9CI-PF3ONS		756426-58-1	ND	0.762	1.52	2.03		B1D0136	21-Apr-21	0.246 L	22-Apr-21 19:49	1
PFDA		335-76-2	ND	0.762	1.52	2.03		B1D0136	21-Apr-21	0.246 L	22-Арг-21 19:49	1
MeFOSAA		2355-31-9	ND	0.762	1.52	2.03		B1D0136	21-Apr-21	0.246 L	22-Apr-21 19:49	1
EtFOSAA		2991-50-6	ND	0.762	1.52	2.03		B1D0136	21-Apr-21	0.246 L	22-Apr-21 19:49	1
PFUnA		2058-94-8	ND	0.762	1.52	2.03		B1D0136	21-Apr-21	0.246 L	22-Apr-21 19:49	1
PFDoA		307-55-1	ND	0.762	1.52	2.03		B1D0136	21-Apr-21	0.246 L	22-Apr-21 19:49	1
PFTrDA		72629-94-8	ND	0.762	1.52	2.03		B1D0136	21-Apr-21	0.246 L	22-Apr-21 19:49	1
11Cl-PF3OUdS		763051-92-9	ND	0.762	1.52	2.03		B1D0136	21-Apr-21	0.246 L	22-Apr-21 19:49	1
PFTeDA		376-06-7	ND	0.762	1.52	2.03		B1D0136	21-Apr-21	0.246 L	22-Apr-21 19:49	1
Labeled Standard	ls	Туре	% Recovery		Limits		Qualifiers	Batch	Extracted	Samp Size	Analyzed	Dilution
13C2-PFHxA	THE RES	SURR	95.0		70 - 130			BID0136	21-Apr-21	0.246 L	22-Apr-21 19:49	
13C2-PFDA		SURR	109		70 - 130			B1D0136	21-Apr-21	0.246 L	22-Apr-21 19:49	1
d5-EtFOSAA		SURR	89.9		70 - 130			B1D0136	21-Apr-21	0.246 L	22-Apr-21 19:49	1
13C3-HFPO-DA		SURR	80.0		70 - 130			B1D0136	21-Apr-21	0.246 L	22-Apr-21 19:49	1

LOD - Limit of Detection LOQ - Limit of quantitation Results reported to the DL.

When reported, PFHxS, PFOA, PFOS, MeFOSAA and EtFOSAA include both linear and branched isomers. Only the linear isomer is reported for all other analytes.



Sample ID: WI	-AF-1FB33-0421										EPA Metho	d 537.1
Project:	CH2M Hill 9000NVT8 Drinking Water		Matrix: Date Coll		nking Water Apr-21 10:04	Lab S	Fratory Data Sample: Received:	2104164-0 16-Apr-21		Column	BEH C18	
Analyte		CAS Number	Conc. (ng/L)	DL	LOD	LOQ	Qualifiers	Batch	Extracted	Samp Size	Analyzed	Dilution
PFBS	7	375-73-5	ND	0.792	1.58	2.11		B1D0136	21-Apr-21	0.237 L	22-Apr-21 20:00	1
PFHxA		307-24-4	ND	0.792	1.58	2.11		B1D0136	21-Apr-21	0.237 L	22-Apr-21 20:00	1
HFPO-DA		13252-13-6	ND	0.792	1.58	2.11		B1D0136	21-Apr-21	0.237 L	22-Apr-21 20:00	1
PFHpA		375-85-9	ND	0.792	1.58	2.11		B1D0136	21-Apr-21	0.237 L	22-Apr-21 20:00	1
ADONA		919005-14-4	ND	0.792	1.58	2.11		B1D0136	21-Apr-21	0.237 L	22-Apr-21 20:00	1
PFHxS		355-46-4	ND	0.792	1.58	2.11		B1D0136	21-Apr-21	0.237 L	22-Apr-21 20:00	1
PFOA		335-67-1	ND	0.792	1.58	2.11		B1D0136	21-Apr-21	0.237 L	22-Apr-21 20:00	1
PFNA		375-95-1	ND	0.792	1.58	2.11		B1D0136	21-Apr-21	0.237 L	22-Apr-21 20:00	1
PFOS		1763-23-1	ND	0.792	1.58	2.11		B1D0136	21-Apr-21	0.237 L	22-Apr-21 20:00	1
9CI-PF3ONS		756426-58-1	ND	0.792	1.58	2.11		B1D0136	21-Apr-21	0.237 L	22-Apr-21 20:00	1
PFDA		335-76-2	ND	0.792	1.58	2.11		B1D0136	21-Apr-21	0.237 L	22-Apr-21 20:00	1
MeFOSAA		2355-31-9	ND	0.792	1.58	2.11		B1D0136	21-Apr-21	0.237 L	22-Apr-21 20:00	1
EtFOSAA		2991-50-6	ND	0.792	1.58	2.11		B1D0136	21-Apr-21	0.237 L	22-Арг-21 20:00	1
PFUnA		2058-94-8	ND	0.792	1.58	2.11		B1D0136	21-Apr-21	0.237 L	22-Apr-21 20:00	1
PFDoA		307-55-1	ND	0.792	1.58	2.11		B1D0136	21-Apr-21	0.237 L	22-Apr-21 20:00	1
PFTrDA		72629-94-8	ND	0.792	1.58	2.11		B1D0136	21-Арг-21	0,237 L	22-Apr-21 20:00	1
11CI-PF3OUdS		763051-92-9	ND	0.792	1.58	2.11		B1D0136	21-Apr-21	0.237 L	22-Apr-21 20:00	1
PFTeDA		376-06-7	ND	0.792	1.58	2.11		B1D0136	21-Apr-21	0.237 L	22-Apr-21 20:00	11
Labeled Standard	s	Type	% Recovery		Limits		Qualifiers	Batch	Extracted	Samp Size	Analyzed	Dilution
13C2-PFHxA		SURR	101		70 - 130			B1D0136	21-Apr-21	0.237 L	22-Apr-21 20:00	1
13C2-PFDA		SURR	122		70 - 130			B1D0136	21-Apr-21	0.237 L	22-Apr-21 20:00	1
d5-EtFOSAA		SURR	101		70 - 130			B1D0136	21-Apr-21	0.237 L	22-Apr-21 20:00	1
13C3-HFPO-DA		SURR	82.1		70 - 130			B1D0136	21-Apr-21	0.237 L	22-Apr-21 20:00	1

LOD - Limit of Detection LOQ - Limit of quantitation Results reported to the DL.

When reported, PFHxS, PFOA, PFOS, MeFOSAA and EtFOSAA include both linear and branched isomers. Only the linear isomer is reported for all other analytes.

Work Order 2104164 Page 10 of 338



Sample ID: \	WI-AF-1RW28-04	21									EPA Metho	d 537.1
Client Data Name: Project: Location:	CH2M Hill 9000NVT8 Drinking Water		Matrix: Date Coll		king Water .pr-21 10:19	Lab S	oratory Data Sample: Received:	2104164-0 16-Apr-21		Column:	BEH C18	
Analyte		CAS Number	Conc. (ng/L)	DL	LOD	LOQ	Qualifiers	Batch	Extracted	Samp Size	Analyzed	Dilution
PFBS		375-73-5	2.62	0.706	1.41	1.88		B1D0136	21-Apr-21	0.266 L	23-Apr-21 11:16	1
PFHxA		307-24-4	6.10	0.706	1.41	1.88		B1D0136	21-Apr-21	0.266 L	23-Apr-21 11:16	1
HFPO-DA		13252-13-6	ND	0.706	1.41	1.88		B1D0136	21-Apr-21	0.266 L	23-Apr-21 11:16	I
PFHpA		375-85-9	3.96	0.706	1.41	1.88		B1D0136	21-Apr-21	0.266 L	23-Apr-21 11:16	Ì
ADONA		919005-14-4	ND	0.706	1.41	1.88		B1D0136	21-Apr-21	0.266 L	23-Apr-21 11:16	1
PFHxS		355-46-4	10.8	0.706	1.41	1.88		B1D0136	21-Apr-21	0.266 L	23-Apr-21 11:16	E
PFOA		335-67-1	37.3	0.706	1.41	1.88		B1D0136	21-Apr-21	0.266 L	23-Арг-21 11:16	1
PFNA		375-95-1	ND	0.706	1.41	1.88		B1D0136	21-Apr-21	0.266 L	23-Apr-21 11:16	1
PFOS		1763-23-1	0.969	0.706	1.41	1.88	J	B1D0136	21-Apr-21	0.266 L	23-Apr-21 11:16	1
9CI-PF3ONS		756426-58-1	ND	0.706	1.41	1.88		B1D0136	21-Apr-21	0.266 L	23-Apr-21 11:16	1
PFDA		335-76-2	ND	0.706	1.41	1.88		B1D0136	21-Apr-21	0.266 L	23-Apr-21 11:16	1
MeFOSAA		2355-31-9	ND	0.706	1.41	1.88		B1D0136	21-Apr-21	0.266 L	23-Apr-21 11:16	1
EtFOSAA		2991-50-6	ND	0.706	1.41	1.88		B1D0136	21-Apr-21	0.266 L	23-Apr-21 11:16	1
PFUnA		2058-94-8	ND	0.706	1.41	1.88		B1D0136	21-Apr-21	0.266 L	23-Apr-21 11:16	1
PFDoA		307-55-1	ND	0.706	1.41	1.88		B1D0136	21-Apr-21	0.266 L	23-Apr-21 11:16	1
PFTrDA		72629-94-8	ND	0.706	1.41	1.88		B1D0136	21-Apr-21	0.266 L	23-Apr-21 11:16	1
11CI-PF3OUdS		763051-92-9	ND	0.706	1.41	1.88		B1D0136	21-Apr-21	0.266 L	23-Apr-21 11:16	1
PFTeDA		376-06-7	ND	0.706	1.41	1.88		B1D0136	21-Apr-21	0.266 L	23-Apr-21 11:16	1
Labeled Standa	ards	Type	% Recovery		Limits		Qualifiers	Batch	Extracted	Samp Size	Analyzed	Dilution
13C2-PFHxA		SURR	106		70 - 130			B1D0136		0.266 L	23-Apr-21 11:16	
13C2-PFDA		SURR	122		70 - 130			B1D0136	21-Apr-21	0.266 L	23-Apr-21 11:16	
d5-EtFOSAA		SURR	70.0		70 - 130			B1D0136	10 20	0.266 L	23-Apr-21 11:16	
13C3-HFPO-DA	A	SURR	95.6		70 - 130			B1D0136	21-Apr-21	0.266 L	23-Apr-21 11:16	1

LOD - Limit of Detection LOQ - Limit of quantitation Results reported to the DL.

When reported, PFHxS, PFOA, PFOS, MeFOSAA and EtFOSAA include both linear and branched isomers. Only the linear isomer is reported for all other analytes.



Sample ID: V	VI-AF-1FB28-0421	 [EPA Metho	d 537.1
Client Data Name: Project: Location:	CH2M Hill 9000NVT8 Drinking Water		Matrix: Date Colle		king Water .pr-21 10:21	Lab S	oratory Data Sample: Received:	2104164-0 16-Apr-21		Column:	BEH C18	
Analyte		CAS Number	Conc. (ng/L)	DL	LOD	LOQ	Qualifiers	Batch	Extracted	Samp Size	Analyzed	Dilution
PFBS		375-73-5	ND	0.746	1.49	1.99		B1D0136	21-Apr-21	0.251 L	22-Арг-21 20:23	1
PFHxA		307-24-4	ND	0.746	1.49	1.99		B1D0136		0.251 L	22-Apr-21 20:23	ľ
HFPO-DA		13252-13-6	ND	0.746	1.49	1.99		B1D0136	21-Apr-21	0.251 L	22-Apr-21 20:23	1
PFHpA		375-85-9	ND	0.746	1.49	1.99		B1D0136	21-Apr-21	0.251 L	22-Apr-21 20:23	1
ADONA		919005-14-4	ND	0.746	1.49	1.99		B1D0136	21-Apr-21	0.251 L	22-Apr-21 20:23	1
PFHxS		355-46-∠	ND	0.746	1.49	1.99		B1D0136	21-Apr-21	0.251 L	22-Apr-21 20:23	1
PFOA		335-67-1	ND	0.746	1.49	1.99		B1D0136	21-Apr-21	0.251 L	22-Арг-21 20:23	1
PFNA		375-95-1	ND	0.746	1.49	1.99		B1D0136	21-Apr-21	0.251 L	22-Apr-21 20:23	1
PFOS		1763-23-1	ND	0.746	1.49	1.99		B1D0136	21-Apr-21	0.251 L	22-Apr-21 20:23	1
9CI-PF3ONS		756426-58-1	ND	0.746	1.49	1.99		B1D0136	21-Apr-21	0.251 L	22-Apr-21 20:23	1
PFDA		335-76-2	ND	0.746	1.49	1.99		B1D0136	21-Apr-21	0.251 L	22-Apr-21 20:23	1
MeFOSAA		2355-31-9	ND	0.746	1.49	1.99		B1D0136	21-Apr-21	0.251 L	22-Apr-21 20:23	1
EtFOSAA		2991-50-6	ND	0.746	1.49	1.99		B1D0136	21-Apr-21	0.251 L	22-Apr-21 20:23	1
PFUnA		2058-94-3	ND	0.746	1.49	1.99		B1D0136	21-Apr-21	0.251 L	22-Apr-21 20:23	1
PFDoA		307-55-1	ND	0.746	1.49	1.99		B1D0136	21-Apr-21	0.251 L	22-Apr-21 20:23	1
PFTrDA		72629-94-8	ND	0.746	1.49	1.99		B1D0136	21-Apr-21	0.251 L	22-Apr-21 20:23	1
11Cl-PF3OUdS		763051-92-9	ND	0.746	1.49	1.99		BID0136	21-Apr-21	0.251 L	22-Apr-21 20:23	1
PFTeDA		376-06-7	ND	0.746	1.49	1.99		B1D0136	21-Apr-21	0.251 L	22-Apr-21 20:23	1
Labeled Standa	rds	Туре	% Recovery		Limits		Qualifiers	Batch	Extracted	Samp Size	Analyzed	Dilution
13C2-PFHxA	THE PERSON NAMED IN	SURR	102		70 - 130			B1D0136	21-Apr-21	0.251 L	22-Apr-21 20:23	1
13C2-PFDA		SURR	124		70 - 130			B1D0136	21-Apr-21	0.251 L	22-Apr-21 20:23	1
d5-EtFOSAA		SURR	102		70 - 130			B1D0136	21-Apr-21	0.251 L	22-Apr-21 20:23	
13C3-HFPO-DA		SURR	83.9		70 - 130			B1D0136	21-Apr-21	0.251 L	22-Apr-21 20:23	1

LOD - Limit of Detection LOQ - Limit of quantitation Results reported to the DL.

When reported, PFHxS, PFOA, PFOS, MeFOSAA and EtFOSAA include both linear and branched isomers. Only the linear isomer is reported for all other analytes.

Work Order 2104164 Page 13 of 338



Sample ID: WI	-A06-RW04-042	21									EPA Metho	d 537.1
Client Data Name: Project:	CH2M Hill 9000NVT8		Matrix: Date Colle		king Water pr-21 13:07	Lab S	oratory Data Sample: Received:	2104164-0 16-Apr-21		Column:	BEH C18	
Location:	Drinking Water											
Analyte		CAS Number	Conc. (ng/L)	DL	LOD	LOQ	Qualifiers	Batch	Extracted	Samp Size	Analyzed	Dilution
PFBS		375-73-5	40.1	0.730	1.46	1.95		B1D0136	21-Apr-21	0.257 L	22-Apr-21 20:34	1
PFHxA		307-24-4	5.99	0.730	1.46	1.95		B1D0136	21-Арг-21	0.257 L	22-Apr-21 20:34	I
HFPO-DA		13252-13-6	ND	0.730	1.46	1.95		B1D0136	21-Apr-21	0.257 L	22-Apr-21 20:34	1
PFHpA		375-85-9	3.08	0.730	1.46	1.95		B1D0136	21-Apr-21	0.257 L	22-Apr-21 20:34	1
ADONA		919005-14-4	ND	0.730	1.46	1.95		B1D0136	21-Apr-21	0.257 L	22-Apr-21 20:34	.1
PFHxS		355-46-4	101	0.730	1.46	1.95		B1D0136	21-Apr-21	0.257 L	22-Apr-21 20:34	1
PFOA		335-67-1	7.15	0.730	1.46	1.95		B1D0136	21-Apr-21	0.257 L	22-Apr-21 20:34	1
PFNA		375-95-1	ND	0.730	1.46	1.95		B1D0136	21-Apr-21	0.257 L	22-Apr-21 20:34	1
PFOS		1763-23-1	7.37	0.730	1.46	1.95		B1D0136	21-Apr-21	0.257 L	22-Apr-21 20:34	1
9CI-PF3ONS		756426-58-1	ND	0.730	1.46	1.95		B1D0136	21-Apr-21	0.257 L	22-Apr-21 20:34	1
PFDA		335-76-2	ND	0.730	1.46	1.95		B1D0136	21-Apr-21	0.257 L	22-Apr-21 20:34	1
MeFOSAA		2355-31-9	ND	0.730	1.46	1.95		B1D0136	21-Apr-21	0.257 L	22-Apr-21 20:34	1
EtFOSAA		2991-50-6	ND	0.730	1.46	1.95		B1D0136	21-Apr-21	0.257 L	22-Apr-21 20:34	1
PFUnA		2058-94-8	ND	0.730	1.46	1.95		B1D0136	21-Apr-21	0.257 L	22-Apr-21 20:34	1
PFDoA		307-55-1	ND	0.730	1.46	1.95		B1D0136	21-Apr-21	0.257 L	22-Apr-21 20:34	1
PFTrDA		72629-94-8	ND	0.730	1.46	1.95		B1D0136	21-Apr-21	0.257 L	22-Apr-21 20:34	1
11Cl-PF3OUdS		763051-92-9	ND	0.730	1.46	1.95		B1D0136	21-Apr-21	0.257 L	22-Apr-21 20:34	1
PFTeDA		376-06-7	ND	0.730	1.46	1.95		B1D0136	21-Apr-21	0.257 L	22-Apr-21 20:34	
Labeled Standard	S	Туре	% Recovery		Limits		Qualifiers	Batch	Extracted	Samp Size	Analyzed	Dilution
13C2-PFHxA		SURR	92.6		70 - 130			B1D0136	21-Apr-21	0.257 L	22-Apr-21 20:34	1
13C2-PFDA		SURR	110		70 - 130			B1D0136	21-Apr-21	0.257 L	22-Apr-21 20:34	
d5-EtFOSAA		SURR	93.1		70 - 130			B1D0136	1.0	0.257 L	22-Apr-21 20:34	
13C3-HFPO-DA		SURR	76.7		70 - 130			B1D0136	21-Apr-21	0.257 L	22-Apr-21 20:34	1

LOD - Limit of Detection LOQ - Limit of quantitation Results reported to the DL.

When reported, PFHxS, PFOA, PFOS, MeFOSAA and EtFOSAA include both linear and branched isomers. Only the linear isomer is reported for all other analytes.

Work Order 2104164 Page 14 of 338



Sample ID: WI	-A06-FB04-0421										EPA Metho	d 537.1
Client Data Name: Project: Location:	CH2M Hill 9000NVT8 Drinking Water		Matrix: Date Coll		rinking Water 3-Apr-21 13:09	Lab S	Sample: Received:	2104164-0 16-Apr-21		Column:	BEH C18	
Analyte		CAS Number	Conc. (ng/L)	DL	LOD	LOQ	Qualifiers	Batch	Extracted	Samp Size	Analyzed	Dilution
PFBS	A STATE OF THE	375-73-5	ND	0.742	1.48	1.98		B1D0136	21-Apr-21	0.253 L	22-Apr-21 20:45	1
PFHxA		307-24-4	ND	0.742	1.48	1.98		B1D0136	21-Apr-21	0.253 L	22-Apr-21 20:45	1
HFPO-DA		13252-13-6	ND	0.742	1.48	1.98		B1D0136	21-Apr-21	0.253 L	22-Apr-21 20:45	1
PFHpA		375-85-9	ND	0.742	1.48	1.98		B1D0136	21-Apr-21	0.253 L	22-Apr-21 20:45	1
ADONA		919005-14-4	ND	0.742	1.48	1.98		B1D0136	21-Apr-21	0.253 L	22-Apr-21 20:45	1
PFHxS		355-46-4	ND	0.742	1.48	1.98		B1D0136	21-Apr-21	0.253 L	22-Apr-21 20:45	1
PFOA		335-67-1	ND	0.742	1.48	1.98		B1D0136	21-Apr-21	0.253 L	22-Apr-21 20:45	_ 1
PFNA		375-95-1	ND	0.742	1.48	1.98		B1D0136	21-Apr-21	0.253 L	22-Apr-21 20:45	1
PFOS		1763-23-1	ND	0.742	1.48	1.98		B1D0136	21-Apr-21	0.253 L	22-Apr-21 20:45	1
9CI-PF3ONS		756426-58-1	ND	0.742	1.48	1.98		B1D0136	21-Apr-21	0.253 L	22-Apr-21 20:45	1
PFDA		335-76-2	ND	0.742	1.48	1.98		B1D0136	21-Apr-21	0.253 L	22-Арт-21 20:45	1
MeFOSAA		2355-31-9	ND	0.742	1.48	1.98		B1D0136	21-Apr-21	0.253 L	22-Apr-21 20:45	1
EtFOSAA		2991-50-6	ND	0.742	1.48	1.98		B1D0136	21-Apr-21	0.253 L	22-Apr-21 20:45	1
PFUnA		2058-94-8	ND	0.742	1.48	1.98		B1D0136	21-Apr-21	0.253 L	22-Apr-21 20:45	I
PFDoA		307-55-1	ND	0.742	1.48	1.98		B1D0136	21-Apr-21	0.253 L	22-Apr-21 20:45	1
PFTrDA		72629-94-8	ND	0.742	1.48	1.98		B1D0136	21-Apr-21	0.253 L	22-Apr-21 20:45	I
11CI-PF3OUdS		763051-92-9	ND	0.742	1.48	1.98		BID0136	21-Apr-21	0.253 L	22-Apr-21 20:45	1
PFTeDA		376-06-7	ND	0.742	1.48	1.98		B1D0136	21-Apr-21	0.253 L	22-Apr-21 20:45	1
Labeled Standard	S	Type	% Recovery		Limits		Qualifiers	Batch	Extracted	Samp Size	Analyzed	Dilution
13C2-PFHxA		SURR	97,1		70 - 130			B1D0136	21-Apr-21	0.253 L	22-Apr-21 20:45	1
13C2-PFDA		SURR	112		70 - 130			B1D0136	21-Apr-21	0.253 L	22-Apr-21 20:45	1
d5-EtFOSAA		SURR	113		70 - 130			B1D0136	•	0.253 L	22-Apr-21 20:45	1
13C3-HFPO-DA		SURR	81.6		70 - 130			B1D0136	21-Арг-21	0.253 L	22-Apr-21 20:45	1

LOD - Limit of Detection LOQ - Limit of quantitation Results reported to the DL.

When reported, PFHxS, PFOA, PFOS, MeFOSAA and EtFOSAA include both linear and branched isomers. Only the linear isomer is reported for all other analytes.

Work Order 2104164 Page 15 of 338



Sample ID: V	VI-A06-RW03-042	21									EPA Metho	d 537.1
Client Data	CH2M Hill		Matrix:	Dr	rinking Water	- 1	oratory Data Sample:	2104164-0	17	Column:	BEH C18	
Name: Project: Location:	9000NVT8 Drinking Water		Date Coll		3-Apr-21 13:20		Received:	16-Apr-21		Columni	BEH C18	
Analyte		CAS Number	Conc. (ng/L)	DL	LOD	LOQ	Qualifiers	Batch	Extracted	Samp Size	Analyzed	Dilution
PFBS		375-73-5	43.0	0.709	1.42	1.89		B1D0136	21-Apr-21	0.265 L	22-Apr-21 20:56	1
PFHxA		307-24-4	52.6	0.709	1.42	1.89		B1D0136	21-Apr-21	0.265 L	22-Apr-21 20:56	1
HFPO-DA		13252-13-6	ND	0.709	1.42	1.89		B1D0136	21-Apr-21	0.265 L	22-Apr-21 20:56	1
PFHpA		375-85-9	18.6	0.709	1.42	1.89		B1D0136	21-Apr-21	0.265 L	22-Apr-21 20:56	1
ADONA		919005-14-4	ND	0.709	1.42	1.89		B1D0136	21-Apr-21	0.265 L	22-Apr-21 20:56	I
PFHxS		355-46-4	131	0.709	1.42	1.89		B1D0136	21-Apr-21	0.265 L	22-Apr-21 20:56	1
PFOA		335-67-1	36.4	0.709	1.42	1.89		B1D0136	21-Apr-21	0.265 L	22-Apr-21 20:56	1
PFNA		375-95-1	ND	0.709	1.42	1.89		B1D0136	21-Apr-21	0.265 L	22-Apr-21 20:56	1
PFOS		1763-23-1	16.5	0.709	1.42	1.89		B1D0136	21-Apr-21	0.265 L	22-Apr-21 20:56	1
9CI-PF3ONS		756426-58-1	ND	0.709	1.42	1.89		B1D0136	21-Apr-21	0.265 L	22-Apr-21 20:56	1
PFDA		335-76-2	ND	0.709	1.42	1.89		B1D0136	21-Apr-21	0.265 L	22-Apr-21 20:56	1
MeFOSAA		2355-31-9	ND	0.709	1.42	1.89		B1D0136	21-Apr-21	0.265 L	22-Apr-21 20:56	1
EtFOSAA		2991-50-6	ND	0.709	1.42	1.89		B1D0136	21-Apr-21	0.265 L	22-Apr-21 20:56	1
PFUnA		2058-94-8	ND	0.709	1.42	1.89		B1D0136	21-Apr-21	0.265 L	22-Apr-21 20:56	1
PFDoA		307-55-1	ND	0.709	1.42	1.89		B1D0136	21-Apr-21	0.265 L	22-Apr-21 20:56	1
PFT _T DA		72629-94-8	ND	0.709	1.42	1.89		B1D0136	21-Apr-21	0.265 L	22-Apr-21 20:56	1
11CI-PF3OUdS		763051-92-9	ND	0.709	1.42	1.89		B1D0136	21-Apr-21	0.265 L	22-Apr-21 20:56	1
PFTeDA		376-06-7	ND	0.709	1.42	1.89		B1D0136	21-Apr-21	0.265 L	22-Apr-21 20:56	1
Labeled Standa	rds	Type	% Recovery		Limits		Qualifiers	Batch	Extracted	Samp Size	Analyzed	Dilution
13C2-PFHxA		SURR	96.8		70 - 130			B1D0136	•	0.265 L	22-Apr-21 20:56	
13C2-PFDA		SURR	116		70 - 130			B1D0136	21-Apr-21	0.265 L	22-Apr-21 20:56	
d5-EtFOSAA		SURR	94.5		70 - 130			B1D0136	21-Apr-21	0.265 L	22-Apr-21 20:56	
13C3-HFPO-DA		SURR	81.2		70 - 130			B1D0136	21-Apr-21	0.265 L	22-Apr-21 20:56	1

LOD - Limit of Detection LOQ - Limit of quantitation Results reported to the DL.

When reported, PFHxS, PFOA, PFOS, MeFOSAA and EtFOSAA include both linear and branched isomers. Only the linear isomer is reported for all other analytes.

Work Order 2104164 Page 16 of 338



Sample ID: W	/I-A06-RW03P-04	421									EPA Metho	d 537.1
Client Data							oratory Data					
Name:	CH2M Hill		Matrix:		nking Water		Sample:	2104164-0		Column:	BEH C18	
Project:	9000NVT8		Date Colle	ected: 13	Apr-21 13:22	Date	Received:	16-Apr-21	09:58			
Location:	Drinking Water											
Analyte		CAS Number	Conc. (ng/L)	DL	LOD	LOQ	Qualifiers	Batch	Extracted	Samp Size	Analyzed	Dilution
PFBS	1117 11	375-73-5	40.7	0.716	1.43	1.91		B1D0136	21-Apr-21	0.262 L	22-Apr-21 21:07	1
PFHxA		307-24-4	51.7	0.716	1.43	1.91		B1D0136	21-Apr-21	0.262 L	22-Apr-21 21:07	1
HFPO-DA		13252-13-6	ND	0.716	1.43	1.91		B1D0136	21-Apr-21	0.262 L	22-Apr-21 21:07	1
PFHpA		375-85-9	18.4	0.716	1.43	1.91		B1D0136	21-Apr-21	0.262 L	22-Apr-21 21:07	1
ADONA		919005-14-4	ND	0.716	1.43	1.91		B1D0136	21-Apr-21	0.262 L	22-Apr-21 21:07	1
PFHxS		355-46-4	120	0.716	1.43	1.91		B1D0136	21-Apr-21	0.262 L	22-Apr-21 21:07	1
PFOA		335-67-1	36.3	0.716	1.43	1.91		B1D0136	21-Apr-21	0.262 L	22-Apr-21 21:07	1
PFNA		375-95-1	ND	0.716	1.43	1.91		BID0136	21-Арт-21	0.262 L	22-Apr-21 21:07	1
PFOS		1763-23-1	16.3	0.716	1.43	1.91		B1D0136	21-Apr-21	0.262 L	22-Apr-21 21:07	1
9Cl-PF3ONS		756426-58-1	ND	0.716	1.43	1.91		B1D0136	21-Apr-21	0.262 L	22-Apr-21 21:07	1
PFDA		335-76-2	ND	0.716	1.43	1.91		B1D0136	21-Арг-21	0.262 L	22-Apr-21 21:07	1
MeFOSAA		2355-31-9	ND	0.716	1.43	1.91		B1D0136	21-Apr-21	0.262 L	22-Apr-21 21:07	1
EtFOSAA		2991-50-6	ND	0.716	1.43	1.91		B1D0136	21-Apr-21	0.262 L	22-Apr-21 21:07	1
PFUnA		2058-94-8	ND	0.716	1.43	1.91		B1D0136	21-Apr-21	0.262 L	22-Apr-21 21:07	1
PFDoA		307-55-1	ND	0.716	1.43	1.91		B1D0136	21-Apr-21	0.262 L	22-Apr-21 21:07	1
PFTrDA		72629-94-8	ND	0.716	1.43	1.91		B1D0136	21-Apr-21	0.262 L	22-Apr-21 21:07	1
11CI-PF3OUdS		763051-92-9	ND	0.716	1.43	1.91		B1D0136	21-Арт-21	0.262 L	22-Apr-21 21:07	1
PFTeDA		376-06-7	ND	0.716	1.43	1.91		B1D0136	21-Apr-21	0.262 L	22-Apr-21 21:07	1
Labeled Standar	ds	Type	% Recovery		Limits		Qualifiers	Batch	Extracted	Samp Size	Analyzed	Dilution
13C2-PFHxA		SURR	93.4		70 - 130			B1D0136	21-Apr-21	0.262 L	22-Apr-21 21:07	1
13C2-PFDA		SURR	110		70 - 130			B1D0136	21-Apr-21	0.262 L	22-Apr-21 21:07	1
d5-EtFOSAA		SURR	96.9		70 - 130			B1D0136	21-Apr-21	0.262 L	22-Apr-21 21:07	1
13C3-HFPO-DA		SURR	81.3		70 = 130		73	B1D0136	21-Apr-21	0.262 L	22-Арг-21 21:07	1

LOD - Limit of Detection LOQ - Limit of quantitation Results reported to the DL.

When reported, PFHxS, PFOA, PFOS, MeFOSAA and EtFOSAA include both linear and branched isomers. Only the linear isomer is reported for all other analytes.

Work Order 2104164 Page 17 of 338



linear and branched isomers. Only the linear isomer is reported for all other

analytes.

Sample ID: V	VI-A06-FB03-042	21									EPA Metho	d 537.1
Client Data Name: Project: Location:	CH2M Hill 9000NVT8 Drinking Water		Matrix: Date Coll		king Water pr-21 13:24	Lab	oratory Data Sample: e Received:	2104164-0 16-Apr-21		Column	BEH C18	
Analyte		CAS Number	Conc. (ng/L)	DL	LOD	LOQ	Qualifiers	Batch	Extracted	Samp Size	Analyzed	Dilution
PFBS	1000	375-73-5	ND	0.752	1.51	2.00		B1D0136	21-Apr-21	0.249 L	22-Apr-21 21:18	1
PFHxA		307-24-4	ND	0.752	1.51	2.00		B1D0136	21-Apr-21	0.249 L	22-Apr-21 21:18	1
HFPO-DA		13252-13-6	ND	0.752	1.51	2.00		B1D0136	21-Apr-21	0.249 L	22-Apr-21 21:18	1
PFHpA		375-85-9	ND	0.752	1.51	2.00		B1D0136	21-Apr-21	0.249 L	22-Apr-21 21:18	1
ADONA		919005-14-4	ND	0.752	1.51	2.00		B1D0136	21-Apr-21	0.249 L	22-Apr-21 21:18	1
PFHxS		355-46-4	ND	0.752	1.51	2.00		B1D0136	21-Apr-21	0.249 L	22-Apr-21 21:18	17
PFOA		335-67-1	ND	0.752	1.51	2.00		B1D0136	21-Apr-21	0.249 L	22-Apr-21 21:18	1
PFNA		375-95-1	ND	0.752	1.51	2.00		B1D0136	21-Apr-21	0.249 L	22-Apr-21 21:18	1
PFOS		1763-23-1	ND	0,752	1.51	2.00		B1D0136	21-Apr-21	0.249 L	22-Apr-21 21:18	1
9Cl-PF3ONS		756426-58-1	ND	0.752	1.51	2.00		B1D0136	21-Apr-21	0.249 L	22-Apr-21 21:18	1
PFDA		335-76-2	ND	0.752	1.51	2.00		B1D0136	21-Apr-21	0.249 L	22-Apr-21 21:18	1
MeFOSAA		2355-31-9	ND	0.752	1.51	2.00		B1D0136	21-Apr-21	0.249 L	22-Apr-21 21:18	1
EtFOSAA		2991-50-5	ND	0.752	1.51	2.00		B1D0136	21-Apr-21	0.249 L	22-Apr-21 21:18	1
PFUnA		2058-94-3	ND	0.752	1.51	2.00		B1D0136	21-Apr-21	0.249 L	22-Apr-21 21:18	1
PFDoA		307-55-1	ND	0.752	1.51	2.00		B1D0136	21-Apr-21	0.249 L	22-Арг-21 21:18	1
PFTrDA		72629-94-8	ND	0.752	1.51	2.00		B1D0136	21-Apr-21	0.249 L	22-Apr-21 21:18	1
11CI-PF3OUdS		763051-92-9	ND	0.752	1.51	2.00		B1D0136	21-Apr-21	0.249 L	22-Apr-21 21:18	1
PFTeDA		376-06-7	ND	0.752	1.51	2.00		B1D0136	21-Apr-21	0.249 L	22-Apr-21 21:18	1
Labeled Standa	rds	Туре	% Recovery		Limits		Qualifiers	Batch	Extracted	Samp Size	Analyzed	Dilution
13C2-PFHxA		SURR	91.7		70 - 130			B1D0136	21-Apr-21	0.249 L	22-Apr-21 21:18	1
13C2-PFDA		SURR	108		70 - 130			B1D0136	21-Apr-21	0.249 L	22-Apr-21 21:18	1
d5-EtFOSAA		SURR	90.8		70 - 130			B1D0136	21-Apr-21	0.249 L	22-Apr-21 21:18	1
13C3-HFPO-DA		SURR	78,4		70 - 130			B1D0136	21-Apr-21	0.249 L	22-Apr-21 21:18	1
DL - Detection Lim	nit	LOD - Limit of Detection	Results repo	orted to the DL.			When re	ported, PFHxS,	PFOA, PFOS, M	leFOSAA and Et	FOSAA include both	

NW 5/26/21

LOQ - Limit of quant: tation



Sample ID: W	/I-AF-1RW01-042	21									EPA Metho	d 537.1
Client Data Name: Project: Location:	CH2M Hill 9000NVT8 Drinking Water		Matrix: Date Coll		Orinking Water 3-Apr-21 14:01	Lab S	oratory Data Sample: Received:	2104164-1 16-Apr-21	· -	Column	BEH C18	
Analyte		CAS Number	Conc. (ng/L)	DL	LOD	LOQ	Qualifiers	Batch	Extracted	Samp Size	Analyzed	Dilution
PFBS		375-73-5	ND	0.733	1.46	1.96		B1D0136	21-Apr-21	0.256 L	22-Apr-21 21:29	1
PFHxA		307-24-4	ND	0.733	1,46	1.96		B1D0136	21-Apr-21	0.256 L	22-Apr-21 21:29	T
HFPO-DA		13252-13-6	ND	0.733	1.46	1.96		B1D0136	21-Apr-21	0.256 L	22-Apr-21 21:29	1
PFHpA		375-85-9	ND	0.733	1.46	1.96		B1D0136	21-Apr-21	0.256 L	22-Apr-21 21:29	1
ADONA		919005-14-4	ND	0.733	1.46	1.96		B1D0136	21-Apr-21	0.256 L	22-Apr-21 21:29	1
PFHxS		355-46-4	ND	0.733	1.46	1.96		B1D0136	21-Apr-21	0.256 L	22-Apr-21 21:29	1
PFOA		335-67-1	ND	0.733	1.46	1.96		B1D0136	21-Apr-21	0.256 L	22-Apr-21 21:29	1
PFNA		375-95-1	ND	0.733	1.46	1.96		B1D0136	21-Apr-21	0.256 L	22-Apr-21 21:29	1
PFOS		1763-23-1	ND	0.733	1.46	1.96		B1D0136	21-Apr-21	0.256 L	22-Apr-21 21:29	1
9CI-PF3ONS		756426-58-1	ND	0.733	1.46	1.96		B1D0136	21-Apr-21	0.256 L	22-Apr-21 21:29	1
PFDA		335-76-2	ND	0.733	1.46	1.96		B1D0136	21-Apr-21	0.256 L	22-Apr-21 21:29	1
MeFOSAA		2355-31-9	ND	0.733	1.46	1.96		B1D0136	21-Apr-21	0.256 L	22-Apr-21 21:29	ij
EtFOSAA		2991-50-6	ND	0.733	1.46	1.96		B1D0136	21-Apr-21	0.256 L	22-Apr-21 21:29	1
PFUnA		2058-94-8	ND	0.733	1.46	1.96		B1D0136	21-Apr-21	0.256 L	22-Apr-21 21:29	1
PFDoA		307-55-1	ND	0.733	1.46	1.96		B1D0136	21-Apr-21	0.256 L	22-Apr-21 21:29	1
PFTrDA		72629-94-8	ND	0.733	1.46	1.96		B1D0136	21-Apr-21	0.256 L	22-Apr-21 21:29	1
11CI-PF3OUdS		763051-92-9	ND	0.733	1.46	1.96		B1D0136	21-Apr-21	0.256 L	22-Apr-21 21:29	1
PFTeDA		376-06-7	ND	0.733	1.46	1.96		B1D0136	21-Apr-21	0.256 L	22-Apr-21 21:29	
Labeled Standar	ds	Type	% Recovery		Limits		Qualifiers	Batch	Extracted	Samp Size	Analyzed	Dilution
13C2-PFHxA		SURR	93.8		70 - 130			BID0136	21-Apr-21	0.256 L	22-Apr-21 21:29	
13C2-PFDA		SURR	116		70 - 130			B1D0136	21-Apr-21	0.256 L	22-Apr-21 21:29	
d5-EtFOSAA		SURR	99.1		70 - 130			B1D0136	21-Apr-21	0.256 L	22-Apr-21 21:29	
13C3-HFPO-DA		SURR	77.9		70 - 130			B1D0136	21-Apr-21	0.256 L	22-Apr-21 21:29	1

LOD - Limit of Detection LOQ - Limit of quantitation Results reported to the DL.

When reported, PFHxS, PFOA, PFOS, MeFOSAA and EtFOSAA include both linear and branched isomers. Only the linear isomer is reported for all other analytes.

Work Order 2104164 Page 19 of 338



Sample ID: V	VI-AF-1FB01-042	1									EPA Metho	d 537.1
Client Data Name: Project: Location:	CH2M Hill 9000NVT8 Drinking Water		Matrix: Date Coll		king Water Apr-21 14:03	Lab S	oratory Data Sample: Received:	2104164-1 16-Apr-21		Column:	BEH C18	
Analyte		CAS Number	Conc. (ng/L)	DL	LOD	LOQ	Qualifiers	Batch	Extracted	Samp Size	Analyzed	Dilution
PFBS	·	375-73-5	ND	0.736	1.47	1.96		BID0136	21-Apr-21	0.255 L	22-Apr-21 21:40	- 1
PFHxA		307-24-4	ND	0.736	1.47	1.96		B1D0136	21-Apr-21	0.255 L	22-Apr-21 21:40	1
HFPO-DA		13252-13-6	ND	0.736	1.47	1.96		B1D0136	21-Apr-21	0.255 L	22-Apr-21 21:40	1
PFHpA		375-85-9	ND	0.736	1.47	1.96		B1D0136	21-Apr-21	0.255 L	22-Apr-21 21:40	1
ADONA		919005-14-4	ND	0.736	1.47	1.96		B1D0136	21-Apr-21	0.255 L	22-Apr-21 21:40	1
PFHxS		355-46-∠	ND	0.736	1.47	1.96		B1D0136	21-Apr-21	0.255 L	22-Apr-21 21:40	ľ
PFOA		335-67-1	ND	0.736	1.47	1.96		B1D0136	21-Apr-21	0.255 L	22-Apr-21 21:40	1
PFNA		375-95-1	ND	0.736	1.47	1.96		B1D0136	21-Apr-21	0.255 L	22-Apr-21 21:40	17
PFOS		1763-23-1	ND	0.736	1.47	1.96		B1D0136	21-Apr-21	0.255 L	22-Apr-21 21:40	1
9CI-PF3ONS		756426-58-1	ND	0.736	1.47	1.96		B1D0136	21-Apr-21	0.255 L	22-Apr-21 21:40	12
PFDA		335-76-2	ND	0.736	1.47	1.96		B1D0136	21-Apr-21	0.255 L	22-Apr-21 21:40	1
MeFOSAA		2355-31-9	ND	0.736	1.47	1.96		B1D0136	21-Apr-21	0.255 L	22-Apr-21 21:40	1
EtFOSAA		2991-50-5	ND	0.736	1.47	1.96		B1D0136	21-Apr-21	0.255 L	22-Apr-21 21:40	1
PFUnA		2058-94-3	ND	0.736	1.47	1.96		B1D0136	21-Apr-21	0.255 L	22-Apr-21 21:40	1
PFDoA		307-55-1	ND	0.736	1.47	1.96		B1D0136	21-Apr-21	0.255 L	22-Apr-21 21:40	1
PFTrDA		72629-94-8	ND	0.736	1.47	1.96		B1D0136	21-Apr-21	0.255 L	22-Apr-21 21:40	1
11CI-PF3OUdS		763051-92-9	ND	0.736	1.47	1.96		B1D0136	21-Apr-21	0.255 L	22-Apr-21 21:40	1
PFTeDA		376-06-7	ND	0.736	1.47	1.96		B1D0136	21-Apr-21	0.255 L	22-Apr-21 21:40	1
Labeled Standar	rds	Type	% Recovery		Limits		Qualifiers	Batch	Extracted	Samp Size	Analyzed	Dilution
13C2-PFHxA		SURR	90.2		70 - 130			B1D0136	21-Apr-21	0.255 L	22-Apr-21 21:40	1
13C2-PFDA		SURR	112		70 - 130			B1D0136	21-Apr-21	0.255 L	22-Apr-21 21:40	1
d5-EtFOSAA		SURR	93.7		70 - 130			B1D0136	21-Apr-21	0.255 L	22-Apr-21 21:40	
13C3-HFPO-DA		SURR	76.8		70 - 130			B1D0136	21-Apr-21	0.255 L	22-Apr-21 21:40	1

LOD - Limit of Detection LOQ - Limit of quant tation Results reported to the DL.

When reported, PFHxS, PFOA, PFOS, MeFOSAA and EtFOSAA include both linear and branched isomers. Only the linear isomer is reported for all other analytes.

Work Order 2104164 Page 20 of 338



Sample ID: W	/I-AF-1RW40-04	21									EPA Metho	d 537.1
Client Data Name: Project: Location:	CH2M Hill 9000NVT8 Drinking Water		Matrix: Date Coll		rinking Water 3-Apr-21 15:03	Lab S	Sample: Received:	2104164-1 16-Apr-21		Column:	BEH C18	
Analyte		CAS Number	Conc. (ng/L)	DL	LOD	LOQ	Qualifiers	Batch	Extracted	Samp Size	Analyzed	Dilution
PFBS	1334	375-73-5	1.15	0.726	1.45	1.94	J	B1D0136	21-Apr-21	0.258 L	22-Apr-21 21:51	1
PFHxA		307-24-4	0.913	0.726	1.45	1.94	J	B1D0136	21-Apr-21	0.258 L	22-Apr-21 21:51	1
HFPO-DA		13252-13-6	ND	0.726	1.45	1.94		B1D0136	21-Apr-21	0.258 L	22-Apr-21 21:51	1
PFHpA		375-85-9	ND	0.726	1.45	1.94		B1D0136	21-Apr-21	0.258 L	22-Apr-21 21:51	1
ADONA		919005-14-4	ND	0.726	1.45	1.94		B1D0136	21-Apr-21	0.258 L	22-Apr-21 21:51	1
PFHxS		355-46-4	6.51	0.726	1.45	1.94		B1D0136	21-Apr-21	0.258 L	22-Apr-21 21:51	t
PFOA		335-67-1	3.24	0.726	1.45	1.94		B1D0136	21-Apr-21	0.258 L	22-Apr-21 21:51	1
PFNA		375-95-1	ND	0.726	1.45	1.94		B1D0136	21-Apr-21	0.258 L	22-Apr-21 21:51	1
PFOS		1763-23-1	3.91	0.726	1.45	1.94		B1D0136	21-Apr-21	0.258 L	22-Apr-21 21:51	1
9CI-PF3ONS		756426-58-1	ND	0.726	1.45	1.94		B1D0136	21-Apr-21	0.258 L	22-Apr-21 21:51	1
PFDA		335-76-2	ND	0.726	1.45	1.94		B1D0136	21-Apr-21	0.258 L	22-Apr-21 21:51	1
MeFOSAA		2355-31-9	ND	0.726	1.45	1.94		B1D0136	21-Apr-21	0.258 L	22-Apr-21 21:51	1
EtFOSAA		2991-50-6	ND	0.726	1.45	1.94		B1D0136	21-Apr-21	0.258 L	22-Apr-21 21:51	1
PFUnA		2058-94-3	ND	0.726	1.45	1.94		B1D0136	21-Apr-21	0.258 L	22-Apr-21 21:51	1
PFDoA		307-55-1	ND	0.726	1.45	1.94		B1D0136	21-Apr-21	0.258 L	22-Apr-21 21:51	1
PFTrDA		72629-94-8	ND	0.726	1.45	1.94		B1D0136	21-Apr-21	0.258 L	22-Apr-21 21:51	1
11CI-PF3OUdS		763051-92-9	ND	0.726	1,45	1.94		B1D0136	21-Арг-21	0.258 L	22-Apr-21 21:51	1
PFTeDA		376-06-7	ND	0.726	1.45	1.94		B1D0136	21-Apr-21	0.258 L	22-Apr-21 21:51	1
Labeled Standar	ds	Type	% Recovery		Limits		Qualifiers	Batch	Extracted	Samp Size	Analyzed	Dilution
13C2-PFHxA		SURR	95.6		70 - 130			B1D0136	21-Apr-21	0.258 L	22-Apr-21 21:51	1
13C2-PFDA		SURR	109		70 - 130			B1D0136		0.258 L	22-Apr-21 21:51	1
d5-EtFOSAA		SURR	76.9		70 - 130				21-Apr-21	0.258 L	22-Арг-21 21:51	1
13C3-HFPO-DA		SURR	79.6		70 - 130			B1D0136	21-Apr-21	0.258 L	22-Apr-21 21:51	11

LOD - Limit of Detection LOQ - Limit of quantitation Results reported to the DL.

When reported, PFHxS, PFOA, PFOS, MeFOSAA and EtFOSAA include both linear and branched isomers. Only the linear isomer is reported for all other analytes.

Work Order 2104164 Page 21 of 338



Sample ID: WI	-AF-1FB40-042	1									EPA Metho	d 537.1
Project:	CH2M Hill 9000NVT8 Drinking Water		Matrix: Date Coll		inking Water -Apr-21 15:05	Lab S	oratory Data Sample: Received:	2104164-1 16-Apr-21	_	Column:	BEH C18	
Analyte	Dimens water	CAS Number	Conc. (ng/L)	DL	LOD	LOQ	Qualifiers	Batch	Extracted	Samp Size	Analyzed	Dilution
PFBS		375-73-5	ND	0.736	1.47	1.96		B1D0136	21-Apr-21	0.255 L	22-Apr-21 22:02	1
PFHxA		307-24-4	ND	0.736	1.47	1.96		B1D0136	21-Apr-21	0.255 L	22-Apr-21 22:02	
HFPO-DA		13252-13-6	ND	0.736	1.47	1.96		B1D0136	21-Apr-21	0.255 L	22-Apr-21 22:02	
PFHpA		375-85-9	ND	0.736	1.47	1.96		B1D0136	21-Apr-21	0.255 L	22-Apr-21 22:02	1
ADONA		919005-14-4	ND	0.736	1.47	1.96		B1D0136	21-Apr-21	0.255 L	22-Apr-21 22:02	1
PFHxS		355-46-4	ND	0.736	1.47	1.96		B1D0136	21-Apr-21	0.255 L	22-Арг-21 22:02	E
PFOA		335-67-1	ND	0.736	1.47	1.96		B1D0136	21-Apr-21	0.255 L	22-Apr-21 22:02	1
PFNA		375-95-1	ND	0.736	1.47	1.96		B1D0136	21-Apr-21	0.255 L	22-Apr-21 22:02	1
PFOS		1763-23-1	ND	0.736	1.47	1.96		B1D0136	21-Apr-21	0.255 L	22-Apr-21 22:02	1
9CI-PF3ONS		756426-58-1	ND	0.736	1.47	1.96		B1D0136	21-Apr-21	0.255 L	22-Apr-21 22:02	L
PFDA		335-76-2	ND	0.736	1.47	1.96		B1D0136	21-Apr-21	0.255 L	22-Apr-21 22:02	1
MeFOSAA		2355-31-9	ND	0.736	1.47	1.96		B1D0136	21-Apr-21	0.255 L	22-Apr-21 22:02	I
EtFOSAA		2991-50-5	ND	0.736	1.47	1.96		B1D0136	21-Apr-21	0.255 L	22-Apr-21 22:02	1
PFUnA		2058-94-3	ND	0.736	1.47	1.96		B1D0136	21-Apr-21	0.255 L	22-Apr-21 22:02	1
PFDoA		307-55-1	ND	0.736	1.47	1.96		B1D0136	21-Apr-21	0.255 L	22-Apr-21 22:02	1
PFTrDA		72629-94-8	ND	0.736	1.47	1.96		B1D0136	21-Apr-21	0.255 L	22-Apr-21 22:02	1
11Cl-PF3OUdS		763051-92-9	ND	0.736	1.47	1.96		B1D0136	21-Apr-21	0.255 L	22-Apr-21 22:02	1
PFTeDA		376-06-7	ND	0.736	1.47	1.96		B1D0136	21-Apr-21	0.255 L	22-Apr-21 22:02	E
Labeled Standard	s	Type	% Recovery		Limits		Qualifiers	Batch	Extracted	Samp Size	Analyzed	Dilution
13C2-PFHxA		SURR	96.6		70 - 130			B1D0136	21-Apr-21	0.255 L	22-Apr-21 22:02	1
13C2-PFDA		SURR	111		70 - 130			B1D0136	21-Apr-21	0.255 L	22-Apr-21 22:02	
d5-EtFOSAA		SURR	93.5		70 - 130			B1D0136	21-Apr-21	0.255 L	22-Apr-21 22:02	
13C3-HFPO-DA		SURR	81.5		70 - 130			B1D0136	21-Apr-21	0.255 L	22-Apr-21 22:02	1

LOD - Limit of Detection LOQ - Limit of quant tation Results reported to the DL.

When reported, PFHxS, PFOA, PFOS, MeFOSAA and EtFOSAA include both linear and branched isomers. Only the linear isomer is reported for all other analytes.

Work Order 2104164 Page 22 of 338



Sample ID: W	/I-AF-3RW41-042	21									EPA Metho	d 537.1
Client Data Name: Project: Location:	CH2M Hill 9000NVT8 Drinking Water		Matrix: Date Coll		king Water Apr-21 16:07	Lab S	Sample: Received:	2104164-1 16-Apr-21		Column:	BEH C18	
Analyte	Dimming water	CAS Number	Conc. (ng/L)	DL	LOD	LOQ	Qualifiers	Batch	Extracted	Samp Size	Analyzed	Dilution
PFBS	-1129	375-73-5	53.6	0.733	1.46	1.95		B1D0136	21-Арг-21	0.256 L	22-Арг-21 22:13	1
PFHxA		307-24-4	12.5	0.733	1.46	1.95		B1D0136	21-Apr-21	0.256 L	22-Apr-21 22:13	1
HFPO-DA		13252-13-6	ND	0.733	1.46	1.95		B1D0136	21-Apr-21	0.256 L	22-Apr-21 22:13	1
PFHpA		375-85-9	2.84	0.733	1.46	1.95		B1D0136	21-Apr-21	0.256 L	22-Apr-21 22:13	1
ADONA		919005-14-4	ND	0.733	1.46	1.95		B1D0136	21-Apr-21	0.256 L	22-Apr-21 22:13	1
PFHxS		355-46-4	60.1	0.733	1.46	1.95		B1D0136	21-Apr-21	0.256 L	22-Apr-21 22:13	1
PFOA		335-67-1	4.68	0.733	1.46	1.95		B1D0136	21-Apr-21	0.256 L	22-Apr-21 22:13	1
PFNA		375-95-1	ND	0.733	1.46	1.95		B1D0136	21-Apr-21	0.256 L	22-Apr-21 22:13	515
PFOS		1763-23-1	17.7	0.733	1.46	1.95		B1D0136	21-Apr-21	0.256 L	22-Apr-21 22:13	- 1
9CI-PF3ONS		756426-58-1	ND	0.733	1.46	1.95		B1D0136	21-Apr-21	0.256 L	22-Apr-21 22:13	1
PFDA		335-76-2	ND	0.733	1.46	1.95		B1D0136	21-Apr-21	0.256 L	22-Apr-21 22:13	1
MeFOSAA		2355-31-9	ND	0.733	1.46	1.95		B1D0136	21-Apr-21	0.256 L	22-Apr-21 22:13	I
EtFOSAA		2991-50-6	ND	0.733	1.46	1.95		B1D0136	21-Apr-21	0.256 L	22-Apr-21 22:13	1
PFUnA		2058-94-8	ND	0.733	1.46	1.95		B1D0136	21-Apr-21	0.256 L	22-Apr-21 22:13	1.
PFDoA		307-55-1	ND	0.733	1.46	1.95		B1D0136	21-Apr-21	0.256 L	22-Apr-21 22:13	1
PFTrDA		72629-94-8	ND	0.733	1.46	1.95		B1D0136	21-Apr-21	0.256 L	22-Apr-21 22:13	1
11CI-PF3OUdS		763051-92-9	ND	0.733	1.46	1.95		B1D0136	21-Apr-21	0.256 L	22-Apr-21 22:13	1
PFTeDA		376-06-7	ND	0.733	1.46	1.95		B1D0136	21-Apr-21	0.256 L	22-Apr-21 22:13	1
Labeled Standar	rds	Туре	% Recovery		Limits		Qualifiers	Batch	Extracted	Samp Size	Analyzed	Dilution
13C2-PFHxA		SURR	92.5		70 - 130			B1D0136	21-Apr-21	0.256 L	22-Apr-21 22:13	1
13C2-PFDA		SURR	105		70 - 130			B1D0136	21-Apr-21	0.256 L	22-Apr-21 22:13	1
d5-EtFOSAA		SURR	74.9		70 - 130			B1D0136		0.256 L	22-Арг-21 22:13	1
13C3-HFPO-DA		SURR	77.8		70 - 130			B1D0136	21-Apr-21	0.256 L	22-Apr-21 22:13	1

LOD - Limit of Detection LOQ - Limit of quantitation Results reported to the DL.

When reported, PFHxS, PFOA, PFOS, MeFOSAA and EtFOSAA include both linear and branched isomers. Only the linear isomer is reported for all other analytes.

Work Order 2104164 Page 23 of 338



Sample ID: WI	-AF-3RW41P-0	121									EPA Metho	d 537.1
Project:	CH2M Hill 9000NVT8 Drinking Water		Matrix: Date Colle		inking Water -Apr-21 16:09	Lab S	oratory Data Sample: Received:	2104164-1 16-Apr-21	-	Column:	BEH C18	
Analyte		CAS Number	Conc. (ng/L)	DL	LOD	LOQ	Qualifiers	Batch	Extracted	Samp Size	Analyzed	Dilution
PFBS		375-73-5	55.3	0.704	1.41	1.88		B1D0136	21-Apr-21	0.266 L	22-Apr-21 22:24	1
PFHxA		307-24-4	12.6	0.704	1.41	1.88		B1D0136	21-Apr-21	0.266 L	22-Apr-21 22:24	1
HFPO-DA		13252-13-6	ND	0.704	1.41	1.88		B1D0136	21-Apr-21	0.266 L	22-Apr-21 22:24	1
PFHpA		375-85-9	2.84	0.704	1.41	1.88		B1D0136	21-Apr-21	0.266 L	22-Apr-21 22:24	1
ADONA		919005-14-4	ND	0.704	1.41	1.88		B1D0136	21-Apr-21	0.266 L	22-Арг-21 22:24	1
PFHxS		355-46-4	60.2	0.704	1.41	1.88		B1D0136	21-Apr-21	0.266 L	22-Арг-21 22:24	17
PFOA		335-67-1	4.80	0.704	1.41	1.88		B1D0136	21-Apr-21	0.266 L	22-Apr-21 22:24	1
PFNA		375-95-1	ND	0.704	1.41	1.88		B1D0136	21-Apr-21	0.266 L	22-Apr-21 22:24	1
PFOS		1763-23-1	17.5	0.704	1.41	1.88		B1D0136	21-Apr-21	0.266 L	22-Apr-21 22:24	1
9CI-PF3ONS		756426-58-1	ND	0.704	1.41	1.88		B1D0136	21-Apr-21	0.266 L	22-Apr-21 22:24	1
PFDA		335-76-2	ND	0.704	1.41	1.88		B1D0136	21-Apr-21	0,266 L	22-Apr-21 22:24	1
MeFOSAA		2355-31-9	ND	0.704	1.41	1.88		B1D0136	21-Apr-21	0.266 L	22-Apr-21 22:24	1
EtFOSAA		2991-50-6	ND	0.704	1.41	1.88		B1D0136	21-Apr-21	0.266 L	22-Apr-21 22:24	1
PFUnA		2058-94-8	ND	0.704	1.41	1.88		B1D0136	21-Apr-21	0.266 L	22-Apr-21 22:24	1
PFDoA		307-55-1	ND	0.704	1.41	1.88		B1D0136	21-Apr-21	0.266 L	22-Apr-21 22:24	1
PFTrDA		72629-94-8	ND	0.704	1.41	1.88		B1D0136	21-Apr-21	0.266 L	22-Apr-21 22:24	1
11Cl-PF3OUdS		763051-92-9	ND	0.704	1.41	1.88		B1D0136	21-Apr-21	0.266 L	22-Apr-21 22:24	1
PFTeDA		376-06-7	ND	0.704	1.41	1.88		B1D0136	21-Apr-21	0.266 L	22-Apr-21 22:24	_ 1
Labeled Standards	s	Type	% Recovery		Limits		Qualifiers	Batch	Extracted	Samp Size	Analyzed	Dilution
13C2-PFHxA		SURR	93.3		70 - 130			BID0136	21-Apr-21	0.266 L	22-Apr-21 22:24	1
13C2-PFDA		SURR	105		70 - 130			B1D0136	21-Apr-21	0.266 L	22-Apr-21 22:24	
d5-EtFOSAA		SURR	70.7		70 - 130			B1D0136	21-Apr-21	0.266 L	22-Apr-21 22:24	
13C3-HFPO-DA		SURR	78.5		70 - 130			B1D0136	21-Apr-21	0.266 L	22-Apr-21 22:24	1

LOD - Limit of Detection LOQ - Limit of quantitation Results reported to the DL.

When reported, PFHxS, PFOA, PFOS, MeFOSAA and EtFOSAA include both linear and branched isomers. Only the linear isomer is reported for all other analytes.



Sample ID: V	WI-AF-3FB41-042	1									EPA Metho	d 537.1
Client Data Name: Project:	CH2M Hill 9000NVT8		Matrix: Date Coll		Drinking Water 13-Apr-21 16:11	Lab :	oratory Data Sample: Received:	2104164-1 16-Apr-21		Column	вен С18	
Location:	Drinking Water		C (/I)	DI	LOD	100	Qualifiers	Batch	Extracted	Samp Size	Analyzad	Dilution
Analyte		CAS Number	Conc. (ng/L)	DL	LOD	LOQ	Qualifiers	Daten	Extracted		Analyzed	
PFBS		375-73-5	ND	0.741	1.48	1.98		B1D0136		0.253 L	22-Apr-21 22:35	
PFHxA		307-24-4	ND	0.741	1.48	1.98		B1D0136	•	0.253 L	22-Apr-21 22:35	
HFPO-DA		13252-13-6	ND	0.741	1.48	1.98		BID0136	21-Apr-21	0.253 L	22-Apr-21 22:35	1
PFHpA		375-85-9	ND	0.741	1.48	1.98		B1D0136	21-Apr-21	0.253 L	22-Apr-21 22:35	1
ADONA		919005-14-4	ND	0.741	1.48	1.98		B1D0136	21-Apr-21	0.253 L	22-Apr-21 22:35	1
PFHxS		355-46-4	ND	0.741	1.48	1.98		B1D0136	21-Apr-21	0.253 L	22-Apr-21 22:35	1
PFOA		335-67-1	ND	0.741	1.48	1.98		B1D0136	21-Apr-21	0.253 L	22-Apr-21 22:35	1
PFNA		375-95-1	ND	0.741	1.48	1.98		B1D0136	21-Apr-21	0.253 L	22-Apr-21 22:35	1
PFOS		1763-23-1	ND	0.741	1.48	1.98		B1D0136	21-Apr-21	0.253 L	22-Apr-21 22:35	1
9CI-PF3ONS		756426-58-1	ND	0.741	1.48	1.98		B1D0136	21-Apr-21	0.253 L	22-Apr-21 22:35	1
PFDA		335-76-2	ND	0.741	1.48	1.98		B1D0136	21-Apr-21	0.253 L	22-Apr-21 22:35	1
MeFOSAA		2355-31-9	ND	0.741	1.48	1.98		B1D0136	21-Apr-21	0.253 L	22-Apr-21 22:35	1
EtFOSAA		2991-50-6	ND	0.741	1.48	1.98		B1D0136	21-Apr-21	0.253 L	22-Apr-21 22:35	1
PFUnA		2058-94-3	ND	0.741	1.48	1.98		B1D0136	21-Apr-21	0.253 L	22-Apr-21 22:35	1
PFDoA		307-55-1	ND	0.741	1.48	1.98		B1D0136	21-Apr-21	0.253 L	22-Apr-21 22:35	1
PFTrDA		72629-94-8	ND	0.741	1.48	1.98		B1D0136	21-Apr-21	0.253 L	22-Apr-21 22:35	1
11CI-PF3OUdS		763051-92-9	ND	0.741	1.48	1.98		B1D0136	21-Apr-21	0.253 L	22-Apr-21 22:35	1
PFTeDA		376-06-7	ND	0.741	1.48	1.98		B1D0136	21-Apr-21	0.253 L	22-Apr-21 22:35	1
Labeled Standa	ards	Type	% Recovery		Limits		Qualifiers	Batch	Extracted	Samp Size	Analyzed	Dilution
13C2-PFHxA		SURR	96.3		70 - 130			B1D0136	21-Apr-21	0.253 L	22-Apr-21 22:35	1
13C2-PFDA		SURR	114		70 - 130			B1D0136	21-Apr-21	0.253 L	22-Apr-21 22:35	1
d5-EtFOSAA		SURR	93.6		70 - 130			B1D0136	21-Apr-21	0.253 L	22-Apr-21 22:35	1
13C3-HFPO-DA	A	SURR	77.9		70 - 130			B1D0136	21-Apr-21	0.253 L	22-Apr-21 22:35	1

LOD - Limit of Detection LOQ - Limit of quantitation Results reported to the DL.

When reported, PFHxS, PFOA, PFOS, MeFOSAA and EtFOSAA include both linear and branched isomers. Only the linear isomer is reported for all other analytes.

res sizhizi

Work Order 2104164 Page 25 of 338



Sample ID: V	WI-CV-1RW27-04	21		=							EPA Metho	d 537.1
Client Data Name: Project: Location:	CH2M Hill 9000NVT8 Drinking Water		Matrix: Date Coll		Drinking Water 14-Apr-21 08:16	Lab S	Sample: Received:	2104164-1 16-Apr-21		Column:	BEH C18	
Analyte		CAS Number	Conc. (ng/L)	DL	LOD	LOQ	Qualifiers	Batch	Extracted	Samp Size	Analyzed	Dilution
PFBS		375-73-5	ND	0.717	1.43	1.91		B1D0136	21-Apr-21	0.262 L	22-Apr-21 23:20	1
PFHxA		307-24-4	1.87	0.717	1.43	1.91	J	B1D0136	21-Apr-21	0.262 L	22-Apr-21 23:20	1
HFPO-DA		13252-13-6	ND	0.717	1.43	1.91		B1D0136	21-Apr-21	0.262 L	22-Apr-21 23:20	1
PFHpA		375-85-9	ND	0.717	1.43	1.91		B1D0136	21-Apr-21	0.262 L	22-Apr-21 23:20	1
ADONA		919005-14-4	ND	0.717	1.43	1.91		B1D0136	21-Apr-21	0.262 L	22-Apr-21 23:20	1
PFHxS		355-46-4	ND	0.717	1.43	1.91		B1D0136	21-Apr-21	0.262 L	22-Apr-21 23:20	1
PFOA		335-67-1	ND	0.717	1.43	1.91		B1D0136	21-Apr-21	0.262 L	22-Apr-21 23:20	1
PFNA		375-95-1	ND	0.717	1.43	1.91		B1D0136	21-Apr-21	0.262 L	22-Apr-21 23:20	1
PFOS		1763-23-1	ND	0.717	1.43	1.91		B1D0136	21-Apr-21	0.262 L	22-Apr-21 23:20	1
9CI-PF3ONS		756426-58-1	ND	0.717	1.43	1.91		B1D0136	21-Apr-21	0.262 L	22-Apr-21 23:20	1
PFDA		335-76-2	ND	0.717	1.43	1.91		B1D0136	21-Apr-21	0.262 L	22-Apr-21 23:20	1
MeFOSAA		2355-31-9	ND	0.717	1.43	1.91		B1D0136	21-Apr-21	0.262 L	22-Арг-21 23:20	1
EtFOSAA		2991-50-6	ND	0.717	1.43	1.91		B1D0136	21-Apr-21	0.262 L	22-Apr-21 23:20	1
PFUnA		2058-94-3	ND	0.717	1.43	1.91		B1D0136	21-Apr-21	0.262 L	22-Арг-21 23:20	1
PFDoA		307-55-1	ND	0.717	1.43	1.91		B1D0136	21-Apr-21	0.262 L	22-Apr-21 23:20	1
PFTrDA		72629-94-8	ND	0.717	1.43	1.91		B1D0136	21-Apr-21	0.262 L	22-Apr-21 23:20	1
11CI-PF3OUdS		763051-92-9	ND	0.717	1.43	1.91		B1D0136	21-Apr-21	0.262 L	22-Apr-21 23:20	1
PFTeDA		376-06-7	ND	0.717	1.43	1.91		B1D0136	21-Apr-21	0.262 L	22-Apr-21 23:20	
Labeled Standa	ırds	Type	% Recovery		Limits		Qualifiers	Batch	Extracted	Samp Size	Analyzed	Dilution
13C2-PFHxA		SURR	94.1		70 - 130			B1D0136	21-Apr-21	0.262 L	22-Apr-21 23:20	
13C2-PFDA		SURR	112		70 - 130			B1D0136	21-Apr-21	0.262 L	22-Apr-21 23:20	
d5-EtFOSAA		SURR	90.9		70 - 130			B1D0136		0.262 L	22-Apr-21 23:20	
13C3-HFPO-DA		SURR	78.7		70 - 130			B1D0136	21-Apr-21	0.262 L	22-Apr-21 23:20	1

LOD - Limit of Detection LOQ - Limit of quantitation Results reported to the DL.

When reported, PFHxS, PFOA, PFOS, MeFOSAA and EtFOSAA include both linear and branched isomers. Only the linear isomer is reported for all other analytes.

Work Order 2104164 Page 26 of 338



Sample ID: WI	I-CV-1FB27-042	1									EPA Metho	d 537.1
Client Data Name: Project: Location:	CH2M Hill 9000NVT8 Drinking Water		Matrix: Date Colle		rinking Water 4-Apr-21 08:18	Lab S	oratory Data Sample: Received:	2104164-1 16-Apr-21		Column:	BEH C18	
Analyte		CAS Number	Conc. (ng/L)	DL	LOD	LOQ	Qualifiers	Batch	Extracted	Samp Size	Analyzed	Dilution
PFBS	V-3-4	375-73-5	ND	0.741	1.48	1.98		B1D0136	21-Apr-21	0.253 L	22-Apr-21 23:31	1
PFHxA		307-24-4	ND	0.741	1.48	1.98		B1D0136	21-Арг-21	0.253 L	22-Apr-21 23:31	1
HFPO-DA		13252-13-6	ND	0.741	1.48	1.98		B1D0136	21-Apr-21	0.253 L	22-Арг-21 23:31	_ 1
PFHpA		375-85-9	ND	0.741	1.48	1.98		B1D0136	21-Apr-21	0.253 L	22-Apr-21 23:31	1
ADONA		919005-14-4	ND	0.741	1.48	1.98		B1D0136	21-Apr-21	0.253 L	22-Apr-21 23:31	1
PFHxS		355-46-4	ND	0.741	1.48	1.98		B1D0136	21-Apr-21	0.253 L	22-Apr-21 23:31	1
PFOA		335-67-1	ND	0.741	1.48	1.98		B1D0136	21-Apr-21	0.253 L	22-Apr-21 23:31	1
PFNA		375-95-1	ND	0.741	1.48	1.98		B1D0136	21-Apr-21	0.253 L	22-Apr-21 23:31	1
PFOS		1763-23-1	ND	0.741	1.48	1.98		B1D0136	21-Apr-21	0.253 L	22-Apr-21 23:31	1
9CI-PF3ONS		756426-58-1	ND	0.741	1.48	1.98		B1D0136	21-Apr-21	0.253 L	22-Apr-21 23:31	1
PFDA		335-76-2	ND	0.741	1.48	1.98		B1D0136	21-Apr-21	0.253 L	22-Apr-21 23:31	1
MeFOSAA		2355-31-9	ND	0.741	1.48	1.98		B1D0136	21-Apr-21	0.253 L	22-Apr-21 23:31	1
EtFOSAA		2991-50-6	ND	0.741	1.48	1.98		B1D0136	21-Apr-21	0.253 L	22-Apr-21 23:31	1
PFUnA		2058-94-8	ND	0.741	1.48	1.98		B1D0136	21-Apr-21	0.253 L	22-Apr-21 23:31	
PFDoA		307-55-1	ND	0.741	1.48	1.98		B1D0136	21-Apr-21	0.253 L	22-Apr-21 23:31	1
PFTrDA		72629-94-8	ND	0.741	1.48	1.98		B1D0136	21-Apr-21	0.253 L	22-Apr-21 23:31	1
11CI-PF3OUdS		763051-92-9	ND	0.741	1.48	1.98		B1D0136	21-Apr-21	0.253 L	22-Арг-21 23:31	1
PFTeDA		376-06-7	ND	0.741	1.48	1.98		B1D0136	21-Apr-21	0.253 L	22-Apr-21 23:31	
Labeled Standard	ls	Type	% Recovery		Limits		Qualifiers	Batch	Extracted	Samp Size	Analyzed	Dilution
13C2-PFHxA		SURR	97.5		70 - 130			B1D0136	21-Apr-21	0.253 L	22-Apr-21 23:31	
13C2-PFDA		SURR	121		70 - 130			B1D0136	21-Apr-21	0.253 L	22-Apr-21 23:31	
d5-EtFOSAA		SURR	100		70 - 130			B1D0136	21-Apr-21	0.253 L	22-Apr-21 23:31	
13C3-HFPO-DA		SURR	83.9		70 - 130			B1D0136	21-Apr-21	0.253 L	22-Apr-21 23:31	1

LOD - Limit of Detection LOQ - Limit of quantitation Results reported to the DL.

When reported, PFHxS, PFOA, PFOS, MeFOSAA and EtFOSAA include both linear and branched isomers. Only the linear isomer is reported for all other analytes.

Work Order 2104164 Page 27 of 338



DATA VALIDATION SUMMARY REPORT NAS WHIDBEY ISLAND, WASHINGTON

Client: CH2M HILL, Inc., Corvallis, Oregon

SDG: 2104165

Laboratory: Vista Analytical Laboratory, El Dorado Hills, California

Site: NAS Whidbey Island, Residential Wells, CTO-4384, Washington

Date: May 26, 2021

		PFAS	
EDS ID	Client Sample ID	Laboratory Sample ID	Matrix
1	WI-CV-1RW25-0421	2104165-01	Water
2	WI-CV-1FB25-0421	2104165-02	Water
3	WI-CV-1RW26-0421	2104165-03	Water
4	WI-CV-1RW26P-0421	2104165-04	Water
5	WI-CV-1FB26-0421	2104165-05	Water
6	WI-CV-1RW23-0421	2104165-06	Water
7	WI-CV-1FB23-0421	2104165-07	Water
8	WI-CV-1RW22-0421	2104165-08	Water
9	WI-CV-1FB22-0421	2104165-09	Water
10	WI-CV-1RW67-0421	2104165-10	Water
10MS	WI-CV-1RW67-0421MS	2104165-10MS	Water
10MSD	WI-CV-1RW67-0421MSD	2104165-10MSD	Water
11	WI-CV-1FB67-0421	2104165-11	Water
12	WI-CV-1RW40-0421	2104165-12	Water
13	WI-CV-1FB40-0421	2104165-13	Water
14	WI-CV-3RW10-0421	2104165-14	Water
15	WI-CV-3FB10-0421	2104165-15	Water

A Stage 2B/4 data validation was performed on the analytical data for eight water samples and seven aqueous field blank samples collected on April 14, 2021 by CH2M Hill at the NAS Whidbey Island site in Washington. The samples were analyzed under the EPA Method "Determination of Selected Perfluorinated Alkyl Acids in Drinking Water by Solid Phase Extraction and Liquid Chromatography/Tandem Mass Spectrometry (LC/MS/MS)".

Specific method references are as follows:

Analysis Method References
PFAS USEPA Method 537.1

The data have been validated according to the protocols and quality control (QC) requirements of the analytical method, the Final Sampling and Analysis Plan Investigation of Per- and Polyfluoroalkyl Substances in Off-Base Drinking Water Ault Field, Area 6, and Outlying Landing Field Coupeville, Naval Air Station Whidbey Island, April, 2020, Field Change Request (FCR) No. 1,

September 2020, FCR No. 2, November 2020, and the DoD Final General Data Validation Guidelines, November 2019, and the USEPA Data Review and Validation Guidelines as follows:

- The USEPA "Data Review and Validation Guidelines for Perfluoroalkyl Substances (PFASs) Analyzed Using EPA Method 537," November 2018;
- and the reviewer's professional judgment.

The following data quality indicators were reviewed for this report:

Organics

- Date Completeness, Case Narrative & Custody Documentation
- Holding times
- Liquid Chromatography/Mass Spectrometry (LC/MS) Tuning
- Initial and continuing calibration summaries
- Method blank and field QC blank contamination
- Surrogate Spike recoveries
- Matrix Spike/Matrix Spike Duplicate (MS/MSD) recoveries
- Laboratory Control Sample/Laboratory Control Sample Duplicate (LCS/LCSD) recoveries
- Internal standard area and retention time summary forms
- Target Compound Identification
- Compound Quantitation
- Field Duplicate sample precision

A Stage 2B/4 data validation was performed with this review including a recalculation of 100% of the detected results in the samples.

Data Usability Assessment

There were no serious deficiencies of data.

The data are acceptable for the intended purposes. There were no qualifications.

Perfluorinated Alkyl Substances (PFAS)

Data Completeness, Case Narrative & Custody Documentation

• The case narrative and chain-of-custody documentation were included in the data package as required. All criteria were met.

Holding Times

• All samples were extracted within 14 days for water samples and analyzed within 28 days.

LC/MS Tuning

All criteria were met.

Initial Calibration

• All relative standard deviation (%RSD) and/or correlation coefficients criteria were met.

Continuing Calibration

• All percent difference (%D) and RRF criteria were met.

Method Blank

• The method blanks were free of contamination.

Field QC Blank

• Field QC sample results are summarized in the table below.

Blank ID	Compound	Conc. ng/L	Qualifier	Affected Samples
WI-CV-1FB25-0421	None - ND	T.	E#s	:#);
WI-CV-1FB26-0421	None - ND	=	æ.	3);
WI-CV-1FB23-0421	None - ND	н.	(Fe)	(B)
WI-CV-1FB22-0421	None - ND	-	5 4 3	(A)
WI-CV-1FB67-0421	None - ND	8		147
WI-CV-1FB40-0421	None - ND	2	(24)	(a)
WI-CV-3FB10-0421	None - ND	2	92	=

Surrogate Spike Recoveries

All samples exhibited acceptable surrogate %R values.

Matrix Spike/Matrix Spike Duplicate (MS/MSD) Recoveries

• The MS/MSD samples exhibited acceptable percent recoveries (%R) and RPD values.

Laboratory Control Samples (LCS)

• The LCS samples exhibited acceptable percent recoveries (%R).

Internal Standard (IS) Area Performance

• All internal standards met response and retention time (RT) criteria.

Target Compound Identification

• All mass spectra and quantitation criteria were met.

Compound Quantitation

• All criteria were met.

Field Duplicate Sample Precision

• Field duplicate samples are summarized below. The precision was acceptable.

Compound	WI-CV-1RW26-0421 ng/L	WI-CV-1RW26P-0421 ng/L	RPD	Qualifier
None	ND	ND	<u> </u>	200

Please contact the undersigned at (561) 475-2000 if you have any questions or need further information.

Signed:

Nancy Weaver Senior Chemist

Nancy Weaver Dated: 5/28/21

Qualifier	Definition
Ū	The analyte was not detected and was reported as less than the LOD or as defined by the customer. The LOD has been adjusted for any dilution or concentration of the sample.
J	The reported result was an estimated value with an unknown bias.
J+	The result was an estimated quantity, but the result may be biased high.
J-	The result was an estimated quantity, but the result may be biased low.
N	The analysis indicates the presence of an analyte for which there was presumptive evidence to make a "tentative identification."
NJ	The analyte has been "tentatively identified" or "presumptively" as present and the associated numerical value was the estimated concentration in the sample.
UJ	The analyte was not detected and was reported as less than the LOD or as defined by the customer. However, the associated numerical value is approximate.
X	The sample results (including non-detects) were affected by serious deficiencies in the ability to analyze the sample and to meet published method and project quality control criteria. The presence or absence of the analyte cannot be substantiated by the data provided. Acceptance or rejection of the data should be decided by the project team (which should include a project chemist), but exclusion of the data is recommended.



Sample ID: V	VI-CV-1RW25-04	21									EPA Metho	d 537.1
Client Data						Lab	oratory Data					
Name:	CH2M Hill		Matrix:	Drink	cing Water	Lab	Sample:	2104165-0	10	Column:	BEH C18	
Project:	9000NVT8		Date Colle	ected: 14-A	pr-21 08:31	Date	e Received:	16-Apr-21	09:58			
Location:	Drinking Water											
Analyte		CAS Number	Conc. (ng/L)	DL	LOD	LOQ	Qualifiers	Batch	Extracted	Samp Size	Analyzed	Dilution
PFBS	2 1 2 2 2	375-73-5	ND	0.732	1.46	1.95		B1D0138	24-Apr-21	0.256 L	26-Apr-21 12:41	1
PFHxA		307-24-4	ND	0.732	1.46	1.95		B1D0138	24-Арг-21	0.256 L	26-Apr-21 12:41	1
HFPO-DA		13252-13-6	ND	0.732	1.46	1.95		B1D0138	24-Apr-21	0.256 L	26-Apr-21 12:41	1
PFHpA		375-85-9	ND	0.732	1.46	1.95		B1D0138	24-Apr-21	0.256 L	26-Apr-21 12:41	1
ADONA		919005-14-4	ND	0.732	1.46	1.95		B1D0138	24-Apr-21	0.256 L	26-Apr-21 12:41	1
PFHxS		355-46-4	ND	0.732	1.46	1.95		B1D0138	24-Apr-21	0.256 L	26-Apr-21 12:41	1
PFOA		335-67-1	ND	0.732	1.46	1.95		B1D0138	24-Apr-21	0.256 L	26-Apr-21 12:41	1
PFNA		375-95-1	ND	0.732	1.46	1.95		B1D0138	24-Apr-21	0.256 L	26-Apr-21 12:41	1
PFOS		1763-23-1	ND	0.732	1.46	1.95		B1D0138	24-Apr-21	0.256 L	26-Apr-21 12:41	1
9CI-PF3ONS		756426-58-1	ND	0.732	1.46	1.95		B1D0138	24-Apr-21	0.256 L	26-Apr-21 12:41	1
PFDA		335-76-2	ND	0.732	1.46	1.95		B1D0138	24-Apr-21	0.256 L	26-Apr-21 12:41	1
MeFOSAA		2355-31-9	ND	0.732	1.46	1.95		B1D0138	24-Apr-21	0.256 L	26-Apr-21 12:41	1
EtFOSAA		2991-50-6	ND	0.732	1.46	1.95		B1D0138	24-Apr-21	0.256 L	26-Apr-21 12:41	1
PFUnA		2058-94-8	ND	0.732	1.46	1.95		B1D0138	24-Apr-21	0.256 L	26-Apr-21 12:41	1
PFDoA		307-55-1	ND	0.732	1.46	1.95		B1D0138	24-Apr-21	0.256 L	26-Apr-21 12:41	1
PFTrDA		72629-94-8	ND	0.732	1.46	1.95		B1D0138	24-Apr-21	0.256 L	26-Apr-21 12:41	1
11CI-PF3OUdS		763051-92-9	ND	0.732	1.46	1.95		B1D0138	24-Apr-21	0.256 L	26-Apr-21 12:41	1
PFTeDA		376-06-7	ND	0.732	1.46	1.95		B1D0138	24-Apr-21	0.256 L	26-Apr-21 12:41	1
Labeled Standa	rds	Туре	% Recovery		Limits		Qualifiers	Batch	Extracted	Samp Size	Analyzed	Dilution
13C2-PFHxA		SURR	98.5		70 - 130			B1D0138	24-Apr-21	0.256 L	26-Apr-21 12:41	1
13C2-PFDA		SURR	91.9		70 - 130			B1D0138	24-Apr-21	0.256 L	26-Apr-21 12:41	1
d5-EtFOSAA		SURR	75.2		70 - 130			B1D0138	24-Apr-21	0.256 L	26-Apr-21 12:41	1
13C3-HFPO-DA		SURR	102		70 - 130			B1D0138	24-Apr-21	0.256 L	26-Apr-21 12:41	1

LOD - Limit of Detection LOQ - Limit of quantitation Results reported to the DL.

When reported, PFHxS, PFOA, PFOS, MeFOSAA and EtFOSAA include both linear and branched isomers. Only the linear isomer is reported for all other analytes.

Work Order 2104165 Page 10 of 514



Sample ID: WI-CV	-1FB25-042	1									EPA Metho	d 537.1
Project: 9000	M Hill NVT8 king Water		Matrix: Date Coll		nking Water Apr-21 08:32	Lab :	oratory Data Sample: Received:	2104165-(16-Apr-21		Column	BEH C18	
Analyte		CAS Number	Conc. (ng/L)	DL	LOD	LOQ	Qualifiers	Batch	Extracted	Samp Size	Analyzed	Dilution
PFBS	59 - 1	375-73-5	ND	0.739	1.48	1.97		B1D0138	24-Apr-21	0.254 L	26-Apr-21 12:52	1
PFHxA		307-24-4	ND	0.739	1.48	1.97		B1D0138	24-Apr-21	0.254 L	26-Apr-21 12:52	1
HFPO-DA		13252-13-6	ND	0.739	1.48	1.97		B1D0138	24-Apr-21	0.254 L	26-Apr-21 12:52	1
PFHpA		375-85-9	ND	0.739	1.48	1.97		B1D0138	24-Apr-21	0.254 L	26-Apr-21 12:52	1
ADONA		919005-14-4	ND	0.739	1.48	1.97		B1D0138	24-Apr-21	0.254 L	26-Apr-21 12:52	1
PFHxS		355-46-4	ND	0.739	1.48	1.97		B1D0138	24-Арг-21	0.254 L	26-Apr-21 12:52	1
PFOA		335-67-1	ND	0.739	1.48	1.97		B1D0138	24-Apr-21	0.254 L	26-Арг-21 12:52	1
PFNA		375-95-1	ND	0.739	1.48	1.97		B1D0138	24-Apr-21	0.254 L	26-Apr-21 12:52	1
PFOS		1763-23-1	ND	0.739	1.48	1.97		B1D0138	24-Apr-21	0.254 L	26-Арг-21 12:52	1
9CI-PF3ONS		756426-58-1	ND	0.739	1.48	1.97		B1D0138	24-Apr-21	0.254 L	26-Apr-21 12:52	1
PFDA		335-76-2	ND	0.739	1.48	1.97		B1D0138	24-Apr-21	0.254 L	26-Арг-21 12:52	1
MeFOSAA		2355-31-9	ND	0.739	1.48	1.97		B1D0138	24-Apr-21	0.254 L	26-Apr-21 12:52	1
EtFOSAA		2991-50-6	ND	0.739	1.48	1.97		B1D0138	24-Apr-21	0.254 L	26-Apr-21 12:52	1
PFUnA		2058-94-8	ND	0.739	1.48	1.97		B1D0138	24-Apr-21	0.254 L	26-Apr-21 12:52	1
PFDoA		307-55-1	ND	0.739	1.48	1.97		B1D0138	24-Apr-21	0.254 L	26-Apr-21 12:52	1
PFTrDA		72629-94-8	ND	0.739	1.48	1.97		B1D0138	24-Apr-21	0.254 L	26-Apr-21 12:52	1
11CI-PF3OUdS		763051-92-9	ND	0.739	1.48	1.97		BID0138	24-Apr-21	0.254 L	26-Apr-21 12:52	1
PFTeDA		376-06-7	ND	0.739	1.48	1.97		B1D0138	24-Apr-21	0.254 L	26-Apr-21 12:52	1
Labeled Standards		Туре	% Recovery		Limits		Qualifiers	Batch	Extracted	Samp Size	Analyzed	Dilution
13C2-PFHxA		SURR	106		70 - 130			B1D0138	24-Apr-21	0.254 L	26-Apr-21 12:52	1
13C2-PFDA		SURR	102		70 - 130			B1D0138	24-Apr-21	0.254 L	26-Apr-21 12:52	1
d5-EtFOSAA		SURR	87.1		70 - 130			B1D0138	24-Apr-21	0.254 L	26-Apr-21 12:52	1
13C3-HFPO-DA		SURR	110		70 - 130			B1D0138	24-Apr-21	0.254 L	26-Apr-21 12:52	1

LOD - Limit of Detection LOQ - Limit of quantitation Results reported to the DL.

When reported, PFHxS, PFOA, PFOS, MeFOSAA and EtFOSAA include both linear and branched isomers. Only the linear isomer is reported for all other analytes.

per Stablas

Work Order 2104165 Page 11 of 514



Sample ID: W	I-CV-1RW26-04	21									EPA Metho	d 537.1
Client Data Name: Project: Location:	CH2M Hill 9000NVT8 Drinking Water	0.	Matrix: Drinking Water Date Collected: 14-Apr-21 08:4		-	Laboratory Data Lab Sample: Date Received:		2104165-0 16-Apr-21		Column	BEH C18	
Analyte		CAS Number	Conc. (ng/L)	DL	LOD	LOQ	Qualifiers	Batch	Extracted	Samp Size	Analyzed	Dilution
PFBS		375-73-5	ND	0.729	1.46	1.94	3	B1D0138	24-Apr-21	0.257 L	26-Apr-21 13:03	_1
PFHxA		307-24-4	ND	0.729	1.46	1.94		B1D0138	24-Apr-21	0.257 L	26-Apr-21 13:03	1
HFPO-DA		13252-13-6	ND	0.729	1.46	1.94		B1D0138	24-Арг-21	0.257 L	26-Apr-21 13:03	1
PFHpA		375-85-9	ND	0.729	1.46	1.94		B1D0138	24-Apr-21	0.257 L	26-Apr-21 13:03	1
ADONA		919005-14-4	ND	0.729	1.46	1.94		B1D0138	24-Apr-21	0.257 L	26-Арг-21 13:03	1
PFHxS		355-46-4	ND	0.729	1.46	1.94		B1D0138	24-Apr-21	0.257 L	26-Apr-21 13:03	1
PFOA		335-67-1	ND	0.729	1.46	1.94		B1D0138	24-Apr-21	0.257 L	26-Apr-21 13:03	1
PFNA		375-95-1	ND	0.729	1.46	1.94		B1D0138	24-Арг-21	0.257 L	26-Apr-21 13:03	1
PFOS		1763-23-1	ND	0.729	1.46	1.94		B1D0138	24-Apr-21	0.257 L	26-Apr-21 13:03	1
9CI-PF3ONS		756426-58-1	ND	0.729	1.46	1.94		B1D0138	24-Apr-21	0.257 L	26-Apr-21 13:03	1
PFDA		335-76-2	ND	0.729	1.46	1.94		B1D0138	24-Apr-21	0.257 L	26-Арт-21 13:03	1
MeFOSAA		2355-31-9	ND	0.729	1.46	1.94		B1D0138	24-Apr-21	0.257 L	26-Apr-21 13:03	1
EtFOSAA		2991-50-6	ND	0.729	1.46	1.94		B1D0138	24-Apr-21	0.257 L	26-Apr-21 13:03	1
PFUnA		2058-94-8	ND	0.729	1.46	1.94		B1D0138	24-Арт-21	0.257 L	26-Apr-21 13:03	1
PFDoA		307-55-1	ND	0.729	1.46	1.94	1.	B1D0138	24-Арт-21	0.257 L	26-Apr-21 13:03	1
PFTrDA		72629-94-8	ND	0.729	1.46	1.94		B1D0138	24-Apr-21	0.257 L	26-Apr-21 13:03	1
11Cl-PF3OUdS		763051-92-9	ND	0.729	1.46	1.94		B1D0138	24-Арт-21	0.257 L	26-Арг-21 13:03	1
PFTeDA		376-06-7	ND	0.729	1.46	1.94		B1D0138	24-Apr-21	0.257 L	26-Apr-21 13:03	1
Labeled Standard	is	Type	% Recovery		Limits		Qualifiers	Batch	Extracted	Samp Size	Analyzed	Dilution
13C2-PFHxA		SURR	103		70 - 130			B1D0138	24-Apr-21	0.257 L	26-Apr-21 13:03	1
13C2-PFDA		SURR	94.9		70 - 130			B1D0138	24-Apr-21	0.257 L	26-Apr-21 13:03	1
d5-EtFOSAA		SURR	80.7		70 - 130			B1D0138	24-Apr-21	0.257 L	26-Apr-21 13:03	1
13C3-HFPO-DA		SURR	108		70 - 130			B1D0138	24-Apr-21	0.257 L	26-Apr-21 13:03	1

LOD - Limit of Detection LOQ - Limit of quantitation Results reported to the DL.

When reported, PFHxS, PFOA, PFOS, MeFOSAA and EtFOSAA include both linear and branched isomers. Only the linear isomer is reported for all other analytes.

NW 5/26/21

Work Order 2104165 Page 12 of 514



Sample ID: WI-C	CV-1RW26P-0	421									EPA Metho	d 537.1
Project: 90	H2M Hill 000NVT8 rinking Water		Matrix: Date Coll		nking Water Apr-21 08:47	Lab S	oratory Data Sample: Received:	2104165-0 16-Apr-21		Column:	BEH C18	
Analyte		CAS Number	Conc. (ng/L)	DL	LOD	LOQ	Qualifiers	Batch	Extracted	Samp Size	Analyzed	Dilution
PFBS	all-all M-5	375-73-5	ND	0.747	1.49	1.99		B1D0138	24-Apr-21	0.251 L	26-Apr-21 13:15	1
PFHxA		307-24-4	ND	0.747	1.49	1.99		B1D0138	24-Арг-21	0.251 L	26-Apr-21 13:15	1
HFPO-DA		13252-13-6	ND	0.747	1.49	1.99		B1D0138	24-Apr-21	0.251 L	26-Арг-21 13:15	1
PFHpA		375-85-9	ND	0.747	1.49	1.99		B1D0138	24-Apr-21	0.251 L	26-Apr-21 13:15	1
ADONA		919005-14-4	ND	0.747	1.49	1.99		B1D0138	24-Apr-21	0.251 L	26-Apr-21 13:15	1
PFHxS		355-46-4	ND	0.747	1.49	1.99		B1D0138	24-Apr-21	0.251 L	26-Apr-21 13:15	1
PFOA		335-67-1	ND	0.747	1.49	1.99		B1D0138	24-Apr-21	0.251 L	26-Apr-21 13:15	1
PFNA		375-95-1	ND	0.747	1.49	1.99		B1D0138	24-Apr-21	0.251 L	26-Apr-21 13:15	10
PFOS		1763-23-1	ND	0.747	1.49	1.99		B1D0138	24-Apr-21	0.251 L	26-Apr-21 13:15	1
9CI-PF3ONS		756426-58-1	ND	0.747	1.49	1.99		B1D0138	24-Apr-21	0.251 L	26-Apr-21 13:15	1
PFDA		335-76-2	ND	0.747	1.49	1.99		B1D0138	24-Apr-21	0.251 L	26-Apr-21 13:15	E
MeFOSAA		2355-31-9	ND	0.747	1.49	1.99		B1D0138	24-Apr-21	0.251 L	26-Арг-21 13:15	1
EtFOSAA		2991-50-6	ND	0.747	1.49	1.99		B1D0138	24-Apr-21	0.251 L	26-Apr-21 13:15	1
PFUnA		2058-94-8	ND	0.747	1.49	1.99		B1D0138	24-Apr-21	0.251 L	26-Apr-21 13:15	1
PFDoA		307-55-1	ND	0.747	1.49	1.99		B1D0138	24-Apr-21	0.251 L	26-Apr-21 13:15	1
PFTrDA		72629-94-8	ND	0.747	1.49	1.99		B1D0138	24-Арг-21	0.251 L	26-Apr-21 13:15	1
11Cl-PF3OUdS		763051-92-9	ND	0.747	1.49	1.99		B1D0138	24-Apr-21	0.251 L	26-Apr-21 13:15	1
PFTeDA		376-06-7	ND	0.747	1.49	1.99		B1D0138	24-Apr-21	0.251 L	26-Apr-21 13:15	11
Labeled Standards		Туре	% Recovery		Limits		Qualifiers	Batch	Extracted	Samp Size	Analyzed	Dilution
13C2-PFHxA		SURR	97.1		70 - 130			B1D0138	24-Apr-21	0.251 L	26-Apr-21 13:15	1
13C2-PFDA		SURR	92.7		70 - 130			B1D0138	24-Apr-21	0.251 L	26-Apr-21 13:15	
d5-EtFOSAA		SURR	74.7		70 - 130			B1D0138	24-Apr-21	0.251 L	26-Apr-21 13:15	
13C3-HFPO-DA		SURR	102		70 - 130				24-Apr-21	0.251 L	26-Apr-21 13:15	1

LOD - Limit of Detection LOQ - Limit of quantitation Results reported to the DL.

When reported, PFHxS, PFOA, PFOS, MeFOSAA and EtFOSAA include both linear and branched isomers. Only the linear isomer is reported for all other analytes.

rus SIZBIZI

Work Order 2104165 Page 13 of 514



Sample ID: W	/I-CV-1FB26-042	1									EPA Metho	d 537.1
Client Data Name: Project: Location:	CH2M Hill 9000NVT8 Drinking Water		Matrix: Date Colle		inking Water -Apr-21 08:49	Lab S	oratory Data Sample: Received:	2104165-(16-Apr-21		Column:	BEH C18	
Analyte		CAS Number	Conc. (ng/L)	DL	LOD	LOQ	Qualifiers	Batch	Extracted	Samp Size	Analyzed	Dilution
PFBS		375-73-5	ND	0.752	1.51	2.01		B1D0138	24-Apr-21	0.249 L	26-Apr-21 13:26	-1
PFHxA		307-24-4	ND	0.752	1.51	2.01		B1D0138	24-Apr-21	0.249 L	26-Apr-21 13:26	1
HFPO-DA		13252-13-6	ND	0.752	1.51	2.01		B1D0138	24-Apr-21	0.249 L	26-Apr-21 13:26	1
PFHpA		375-85-9	ND	0.752	1.51	2.01		B1D0138	24-Apr-21	0.249 L	26-Apr-21 13:26	1
ADONA		919005-14-4	ND	0.752	1.51	2.01		B1D0138	24-Apr-21	0.249 L	26-Apr-21 13:26	1
PFHxS		355-46-4	ND	0.752	1.51	2.01		B1D0138	24-Apr-21	0.249 L	26-Apr-21 13:26	1
PFOA		335-67-1	ND	0.752	1.51	2.01		B1D0138	24-Apr-21	0.249 L	26-Apr-21 13:26	1
PFNA		375-95-1	ND	0.752	1.51	2.01		B1D0138	24-Apr-21	0.249 L	26-Apr-21 13:26	1
PFOS		1763-23-1	ND	0.752	1.51	2.01		B1D0138	24-Apr-21	0.249 L	26-Apr-21 13:26	1
9CI-PF3ONS		756426-58-1	ND	0.752	1.51	2.01		B1D0138	24-Apr-21	0.249 L	26-Apr-21 13:26	1
PFDA		335-76-2	ND	0.752	1.51	2.01		B1D0138	24-Apr-21	0.249 L	26-Apr-21 13:26	1
MeFOSAA		2355-31-9	ND	0.752	1.51	2.01		B1D0138	24-Арг-21	0.249 L	26-Apr-21 13:26	1
EtFOSAA		2991-50-6	ND	0.752	1.51	2.01		B1D0138	24-Apr-21	0.249 L	26-Apr-21 13:26	1
PFUnA		2058-94-8	ND	0.752	1.51	2.01		B1D0138	24-Apr-21	0.249 L	26-Apr-21 13:26	1
PFDoA		307-55-1	ND	0.752	1.51	2.01		B1D0138	24-Apr-21	0.249 L	26-Apr-21 13:26	1
PFTrDA		72629-94-8	ND	0.752	1.51	2.01		B1D0138	24-Apr-21	0.249 L	26-Арг-21 13:26	I
11Cl-PF3OUdS		763051-92-9	ND	0.752	1.51	2.01		BID0138	24-Apr-21	0.249 L	26-Арг-21 13:26	1
PFTeDA		376-06-7	ND	0.752	1.51	2.01		B1D0138	24-Apr-21	0.249 L	26-Apr-21 13:26	1
Labeled Standar	ds	Type	% Recovery		Limits		Qualifiers	Batch	Extracted	Samp Size	Analyzed	Dilution
13C2-PFHxA		SURR	98.3		70 - 130			B1D0138	24-Apr-21	0.249 L	26-Apr-21 13:26	
13C2-PFDA		SURR	97.7		70 - 130			B1D0138	24-Apr-21	0.249 L	26-Apr-21 13:26	
d5-EtFOSAA		SURR	90.2		70 - 130			B1D0138	24-Apr-21	0.249 L	26-Apr-21 13:26	
13C3-HFPO-DA		SURR	103		70 - 130			B1D0138	24-Apr-21	0.249 L	26-Apr-21 13:26	1

LOD - Limit of Detection LOQ - Limit of quantitation Results reported to the DL.

When reported, PFHxS, PFOA, PFOS, MeFOSAA and EtFOSAA include both linear and branched isomers. Only the linear isomer is reported for all other analytes.

pu 5/26/21

Work Order 2104165 Page 14 of 514



Sample ID: V	VI-CV-1RW23-04	21									EPA Metho	d 537.1
Client Data	CHOV II'II		Matrix:	Deir	king Water		oratory Data Sample:	2104165-0	16	Calvana	DEII CI 9	
Name: Project: Location:	CH2M Hill 9000NVT8 Drinking Water		Date Coll		king Water Apr-21 09:09		Received:	16-Apr-21		Column:	BEH C18	
Analyte		CAS Number	Conc. (ng/L)	DL	LOD	LOQ	Qualifiers	Batch	Extracted	Samp Size	Analyzed	Dilution
PFBS	T 17 18 31 3	375-73-5	20.6	0.725	1.45	1.93		B1D0138	24-Apr-21	0.259 L	26-Apr-21 13:37	1
PFHxA		307-24-4	39.6	0.725	1.45	1.93		B1D0138	24-Apr-21	0.259 L	26-Apr-21 13:37	1
HFPO-DA		13252-13-6	ND	0.725	1.45	1.93		B1D0138	24-Apr-21	0.259 L	26-Apr-21 13:37	1
PFHpA		375-85-9	9.96	0.725	1.45	1.93		B1D0138	24-Apr-21	0.259 L	26-Apr-21 13:37	1
ADONA		919005-14-4	ND	0.725	1.45	1.93		B1D0138	24-Apr-21	0.259 L	26-Apr-21 13:37	1
PFHxS		355-46-4	69.7	0.725	1.45	1.93		B1D0138	24-Apr-21	0.259 L	26-Apr-21 13:37	1
PFOA		335-67-1	66.3	0.725	1.45	1.93		B1D0138	24-Apr-21	0.259 L	26-Apr-21 13:37	1
PFNA		375-95-1	ND	0.725	1.45	1.93		B1D0138	24-Apr-21	0.259 L	26-Apr-21 13:37	1
PFOS		1763-23-1	1.44	0.725	1.45	1.93	J	B1D0138	24-Apr-21	0.259 L	26-Apr-21 13:37	1
9CI-PF3ONS		756426-58-1	ND	0.725	1.45	1.93		B1D0138	24-Apr-21	0.259 L	26-Apr-21 13:37	1
PFDA		335-76-2	ND	0.725	1.45	1.93		B1D0138	24-Apr-21	0.259 L	26-Apr-21 13:37	1
MeFOSAA		2355-31-9	ND	0.725	1.45	1.93		B1D0138	24-Apr-21	0.259 L	26-Apr-21 13:37	/1
EtFOSAA		2991-50-6	ND	0.725	1.45	1.93		B1D0138	24-Apr-21	0.259 L	26-Apr-21 13:37	1
PFUnA		2058-94-3	ND	0.725	1.45	1.93		B1D0138	24-Apr-21	0.259 L	26-Apr-21 13:37	1
PFDoA		307-55-1	ND	0.725	1.45	1.93		B1D0138	24-Apr-21	0.259 L	26-Арг-21 13:37	1
PFTrDA		72629-94-8	ND	0.725	1.45	1.93		B1D0138	24-Apr-21	0.259 L	26-Apr-21 13:37	1
11CI-PF3OUdS		763051-92-9	ND	0.725	1.45	1.93		B1D0138	24-Apr-21	0.259 L	26-Apr-21 13:37	1
PFTeDA		376-06-7	ND	0.725	1.45	1.93		B1D0138	24-Apr-21	0.259 L	26-Apr-21 13:37	1
Labeled Standa	rds	Type	% Recovery		Limits		Qualifiers	Batch	Extracted	Samp Size	Analyzed	Dilution
13C2-PFHxA		SURR	106		70 - 130			B1D0138	24-Apr-21	0.259 L	26-Apr-21 13:37	
13C2-PFDA		SURR	98.9		70 - 130			B1D0138	24-Apr-21	0.259 L	26-Apr-21 13:37	
d5-EtFOSAA		SURR	87.9		70 - 130			B1D0138	24-Арг-21	0.259 L	26-Apr-21 13:37	
13C3-HFPO-DA	A	SURR	111		70 - 130				24-Apr-21	0.259 L	26-Apr-21 13:37	

LOD - Limit of Detection LOQ - Limit of quantitation Results reported to the DL.

When reported, PFHxS, PFOA, PFOS, MeFOSAA and EtFOSAA include both linear and branched isomers. Only the linear isomer is reported for all other analytes.

ru stzktzi

Work Order 2104165 Page 15 of 514



Sample ID:	WI-CV-1FB23-042	1									EPA Metho	d 537.1
Client Data Name: Project: Location:	CH2M Hill 9000NVT8 Drinking Water		Matrix: Date Coll		king Water Apr-21 09:10	Lab S	oratory Data Sample: Received:	2104165-0 16-Apr-21	21 09:58		BEH C18	
Analyte		CAS Number	Conc. (ng/L)	DL	LOD	LOQ	Qualifiers	Batch	Extracted	Samp Size	Analyzed	Dilution
PFBS		375-73-5	ND	0.746	1.49	1.99		B1D0138	24-Apr-21	0.251 L	26-Apr-21 13:48	i
PFHxA		307-24-4	ND	0.746	1.49	1.99		B1D0138	24-Арг-21	0.251 L	26-Apr-21 13:48	1
HFPO-DA		13252-13-6	ND	0.746	1.49	1.99		B1D0138	24-Арг-21	0.251 L	26-Apr-21 13:48	1
PFHpA		375-85-9	ND	0.746	1.49	1.99		B1D0138	24-Apr-21	0.251 L	26-Apr-21 13:48	1
ADONA		919005-14-4	ND	0.746	1.49	1.99		B1D0138	24-Apr-21	0.251 L	26-Apr-21 13:48	1
PFHxS		355-46-4	ND	0.746	1.49	1.99		B1D0138	24-Apr-21	0.251 L	26-Apr-21 13:48	1
PFOA		335-67-1	ND	0.746	1.49	1.99		B1D0138	24-Apr-21	0.251 L	26-Apr-21 13:48	1
PFNA		375-95-1	ND	0.746	1.49	1.99		B1D0138	24-Apr-21	0.251 L	26-Apr-21 13:48	1
PFOS		1763-23-1	ND	0.746	1.49	1.99		B1D0138	24-Apr-21	0.251 L	26-Apr-21 13:48	1
9CI-PF3ONS		756426-58-1	ND	0.746	1.49	1.99		B1D0138	24-Apr-21	0.251 L	26-Арг-21 13:48	1
PFDA		335-76-2	ND	0.746	1.49	1.99		B1D0138	24-Apr-21	0.251 L	26-Apr-21 13:48	1
MeFOSAA		2355-31-9	ND	0.746	1.49	1.99		B1D0138	24-Apr-21	0.251 L	26-Арг-21 13:48	1
EtFOSAA		2991-50-6	ND	0.746	1.49	1.99		B1D0138	24-Apr-21	0.251 L	26-Арг-21 13:48	1
PFUnA		2058-94-8	ND	0.746	1.49	1.99		B1D0138	24-Apr-21	0.251 L	26-Apr-21 13:48	1
PFDoA		307-55-1	ND	0.746	1.49	1.99		B1D0138	24-Apr-21	0.251 L	26-Apr-21 13:48	1
PFTrDA		72629-94-8	ND	0.746	1.49	1.99		B1D0138	24-Apr-21	0.251 L	26-Арг-21 13:48	1
11Cl-PF3OUdS		763051-92-9	ND	0.746	1.49	1.99		B1D0138	24-Арт-21	0.251 L	26-Арг-21 13:48	1
PFTeDA		376-06-7	ND	0.746	1.49	1.99		B1D0138	24-Apr-21	0.251 L	26-Apr-21 13:48	1
Labeled Stand	ards	Type	% Recovery		Limits		Qualifiers	Batch	Extracted	Samp Size	Analyzed	Dilution
13C2-PFHxA		SURR	102		70 - 130			B1D0138	24-Apr-21	0.251 L	26-Apr-21 13:48	1
13C2-PFDA		SURR	93.0		70 - 130			B1D0138	24-Арг-21	0.251 L	26-Apr-21 13:48	1
d5-EtFOSAA		SURR	81.0		70 - 130			B1D0138	24-Apr-21	0.251 L	26-Арг-21 13:48	
13C3-HFPO-DA	A	SURR	107		70 - 130			B1D0138	24-Apr-21	0.251 L	26-Apr-21 13:48	1

LOD - Limit of Detection LOQ - Limit of quantitation Results reported to the DL.

When reported, PFHxS, PFOA, PFOS, MeFOSAA and EtFOSAA include both linear and branched isomers. Only the linear isomer is reported for all other analytes.



Sample ID: W	/I-CV-1RW22-04	21									EPA Metho	d 537.1
Client Data Name: Project: Location:	CH2M Hill 9000NVT8 Drinking Water		Matrix: Date Coll	lected:	Drinking Water 14-Apr-21 10:25	Lab	boratory Data o Sample: te Received:	2104165-0 16-Apr-21		Column	BEH C18	
Analyte		CAS Number	Conc. (ng/L)	DI	LOD	LOQ	Qualifiers	Batch	Extracted	Samp Size	Analyzed	Dilution
PFBS		375-73-5	ND	0.73	9 1.48	1.97		B1D0138	24-Арг-21	0.254 L	26-Apr-21 13:59	1
PFHxA		307-24-4	ND	0.73	9 1.48	1.97		B1D0138	24-Арг-21	0.254 L	26-Apr-21 13:59	1
HFPO-DA		13252-13-6	ND	0.73	9 1.48	1.97		B1D0138	24-Apr-21	0.254 L	26-Apr-21 13:59	1
PFHpA		375-85-9	ND	0.73	9 1.48	1.97		B1D0138	24-Apr-21	0.254 L	26-Apr-21 13:59	1
ADONA		919005-14-4	ND	0.73	9 1.48	1.97		B1D0138	24-Apr-21	0.254 L	26-Apr-21 13:59	1
PFHxS		355-46-4	ND	0.73	9 1.48	1.97		B1D0138	24-Apr-21	0.254 L	26-Apr-21 13:59	1
PFOA		335-67-1	ND	0.73	9 1.48	1.97		B1D0138	24-Арт-21	0.254 L	26-Apr-21 13:59	1
PFNA		375-95-1	ND	0.73	9 1.48	1.97		B1D0138	24-Apr-21	0.254 L	26-Apr-21 13:59	1
PFOS		1763-23-1	ND	0.73	9 1.48	1.97		B1D0138	24-Apr-21	0.254 L	26-Apr-21 13:59	1
9CI-PF3ONS		756426-58-1	ND	0.73	9 1.48	1.97		B1D0138	24-Apr-21	0.254 L	26-Apr-21 13:59	1
PFDA		335-76-2	ND	0.73	9 1.48	1.97		B1D0138	24-Apr-21	0.254 L	26-Apr-21 13:59	1
MeFOSAA		2355-31-9	ND	0.73	9 1.48	1.97		B1D0138	24-Apr-21	0.254 L	26-Apr-21 13:59	1
EtFOSAA		2991-50-6	ND	0.73	9 1.48	1.97		B1D0138	24-Арг-21	0.254 L	26-Apr-21 13:59	1
PFUnA		2058-94-8	ND	0.73	9 1.48	1.97		B1D0138	24-Apr-21	0.254 L	26-Apr-21 13:59	1
PFDoA		307-55-1	ND	0.73	9 1.48	1.97		B1D0138	24-Apr-21	0.254 L	26-Apr-21 13:59	1
PFTrDA		72629-94-8	ND	0.73	9 1.48	1.97		B1D0138	24-Apr-21	0.254 L	26-Apr-21 13:59	1
11Cl-PF3OUdS		763051-92-9	ND	0.73	9 1.48	1.97		B1D0138	24-Apr-21	0.254 L	26-Apr-21 13:59	1
PFTeDA		376-06-7	ND	0.73	9 1.48	1.97		B1D0138	24-Apr-21	0.254 L	26-Apr-21 13:59	I
Labeled Standar	rds	Type	% Recovery		Limits		Qualifiers	Batch	Extracted	Samp Size	Analyzed	Dilution
13C2-PFHxA	7 Tu 1 2 2 7	SURR	104		70 - 130			B1D0138	24-Apr-21	0.254 L	26-Apr-21 13:59	
13C2-PFDA		SURR	98.1		70 - 130			B1D0138	24-Apr-21	0.254 L	26-Apr-21 13:59	
d5-EtFOSAA		SURR	82.6		70 - 130			B1D0138	5 5 5 10 M	0.254 L	26-Apr-21 13:59	
13C3-HFPO-DA		SURR	109		70 - 130			B1D0138	24-Apr-21	0.254 L	26-Apr-21 13:59	1

LOD - Limit of Detection LOQ - Limit of quantitation Results reported to the DL.

When reported, PFHxS, PFOA, PFOS, MeFOSAA and EtFOSAA include both linear and branched isomers. Only the linear isomer is reported for all other analytes.

per SIZBIZI

Work Order 2104165 Page 17 of 514



Sample ID: W	I-CV-1FB22-042	1									EPA Metho	d 537.1
Client Data Name: Project: Location:	CH2M Hill 9000NVT8 Drinking Water		Matrix: Date Coll		rinking Water 4-Apr-21 10:27	Lab S	oratory Data Sample: Received:	2104165-0 16-Apr-21		Column:	BEH C18	
Analyte		CAS Number	Conc. (ng/L)	DL	LOD	LOQ	Qualifiers	Batch	Extracted	Samp Size	Analyzed	Dilution
PFBS	A STATE OF THE STATE OF	375-73-5	ND	0.721	1.44	1.92		B1D0138	24-Apr-21	0.260 L	26-Apr-21 14:10	1
PFHxA		307-24-4	ND	0.721	1.44	1.92		B1D0138	24-Apr-21	0.260 L	26-Apr-21 14:10	1
HFPO-DA		13252-13-6	ND	0.721	1.44	1.92		B1D0138	24-Apr-21	0.260 L	26-Apr-21 14:10	1
PFHpA		375-85-9	ND	0.721	1.44	1.92		B1D0138	24-Apr-21	0.260 L	26-Apr-21 14:10	1
ADONA		919005-14-4	ND	0.721	1.44	1.92		B1D0138	24-Apr-21	0.260 L	26-Apr-21 14:10	1
PFHxS		355-46-4	ND	0.721	1.44	1.92		B1D0138	24-Apr-21	0.260 L	26-Арг-21 14:10	1
PFOA		335-67-1	ND	0.721	1.44	1.92		B1D0138	24-Apr-21	0.260 L	26-Apr-21 14:10	1
PFNA		375-95-1	ND	0.721	1.44	1.92		BID0138	24-Apr-21	0.260 L	26-Apr-21 14:10	1
PFOS		1763-23-1	ND	0.721	1.44	1.92		B1D0138	24-Apr-21	0.260 L	26-Арг-21 14:10	1
9CI-PF3ONS		756426-58-1	ND	0.721	1.44	1.92		B1D0138	24-Apr-21	0.260 L	26-Apr-21 14:10	16
PFDA		335-76-2	ND	0.721	1.44	1.92		B1D0138	24-Apr-21	0.260 L	26-Apr-21 14:10	1
MeFOSAA		2355-31-9	ND	0.721	1.44	1.92		B1D0138	24-Apr-21	0.260 L	26-Арг-21 14:10	1
EtFOSAA		2991-50-6	ND	0.721	1.44	1.92		B1D0138	24-Apr-21	0.260 L	26-Apr-21 14:10	1
PFUnA		2058-94-8	ND	0.721	1.44	1.92		B1D0138	24-Apr-21	0.260 L	26-Apr-21 14:10	1
PFDoA		307-55-1	ND	0.721	1.44	1.92		B1D0138	24-Арт-21	0.260 L	26-Apr-21 14:10	1
PFT _r DA		72629-94-8	ND	0.721	1,44	1.92		B1D0138	24-Apr-21	0.260 L	26-Apr-21 14:10	1
11CI-PF3OUdS		763051-92-9	ND	0.721	1.44	1.92		B1D0138	24-Apr-21	0.260 L	26-Арг-21 14:10	1
PFTeDA		376-06-7	ND	0.721	1.44	1.92		B1D0138	24-Apr-21	0.260 L	26-Apr-21 14:10	1
Labeled Standard	is	Туре	% Recovery		Limits		Qualifiers	Batch	Extracted	Samp Size	Analyzed	Dilution
13C2-PFHxA		SURR	97.7		70 - 130			B1D0138	24-Apr-21	0.260 L	26-Apr-21 14:10	1
13C2-PFDA		SURR	92.0		70 - 130			B1D0138	24-Apr-21	0.260 L	26-Apr-21 14:10	
d5-EtFOSAA		SURR	78.2		70 - 130			B1D0138	24-Apr-21	0.260 L	26-Apr-21 14:10	
13C3-HFPO-DA		SURR	104		70 - 130			B1D0138	24-Apr-21	0.260 L	26-Apr-21 14:10	

LOD - Limit of Detection LOQ - Limit of quantitation Results reported to the DL.

When reported, PFHxS, PFOA, PFOS, MeFOSAA and EtFOSAA include both linear and branched isomers. Only the linear isomer is reported for all other analytes.



Sample ID: WI	I-CV-1RW67-04	21									EPA Metho	d 537.1
Client Data Name: Project: Location:	CH2M Hill 9000NVT8 Drinking Water		Matrix: Date Coll		Drinking Water 14-Apr-21 11:42	Lab S	Sample: Received:	2104165-1 16-Apr-21		Column	BEH C18	
Analyte		CAS Number	Conc. (ng/L)	DL	LOD	LOQ	Qualifiers	Batch	Extracted	Samp Size	Analyzed	Dilution
PFBS	P 8 1	375-73-5	ND	0.729	1.46	1.94		B1D0138	24-Арг-21	0.257 L	26-Apr-21 14:21	1
PFHxA		307-24-4	ND	0.729	1,46	1.94		B1D0138	24-Apr-21	0.257 L	26-Apr-21 14:21	1
HFPO-DA		13252-13-6	ND	0.729	1.46	1.94		B1D0138	24-Apr-21	0.257 L	26-Apr-21 14:21	1
PFHpA		375-85-9	ND	0.729	1.46	1.94		B1D0138	24-Apr-21	0.257 L	26-Apr-21 14:21	1
ADONA		919005-14-4	ND	0.729	1.46	1.94		B1D0138	24-Apr-21	0.257 L	26-Apr-21 14:21	1
PFHxS		355-46-4	ND	0.729	1.46	1.94		B1D0138	24-Apr-21	0.257 L	26-Apr-21 14:21	1
PFOA		335-67-1	ND	0.729	1.46	1.94		B1D0138	24-Арт-21	0.257 L	26-Apr-21 14:21	1
PFNA		375-95-1	ND	0.729	1.46	1.94		B1D0138	24-Apr-21	0.257 L	26-Apr-21 14:21	1
PFOS		1763-23-1	ND	0.729	1.46	1.94		B1D0138	24-Apr-21	0.257 L	26-Apr-21 14:21	1
9CI-PF3ONS		756426-58-1	ND	0.729	1.46	1.94		B1D0138	24-Apr-21	0.257 L	26-Apr-21 14:21	1
PFDA		335-76-2	ND	0.729	1.46	1.94		B1D0138	24-Apr-21	0.257 L	26-Apr-21 14:21	1
MeFOSAA		2355-31-9	ND	0.729	1.46	1.94		B1D0138	24-Apr-21	0.257 L	26-Apr-21 14:21	1
EtFOSAA		2991-50-6	ND	0.729	1.46	1.94		B1D0138	24-Apr-21	0.257 L	26-Apr-21 14:21	1
PFUnA		2058-94-8	ND	0.729	1.46	1.94		B1D0138	24-Apr-21	0.257 L	26-Apr-21 14:21	1
PFDoA		307-55-1	ND	0.729	1.46	1.94		B1D0138	24-Apr-21	0.257 L	26-Apr-21 14:21	1
PFTrDA		72629-94-8	ND	0.729		1.94		B1D0138	24-Apr-21	0.257 L	26-Apr-21 14:21	.1
11CI-PF3OUdS		763051-92-9	ND	0.729	1.46	1.94		B1D0138	24-Apr-21	0.257 L	26-Apr-21 14:21	1
PFTeDA		376-06-7	ND	0.729	1.46	1.94		B1D0138	24-Apr-21	0.257 L	26-Apr-21 14:21	1
Labeled Standard	s	Туре	% Recovery		Limits		Qualifiers	Batch	Extracted	Samp Size	Analyzed	Dilution
13C2-PFHxA		SURR	102		70 - 130			B1D0138	24-Apr-21	0.257 L	26-Apr-21 14:21	1
13C2-PFDA		SURR	95.9		70 - 130			B1D0138	24-Apr-21	0.257 L	26-Apr-21 14:21	1
d5-EtFOSAA		SURR	85.6		70 - 130			B1D0138	24-Apr-21	0.257 L	26-Apr-21 14:21	1
13C3-HFPO-DA		SURR	106		70 - 130			B1D0138	24-Apr-21	0.257 L	26-Apr-21 14:21	1

LOD - Limit of Detection LOQ - Limit of quantitation Results reported to the DL.

When reported, PFHxS, PFOA, PFOS, MeFOSAA and EtFOSAA include both linear and branched isomers. Only the linear isomer is reported for all other analytes.

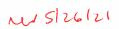
Work Order 2104165 Page 19 of 514



Sample ID: W	T-CV-1FB67-042	1									EPA Metho	d 537.1
Client Data Name: Project: Location:	CH2M Hill 9000NVT8 Drinking Water		Matrix: Date Coll		rinking Water 4-Apr-21 11:44	Date Received: 16-Apr-2		2104165-1 16-Apr-21		Column:	BEH C18	
Analyte		CAS Number	Conc. (ng/L)	DL	LOD	LOQ	Qualifiers	Batch	Extracted	Samp Size	Analyzed	Dilution
PFBS		375-73-5	ND	0.714	1.43	1.90		B1D0138	24-Apr-21	0.263 L	26-Apr-21 14:32	1
PFHxA		307-24-4	ND	0.714	1.43	1.90		B1D0138	24-Apr-21	0.263 L	26-Apr-21 14:32	1
HFPO-DA		13252-13-6	ND	0.714	1.43	1.90		B1D0138	24-Apr-21	0.263 L	26-Apr-21 14:32	1
PFHpA		375-85-9	ND	0.714	1.43	1.90		B1D0138	24-Apr-21	0.263 L	26-Apr-21 14:32	1
ADONA		919005-14-4	ND	0.714	1.43	1.90		B1D0138	24-Apr-21	0.263 L	26-Apr-21 14:32	1
PFHxS		355-46-4	ND	0.714	1.43	1.90		B1D0138	24-Apr-21	0.263 L	26-Apr-21 14:32	1
PFOA	The state of	335-67-1	ND	0.714	1,43	1.90		B1D0138	24-Apr-21	0.263 L	26-Apr-21 14:32	1
PFNA		375-95-1	ND	0.714	1.43	1.90		B1D0138	24-Apr-21	0.263 L	26-Apr-21 14:32	1
PFOS		1763-23-1	ND	0.714	1.43	1.90		B1D0138	24-Apr-21	0.263 L	26-Apr-21 14:32	1
9CI-PF3ONS		756426-58-1	ND	0.714	1.43	1.90		B1D0138	24-Арг-21	0.263 L	26-Apr-21 14:32	1
PFDA		335-76-2	ND	0.714	1.43	1.90		B1D0138	24-Apr-21	0.263 L	26-Apr-21 14:32	1
MeFOSAA		2355-31-9	ND	0.714	1.43	1.90		B1D0138	24-Apr-21	0.263 L	26-Apr-21 14:32	1
EtFOSAA		2991-50-6	ND	0.714	1.43	1.90		B1D0138	24-Apr-21	0.263 L	26-Apr-21 14:32	1
PFUnA		2058-94-3	ND	0.714	1.43	1.90		B1D0138	24-Apr-21	0.263 L	26-Apr-21 14:32	1
PFDoA		307-55-1	ND	0.714	1.43	1.90		B1D0138	24-Apr-21	0.263 L	26-Apr-21 14:32	1
PFTrDA		72629-94-8	ND	0.714	1.43	1.90		B1D0138	24-Apr-21	0.263 L	26-Apr-21 14:32	1
11CI-PF3OUdS		763051-92-9	ND	0.714	1.43	1.90		BID0138	24-Apr-21	0.263 L	26-Apr-21 14:32	1
PFTeDA		376-06-7	ND	0.714	1.43	1.90		B1D0138	24-Apr-21	0.263 L	26-Apr-21 14:32	11
Labeled Standar	ds	Type	% Recovery		Limits		Qualifiers	Batch	Extracted	Samp Size	Analyzed	Dilution
13C2-PFHxA		SURR	99.3		70 - 130			B1D0138	24-Apr-21	0.263 L	26-Apr-21 14:32	
13C2-PFDA		SURR	91.8		70 - 130			B1D0138	24-Apr-21	0.263 L	26-Apr-21 14:32	
d5-EtFOSAA		SURR	70.5		70 - 130			B1D0138	24-Apr-21	0.263 L	26-Арг-21 14:32	
13C3-HFPO-DA		SURR	101		70 - 130			B1D0138	24-Apr-21	0.263 L	26-Apr-21 14:32	1_

LOD - Limit of Detection LOQ - Limit of quantitation Results reported to the DL.

When reported, PFHxS, PFOA, PFOS, MeFOSAA and EtFOSAA include both linear and branched isomers. Only the linear isomer is reported for all other analytes.



Work Order 2104165 Page 21 of 514



Sample ID: W	I-CV-1RW40-04	21									EPA Metho	d 537.1
Client Data Name: Project: Location:	CH2M Hill 9000NVT8 Drinking Water		Matrix: Date Coll		Orinking Water 14-Apr-21 13:11	Lab S	oratory Data Sample: Received:	2104165-1 16-Apr-21		Column	BEH C18	
Analyte	21,,,,,,,,,	CAS Number	Conc. (ng/L)	DL	LOD	LOQ	Qualifiers	Batch	Extracted	Samp Size	Analyzed	Dilution
PFBS		375-73-5	ND	0.707	1.42	1.88		B1D0138	24-Apr-21	0.265 L	26-Apr-21 14:43	1
PFHxA		307-24-4	ND	0.707	1.42	1.88		B1D0138	24-Apr-21	0.265 L	26-Apr-21 14:43	1
HFPO-DA		13252-13-6	ND	0.707	1.42	1.88		B1D0138	24-Apr-21	0.265 L	26-Apr-21 14:43	1
PFHpA		375-85-9	ND	0.707	1.42	1.88		B1D0138	24-Apr-21	0.265 L	26-Apr-21 14:43	1
ADONA		919005-14-4	ND	0.707	1.42	1.88		B1D0138	24-Apr-21	0.265 L	26-Apr-21 14:43	1
PFHxS		355-46-4	ND	0.707	1.42	1.88		B1D0138	24-Apr-21	0.265 L	26-Apr-21 14:43	I
PFOA		335-67-1	ND	0.707	1.42	1.88		B1D0138	24-Apr-21	0.265 L	26-Apr-21 14:43	1
PFNA		375-95-1	ND	0.707	1.42	1.88		B1D0138	24-Apr-21	0.265 L	26-Apr-21 14:43	1
PFOS		1763-23-1	ND	0.707	1.42	1.88		B1D0138	24-Apr-21	0.265 L	26-Арг-21 14:43	1
9CI-PF3ONS		756426-58-1	ND	0.707	1.42	1.88		B1D0138	24-Apr-21	0.265 L	26-Арг-21 14:43	1
PFDA		335-76-2	ND	0.707	1.42	1.88		B1D0138	24-Apr-21	0.265 L	26-Apr-21 14:43	1
MeFOSAA		2355-31-9	ND	0.707	1.42	1.88		B1D0138	24-Apr-21	0.265 L	26-Apr-21 14:43	I
EtFOSAA		2991-50-6	ND	0.707	1.42	1.88		B1D0138	24-Apr-21	0.265 L	26-Apr-21 14:43	1
PFUnA		2058-94-8	ND	0.707	1.42	1.88		B1D0138	24-Apr-21	0.265 L	26-Apr-21 14:43	t
PFDoA		307-55-1	ND	0.707	1.42	1.88		B1D0138	24-Apr-21	0.265 L	26-Apr-21 14:43	1
PFTrDA		72629-94-8	ND	0.707	1.42	1.88		B1D0138	24-Apr-21	0.265 L	26-Apr-21 14:43	1
11Cl-PF3OUdS		763051-92-9	ND	0.707	1.42	1.88		B1D0138	24-Apr-21	0.265 L	26-Apr-21 14:43	1
PFTeDA		376-06-7	ND	0.707	1.42	1.88		B1D0138	24-Apr-21	0.265 L	26-Apr-21 14:43	
Labeled Standard	ds	Type	% Recovery		Limits		Qualifiers	Batch	Extracted	Samp Size	Analyzed	Dilution
13C2-PFHxA		SURR	104		70 - 130			B1D0138	24-Apr-21	0.265 L	26-Apr-21 14:43	
13C2-PFDA		SURR	101		70 - 130			B1D0138	24-Apr-21	0.265 L	26-Apr-21 14:43	
d5-EtFOSAA		SURR	91.9		70 - 130			B1D0138	24-Apr-21	0.265 L	26-Apr-21 14:43	
13C3-HFPO-DA		SURR	109		70 - 130			B1D0138	24-Apr-21	0.265 L	26-Apr-21 14:43	4

LOD - Limit of Detection LOQ - Limit of quantitation Results reported to the DL.

When reported, PFHxS, PFOA, PFOS, MeFOSAA and EtFOSAA include both linear and branched isomers. Only the linear isomer is reported for all other analytes.

rus sizalzi

Work Order 2104165 Page 22 of 514



Sample ID: V	VI-CV-1FB40-042	1									EPA Metho	d 537.1
Client Data Name: Project: Location:	CH2M Hill 9000NVT8 Drinking Water		Matrix: Drinking Water Date Collected: 14-Apr-21 13:13		Date Received:		2104165-1 16-Apr-21	_	Column	BEH C18		
Analyte		CAS Number	Conc. (ng/L)	DL	LOD	LOQ	Qualifiers	Batch	Extracted	Samp Size	Analyzed	Dilution
PFBS	N. W. W. W.	375-73-5	ND	0.737	1.48	1.96		B1D0206	28-Apr-21	0.254 L	30-Apr-21 21:15	1
PFHxA		307-24-4	ND	0.737	1.48	1.96		B1D0206	28-Apr-21	0.254 L	30-Apr-21 21:15	1
HFPO-DA		13252-13-6	ND	0.737	1.48	1.96		B1D0206	28-Apr-21	0.254 L	30-Apr-21 21:15	1
PFHpA		375-85-9	ND	0.737	1.48	1.96		B1D0206	28-Apr-21	0.254 L	30-Apr-21 21:15	1
ADONA		919005-14-4	ND	0.737	1.48	1.96		B1D0206	28-Apr-21	0.254 L	30-Apr-21 21:15	1
PFHxS		355-46-4	ND	0.737	1.48	1.96		B1D0206	28-Apr-21	0.254 L	30-Apr-21 21:15	T
PFOA		335-67-1	ND	0.737	1.48	1.96		B1D0206	28-Apr-21	0.254 L	30-Apr-21 21:15	1
PFNA		375-95-1	ND	0.737	1.48	1.96		B1D0206	28-Apr-21	0.254 L	30-Apr-21 21:15	1
PFOS		1763-23-1	ND	0.737	1.48	1.96		B1D0206	28-Apr-21	0.254 L	30-Apr-21 21:15	1
9CI-PF3ONS		756426-58-1	ND	0.737	1.48	1.96		B1D0206	28-Apr-21	0.254 L	30-Apr-21 21:15	L)
PFDA		335-76-2	ND	0.737	1.48	1.96		B1D0206	28-Арг-21	0.254 L	30-Apr-21 21:15	1
MeFOSAA		2355-31-9	ND	0.737	1.48	1.96		B1D0206	28-Apr-21	0.254 L	30-Apr-21 21:15	1.
EtFOSAA		2991-50-6	ND	0.737	1.48	1.96		B1D0206	28-Apr-21	0.254 L	30-Apr-21 21:15	1
PFUnA		2058-94-8	ND	0.737	1.48	1.96		B1D0206	28-Apr-21	0.254 L	30-Apr-21 21:15	1
PFDoA		307-55-1	ND	0.737	1.48	1.96		B1D0206	28-Арт-21	0.254 L	30-Apr-21 21:15	1
PFTrDA		72629-94-8	ND	0.737	1.48	1.96		B1D0206	28-Apr-21	0.254 L	30-Apr-21 21:15	1
11CI-PF3OUdS		763051-92-9	ND	0.737	1.48	1.96		B1D0206	28-Apr-21	0.254 L	30-Apr-21 21:15	1
PFTeDA		376-06-7	ND	0.737	1.48	1.96		B1D0206	28-Apr-21	0.254 L	30-Apr-21 21:15	1
Labeled Standa	rds	Type	% Recovery		Limits		Qualifiers	Batch	Extracted	Samp Size	Analyzed	Dilution
13C2-PFHxA		SURR	109		70 - 130			B1D0206	28-Apr-21	0.254 L	30-Apr-21 21:15	
13C2-PFDA		SURR	114		70 - 130			B1D0206	28-Apr-21	0.254 L	30-Apr-21 21:15	
d5-EtFOSAA		SURR	97.2		70 - 130			B1D0206	28-Apr-21	0.254 L	30-Apr-21 21:15	
13C3-HFPO-DA		SURR	113		70 - 130			B1D0206	28-Apr-21	0.254 L	30-Apr-21 21:15	1

LOD - Limit of Detection LOQ - Limit of quantitation Results reported to the DL.

When reported, PFHxS, PFOA, PFOS, MeFOSAA and EtFOSAA include both linear and branched isomers. Only the linear isomer is reported for all other analytes.

Work Order 2104165 Page 23 of 514



Sample ID: W	I-CV-3RW10-04	21									EPA Metho	d 537.1
Client Data Name: Project: Location:	CH2M Hill 9000NVT8 Drinking Water		Matrix: Date Coll	ected:	Drinking Water 14-Apr-21 14:00	Lab	oratory Data Sample: e Received:	2104165-1 16-Apr-21		Column:	ВЕН С18	
Analyte		CAS Number	Conc. (ng/L)	Dl	LOD	LOQ	Qualifiers	Batch	Extracted	Samp Size	Analyzed	Dilution
PFBS		375-73-5	229	0.72	0 1.44	1.92		B1D0138	24-Apr-21	0.260 L	26-Apr-21 15:05	1
PFHxA		307-24-4	237	0.72	0 1.44	1.92		B1D0138	24-Apr-21	0.260 L	26-Apr-21 15:05	1
HFPO-DA		13252-13-6	ND	0.72	0 1.44	1.92		B1D0138	24-Apr-21	0.260 L	26-Apr-21 15:05	
PFHpA		375-85-9	22.9	0.72	0 1.44	1.92		B1D0138	24-Apr-21	0.260 L	26-Apr-21 15:05	1
ADONA		919005-14-4	ND	0.72	0 1.44	1.92		B1D0138	24-Apr-21	0.260 L	26-Apr-21 15:05	1
PFHxS		355-46-4	117	0.72	0 1.44	1.92		B1D0138	24-Apr-21	0.260 L	26-Apr-21 15:05	1
PFOA		335-67-1	133	0.72	0 1.44	1.92		B1D0138	24-Apr-21	0.260 L	26-Apr-21 15:05	1
PFNA		375-95-1	ND	0.72	0 1.44	1.92		B1D0138	24-Apr-21	0.260 L	26-Apr-21 15:05	1
PFOS		1763-23-1	2.41	0.72	0 1.44	1.92		B1D0138	24-Apr-21	0.260 L	26-Apr-21 15:05	1
9Cl-PF3ONS		756426-58-1	ND	0.72	0 1.44	1.92		B1D0138	24-Apr-21	0.260 L	26-Apr-21 15:05	1
PFDA		335-76-2	ND	0.72	0 1.44	1.92		B1D0138	24-Apr-21	0.260 L	26-Apr-21 15:05	1
MeFOSAA		2355-31-9	ND	0.72	0 1.44	1.92		B1D0138	24-Apr-21	0.260 L	26-Apr-21 15:05	1
EtFOSAA		2991-50-6	ND	0.72	0 1.44	1.92		B1D0138	24-Apr-21	0.260 L	26-Apr-21 15:05	1
PFUnA		2058-94-3	ND	0.72	0 1.44	1.92		B1D0138	24-Apr-21	0.260 L	26-Apr-21 15:05	1
PFDoA		307-55-1	ND	0.72	0 1.44	1.92		B1D0138	24-Арг-21	0.260 L	26-Apr-21 15:05	1
PFTrDA		72629-94-8	ND	0.72	0 1.44	1.92		B1D0138	24-Apr-21	0.260 L	26-Apr-21 15:05	1
11CI-PF3OUdS		763051-92-9	ND	0.72	0 1.44	1.92		B1D0138	24-Арг-21	0.260 L	26-Apr-21 15:05	1
PFTeDA		376-06-7	ND	0.72	0 1.44	1.92		B1D0138	24-Apr-21	0.260 L	26-Apr-21 15:05	1
Labeled Standard	ds	Туре	% Recovery		Limits		Qualifiers	Batch	Extracted	Samp Size	Analyzed	Dilution
13C2-PFHxA	******	SURR	96.0		70 - 130			B1D0138	24-Apr-21	0.260 L	26-Apr-21 15:05	
13C2-PFDA		SURR	93.9		70 - 130			B1D0138	24-Apr-21	0.260 L	26-Apr-21 15:05	
d5-EtFOSAA		SURR	78.7		70 - 130			B1D0138	24-Apr-21	0.260 L	26-Apr-21 15:05	
13C3-HFPO-DA		SURR	99.5		70 - 130			B1D0138	24-Apr-21	0.260 L	26-Apr-21 15:05	1

LOD - Limit of Detection LOQ - Limit of quantitation Results reported to the DL.

When reported, PFHxS, PFOA, PFOS, MeFOSAA and EtFOSAA include both linear and branched isomers. Only the linear isomer is reported for all other analytes.

rw 5/26/21

Work Order 2104165 Page 24 of 514



Sample ID: WI	-CV-3FB10-042	1									EPA Metho	d 537.1
Project:	CH2M Hill 9000NVT8 Drinking Water		Matrix: Date Colle		nking Water Apr-21 14:02	Lab S	oratory Data Sample: Received:	2104165-1 16-Apr-21	_	Column:	BEH C18	
Analyte		CAS Number	Conc. (ng/L)	DL	LOD	LOQ	Qualifiers	Batch	Extracted	Samp Size	Analyzed	Dilution
PFBS		375-73-5	ND	0.727	1.45	1.94		B1D0138	24-Apr-21	0.258 L	26-Арг-21 15:16	1
PFHxA		307-24-4	ND	0.727	1,45	1.94		B1D0138	24-Арг-21	0.258 L	26-Apr-21 15:16	1
HFPO-DA		13252-13-6	ND	0.727	1.45	1.94		B1D0138	24-Apr-21	0.258 L	26-Apr-21 15:16	1
PFHpA		375-85-9	ND	0.727	1.45	1.94		B1D0138	24-Apr-21	0.258 L	26-Apr-21 15:16	1
ADONA		919005-14-4	ND	0.727	1.45	1.94		B1D0138	24-Apr-21	0.258 L	26-Apr-21 15:16	1
PFHxS		355-46-4	ND	0.727	1.45	1.94		B1D0138	24-Арг-21	0.258 L	26-Арг-21 15:16	1
PFOA		335-67-1	ND	0.727	1.45	1.94		B1D0138	24-Apr-21	0.258 L	26-Apr-21 15:16	1
PFNA		375-95-1	ND	0.727	1.45	1.94		B1D0138	24-Apr-21	0.258 L	26-Apr-21 15:16	1
PFOS		1763-23-1	ND	0.727	1.45	1.94		B1D0138	24-Apr-21	0.258 L	26-Apr-21 15:16	1
9Cl-PF3ONS		756426-58-1	ND	0.727	1.45	1.94		B1D0138	24-Apr-21	0.258 L	26-Apr-21 15:16	1
PFDA		335-76-2	ND	0.727	1.45	1.94		B1D0138	24-Арг-21	0.258 L	26-Apr-21 15:16	1
MeFOSAA		2355-31-9	ND	0.727	1.45	1.94		B1D0138	24-Apr-21	0.258 L	26-Apr-21 15:16	1
EtFOSAA		2991-50-6	ND	0.727	1.45	1.94		B1D0138	24-Apr-21	0.258 L	26-Apr-21 15:16	1
PFUnA		2058-94-8	ND	0.727	1.45	1.94		B1D0138	24-Apr-21	0.258 L	26-Apr-21 15:16	1
PFDoA		307-55-1	ND	0.727	1.45	1.94		B1D0138	24-Apr-21	0.258 L	26-Apr-21 15:16	1
PFTrDA		72629-94-8	ND	0.727	1.45	1.94		B1D0138	24-Apr-21	0.258 L	26-Apr-21 15:16	1
11Cl-PF3OUdS		763051-92-9	ND	0.727	1.45	1.94		B1D0138	24-Apr-21	0.258 L	26-Apr-21 15:16	_1
PFTeDA		376-06-7	ND	0.727	1.45	1.94		B1D0138	24-Apr-21	0.258 L	26-Apr-21 15:16	
Labeled Standard	s	Type	% Recovery		Limits		Qualifiers	Batch	Extracted	Samp Size	Analyzed	Dilution
13C2-PFHxA	(Sept. 1985)	SURR	95.3		70 - 130			B1D0138	24-Apr-21	0.258 L	26-Apr-21 15:16	
13C2-PFDA		SURR	88.2		70 - 130			B1D0138	24-Apr-21	0.258 L	26-Apr-21 15:16	
d5-EtFOSAA		SURR	74.9		70 - 130			B1D0138	24-Apr-21	0.258 L	26-Apr-21 15:16	
13C3-HFPO-DA		SURR	101		70 - 130			B1D0138	24-Apr-21	0.258 L	26-Apr-21 15:16	1

LOD - Limit of Detection LOQ - Limit of quantitation Results reported to the DL.

When reported, PFHxS, PFOA, PFOS, MeFOSAA and EtFOSAA include both linear and branched isomers. Only the linear isomer is reported for all other analytes.

res 3/26/21

Work Order 2104165 Page 25 of 514



DATA VALIDATION SUMMARY REPORT NAS WHIDBEY ISLAND, WASHINGTON

Client: CH2M HILL, Inc., Corvallis, Oregon

SDG: 2104195

Laboratory: Vista Analytical Laboratory, El Dorado Hills, California

Site: NAS Whidbey Island, Residential Wells, CTO-4384, Washington

Date: May 26, 2021

		PFAS	
EDS ID	Client Sample ID	Laboratory Sample ID	Matrix
1	WI-CV-3RW11-0421	2104195-01	Water
2	WI-CV-3RW11P-0421	2104195-02	Water
3	WI-CV-3FB11-0421	2104195-03	Water
4	WI-CV-3RW18-0421	2104195-04	Water
5	WI-CV-3FB18-0421	2104195-05	Water
6	WI-CV-1RW37-0421	2104195-06	Water
7	WI-CV-1FB37-0421	2104195-07	Water
8	WI-A06-RW19-0421	2104195-08	Water
9	WI-A06-FB19-0421	2104195-09	Water
10	WI-AF-1RW32-0421	2104195-10	Water
11	WI-AF-1FB32-0421	2104195-11	Water
12	WI-AF-1RW51-0421	2104195-12	Water
13	WI-AF-1FB51-0421	2104195-13	Water
14	WI-A06-RW08-0421	2104195-14	Water
15	WI-A06-FB08-0421	2104195-15	Water
16	WI-AF-1RW32PP-0421	2104195-16	Water
17	WI-AF-1FB32PP-0421	2104195-17	Water

A Stage 2B/4 data validation was performed on the analytical data for nine water samples and eight aqueous field blank samples collected on April 16, 2021 by CH2M Hill at the NAS Whidbey Island site in Washington. The samples were analyzed under the EPA Method "Determination of Selected Perfluorinated Alkyl Acids in Drinking Water by Solid Phase Extraction and Liquid Chromatography/Tandem Mass Spectrometry (LC/MS/MS)".

Specific method references are as follows:

Analysis Method References
PFAS USEPA Method 537.1

The data have been validated according to the protocols and quality control (QC) requirements of the analytical method, the Final Sampling and Analysis Plan Investigation of Per- and Polyfluoroalkyl Substances in Off-Base Drinking Water Ault Field, Area 6, and Outlying Landing Field Coupeville, Naval Air Station Whidbey Island, April, 2020, Field Change Request (FCR) No. 1,

September 2020, FCR No. 2, November 2020, and the DoD Final General Data Validation Guidelines, November 2019, and the USEPA Data Review and Validation Guidelines as follows:

- The USEPA "Data Review and Validation Guidelines for Perfluoroalkyl Substances (PFASs) Analyzed Using EPA Method 537," November 2018;
- and the reviewer's professional judgment.

The following data quality indicators were reviewed for this report:

Organics

- Date Completeness, Case Narrative & Custody Documentation
- Holding times
- Liquid Chromatography/Mass Spectrometry (LC/MS) Tuning
- Initial and continuing calibration summaries
- Method blank and field QC blank contamination
- Surrogate Spike recoveries
- Matrix Spike/Matrix Spike Duplicate (MS/MSD) recoveries
- Laboratory Control Sample/Laboratory Control Sample Duplicate (LCS/LCSD) recoveries
- Internal standard area and retention time summary forms
- Target Compound Identification
- Compound Quantitation
- Field Duplicate sample precision

A Stage 2B/4 data validation was performed with this review including a recalculation of 100% of the detected results in the samples.

Data Usability Assessment

There were no serious deficiencies of data.

The data are acceptable for the intended purposes. There were no qualifications.

Perfluorinated Alkyl Substances (PFAS)

Data Completeness, Case Narrative & Custody Documentation

• The case narrative and chain-of-custody documentation were included in the data package as required. All criteria were met.

Holding Times

• All samples were extracted within 14 days for water samples and analyzed within 28 days.

LC/MS Tuning

All criteria were met.

Initial Calibration

• All relative standard deviation (%RSD) and/or correlation coefficients criteria were met.

Continuing Calibration

• All percent difference (%D) and RRF criteria were met.

Method Blank

• The method blanks were free of contamination.

Field QC Blank

• Field QC sample results are summarized in the table below.

Blank ID	Compound	Conc. ng/L	Qualifier	Affected Samples
WI-CV-3FB11-0421	None - ND	#	(6)	=
WI-CV-3FB18-0421	None - ND	i a	-	₹
WI-CV-1FB37-0421	None - ND	*		
WI-A06-FB19-0421	None - ND	9		166
WI-AF-1FB32-0421	None - ND		12.	(89
WI-AF-1FB51-0421	None - ND	9	192	~
WI-A06-FB08-0421	None - ND	2	E E	a = = = = = = = = = = = = = = = = = = =
WI-AF-1FB32PP-0421	None - ND	ą.		127

Surrogate Spike Recoveries

• All samples exhibited acceptable surrogate %R values.

Matrix Spike/Matrix Spike Duplicate (MS/MSD) Recoveries

• MS/MSD samples were not analyzed.

Laboratory Control Samples (LCS)

The LCS samples exhibited acceptable percent recoveries (%R).

Internal Standard (IS) Area Performance

All internal standards met response and retention time (RT) criteria.

Target Compound Identification

All mass spectra and quantitation criteria were met.

Compound Quantitation

EDS Sample 10 had several compounds analyzed at various dilutions due to high concentrations of target compounds. The reporting limits were adjusted accordingly. No action was required.

Field Duplicate Sample Precision

Field duplicate samples are summarized below. The precision was acceptable.

Compound	WI-CV-3RW11-0421 ng/L	WI-CV-3RW11P-0421 ng/L	RPD	Qualifier
PFBS	33.5	33.0	2%	None
PFHxA	69.6	70.8	2%	
PFHpA	12.5	12.6	1%	
PFHxS	91.1	87.6	4%	
PFOA	346	375	8%	
PFOS	1.66	1.85	11%	

Please contact the undersigned at (561) 475-2000 if you have any questions or need further information.

Signed:

Nancy Weaver Dated: 5/28/21

Senior Chemist

Qualifier	Definition
U	The analyte was not detected and was reported as less than the LOD or as defined by the customer. The LOD has been adjusted for any dilution or concentration of the sample.
J	The reported result was an estimated value with an unknown bias.
J+	The result was an estimated quantity, but the result may be biased high.
J-	The result was an estimated quantity, but the result may be biased low.
N	The analysis indicates the presence of an analyte for which there was presumptive evidence to make a "tentative identification."
NJ	The analyte has been "tentatively identified" or "presumptively" as present and the associated numerical value was the estimated concentration in the sample.
UJ	The analyte was not detected and was reported as less than the LOD or as defined by the customer. However, the associated numerical value is approximate.
X	The sample results (including non-detects) were affected by serious deficiencies in the ability to analyze the sample and to meet published method and project quality control criteria. The presence or absence of the analyte cannot be substantiated by the data provided. Acceptance or rejection of the data should be decided by the project team (which should include a project chemist), but exclusion of the data is recommended.



Sample ID: V	VI-CV-3RW11-04	21									EPA Metho	d 537.1
Client Data						Lat	oratory Data					
Name:	CH2M Hill		Matrix:	Drin	king Water	Lab	Sample:	2104195-0	01	Column	BEH C18	
Project:	9000NVT8		Date Coll		pr-21 09:09	Dat	e Received:	20-Apr-21	09:32			
Location:	Drinking Water											
Analyte		CAS Number	Conc. (ng/L)	DL	LOD	LOQ	Qualifiers	Batch	Extracted	Samp Size	Analyzed	Dilution
PFBS	** - T - ** A A	375-73-5	33.5	0.767	1.54	2.05		B1D0157	25-Apr-21	0.244 L	27-Apr-21 00:09	1
PFHxA		307-24-4	69.6	0.767	1.54	2.05		B1D0157	25-Apr-21	0.244 L	27-Apr-21 00:09	1
HFPO-DA		13252-13-6	ND	0.767	1.54	2.05		B1D0157	25-Apr-21	0.244 L	27-Apr-21 00:09	1
PFHpA		375-85-9	12.5	0.767	1.54	2.05		B1D0157	25-Apr-21	0.244 L	27-Apr-21 00:09	1
ADONA		919005-14-4	ND	0.767	1.54	2.05		B1D0157	25-Apr-21	0.244 L	27-Apr-21 00:09	1
PFHxS		355-46-4	91.1	0.767	1.54	2.05		B1D0157	25-Apr-21	0.244 L	27-Apr-21 00:09	1
PFOA		335-67-1	346	0.767	1.54	2.05		B1D0157	25-Apr-21	0.244 L	27-Apr-21 00:09	1
PFNA		375-95-1	ND	0.767	1.54	2.05		B1D0157	25-Apr-21	0.244 L	27-Apr-21 00:09	1
PFOS		1763-23-1	1.66	0.767	1.54	2.05	J	B1D0157	25-Apr-21	0.244 L	27-Apr-21 00:09	1
9CI-PF3ONS		756426-58-1	ND	0.767	1.54	2.05		B1D0157	25-Apr-21	0.244 L	27-Apr-21 00:09	1
PFDA		335-76-2	ND	0.767	1.54	2.05		B1D0157	25-Apr-21	0.244 L	27-Apr-21 00:09	1
MeFOSAA		2355-31-9	ND	0.767	1.54	2.05		B1D0157	25-Apr-21	0.244 L	27-Apr-21 00:09	1
EtFOSAA		2991-50-6	ND	0.767	1.54	2.05		B1D0157	25-Apr-21	0.244 L	27-Apr-21 00:09	1
PFUnA		2058-94-8	ND	0.767	1.54	2.05		B1D0157	25-Apr-21	0.244 L	27-Apr-21 00:09	1
PFDoA		307-55-1	ND	0.767	1.54	2.05		B1D0157	25-Арг-21	0.244 L	27-Apr-21 00:09	1
PFTrDA		72629-94-8	ND	0.767	1.54	2.05		B1D0157	25-Apr-21	0.244 L	27-Apr-21 00:09	1
11CI-PF3OUdS		763051-92-9	ND	0.767	1.54	2.05		B1D0157	25-Арт-21	0.244 L	27-Apr-21 00:09	1
PFTeDA		376-06-7	ND	0.767	1.54	2.05		B1D0157	25-Apr-21	0.244 L	27-Apr-21 00:09	11
Labeled Standa	rds	Туре	% Recovery		Limits		Qualifiers	Batch	Extracted	Samp Size	Analyzed	Dilution
13C2-PFHxA		SURR	100		70 - 130			B1D0157	25-Apr-21	0.244 L	27-Apr-21 00:09	1
13C2-PFDA		SURR	91.8		70 - 130			B1D0157	25-Apr-21	0.244 L	27-Apr-21 00:09	1
d5-EtFOSAA		SURR	88.2		70 - 130			B1D0157	25-Apr-21	0.244 L	27-Apr-21 00:09	1
13C3-HFPO-DA		SURR	104		70 - 130			B1D0157	25-Apr-21	0.244 L	27-Apr-21 00:09	1

LOD - Limit of Detection LOQ - Limit of quantitation

DL - Detection Limit

Results reported to the DL.

When reported, PFHxS, PFOA, PFOS, MeFOSAA and EtFOSAA include both linear and branched isomers. Only the linear isomer is reported for all other analytes.

NW 5/26/21

Work Order 2104195 Page 10 of 566



Sample ID: V	VI-CV-3RW11P-0							EPA Method 537.1				
Client Data Name: Project:	CH2M Hill 9000NVT8		Matrix: Date Colle		king Water	Lab :	oratory Data Sample: Received:	2104195-0 20-Apr-21		Column	BEH C18	
Location:	Drinking Water				1			•				
Analyte		CAS Number	Conc. (ng/L)	DL	LOD	LOQ	Qualifiers	Batch	Extracted	Samp Size	Analyzed	Dilution
PFBS		375-73-5	33.0	0.766	1.53	2.04		B1D0157	25-Apr-21	0.245 L	27-Apr-21 00:20	1
PFHxA		307-24-4	70.8	0.766	1.53	2.04		B1D0157	25-Apr-21	0.245 L	27-Apr-21 00:20	1
HFPO-DA		13252-13-6	ND	0.766	1.53	2.04		B1D0157	25-Apr-21	0.245 L	27-Apr-21 00:20	1
PFHpA		375-85-9	12.6	0.766	1.53	2.04		B1D0157	25-Apr-21	0.245 L	27-Apr-21 00:20	1
ADONA		919005-14-4	ND	0.766	1.53	2.04		B1D0157	25-Apr-21	0.245 L	27-Apr-21 00:20	1
PFHxS		355-46-4	87.6	0.766	1.53	2.04		B1D0157	25-Apr-21	0.245 L	27-Apr-21 00:20	1
PFOA		335-67-1	375	0.766	1.53	2.04		B1D0157	25-Apr-21	0.245 L	27-Apr-21 00:20	1
PFNA		375-95-1	ND	0.766	1.53	2.04		B1D0157	25-Apr-21	0.245 L	27-Apr-21 00:20	1
PFOS		1763-23-1	1.85	0.766	1.53	2.04	J	B1D0157	25-Apr-21	0.245 L	27-Apr-21 00:20	1
9CI-PF3ONS		756426-58-1	ND	0.766	1.53	2.04		B1D0157	25-Apr-21	0.245 L	27-Apr-21 00:20	1
PFDA		335-76-2	ND	0.766	1.53	2.04		B1D0157	25-Apr-21	0.245 L	27-Apr-21 00:20	1
MeFOSAA		2355-31-9	ND	0.766	1.53	2.04		B1D0157	25-Apr-21	0.245 L	27-Apr-21 00:20	1
EtFOSAA		2991-50-6	ND	0.766	1.53	2.04		B1D0157	25-Apr-21	0.245 L	27-Apr-21 00:20	1
PFUnA		2058-94-8	ND	0.766	1.53	2.04		B1D0157	25-Apr-21	0.245 L	27-Apr-21 00:20	1
PFDoA		307-55-1	ND	0.766	1.53	2.04		B1D0157	25-Apr-21	0.245 L	27-Apr-21 00:20	1
PFTrDA		72629-94-8	ND	0.766	1.53	2.04		B1D0157	25-Apr-21	0.245 L	27-Apr-21 00:20	1
11Cl-PF3OUdS		763051-92-9	ND	0.766	1.53	2.04		BID0157	25-Apr-21	0.245 L	27-Apr-21 00:20	1
PFTeDA		376-06-7	ND	0.766	1.53	2.04		B1D0157	25-Apr-21	0.245 L	27-Apr-21 00:20	1
Labeled Standar	rds	Туре	% Recovery		Limits		Qualifiers	Batch	Extracted	Samp Size	Analyzed	Dilution
13C2-PFHxA		SURR	98.0		70 - 130			BID0157	25-Apr-21	0.245 L	27-Apr-21 00:20	1
13C2-PFDA		SURR	91.2		70 - 130			B1D0157	25-Apr-21	0.245 L	27-Apr-21 00:20	1
d5-EtFOSAA		SURR	81.7		70 - 130			B1D0157	25-Apr-21	0.245 L	27-Apr-21 00:20	
13C3-HFPO-DA		SURR	104		70 - 130			B1D0157	25-Apr-21	0.245 L	27-Apr-21 00:20	1

LOD - Limit of Detection LOQ - Limit of quantitation Results reported to the DL.

When reported, PFHxS, PFOA, PFOS, MeFOSAA and EtFOSAA include both linear and branched isomers. Only the linear isomer is reported for all other analytes.

NW 5/26/21

Work Order 2104195 Page 11 of 566



Sample ID: Wi	I-CV-3FB11-0421										EPA Metho	d 537.1
Client Data Name: Project: Location:	CH2M Hill 9000NVT8 Drinking Water		Matrix: Date Colle		king Water pr-21 09:13	Lab S	oratory Data Sample: Received:	2104195-0 20-Арг-21		Column	BEH C18	
Analyte		CAS Number	Conc. (ng/L)	DL	LOD	LOQ	Qualifiers	Batch	Extracted	Samp Size	Analyzed	Dilution
PFBS	The Street of the	375-73-5	ND	0.742	1.48	1.98		B1D0157	25-Apr-21	0.253 L	27-Apr-21 00:31	1
PFHxA		307-24-4	ND	0.742	1.48	1.98		B1D0157	25-Apr-21	0.253 L	27-Apr-21 00:31	1
HFPO-DA		13252-13-6	ND	0.742	1.48	1.98		B1D0157	25-Apr-21	0.253 L	27-Apr-21 00:31	1
PFHpA		375-85-9	ND	0.742	1.48	1.98		B1D0157	25-Apr-21	0.253 L	27-Apr-21 00:31	1
ADONA		919005-14-4	ND	0.742	1.48	1.98		B1D0157	25-Apr-21	0.253 L	27-Apr-21 00:31	1
PFHxS		355-46-4	ND	0.742	1.48	1.98		B1D0157	25-Apr-21	0.253 L	27-Apr-21 00:31	1
PFOA		335-67-1	ND	0.742	1.48	1.98		B1D0157	25-Apr-21	0.253 L	27-Apr-21 00:31	1
PFNA		375-95-1	ND	0.742	1.48	1.98		B1D0157	25-Apr-21	0.253 L	27-Apr-21 00:31	1
PFOS		1763-23-1	ND	0.742	1.48	1.98		B1D0157	25-Apr-21	0.253 L	27-Apr-21 00:31	1
9CI-PF3ONS		756426-58-1	ND	0.742	1.48	1.98		B1D0157	25-Apr-21	0.253 L	27-Apr-21 00:31	1
PFDA		335-76-2	ND	0.742	1.48	1.98		B1D0157	25-Apr-21	0.253 L	27-Apr-21 00:31	1
MeFOSAA		2355-31-9	ND	0.742	1.48	1.98		B1D0157	25-Apr-21	0.253 L	27-Apr-21 00:31	1
EtFOSAA		2991-50-6	ND	0.742	1.48	1.98		B1D0157	25-Apr-21	0.253 L	27-Apr-21 00:31	1
PFUnA		2058-94-8	ND	0.742	1.48	1.98		B1D0157	25-Apr-21	0.253 L	27-Арг-21 00:31	1
PFDoA		307-55-1	ND	0.742	1.48	1.98		B1D0157	25-Арг-21	0.253 L	27-Apr-21 00:31	1
PFTrDA		72629-94-8	ND	0.742	1.48	1.98		B1D0157	25-Apr-21	0.253 L	27-Apr-21 00:31	1
11CI-PF3OUdS		763051-92-9	ND	0.742	1.48	1.98		B1D0157	25-Apr-21	0.253 L	27-Apr-21 00:31	1
PFTeDA		376-06-7	ND	0.742	1.48	1.98		B1D0157	25-Apr-21	0.253 L	27-Apr-21 00:31	1
Labeled Standard	ls	Туре	% Recovery		Limits		Qualifiers	Batch	Extracted	Samp Size	Analyzed	Dilution
13C2-PFHxA		SURR	99.2		70 - 130			B1D0157	25-Apr-21	0.253 L	27-Apr-21 00:31	I
13C2-PFDA		SURR	91.8		70 - 130			B1D0157	25-Арг-21	0.253 L	27-Apr-21 00:31	1
d5-EtFOSAA		SURR	90.2		70 - 130			B1D0157	25-Apr-21	0.253 L	27-Apr-21 00:31	- 1
13C3-HFPO-DA		SURR	105		70 - 130			B1D0157	25-Apr-21	0.253 L	27-Apr-21 00:31	1

LOD - Limit of Detection LOQ - Limit of quantitation Results reported to the DL.

When reported, PFHxS, PFOA, PFOS, MeFOSAA and EtFOSAA include both linear and branched isomers. Only the linear isomer is reported for all other analytes.

nu s/26/21

Work Order 2104195 Page 12 of 566



Sample ID: W	T-CV-3RW18-04	21									EPA Metho	d 537.1
Client Data Name: Project: Location:	CH2M Hill 9000NVT8 Drinking Water		Matrix: Date Colle		ing Water pr-21 10:19	Lab S	oratory Data Sample: Received:	2104195-0 20-Apr-21		Column	BEH C18	
Analyte		CAS Number	Conc. (ng/L)	DL	LOD	LOQ	Qualifiers	Batch	Extracted	Samp Size	Analyzed	Dilution
PFBS		375-73-5	ND	0.720	1.44	1.92		BID0157	25-Apr-21	0.260 L	27-Apr-21 00:42	1
PFHxA		307-24-4	ND	0.720	1.44	1.92		B1D0157	25-Apr-21	0.260 L	27-Apr-21 00:42	1
HFPO-DA		13252-13-6	ND	0.720	1.44	1.92		B1D0157	25-Apr-21	0.260 L	27-Apr-21 00:42	1
PFHpA		375-85-9	ND	0.720	1.44	1.92		B1D0157	25-Apr-21	0.260 L	27-Apr-21 00:42	1
ADONA		919005-14-4	ND	0.720	1.44	1.92		B1D0157	25-Apr-21	0.260 L	27-Арг-21 00:42	1
PFHxS		355-46-4	ND	0.720	1.44	1.92		B1D0157	25-Apr-21	0.260 L	27-Apr-21 00:42	1
PFOA		335-67-1	ND	0.720	1.44	1.92		B1D0157	25-Apr-21	0.260 L	27-Apr-21 00:42	1
PFNA		375-95-1	ND	0.720	1.44	1.92		B1D0157	25-Apr-21	0.260 L	27-Apr-21 00:42	1
PFOS		1763-23-1	ND	0.720	1.44	1.92		B1D0157	25-Apr-21	0.260 L	27-Apr-21 00:42	1
9CI-PF3ONS		756426-58-1	ND	0.720	1.44	1.92		B1D0157	25-Apr-21	0.260 L	27-Apr-21 00:42	1
PFDA		335-76-2	ND	0.720	1.44	1.92		B1D0157	25-Apr-21	0.260 L	27-Apr-21 00:42	1
MeFOSAA		2355-31-9	ND	0.720	1.44	1.92		B1D0157	25-Apr-21	0.260 L	27-Apr-21 00:42	I
EtFOSAA		2991-50-6	ND	0.720	1.44	1.92		B1D0157	25-Apr-21	0.260 L	27-Apr-21 00:42	1
PFUnA		2058-94-8	ND	0.720	1.44	1.92		B1D0157	25-Apr-21	0.260 L	27-Apr-21 00:42	1
PFDoA		307-55-1	ND	0.720	1,44	1.92		B1D0157	25-Apr-21	0.260 L	27-Apr-21 00:42	1
PFTrDA		72629-94-8	ND	0.720	1.44	1.92		B1D0157	25-Apr-21	0.260 L	27-Apr-21 00:42	1
11CI-PF3OUdS		763051-92-9	ND	0.720	1.44	1.92		B1D0157	25-Арг-21	0.260 L	27-Apr-21 00:42	1
PFTeDA		376-06-7	ND	0.720	1.44	1.92		B1D0157	25-Apr-21	0.260 L	27-Apr-21 00:42	1
Labeled Standar	ds	Type	% Recovery		Limits		Qualifiers	Batch	Extracted	Samp Size	Analyzed	Dilution
13C2-PFHxA		SURR	96.3		70 - 130			B1D0157	25-Apr-21	0.260 L	27-Apr-21 00:42	1
13C2-PFDA		SURR	88.8		70 - 130			B1D0157	25-Apr-21	0.260 L	27-Apr-21 00:42	1
d5-EtFOSAA		SURR	89.4		70 - 130			B1D0157	25-Apr-21	0.260 L	27-Apr-21 00:42	
13C3-HFPO-DA		SURR	102		70 - 130			B1D0157	25-Apr-21	0.260 L	27-Apr-21 00:42	1

LOD - Limit of Detection LOQ - Limit of quantitation Results reported to the DL.

When reported, PFHxS, PFOA, PFOS, MeFOSAA and EtFOSAA include both linear and branched isomers. Only the linear isomer is reported for all other analytes.

Work Order 2104195 Page 13 of 566



Sample ID: WI	I-CV-3FB18-042	1									EPA Metho	d 537.1
Client Data Name: Project: Location:	CH2M Hill 9000NVT8 Drinking Water		Matrix: Date Colk		ing Water pr-21 10:21	Lab S	oratory Data Sample: Received:	2104195-0 20-Apr-21		Column	BEH C18	
Analyte		CAS Number	Conc. (ng/L)	DL	LOD	LOQ	Qualifiers	Batch	Extracted	Samp Size	Analyzed	Dilution
PFBS		375-73-5	ND	0.741	1.48	1.98		B1D0157	25-Apr-21	0.253 L	27-Apr-21 00:53	1
PFHxA		307-24-4	ND	0.741	1.48	1.98		B1D0157	25-Apr-21	0.253 L	27-Apr-21 00:53	1
HFPO-DA		13252-13-6	ND	0.741	1.48	1.98		B1D0157	25-Apr-21	0.253 L	27-Apr-21 00:53	1
PFHpA		375-85-9	ND	0.741	1.48	1.98		B1D0157	25-Apr-21	0.253 L	27-Арг-21 00:53	1
ADONA		919005-14-4	ND	0.741	1.48	1.98		B1D0157	25-Apr-21	0.253 L	27-Apr-21 00:53	1
PFHxS		355-46-4	ND	0.741	1.48	1.98		B1D0157	25-Apr-21	0.253 L	27-Apr-21 00:53	1
PFOA		335-67-1	ND	0.741	1.48	1.98		B1D0157	25-Apr-21	0.253 L	27-Apr-21 00:53	- 1
PFNA		375-95-1	ND	0.741	1.48	1.98		B1D0157	25-Apr-21	0.253 L	27-Apr-21 00:53	1
PFOS		1763-23-1	ND	0.741	1.48	1.98		B1D0157	25-Apr-21	0.253 L	27-Apr-21 00:53	1
9CI-PF3ONS		756426-58-1	ND	0.741	1.48	1.98		B1D0157	25-Apr-21	0.253 L	27-Apr-21 00:53	1
PFDA		335-76-2	ND	0.741	1.48	1.98		B1D0157	25-Арг-21	0.253 L	27-Apr-21 00:53	1
MeFOSAA		2355-31-9	ND	0.741	1.48	1.98		B1D0157	25-Apr-21	0.253 L	27-Apr-21 00:53	1
EtFOSAA		2991-50-6	ND	0.741	1.48	1.98		B1D0157	25-Apr-21	0.253 L	27-Apr-21 00:53	1
PFUnA		2058-94-8	ND	0.741	1.48	1.98		B1D0157	25-Apr-21	0.253 L	27-Apr-21 00:53	1
PFDoA		307-55-1	ND	0.741	1.48	1.98		B1D0157	25-Apr-21	0.253 L	27-Apr-21 00:53	1
PFTrDA		72629-94-8	ND	0.741	1.48	1.98		B1D0157	25-Apr-21	0.253 L	27-Apr-21 00:53	1
11CI-PF3OUdS		763051-92-9	ND	0.741	1.48	1.98		B1D0157	25-Apr-21	0.253 L	27-Apr-21 00:53	1
PFTeDA		376-06-7	ND	0.741	1.48	1.98		B1D0157	25-Apr-21	0.253 L	27-Apr-21 00:53	1
Labeled Standard	ls	Туре	% Recovery		Limits		Qualifiers	Batch	Extracted	Samp Size	Analyzed	Dilution
13C2-PFHxA		SURR	96.9		70 - 130			B1D0157	25-Арт-21	0.253 L	27-Apr-21 00:53	1
13C2-PFDA		SURR	87.6		70 - 130			B1D0157	25-Apr-21	0.253 L	27-Apr-21 00:53	1
d5-EtFOSAA		SURR	85.8		70 - 130			B1D0157	25-Apr-21	0.253 L	27-Apr-21 00:53	1
13C3-HFPO-DA		SURR	103		70 - 130			B1D0157	25-Apr-21	0.253 L	27-Apr-21 00:53	1

LOD - Limit of Detection LOQ - Limit of quantitation Results reported to the DL.

When reported, PFHxS, PFOA, PFOS, MeFOSAA and EtFOSAA include both linear and branched isomers. Only the linear isomer is reported for all other analytes.

nu stablat

Work Order 2104195 Page 14 of 566



Sample ID: V	WI-CV-1RW37-04	21									EPA Metho	d 537.1
Client Data						Labo	oratory Data					
Name:	CH2M Hill		Matrix:	Drinl	king Water	Lab S	Sample:	2104195-0)6	Column	BEH C18	
Project:	9000NVT8		Date Colle		pr-21 10:41	Date	Received:	20-Apr-21	09:32			
Location:	Drinking Water				-							
Analyte		CAS Number	Conc. (ng/L)	DL	LOD	LOQ	Qualifiers	Batch	Extracted	Samp Size	Analyzed	Dilution
PFBS		375-73-5	ND	0.735	1.47	1.96		B1D0157	25-Apr-21	0.255 L	27-Apr-21 01:04	1
PFHxA		307-24-4	ND	0.735	1.47	1.96		B1D0157	25-Apr-21	0.255 L	27-Apr-21 01:04	1
HFPO-DA		13252-13-6	ND	0.735	1.47	1.96		B1D0157	25-Apr-21	0.255 L	27-Apr-21 01:04	1
PFHpA		375-85-9	ND	0.735	1.47	1.96		B1D0157	25-Apr-21	0.255 L	27-Apr-21 01:04	1
ADONA		919005-14-4	ND	0.735	1.47	1.96		B1D0157	25-Apr-21	0.255 L	27-Apr-21 01:04	1
PFHxS		355-46-4	ND	0.735	1.47	1.96		B1D0157	25-Apr-21	0.255 L	27-Apr-21 01:04	1
PFOA		335-67-1	ND	0.735	1.47	1.96		B1D0157	25-Apr-21	0.255 L	27-Apr-21 01:04	1
PFNA		375-95-1	ND	0.735	1.47	1.96		B1D0157	25-Apr-21	0.255 L	27-Apr-21 01:04	1
PFOS		1763-23-1	ND	0.735	1.47	1.96		B1D0157	25-Apr-21	0.255 L	27-Apr-21 01:04	1
9CI-PF3ONS		756426-58-1	ND	0.735	1.47	1.96		B1D0157	25-Apr-21	0.255 L	27-Apr-21 01:04	1
PFDA		335-76-2	ND	0.735	1.47	1.96		B1D0157	25-Apr-21	0.255 L	27-Apr-21 01:04	1
MeFOSAA		2355-31-9	ND	0.735	1.47	1.96		B1D0157	25-Apr-21	0.255 L	27-Apr-21 01:04	1
EtFOSAA		2991-50-6	ND	0.735	1.47	1.96		B1D0157	25-Арг-21	0.255 L	27-Apr-21 01:04	1
PFUnA		2058-94-8	ND	0.735	1.47	1.96		B1D0157	25-Apr-21	0.255 L	27-Apr-21 01:04	1
PFDoA		307-55-1	ND	0.735	1.47	1.96		B1D0157	25-Apr-21	0.255 L	27-Apr-21 01:04	-1
PFTrDA		72629-94-8	ND	0.735	1.47	1.96		B1D0157	25-Apr-21	0.255 L	27-Арг-21 01:04	1
11CI-PF3OUdS		763051-92-9	ND	0.735	1.47	1.96		B1D0157	25-Apr-21	0.255 L	27-Apr-21 01:04	1
PFTeDA		376-06-7	ND	0.735	1.47	1.96		B1D0157	25-Apr-21	0.255 L	27-Apr-21 01:04	1
Labeled Standa	rds	Type	% Recovery		Limits		Qualifiers	Batch	Extracted	Samp Size	Analyzed	Dilution
13C2-PFHxA		SURR	98.0		70 - 130			B1D0157	25-Apr-21	0.255 L	27-Apr-21 01:04	- 1
13C2-PFDA		SURR	94.1		70 - 130			B1D0157	25-Apr-21	0.255 L	27-Apr-21 01:04	
d5-EtFOSAA		SURR	89.9		70 - 130			B1D0157	25-Арг-21	0,255 L	27-Apr-21 01:04	1
13C3-HFPO-DA		SURR	104		70 - 130			B1D0157	25-Apr-21	0.255 L	27-Apr-21 01:04	1

LOD - Limit of Detection LOQ - Limit of quantitation Results reported to the DL.

When reported, PFHxS, PFOA, PFOS, MeFOSAA and EtFOSAA include both linear and branched isomers. Only the linear isomer is reported for all other analytes.



Sample ID: WI	-CV-1FB37-042	21									EPA Metho	d 537.1
Client Data				5.1			oratory Data	2104105 (77			
	CH2M Hill		Matrix:		ing Water		Sample:	2104195-0		Column	BEH C18	
	9000NVT8		Date Coll	ected: 16-A	pr-21 10:43	Date	Received:	20-Apr-21	09:32			
Location:	Drinking Water											
Analyte		CAS Number	Conc. (ng/L)	DL	LOD	LOQ	Qualifiers	Batch	Extracted	Samp Size	Analyzed	Dilution
PFBS		375-73-5	ND	0.738	1.48	1.97		BID0157	25-Apr-21	0.254 L	27-Apr-21 01:15	1
PFHxA		307-24-4	ND	0.738	1.48	1.97		B1D0157	25-Apr-21	0.254 L	27-Apr-21 01:15	1
HFPO-DA		13252-13-6	ND	0.738	1.48	1.97		B1D0157	25-Apr-21	0.254 L	27-Apr-21 01:15	1
PFHpA		375-85-9	ND	0.738	1.48	1.97		B1D0157	25-Apr-21	0.254 L	27-Apr-21 01:15	1
ADONA		919005-14-4	ND	0.738	1.48	1.97		B1D0157	25-Apr-21	0.254 L	27-Apr-21 01:15	1
PFHxS		355-46-4	ND	0.738	1.48	1.97		B1D0157	25-Apr-21	0.254 L	27-Apr-21 01:15	1
PFOA		335-67-1	ND	0.738	1.48	1.97		B1D0157	25-Apr-21	0.254 L	27-Apr-21 01:15	1 -
PFNA		375-95-1	ND	0.738	1.48	1.97		B1D0157	25-Apr-21	0.254 L	27-Apr-21 01:15	1
PFOS		1763-23-1	ND	0.738	1.48	1.97		B1D0157	25-Apr-21	0.254 L	27-Apr-21 01:15	1
9Cl-PF3ONS		756426-58-1	ND	0.738	1.48	1.97		B1D0157	25-Apr-21	0.254 L	27-Apr-21 01:15	1
PFDA		335-76-2	ND	0.738	1.48	1.97		B1D0157	25-Apr-21	0.254 L	27-Apr-21 01:15	1
MeFOSAA		2355-31-9	ND	0.738	1.48	1.97		B1D0157	25-Apr-21	0.254 L	27-Apr-21 01:15	1
EtFOSAA		2991-50-6	ND	0.738	1.48	1.97		B1D0157	25-Apr-21	0.254 L	27-Apr-21 01:15	1
PFUnA		2058-94-8	ND	0.738	1.48	1.97		B1D0157	25-Apr-21	0.254 L	27-Apr-21 01:15	1
PFDoA		307-55-1	ND	0.738	1.48	1.97		B1D0157	25-Apr-21	0.254 L	27-Apr-21 01:15	I
PFTrDA		72629-94-8	ND	0.738	1.48	1.97		B1D0157	25-Apr-21	0.254 L	27-Apr-21 01:15	ì
11Cl-PF3OUdS		763051-92-9	ND	0.738	1.48	1.97		B1D0157	25-Apr-21	0.254 L	27-Apr-21 01:15	_1
PFTeDA		376-06-7	ND	0.738	1.48	1.97		B1D0157	25-Apr-21	0.254 L	27-Apr-21 01:15	11
Labeled Standard	S	Туре	% Recovery		Limits		Qualifiers	Batch	Extracted	Samp Size	Analyzed	Dilution
13C2-PFHxA		SURR	98.1		70 - 130			B1D0157	25-Apr-21	0.254 L	27-Apr-21 01:15	1
13C2-PFDA		SURR	89.1		70 - 130			B1D0157	25-Apr-21	0.254 L	27-Apr-21 01:15	L
d5-EtFOSAA		SURR	86.8		70 - 130			B1D0157	25-Apr-21	0.254 L	27-Apr-21 01:15	1
13C3-HFPO-DA		SURR	102		70 - 130			B1D0157	25-Apr-21	0.254 L	27-Apr-21 01:15	1
DI Detection Limit		OD - Limit of Detection	Daculte rane	orted to the DL.			When re	norted DELIVS	PEOA PEOS M	teFOSAA and Ft	FOSAA include both	

LOD - Limit of Detection LOQ - Limit of quantitation Results reported to the DL.

When reported, PFHxS, PFOA, PFOS, MeFOSAA and EtFOSAA include both linear and branched isomers. Only the linear isomer is reported for all other analytes.

Mu 5/26/21

Work Order 2104195 Page 16 of 566



Sample ID: W	/I-A06-RW19-042	21									EPA Metho	d 537.1
Client Data Name: Project: Location:	CH2M Hill 9000NVT8 Drinking Water		Matrix: Date Colle		king Water Apr-21 13:25	Lab	oratory Data Sample: Received:	2104195-(20-Apr-21		Column	BEH C18	
Analyte		CAS Number	Conc. (ng/L)	DL	LOD	LOQ	Qualifiers	Batch	Extracted	Samp Size	Analyzed	Dilution
PFBS		375-73-5	65.6	0.727	1.45	1.94		B1D0157	25-Apr-21	0.258 L	27-Apr-21 01:26	1
PFHxA		307-24-4	61.7	0.727	1.45	1.94		B1D0157	25-Apr-21	0.258 L	27-Apr-21 01:26	1
HFPO-DA		13252-13-6	ND	0.727	1.45	1.94		B1D0157	25-Apr-21	0.258 L	27-Apr-21 01:26	1
PFHpA		375-85-9	30.9	0.727	1.45	1.94		B1D0157	25-Apr-21	0.258 L	27-Apr-21 01:26	Ť
ADONA		919005-14-4	ND	0.727	1.45	1.94		B1D0157	25-Apr-21	0.258 L	27-Apr-21 01:26	1
PFHxS		355-46-4	299	0.727	1.45	1.94		B1D0157	25-Apr-21	0.258 L	27-Apr-21 01:26	1
PFOA		335-67-1	48.6	0.727	1.45	1.94		B1D0157	25-Apr-21	0.258 L	27-Apr-21 01:26	1
PFNA		375-95-1	2.87	0.727	1.45	1.94		B1D0157	25-Apr-21	0.258 L	27-Apr-21 01:26	1
PFOS		1763-23-1	99.0	0.727	1.45	1.94		B1D0157	25-Apr-21	0.258 L	27-Apr-21 01:26	1
9CI-PF3ONS		756426-58-1	ND	0.727	1.45	1.94		B1D0157	25-Apr-21	0.258 L	27-Apr-21 01:26	1
PFDA		335-76-2	ND	0.727	1.45	1.94		B1D0157	25-Apr-21	0.258 L	27-Apr-21 01:26	1
MeFOSAA		2355-31-9	ND	0.727	1.45	1.94		B1D0157	25-Apr-21	0.258 L	27-Apr-21 01:26	1
EtFOSAA		2991-50-6	ND	0.727	1.45	1.94		B1D0157	25-Apr-21	0.258 L	27-Apr-21 01:26	1
PFUnA		2058-94-8	ND	0.727	1.45	1.94		B1D0157	25-Apr-21	0.258 L	27-Apr-21 01:26	1
PFDoA		307-55-1	ND	0.727	1.45	1.94		B1D0157	25-Apr-21	0.258 L	27-Apr-21 01:26	1
PFTrDA		72629-94-8	ND	0.727	1.45	1.94		B1D0157	25-Apr-21	0.258 L	27-Apr-21 01:26	1
11Cl-PF3OUdS		763051-92-9	ND	0.727	1.45	1.94		BID0157	25-Apr-21	0.258 L	27-Apr-21 01:26	1
PFTeDA		376-06-7	ND	0.727	1.45	1.94		B1D0157	25-Apr-21	0.258 L	27-Apr-21 01:26	1
Labeled Standar	rds	Type	% Recovery		Limits		Qualifiers	Batch	Extracted	Samp Size	Analyzed	Dilution
13C2-PFHxA		SURR	96.3		70 - 130			BID0157	25-Apr-21	0.258 L	27-Apr-21 01:26	1
13C2-PFDA		SURR	89.1		70 - 130			B1D0157	25-Apr-21	0.258 L	27-Apr-21 01:26	
d5-EtFOSAA		SURR	81.7		70 - 130			B1D0157	25-Apr-21	0.258 L	27-Apr-21 01:26	
13C3-HFPO-DA		SURR	99.8		70 - 130			B1D0157	25-Apr-21	0.258 L	27-Apr-21 01:26	1

LOD - Limit of Detection LOQ - Limit of quantitation Results reported to the DL.

When reported, PFHxS, PFOA, PFOS, MeFOSAA and EtFOSAA include both linear and branched isomers. Only the linear isomer is reported for all other analytes.

M 5/26/21

Work Order 2104195 Page 17 of 566



Sample ID: WI	-A06-FB19-0421										EPA Metho	d 537.1
	CH2M Hill 9000NVT8		Matrix: Date Colle		king Water pr-21 13:27	Lab S	oratory Data Sample: Received:	2104195-0 20-Apr-21		Column:	BEH C18	
Location:	Drinking Water				-							
Analyte		CAS Number	Conc. (ng/L)	DL	LOD	LOQ	Qualifiers	Batch	Extracted	Samp Size	Analyzed	Dilution
PFBS		375-73-5	ND	0.765	1.53	2.04		B1D0206	28-Apr-21	0.245 L	30-Apr-21 01:06	1
PFHxA		307-24-4	ND	0.765	1.53	2.04		B1D0206	28-Apr-21	0.245 L	30-Apr-21 01:06	1
HFPO-DA		13252-13-6	ND	0.765	1.53	2.04		B1D0206	28-Apr-21	0.245 L	30-Apr-21 01:06	1
PFHpA		375-85-9	ND	0.765	1.53	2.04		B1D0206	28-Apr-21	0.245 L	30-Apr-21 01:06	1
ADONA		919005-14-4	ND	0.765	1.53	2.04		B1D0206	28-Apr-21	0.245 L	30-Apr-21 01:06	1
PFHxS		355-46-4	ND	0.765	1.53	2.04		B1D0206	28-Арг-21	0.245 L	30-Арг-21 01:06	1
PFOA		335-67-1	ND	0.765	1.53	2.04		B1D0206	28-Apr-21	0.245 L	30-Apr-21 01:06	1
PFNA		375-95-1	ND	0.765	1.53	2.04		B1D0206	28-Apr-21	0.245 L	30-Apr-21 01:06	1
PFOS		1763-23-1	ND	0.765	1.53	2.04		B1D0206	28-Apr-21	0.245 L	30-Apr-21 01:06	1
9CI-PF3ONS		756426-58-1	ND	0.765	1.53	2.04		B1D0206	28-Арг-21	0.245 L	30-Apr-21 01:06	1
PFDA		335-76-2	ND	0.765	1.53	2.04		B1D0206	28-Apr-21	0.245 L	30-Арт-21 01:06	1
MeFOSAA		2355-31-9	ND	0.765	1.53	2.04		B1D0206	28-Apr-21	0.245 L	30-Apr-21 01:06	1
EtFOSAA		2991-50-6	ND	0.765	1.53	2.04		B1D0206	28-Apr-21	0.245 L	30-Apr-21 01:06	1
PFUnA		2058-94-8	ND	0.765	1.53	2.04		B1D0206	28-Apr-21	0.245 L	30-Apr-21 01:06	1
PFDoA		307-55-1	ND	0.765	1.53	2.04		B1D0206	28-Apr-21	0.245 L	30-Apr-21 01:06	1
PFTrDA		72629-94-8	ND	0.765	1.53	2.04		B1D0206	28-Apr-21	0.245 L	30-Арг-21 01:06	1
11CI-PF3OUdS		763051-92-9	ND	0.765	1.53	2.04		B1D0206	28-Apr-21	0.245 L	30-Apr-21 01:06	1
PFTeDA		376-06-7	ND	0.765	1.53	2.04		B1D0206	28-Apr-21	0.245 L	30-Apr-21 01:06	1
Labeled Standard	S	Туре	% Recovery		Limits		Qualifiers	Batch	Extracted	Samp Size	Analyzed	Dilution
13C2-PFHxA		SURR	110		70 - 130			B1D0206	28-Apr-21	0.245 L	30-Apr-21 01:06	1
13C2-PFDA		SURR	108		70 - 130			B1D0206	28-Apr-21	0.245 L	30-Apr-21 01:06	1
d5-EtFOSAA		SURR	91.4		70 - 130			B1D0206	28-Арг-21	0.245 L	30-Apr-21 01:06	1.
13C3-HFPO-DA		SURR	121		70 - 130			B1D0206	28-Apr-21	0.245 L	30-Apr-21 01:06	I

LOD - Limit of Detection LOQ - Limit of quantitation Results reported to the DL.

When reported, PFHxS, PFOA, PFOS, MeFOSAA and EtFOSAA include both linear and branched isomers. Only the linear isomer is reported for all other analytes.

Work Order 2104195 Page 18 of 566



Sample ID: W	I-AF-1RW32-042	21									EPA Metho	d 537.1
Client Data Name: Project:	CH2M Hill 9000NVT8		Matrix: Date Coll		king Water pr-21 12:39	Lab S	oratory Data Sample: Received:	2104195-1 20-Apr-21	-	Column	BEH C18	
Location:	Drinking Water											
Analyte		CAS Number	Conc. (ng/L)	DL	LOD	LOQ	Qualifiers	Batch	Extracted	Samp Size	Analyzed	Dilution
PFBS		375-73-5	1170	75.9	152	202	Ø	B1D0157	25-Apr-21	0.247 L	28-Apr-21 15:28	100
PFHxA		307-24-4	863	75.9	152	202	Ø	B1D0157	25-Apr-21	0.247 L	28-Apr-21 15:28	100
HFPO-DA		13252-13-6	ND	0.759	1.52	2.02		B1D0157	25-Apr-21	0.247 L	27-Apr-21 01:48	1
PFHpA		375-85-9	99.6	0.759	1.52	2.02		B1D0157	25-Apr-21	0.247 L	27-Арг-21 01:48	1
ADONA		919005-14-4	ND	0.759	1.52	2.02		B1D0157	25-Apr-21	0.247 L	27-Apr-21 01:48	1
PFHxS		355-46-4	10800	75.9	152	202	Ø	B1D0157	25-Apr-21	0.247 L	28-Apr-21 15:28	100
PFOA		335-67-1	306	0.759	1.52	2.02		B1D0157	25-Apr-21	0.247 L	27-Apr-21 01:48	1
PFNA		375-95-1	3.24	0.759	1.52	2.02	70	B1D0157	25-Apr-21	0.247 L	27-Apr-21 01:48	1
PFOS		1763-23-1	46800	152	303	405	D	B1D0157	25-Apr-21	0.247 L	28-Apr-21 15:39	200
9CI-PF3ONS		756426-58-1	ND	0.759	1.52	2.02		B1D0157	25-Apr-21	0.247 L	27-Apr-21 01:48	1
PFDA		335-76-2	0.948	0.759	1.52	2.02	J	B1D0157	25-Apr-21	0.247 L	27-Apr-21 01:48	1
MeFOSAA		2355-31-9	ND	0.759	1.52	2.02		BID0157	25-Apr-21	0.247 L	27-Apr-21 01:48	1
EtFOSAA		2991-50-6	ND	0.759	1.52	2.02		B1D0157	25-Apr-21	0.247 L	27-Apr-21 01:48	1
PFUnA		2058-94-8	ND	0.759	1.52	2.02		B1D0157	25-Apr-21	0.247 L	27-Apr-21 01:48	1
PFDoA		307-55-1	ND	0.759	1.52	2.02		B1D0157	25-Apr-21	0.247 L	27-Apr-21 01:48	1
PFTrDA		72629-94-8	ND	0.759	1.52	2.02		B1D0157	25-Apr-21	0.247 L	27-Apr-21 01:48	1
11Cl-PF3OUdS		763051-92-9	ND	0.759	1.52	2.02		BID0157	25-Apr-21	0.247 L	27-Apr-21 01:48	1
PFTeDA		376-06-7	ND	0.759	1.52	2.02		B1D0157	25-Apr-21	0.247 L	27-Apr-21 01:48	1
Labeled Standard	is	Type	% Recovery		Limits		Qualifiers	Batch	Extracted	Samp Size	Analyzed	Dilution
13C2-PFHxA		SURR	95.1		70 - 130			BID0157	25-Apr-21	0.247 L	27-Apr-21 01:48	1
13C2-PFDA		SURR	83.9		70 - 130			B1D0157	25-Apr-21	0.247 L	27-Apr-21 01:48	1
d5-EtFOSAA		SURR	79.3		70 - 130			B1D0157	25-Apr-21	0.247 L	27-Apr-21 01:48	1
13C3-HFPO-DA		SURR	95.4		70 - 130			B1D0157	25-Apr-21	0.247 L	27-Apr-21 01:48	1

LOD - Limit of Detection LOQ - Limit of quantitation Results reported to the DL.

When reported, PFHxS, PFOA, PFOS, MeFOSAA and EtFOSAA include both linear and branched isomers. Only the linear isomer is reported for all other analytes.

pur strotzi

Work Order 2104195 Page 19 of 566



Sample ID: V	VI-AF-1FB32-0421										EPA Metho	d 537.1
Client Data						Labo	oratory Data					
Name:	CH2M Hill		Matrix:	Drink	ing Water	Lab S	Sample:	2104195-1	11	Column:	BEH C18	
Project:	9000NVT8		Date Colle	ected: 16-A	pr-21 12:41	Date	Received:	20-Apr-21	09:32			
Location:	Drinking Water				•							
Analyte		CAS Number	Conc. (ng/L)	DL	LOD	LOQ	Qualifiers	Batch	Extracted	Samp Size	Analyzed	Dilution
PFBS	3 THE 20CH 1	375-73-5	ND	0.740	1.48	1.97		B1D0206	28-Арг-21	0.253 L	30-Арг-21 21:26	1
PFHxA		307-24-4	ND	0.740	1.48	1.97		B1D0206	28-Apr-21	0.253 L	30-Apr-21 21:26	1
HFPO-DA		13252-13-6	ND	0.740	1.48	1.97		B1D0206	28-Apr-21	0.253 L	30-Apr-21 21:26	1
PFHpA		375-85-9	ND	0.740	1.48	1.97		B1D0206	28-Apr-21	0.253 L	30-Арг-21 21:26	1
ADONA		919005-14-4	ND	0.740	1.48	1.97		B1D0206	28-Apr-21	0.253 L	30-Apr-21 21:26	1
PFHxS		355-46-4	ND	0.740	1.48	1.97		B1D0206	28-Apr-21	0.253 L	30-Apr-21 21:26	î
PFOA		335-67-1	ND	0.740	1.48	1.97		B1D0206	28-Apr-21	0.253 L	30-Apr-21 21:26	1
PFNA		375-95-1	ND	0.740	1.48	1.97		B1D0206	28-Apr-21	0.253 L	30-Apr-21 21:26	1
PFOS		1763-23-1	ND	0.740	1.48	1.97		B1D0206	28-Apr-21	0.253 L	30-Apr-21 21:26	1
9CI-PF3ONS		756426-58-1	ND	0.740	1.48	1.97		B1D0206	28-Apr-21	0.253 L	30-Apr-21 21:26	1
PFDA		335-76-2	ND	0.740	1.48	1.97		B1D0206	28-Apr-21	0.253 L	30-Apr-21 21:26	1
MeFOSAA		2355-31-9	ND	0.740	1.48	1.97		B1D0206	28-Apr-21	0.253 L	30-Apr-21 21:26	1
EtFOSAA		2991-50-6	ND	0.740	1.48	1.97		B1D0206	28-Apr-21	0.253 L	30-Apr-21 21:26	1
PFUnA		2058-94-8	ND	0.740	1.48	1.97		B1D0206	28-Apr-21	0.253 L	30-Apr-21 21:26	1
PFDoA		307-55-1	ND	0.740	1,48	1.97		B1D0206	28-Apr-21	0.253 L	30-Apr-21 21:26	1
PFTrDA		72629-94-8	ND	0.740	1.48	1.97		B1D0206	28-Apr-21	0.253 L	30-Apr-21 21:26	Ţ
11Cl-PF3OUdS		763051-92-9	ND	0.740	1.48	1.97		B1D0206	28-Apr-21	0.253 L	30-Apr-21 21:26	1
PFTeDA		376-06-7	ND	0.740	1.48	1.97		B1D0206	28-Apr-21	0.253 L	30-Apr-21 21:26	l
Labeled Standa	rds	Туре	% Recovery		Limits		Qualifiers	Batch	Extracted	Samp Size	Analyzed	Dilution
13C2-PFHxA		SURR	103		70 - 130			B1D0206	28-Apr-21	0.253 L	30-Apr-21 21:26	1
13C2-PFDA		SURR	109		70 - 130			B1D0206	28-Apr-21	0.253 L	30-Apr-21 21:26	1
d5-EtFOSAA		SURR	94.4		70 - 130			B1D0206	28-Apr-21	0.253 L	30-Apr-21 21:26	
13C3-HFPO-DA		SURR	107		70 - 130			B1D0206	28-Apr-21	0.253 L	30-Apr-21 21:26	1

LOD - Limit of Detection LOQ - Limit of quantitation Results reported to the DL.

When reported, PFHxS, PFOA, PFOS, MeFOSAA and EtFOSAA include both linear and branched isomers. Only the linear isomer is reported for all other analytes.

NU S126/21

Work Order 2104195 Page 20 of 566



	21									EPA Metho	a 537.1
CH2M Hill 9000NVT8 Drinking Water		Matrix: Date Coll		_	Lab S	Sample:			Column:	BEH C18	
	CAS Number	Conc. (ng/L)	DL	LOD	LOQ	Qualifiers	Batch	Extracted	Samp Size	Analyzed	Dilution
100-100-1	375-73-5	ND	0.714	1.43	1.90		B1D0157	25-Apr-21	0.262 L	27-Apr-21 02:10	1
	307-24-4	ND	0.714	1.43	1.90		B1D0157	25-Apr-21	0.262 L	27-Apr-21 02:10	1
	13252-13-6	ND	0.714	1.43	1.90		B1D0157	25-Apr-21	0.262 L	27-Apr-21 02:10	1
	375-85-9	ND	0.714	1.43	1.90		B1D0157	25-Apr-21	0.262 L	27-Apr-21 02:10	Ī
	919005-14-4	ND	0.714	1.43	1.90		B1D0157	25-Apr-21	0.262 L	27-Apr-21 02:10	1
	355-46-4	0.922	0.714	1.43	1.90	J	B1D0157	25-Apr-21	0.262 L	27-Apr-21 02:10	1
	335-67-1	ND	0.714	1.43	1.90		B1D0157	25-Apr-21	0.262 L	27-Apr-21 02:10	1
	375-95-1	ND	0.714	1.43	1.90		B1D0157	25-Apr-21	0.262 L	27-Apr-21 02:10	1
	1763-23-1	ND	0.714	1.43	1.90		B1D0157	25-Apr-21	0.262 L	27-Apr-21 02:10	1
	756426-58-1	ND	0.714	1.43	1.90		B1D0157	25-Apr-21	0.262 L	27-Apr-21 02:10	1
	335-76-2	ND	0.714	1.43	1.90		B1D0157	25-Арг-21	0.262 L	27-Apr-21 02:10	1
	2355-31-9	ND	0.714	1.43	1.90		B1D0157	25-Apr-21	0.262 L	27-Apr-21 02:10	1
	2991-50-6	ND	0.714	1.43	1.90		B1D0157	25-Apr-21	0.262 L	27-Apr-21 02:10	1
	2058-94-8	ND	0.714	1.43	1.90		B1D0157	25-Apr-21	0.262 L	27-Apr-21 02:10	1
	307-55-1	ND	0.714	1.43	1.90		B1D0157	25-Apr-21	0.262 L	27-Apr-21 02:10	1
	72629-94-8	ND	0.714	1.43	1.90		B1D0157	25-Apr-21	0.262 L	27-Apr-21 02:10	1
	763051-92-9	ND	0.714	1.43	1.90		B1D0157	25-Apr-21	0.262 L	27-Apr-21 02:10	1
	376-06-7	ND	0.714	1.43	1.90		B1D0157	25-Apr-21	0.262 L	27-Apr-21 02:10	<u> </u>
is	Type	% Recovery		Limits		Qualifiers	Batch	Extracted	Samp Size	Analyzed	Dilution
	SURR	98.2		70 - 130			B1D0157	25-Apr-21	0.262 L	27-Apr-21 02:10	
	SURR	90.2		70 - 130			B1D0157	25-Арг-21	0.262 L	27-Apr-21 02:10	
	SURR	92.9		70 - 130			B1D0157	25-Apr-21	0.262 L	27-Apr-21 02:10	
	SURR	103		70 - 130			B1D0157	25-Apr-21	0.262 L	27-Apr-21 02:10	1
	9000NVT8 Drinking Water	9000NVT8 Drinking Water CAS Number 375-73-5 307-24-4 13252-13-6 375-85-9 919005-14-4 355-46-4 335-67-1 375-95-1 1763-23-1 756426-58-1 335-76-2 2355-31-9 2991-50-6 2058-94-8 307-55-1 72629-94-8 763051-92-9 376-06-7 Is SURR SURR SURR SURR SURR SURR SURR SU	Date College	Date Collected: 16-Ap Drinking Water Conc. (ng/L) DL	Date Collected: 16-Apr-21 14:15	CH2M Hill 9000NVT8 Drinking Water Matrix: Date Collected: Drinking Water 16-Apr-21 14:15 Lab to Date CAS Number Conc. (ng/L) DL LOD LOQ 375-73-5 ND 0.714 1.43 1.90 307-24-4 ND 0.714 1.43 1.90 375-85-9 ND 0.714 1.43 1.90 919005-14-4 ND 0.714 1.43 1.90 335-46-4 0.922 0.714 1.43 1.90 335-67-1 ND 0.714 1.43 1.90 375-95-1 ND 0.714 1.43 1.90 335-76-2 ND 0.714 1.43 1.90 2355-31-9 ND 0.714 1.43 1.90	Date Collected: 16-Apr-21 14:15 Date Received: Date	CH2M Hill 9000NVT8 Date Collected: 16-Apr-21 14:15 Date Received: 20-Apr-21 2000NVT8 Date Received: 20-Apr-21 2000NVT8 Date Received: 20-Apr-21 20	CA2N M Hill 9000NVT8 Date Collected: 16-Apr-21 14:15 Date Received: 20-Apr-21 32-Apr-21 32-Apr-21 32-Apr-21 3375-73-5 ND 0.714 1.43 1.90 B1D0157 25-Apr-21 375-88-9 ND 0.714 1.43 1.90 B1D0157 25-Apr-21 32-Apr-21 32-Apr-21 335-46-4 ND 0.714 1.43 1.90 B1D0157 25-Apr-21 335-46-4 ND 0.714 1.43 1.90 B1D0157 25-Apr-21 335-46-4 0.922 0.714 1.43 1.90 B1D0157 25-Apr-21 335-Apr-21 ND 0.714 1.43 1.90 B1D0157 25-Apr-21 Apr-21 335-Apr-21 Apr-21 Apr-21	CH2M Hill 9000NT8 Date Collected 16-Apr-21 14:15 Date Received: 20-Apr-21 20-Apr-21	CH2M Hill 9000NVT8 Date Collected: 16-Apr-21 14:15 Date Received: 20-Apr-21 0:32 Sample: 20-Apr-21 0:32 Sample

LOD - Limit of Detection LOQ - Limit of quantitation Results reported to the DL.

When reported, PFHxS, PFOA, PFOS, MeFOSAA and EtFOSAA include both linear and branched isomers. Only the linear isomer is reported for all other analytes.



Work Order 2104195 Page 21 of 566



Sample ID: W	I-AF-1FB51-0421										EPA Metho	d 537.1
Client Data Name: Project: Location:	CH2M Hill 9000NVT8 Drinking Water		Matrix: Date Colle		king Water pr-21 14:17	Lab S	oratory Data Sample: Received:	2104195-1 20-Apr-21		Column	BEH C18	
Analyte	_	CAS Number	Conc. (ng/L)	DL	LOD	LOQ	Qualifiers	Batch	Extracted	Samp Size	Analyzed	Dilution
PFBS	097.15	375-73-5	ND	0.741	1.48	1.98		B1D0157	25-Арг-21	0.253 L	27-Apr-21 02:22	1
PFHxA		307-24-4	ND	0.741	1.48	1.98		B1D0157	25-Apr-21	0.253 L	27-Apr-21 02:22	1
HFPO-DA		13252-13-6	ND	0.741	1.48	1.98		B1D0157	25-Apr-21	0.253 L	27-Apr-21 02:22	1
PFHpA		375-85-9	ND	0.741	1.48	1.98		B1D0157	25-Apr-21	0.253 L	27-Apr-21 02:22	t
ADONA		919005-14-4	ND	0.741	1.48	1.98		B1D0157	25-Apr-21	0.253 L	27-Apr-21 02:22	1
PFHxS		355-46-4	ND	0.741	1.48	1.98		B1D0157	25-Apr-21	0.253 L	27-Apr-21 02:22	1
PFOA		335-67-1	ND	0.741	1.48	1.98		B1D0157	25-Арг-21	0.253 L	27-Apr-21 02:22	1
PFNA		375-95-1	ND	0.741	1.48	1.98		B1D0157	25-Apr-21	0.253 L	27-Apr-21 02:22	1
PFOS		1763-23-1	ND	0.741	1.48	1.98		B1D0157	25-Apr-21	0.253 L	27-Apr-21 02:22	1
9CI-PF3ONS		756426-58-1	ND	0.741	1.48	1.98		B1D0157	25-Apr-21	0.253 L	27-Apr-21 02:22	1
PFDA		335-76-2	ND	0.741	1.48	1.98		B1D0157	25-Apr-21	0.253 L	27-Apr-21 02:22	- 1
MeFOSAA		2355-31-9	ND	0.741	1.48	1.98		B1D0157	25-Apr-21	0.253 L	27-Арг-21 02:22	1
EtFOSAA		2991-50-6	ND	0.741	1.48	1.98		B1D0157	25-Apr-21	0.253 L	27-Арг-21 02:22	1
PFUnA		2058-94-8	ND	0.741	1.48	1.98		B1D0157	25-Apr-21	0.253 L	27-Apr-21 02:22	Ĩ
PFDoA		307-55-1	ND	0.741	1.48	1.98		B1D0157	25-Apr-21	0.253 L	27-Арг-21 02:22	1
PFTrDA		72629-94-8	ND	0.741	1.48	1.98		B1D0157	25-Apr-21	0.253 L	27-Apr-21 02:22	1
11Cl-PF3OUdS		763051-92-9	ND	0.741	1.48	1.98		B1D0157	25-Apr-21	0.253 L	27-Apr-21 02:22	1
PFTeDA		376-06-7	ND	0.741	1.48	1.98		B1D0157	25-Apr-21	0.253 L	27-Apr-21 02:22	1
Labeled Standard	ls	Туре	% Recovery		Limits		Qualifiers	Batch	Extracted	Samp Size	Analyzed	Dilution
13C2-PFHxA		SURR	99,9		70 - 130			B1D0157	25-Apr-21	0.253 L	27-Apr-21 02:22	1
13C2-PFDA		SURR	89.9		70 - 130			B1D0157	25-Apr-21	0.253 L	27-Apr-21 02:22	1
d5-EtFOSAA		SURR	91.8		70 - 130			B1D0157	25-Apr-21	0.253 L	27-Apr-21 02:22	1
13C3-HFPO-DA		SURR	106		70 - 130			B1D0157	25-Apr-21	0.253 L	27-Apr-21 02:22	1,

LOD - Limit of Detection LOQ - Limit of quantitation Results reported to the DL.

When reported, PFHxS, PFOA, PFOS, MeFOSAA and EtFOSAA include both linear and branched isomers. Only the linear isomer is reported for all other analytes.

NW 5/26/21

Work Order 2104195 Page 22 of 566



Sample ID: V	VI-A06-RW08-042	21									EPA Metho	d 537.1
Client Data Name: Project: Location:	CH2M Hill 9000NVT8 Drinking Water		Matrix: Date Coll		inking Water -Apr-21 13:46	Lab S	oratory Data Sample: Received:	2104195-1 20-Apr-21		Column	BEH C18	
Analyte		CAS Number	Conc. (ng/L)	DL	LOD	LOQ	Qualifiers	Batch	Extracted	Samp Size	Analyzed	Dilution
PFBS		375-73-5	22.0	0.707	1.42	1.89		B1D0157	25-Apr-21	0.265 L	27-Apr-21 02:33	1
PFHxA		307-24-4	13.9	0.707	1.42	1.89		B1D0157	25-Apr-21	0.265 L	27-Apr-21 02:33	1
HFPO-DA		13252-13-6	ND	0.707	1.42	1.89		B1D0157	25-Apr-21	0.265 L	27-Apr-21 02:33	1
PFHpA		375-85-9	7.58	0.707	1.42	1.89		B1D0157	25-Apr-21	0.265 L	27-Apr-21 02:33	1
ADONA		919005-14-4	ND	0.707	1.42	1.89		B1D0157	25-Apr-21	0.265 L	27-Apr-21 02:33	1
PFHxS		355-46-4	112	0.707	1.42	1.89		B1D0157	25-Apr-21	0.265 L	27-Apr-21 02:33	1
PFOA		335-67-1	25.1	0.707	1.42	1.89		B1D0157	25-Apr-21	0.265 L	27-Apr-21 02:33	1
PFNA		375-95-1	2.91	0.707	1.42	1.89		B1D0157	25-Apr-21	0.265 L	27-Apr-21 02:33	1
PFOS		1763-23-1	82.1	0.707	1.42	1.89		B1D0157	25-Apr-21	0.265 L	27-Apr-21 02:33	1
9CI-PF3ONS		756426-58-1	ND	0.707	1.42	1.89		B1D0157	25-Apr-21	0.265 L	27-Apr-21 02:33	1
PFDA		335-76-2	ND	0.707	1.42	1.89		B1D0157	25-Apr-21	0.265 L	27-Apr-21 02:33	1
MeFOSAA		2355-31-9	ND	0.707	1.42	1.89		B1D0157	25-Apr-21	0.265 L	27-Apr-21 02:33	1
EtFOSAA		2991-50-6	ND	0.707	1.42	1.89		B1D0157	25-Apr-21	0.265 L	27-Арг-21 02:33	1
PFUnA		2058-94-8	ND	0.707	1.42	1.89		B1D0157	25-Apr-21	0.265 L	27-Apr-21 02:33	1
PFDoA		307-55-1	ND	0.707	1.42	1.89		B1D0157	25-Apr-21	0.265 L	27-Apr-21 02:33	1
PFTrDA		72629-94-8	ND	0.707	1.42	1.89		B1D0157	25-Apr-21	0.265 L	27-Apr-21 02:33	1
11CI-PF3OUdS		763051-92-9	ND	0.707	1.42	1.89		B1D0157	25-Apr-21	0.265 L	27-Apr-21 02:33	1
PFTeDA		376-06-7	ND	0.707	1.42	1.89		B1D0157	25-Apr-21	0.265 L	27-Apr-21 02:33	1
Labeled Standar	rds	Type	% Recovery		Limits		Qualifiers	Batch	Extracted	Samp Size	Analyzed	Dilution
13C2-PFHxA	T	SURR	98.8		70 - 130			B1D0157	25-Apr-21	0.265 L	27-Apr-21 02:33	1
13C2-PFDA		SURR	93.9		70 - 130			B1D0157	25-Арг-21	0.265 L	27-Apr-21 02:33	1
d5-EtFOSAA		SURR	89.7		70 - 130			B1D0157	25-Apr-21	0.265 L	27-Apr-21 02:33	
13C3-HFPO-DA		SURR	105		70 - 130			B1D0157	25-Apr-21	0.265 L	27-Apr-21 02:33	1

LOD - Limit of Detection LOQ - Limit of quantitation Results reported to the DL.

When reported, PFHxS, PFOA, PFOS, MeFOSAA and EtFOSAA include both linear and branched isomers. Only the linear isomer is reported for all other analytes.

NW 5/26/21

Work Order 2104195 Page 23 of 566



Sample ID: W	/I-A06-FB08-0421										EPA Metho	d 537.1
Client Data Name: Project: Location:	CH2M Hill 9000NVT8 Drinking Water		Matrix: Date Coll		Drinking Water 16-Apr-21 13:48	Lab S	Sample: Received:	2104195-1 20-Apr-21		Column:	BEH C18	
Analyte		CAS Number	Conc. (ng/L)	DL	LOD	LOQ	Qualifiers	Batch	Extracted	Samp Size	Analyzed	Dilution
PFBS		375-73-5	ND	0.743	1.49	1.98		B1D0157	25-Apr-21	0.252 L	27-Арг-21 02:44	1
PFHxA		307-24-4	ND	0.743	1.49	1.98		B1D0157	25-Apr-21	0.252 L	27-Apr-21 02:44	1
HFPO-DA		13252-13-6	ND	0.743	1.49	1.98		B1D0157	25-Apr-21	0.252 L	27-Apr-21 02:44	1
PFHpA		375-85-9	ND	0.743	1.49	1.98		B1D0157	25-Apr-21	0.252 L	27-Apr-21 02:44	1
ADONA		919005-14-4	ND	0.743	1.49	1.98		B1D0157	25-Apr-21	0.252 L	27-Apr-21 02:44	1
PFHxS		355-46-4	ND	0.743	1.49	1.98		B1D0157	25-Apr-21	0.252 L	27-Apr-21 02:44	1
PFOA		335-67-1	ND	0.743	1.49	1.98		B1D0157	25-Apr-21	0.252 L	27-Apr-21 02:44	1
PFNA		375-95-1	ND	0.743	1.49	1.98		BID0157	25-Apr-21	0.252 L	27-Apr-21 02:44	1
PFOS		1763-23-1	ND	0.743	1.49	1.98		B1D0157	25-Apr-21	0.252 L	27-Арг-21 02:44	1
9CI-PF3ONS		756426-58-1	ND	0.743	1.49	1.98		B1D0157	25-Apr-21	0.252 L	27-Apr-21 02:44	1
PFDA		335-76-2	ND	0.743	1.49	1.98		B1D0157	25-Apr-21	0.252 L	27-Apr-21 02:44	1
MeFOSAA		2355-31-9	ND	0.743	1.49	1.98		B1D0157	25-Apr-21	0.252 L	27-Арг-21 02:44	1
EtFOSAA		2991-50-6	ND	0.743	1.49	1.98		B1D0157	25-Apr-21	0.252 L	27-Apr-21 02:44	1
PFUnA		2058-94-3	ND	0.743	1.49	1.98		B1D0157	25-Apr-21	0.252 L	27-Apr-21 02:44	1
PFDoA		307-55-1	ND	0.743	1.49	1.98		B1D0157	25-Apr-21	0.252 L	27-Apr-21 02:44	1
PFTrDA		72629-94-8	ND	0.743	1.49	1.98		B1D0157	25-Apr-21	0.252 L	27-Apr-21 02:44	1
11CI-PF3OUdS		763051-92-9	ND	0.743	1.49	1.98		B1D0157	25-Apr-21	0.252 L	27-Apr-21 02:44	1
PFTeDA		376-06-7	ND	0.743	1.49	1.98		B1D0157	25-Apr-21	0.252 L	27-Apr-21 02:44	1
Labeled Standar	ds	Туре	% Recovery		Limits		Qualifiers	Batch	Extracted	Samp Size	Analyzed	Dilution
13C2-PFHxA		SURR	97.1		70 - 130			B1D0157	25-Apr-21	0.252 L	27-Apr-21 02:44	
13C2-PFDA		SURR	91.4		70 - 130			B1D0157	25-Apr-21	0.252 L	27-Apr-21 02:44	
d5-EtFOSAA		SURR	79.5		70 - 130			B1D0157	25-Apr-21	0.252 L	27-Apr-21 02:44	
13C3-HFPO-DA		SURR	100		70 - 130			B1D0157	25-Apr-21	0.252 L	27-Apr-21 02:44	1

LOD - Limit of Detection LOQ - Limit of quantitation Results reported to the DL.

When reported, PFHxS, PFOA, PFOS, MeFOSAA and EtFOSAA include both linear and branched isomers. Only the linear isomer is reported for all other analytes.

NW 5/26/21

Work Order 2104195 Page 24 of 566



Sample ID: W	/I-AF-1RW32PP	-0421									EPA Metho	d 537.1
Client Data Name: Project: Location:	CH2M Hill 9000NVT8 Drinking Water		Matrix: Date Coll		Drinking Water 16-Apr-21 12:43	Lab	oratory Data Sample: Received:	2104195-1 20-Apr-21		Column	BEH C18	
Analyte		CAS Number	Conc. (ng/L)	DL	LOD	LOQ	Qualifiers	Batch	Extracted	Samp Size	Analyzed	Dilution
PFBS		375-73-5	38.4	0.769	1.54	2.05		BID0157	25-Apr-21	0.244 L	27-Apr-21 02:55	1
PFHxA		307-24-4	ND	0.769	1.54	2.05		B1D0157	25-Apr-21	0.244 L	27-Apr-21 02:55	1
HFPO-DA		13252-13-6	ND	0.769	1.54	2.05		B1D0157	25-Apr-21	0.244 L	27-Apr-21 02:55	1
PFHpA		375-85-9	ND	0.769	1.54	2.05		B1D0157	25-Apr-21	0.244 L	27-Apr-21 02:55	1
ADONA		919005-14-4	ND	0.769	1.54	2.05		B1D0157	25-Apr-21	0.244 L	27-Apr-21 02:55	1
PFHxS		355-46-4	ND	0.769	1.54	2.05		B1D0157	25-Apr-21	0.244 L	27-Apr-21 02:55	1
PFOA		335-67-1	43.4	0.769	1.54	2.05		B1D0157	25-Apr-21	0.244 L	27-Apr-21 02:55	1
PFNA		375-95-1	ND	0.769	1.54	2.05		B1D0157	25-Арг-21	0.244 L	27-Apr-21 02:55	1
PFOS		1763-23-1	78.6	0.769	1.54	2.05		B1D0157	25-Apr-21	0.244 L	27-Apr-21 02:55	1
9CI-PF3ONS		756426-58-1	ND	0.769	1.54	2.05		B1D0157	25-Apr-21	0.244 L	27-Apr-21 02:55	1
PFDA		335-76-2	ND	0.769	1.54	2.05		B1D0157	25-Apr-21	0.244 L	27-Apr-21 02:55	1
MeFOSAA		2355-31-9	ND	0.769	1.54	2.05		B1D0157	25-Apr-21	0.244 L	27-Apr-21 02:55	1
EtFOSAA		2991-50-6	ND	0.769	1.54	2.05		B1D0157	25-Apr-21	0.244 L	27-Apr-21 02:55	1
PFUnA		2058-94-8	ND	0.769	1.54	2.05		B1D0157	25-Apr-21	0.244 L	27-Apr-21 02:55	1
PFDoA		307-55-1	ND	0.769	1.54	2.05		B1D0157	25-Apr-21	0.244 L	27-Apr-21 02:55	1
PFTrDA		72629-94-8	ND	0.769	1.54	2.05		B1D0157	25-Apr-21	0.244 L	27-Apr-21 02:55	1
11Cl-PF3OUdS		763051-92-9	ND	0.769	1.54	2.05		B1D0157	25-Apr-21	0.244 L	27-Apr-21 02:55	1
PFTeDA		376-06-7	ND	0.769	1.54	2.05		B1D0157	25-Apr-21	0.244 L	27-Apr-21 02:55	1
Labeled Standar	ds	Type	% Recovery		Limits		Qualifiers	Batch	Extracted	Samp Size	Analyzed	Dilution
13C2-PFHxA		SURR	97.4		70 - 130			BID0157	25-Apr-21	0.244 L	27-Apr-21 02:55	
13C2-PFDA		SURR	86.7		70 - 130			B1D0157	25-Apr-21	0.244 L	27-Apr-21 02:55	
d5-EtFOSAA		SURR	88.2		70 - 130			B1D0157	25-Apr-21	0.244 L	27-Apr-21 02:55	
13C3-HFPO-DA		SURR	105		70 - 130			B1D0157	25-Apr-21	0.244 L	27-Apr-21 02:55 FOSAA include both	1

LOD - Limit of Detection LOQ - Limit of quantitation Results reported to the DL.

When reported, PFHxS, PFOA, PFOS, MeFOSAA and EtFOSAA include both linear and branched isomers. Only the linear isomer is reported for all other analytes.

NW 5/26/21

Work Order 2104195 Page 25 of 566



Sample ID: W	I-AF-1FB32PP-0	421									EPA Metho	d 537.1
Client Data						Labo	ratory Data					
Name:	CH2M Hill		Matrix:	Dri	nking Water	Lab S	Sample:	2104195-1	7	Column	BEH C18	
Project:	9000NVT8		Date Colle	ected: 16-	Apr-21 12:45	Date	Received:	20-Apr-21	09:32			
Location:	Drinking Water											
Analyte		CAS Number	Conc. (ng/L)	DL	LOD	LOQ	Qualifiers	Batch	Extracted	Samp Size	Analyzed	Dilution
PFBS	- C - C - C - C - C - C - C - C - C - C	375-73-5	ND	0.776	1.55	2.07		B1D0157	25-Apr-21	0.242 L	27-Apr-21 03:06	1
PFHxA		307-24-4	ND	0.776	1.55	2.07		B1D0157	25-Apr-21	0.242 L	27-Apr-21 03:06	1
HFPO-DA		13252-13-6	ND	0.776	1.55	2.07		B1D0157	25-Apr-21	0.242 L	27-Apr-21 03:06	1
PFHpA		375-85-9	ND	0.776	1.55	2.07		B1D0157	25-Apr-21	0.242 L	27-Apr-21 03:06	1
ADONA		919005-14-4	ND	0.776	1.55	2.07		B1D0157	25-Apr-21	0.242 L	27-Apr-21 03:06	1
PFHxS		355-46-4	ND	0.776	1.55	2.07		B1D0157	25-Apr-21	0.242 L	27-Apr-21 03:06	1
PFOA		335-67-1	ND	0.776	1.55	2.07		B1D0157	25-Apr-21	0.242 L	27-Apr-21 03:06	1
PFNA		375-95-1	ND	0.776	1.55	2.07		BID0157	25-Арг-21	0.242 L	27-Apr-21 03:06	1
PFOS		1763-23-1	ND	0.776	1.55	2.07		B1D0157	25-Apr-21	0.242 L	27-Apr-21 03:06	1
9CI-PF3ONS		756426-58-1	ND	0.776	1.55	2.07		B1D0157	25-Apr-21	0.242 L	27-Apr-21 03:06	1
PFDA		335-76-2	ND	0.776	1.55	2.07		B1D0157	25-Apr-21	0.242 L	27-Apr-21 03:06	1
MeFOSAA		2355-31-9	ND	0.776	1.55	2.07		B1D0157	25-Apr-21	0.242 L	27-Apr-21 03:06	15
EtFOSAA		2991-50-6	ND	0.776	1.55	2.07		B1D0157	25-Apr-21	0.242 L	27-Apr-21 03:06	1
PFUnA		2058-94-8	ND	0.776	1.55	2.07		B1D0157	25-Apr-21	0.242 L	27-Apr-21 03:06	1
PFDoA		307-55-1	ND	0.776	1.55	2.07		B1D0157	25-Apr-21	0.242 L	27-Apr-21 03:06	1
PFTrDA		72629-94-8	ND	0.776	1.55	2.07		B1D0157	25-Apr-21	0.242 L	27-Apr-21 03:06	1
11Cl-PF3OUdS		763051-92-9	ND	0.776	1.55	2.07		B1D0157	25-Apr-21	0.242 L	27-Apr-21 03:06	1
PFTeDA		376-06-7	ND	0.776	1.55	2.07		B1D0157	25-Apr-21	0.242 L	27-Apr-21 03:06	1
Labeled Standard	ds	Type	% Recovery		Limits		Qualifiers	Batch	Extracted	Samp Size	Analyzed	Dilution
13C2-PFHxA		SURR	100		70 - 130			B1D0157	25-Apr-21	0.242 L	27-Apr-21 03:06	
13C2-PFDA		SURR	91.5		70 - 130			B1D0157	25-Apr-21	0.242 L	27-Apr-21 03:06	
d5-EtFOSAA		SURR	86.4		70 - 130			B1D0157	25-Apr-21	0.242 L	27-Apr-21 03:06	
13C3-HFPO-DA		SURR	106		70 - 130			B1D0157	25-Apr-21	0.242 L	27-Apr-21 03:06	1

LOD - Limit of Detection LOQ - Limit of quantitation Results reported to the DL.

When reported, PFHxS, PFOA, PFOS, MeFOSAA and EtFOSAA include both linear and branched isomers. Only the linear isomer is reported for all other analytes.

NW 5/26/21

Work Order 2104195 Page 26 of 566



DATA VALIDATION SUMMARY REPORT NAS WHIDBEY ISLAND, WASHINGTON

Client:

CH2M HILL, Inc., Corvallis, Oregon

SDG:

2104240

Laboratory:

Vista Analytical Laboratory, El Dorado Hills, California

Site:

NAS Whidbey Island, Residential Wells, CTO-4384, Washington

Date:

May 26, 2021

	PFAS										
EDS ID	Client Sample ID	Laboratory Sample ID	Matrix								
1	WI-CV-1RW90-0421	2104240-01	Water								
2	WI-CV-1FB90-0421	2104240-02	Water								

A Stage 2B/4 data validation was performed on the analytical data for one water sample and one aqueous field blank sample collected on April 21, 2021 by CH2M Hill at the NAS Whidbey Island site in Washington. The samples were analyzed under the EPA Method "Determination of Selected Perfluorinated Alkyl Acids in Drinking Water by Solid Phase Extraction and Liquid Chromatography/Tandem Mass Spectrometry (LC/MS/MS)".

Specific method references are as follows:

<u>Analysis</u> PFAS Method References
USEPA Method 537.1

The data have been validated according to the protocols and quality control (QC) requirements of the analytical method, the Final Sampling and Analysis Plan Investigation of Per- and Polyfluoroalkyl Substances in Off-Base Drinking Water Ault Field, Area 6, and Outlying Landing Field Coupeville, Naval Air Station Whidbey Island, April, 2020, Field Change Request (FCR) No. 1, September 2020, FCR No. 2, November 2020, and the DoD Final General Data Validation Guidelines, November 2019, and the USEPA Data Review and Validation Guidelines as follows:

- The USEPA "Data Review and Validation Guidelines for Perfluoroalkyl Substances (PFASs) Analyzed Using EPA Method 537," November 2018;
- and the reviewer's professional judgment.

The following data quality indicators were reviewed for this report:

Organics

- Date Completeness, Case Narrative & Custody Documentation
- Holding times
- Liquid Chromatography/Mass Spectrometry (LC/MS) Tuning

- Initial and continuing calibration summaries
- Method blank and field QC blank contamination
- Surrogate Spike recoveries
- Matrix Spike/Matrix Spike Duplicate (MS/MSD) recoveries
- Laboratory Control Sample/Laboratory Control Sample Duplicate (LCS/LCSD) recoveries
- Internal standard area and retention time summary forms
- Target Compound Identification
- Compound Quantitation
- Field Duplicate sample precision

A Stage 2B/4 data validation was performed with this review including a recalculation of 100% of the detected results in the samples.

Data Usability Assessment

There were no serious deficiencies of data.

The data are acceptable for the intended purposes. There were no qualifications.

Perfluorinated Alkyl Substances (PFAS)

Data Completeness, Case Narrative & Custody Documentation

• The case narrative and chain-of-custody documentation were included in the data package as required. All criteria were met.

Holding Times

• All samples were extracted within 14 days for water samples and analyzed within 28 days.

LC/MS Tuning

All criteria were met.

Initial Calibration

• All relative standard deviation (%RSD) and/or correlation coefficients criteria were met.

Continuing Calibration

• All percent difference (%D) and RRF criteria were met.

Method Blank

• The method blanks were free of contamination.

Field QC Blank

• Field QC sample results are summarized in the table below.

Blank ID	Compound	Conc. ng/L	Qualifier	Affected Samples
WI-CV-1FB90-0421	None - ND	76	=	

Surrogate Spike Recoveries

• All samples exhibited acceptable surrogate %R values.

Matrix Spike/Matrix Spike Duplicate (MS/MSD) Recoveries

MS/MSD samples were not analyzed.

Laboratory Control Samples (LCS)

• The LCS samples exhibited acceptable percent recoveries (%R).

Internal Standard (IS) Area Performance

• All internal standards met response and retention time (RT) criteria.

Target Compound Identification

• All mass spectra and quantitation criteria were met.

Compound Quantitation

All criteria were met.

Field Duplicate Sample Precision

Field duplicate samples were not collected.

Please contact the undersigned at (561) 475-2000 if you have any questions or need further information.

Signed:

Nancy Weaver Dated: 5/28/21

Senior Chemist

Qualifier	Definition
U	The analyte was not detected and was reported as less than the LOD or as defined by the customer. The LOD has been adjusted for any dilution or concentration of the sample.
J	The reported result was an estimated value with an unknown bias.
J+	The result was an estimated quantity, but the result may be biased high.
J-	The result was an estimated quantity, but the result may be biased low.
N	The analysis indicates the presence of an analyte for which there was presumptive evidence to make a "tentative identification."
NJ	The analyte has been "tentatively identified" or "presumptively" as present and the associated numerical value was the estimated concentration in the sample.
UJ	The analyte was not detected and was reported as less than the LOD or as defined by the customer. However, the associated numerical value is approximate.
X	The sample results (including non-detects) were affected by serious deficiencies in the ability to analyze the sample and to meet published method and project quality control criteria. The presence or absence of the analyte cannot be substantiated by the data provided. Acceptance or rejection of the data should be decided by the project team (which should include a project chemist), but exclusion of the data is recommended.



Sample ID: WI-CV-1RW90-0421 EPA Method 537.1												
Client Data						Labo	oratory Data					
Name:	CH2M Hill		Matrix:	Drin	king Water	Lab S	Sample:	2104240-0)1	Column:	BEH C18	
	9000NVT8		Date Colle	ected: 21-A	Apr-21 15:50	Date	Received:	23-Apr-21	09:43			
Location:	Drinking Water											
Analyte		CAS Number	Conc. (ng/L)	DL	LOD	LOQ	Qualifiers	Batch	Extracted	Samp Size	Analyzed	Dilution
PFBS	11 - 2 1/1	375-73-5	41.3	0.726	1.45	1.94		B1D0206	28-Apr-21	0.258 L	30-Арг-21 21:37	1
PFHxA		307-24-4	58.0	0.726	1.45	1.94		B1D0206	28-Apr-21	0.258 L	30-Apr-21 21:37	I
HFPO-DA		13252-13-6	ND	0.726	1.45	1.94		B1D0206	28-Apr-21	0.258 L	30-Apr-21 21:37	1
PFHpA		375-85-9	18.2	0.726	1.45	1.94		B1D0206	28-Apr-21	0.258 L	30-Apr-21 21:37	1
ADONA		919005-14-4	ND	0.726	1.45	1.94		B1D0206	28-Apr-21	0.258 L	30-Apr-21 21:37	1
PFHxS		355-46-4	174	0.726	1.45	1.94		B1D0206	28-Apr-21	0.258 L	30-Apr-21 21:37	1
PFOA		335-67-1	161	0.726	1.45	1.94		B1D0206	28-Apr-21	0.258 L	30-Apr-21 21:37	1
PFNA		375-95-1	ND	0.726	1.45	1.94		B1D0206	28-Apr-21	0.258 L	30-Apr-21 21:37	1
PFOS		1763-23-1	9.28	0.726	1.45	1.94		B1D0206	28-Арг-21	0.258 L	30-Apr-21 21:37	1
9CI-PF3ONS		756426-58-1	ND	0.726	1.45	1.94		B1D0206	28-Apr-21	0.258 L	30-Apr-21 21:37	1
PFDA		335-76-2	ND	0.726	1.45	1.94		B1D0206	28-Apr-21	0.258 L	30-Apr-21 21:37	1
MeFOSAA		2355-31-9	ND	0.726	1.45	1.94		B1D0206	28-Apr-21	0.258 L	30-Apr-21 21:37	1
EtFOSAA		2991-50-6	ND	0.726	1.45	1.94		B1D0206	28-Apr-21	0.258 L	30-Apr-21 21:37	1
PFUnA		2058-94-8	ND	0.726	1.45	1.94		B1D0206	28-Apr-21	0.258 L	30-Apr-21 21:37	1
PFDoA		307-55-1	ND	0.726	1.45	1.94		B1D0206	28-Apr-21	0.258 L	30-Apr-21 21:37	1
PFT _r DA		72629-94-8	ND	0.726	1.45	1.94		B1D0206	28-Apr-21	0.258 L	30-Apr-21 21:37	1
11CI-PF3OUdS		763051-92-9	ND	0.726	1.45	1.94		B1D0206	28-Apr-21	0.258 L	30-Apr-21 21:37	1
PFTeDA		376-06-7	ND	0.726	1.45	1.94		B1D0206	28-Apr-21	0.258 L	30-Apr-21 21:37	1
Labeled Standard	s	Type	% Recovery		Limits		Qualifiers	Batch	Extracted	Samp Size	Analyzed	Dilution
13C2-PFHxA	A ZULL	SURR	105		70 - 130			B1D0206	28-Apr-21	0.258 L	30-Apr-21 21:37	1
13C2-PFDA		SURR	105		70 - 130			B1D0206	28-Apr-21	0.258 L	30-Apr-21 21:37	1
d5-EtFOSAA		SURR	93.2		70 - 130			B1D0206	28-Арг-21	0.258 L	30-Apr-21 21:37	_ 1
13C3-HFPO-DA		SURR	110		70 - 130			B1D0206	28-Apr-21	0.258 L	30-Apr-21 21:37	1

LOD - Limit of Detection LOQ - Limit of quantitation Results reported to the DL.

When reported, PFHxS, PFOA, PFOS, MeFOSAA and EtFOSAA include both linear and branched isomers. Only the linear isomer is reported for all other analytes.



Sample ID: W	/I-CV-1FB90-042	1									EPA Metho	d 537.1
Client Data Name: Project: Location:	CH2M Hill 9000NVT8 Drinking Water		Matrix: Date Colle		king Water apr-21 15:55	Lab	oratory Data Sample: Received:	2104240-0 23-Apr-21		Column	BEH C18	
Analyte		CAS Number	Conc. (ng/L)	DL	LOD	LOQ	Qualifiers	Batch	Extracted	Samp Size	Analyzed	Dilution
PFBS	The design of	375-73-5	ND	0.757	1.51	2.02		B1D0206	28-Арг-21	0.248 L	30-Арг-21 01:39	1
PFHxA		307-24-4	ND	0.757	1.51	2.02		B1D0206	28-Арг-21	0.248 L	30-Apr-21 01:39	1
HFPO-DA		13252-13-6	ND	0.757	1.51	2.02		B1D0206	28-Apr-21	0.248 L	30-Apr-21 01:39	1
PFHpA		375-85-9	ND	0.757	1.51	2.02		B1D0206	28-Apr-21	0.248 L	30-Apr-21 01:39	1
ADONA		919005-14-4	ND	0.757	1.51	2.02		B1D0206	28-Apr-21	0.248 L	30-Apr-21 01:39	1
PFHxS		355-46-4	ND	0.757	1.51	2.02		B1D0206	28-Apr-21	0.248 L	30-Apr-21 01:39	i
PFOA		335-67-1	ND	0.757	1.51	2.02		B1D0206	28-Apr-21	0.248 L	30-Apr-21 01:39	1
PFNA		375-95-1	ND	0.757	1.51	2.02		B1D0206	28-Apr-21	0.248 L	30-Apr-21 01:39	1
PFOS		1763-23-1	ND	0.757	1.51	2.02		B1D0206	28-Apr-21	0.248 L	30-Apr-21 01:39	1
9CI-PF3ONS		756426-58-1	ND	0.757	1.51	2.02		B1D0206	28-Apr-21	0.248 L	30-Apr-21 01:39	1
PFDA		335-76-2	ND	0.757	1.51	2.02		B1D0206	28-Apr-21	0.248 L	30-Apr-21 01:39	1
MeFOSAA		2355-31-9	ND	0.757	1.51	2.02		B1D0206	28-Apr-21	0.248 L	30-Арг-21 01:39	1
EtFOSAA		2991-50-6	ND	0.757	1.51	2.02		B1D0206	28-Apr-21	0.248 L	30-Арг-21 01:39	1
PFUnA		2058-94-8	ND	0.757	1.51	2.02		B1D0206	28-Apr-21	0.248 L	30-Арг-21 01:39	1
PFDoA		307-55-1	ND	0.757	1.51	2.02		B1D0206	28-Apr-21	0.248 L	30-Apr-21 01:39	I
PFTrDA		72629-94-8	ND	0.757	1.51	2.02		B1D0206	28-Apr-21	0.248 L	30-Apr-21 01:39	1
11CI-PF3OUdS		763051-92-9	ND	0.757	1.51	2.02		B1D0206	28-Apr-21	0.248 L	30-Apr-21 01:39	_ 1
PFTeDA		376-06-7	ND	0.757	1.51	2.02		B1D0206	28-Apr-21	0.248 L	30-Apr-21 01:39	1
Labeled Standar	ds	Туре	% Recovery		Limits		Qualifiers	Batch	Extracted	Samp Size	Analyzed	Dilution
13C2-PFHxA	and the second	SURR	117		70 - 130			B1D0206	28-Apr-21	0.248 L	30-Apr-21 01:39	1
13C2-PFDA		SURR	111		70 - 130			B1D0206	28-Apr-21	0.248 L	30-Apr-21 01:39	1
d5-EtFOSAA		SURR	87.1		70 - 130			B1D0206	28-Apr-21	0.248 L	30-Apr-21 01:39	1
13C3-HFPO-DA		SURR	130		70 - 130			B1D0206	28-Apr-21	0.248 L	30-Apr-21 01:39	1

LOD - Limit of Detection LOQ - Limit of quantitation Results reported to the DL.

When reported, PFHxS, PFOA, PFOS, MeFOSAA and EtFOSAA include both linear and branched isomers. Only the linear isomer is reported for all other analytes.

Work Order 2104240 Page 9 of 283



DATA VALIDATION SUMMARY REPORT NAS WHIDBEY ISLAND, WASHINGTON

Client:

CH2M HILL, Inc., Corvallis, Oregon

SDG:

2002511

Laboratory:

Vista Analytical Laboratory, El Dorado Hills, California

Site:

NAS Whidbey Island, Residential Wells, CTO-4384, Washington

Date:

December 18, 2020

		PFAS	
EDS ID	Client Sample ID	Laboratory Sample ID	Matrix
1	WI-CV-3RW10-1120	2002511-01	Water
2	WI-CV-3FB10-1120	2002511-02	Water
3	WI-CV-1RW34-1120	2002511-03	Water
3MS	WI-CV-1RW34-1120MS	2002511-03MS	Water
3MSD	WI-CV-1RW34-1120MSD	2002511-03MSD	Water
4	WI-CV-1FB34-1120	2002511-04	Water
5	WI-CV-1RW01-1120	2002511-05	Water
6	WI-CV-1FB01-1120	2002511-06	Water
7	WI-CV-1RW07-1120	2002511-07	Water
8	WI-CV-1RW07P-1120	2002511-08	Water
9	WI-CV-1FB07-1120	2002511-09	Water
10	WI-CV-3RW17-1120	2002511-10	Water
11	WI-CV-3FB17-1120	2002511-11	Water
12	WI-AF-1RW12-1120	2002511-12	Water
13	WI-AF-1RW12P-1120	2002511-13	Water
14	WI-AF-1FB12-1120	2002511-14	Water

A full data validation was performed on the analytical data for eight water samples and six aqueous field blank samples collected on November 9-10, 2020 by CH2M Hill at the NAS Whidbey Island site in Washington. The samples were analyzed under the EPA Method "Determination of Selected Perfluorinated Alkyl Acids in Drinking Water by Solid Phase Extraction and Liquid Chromatography/Tandem Mass Spectrometry (LC/MS/MS)".

Specific method references are as follows:

<u>Analysis</u> PFAS

Method References
USEPA Method 537.1

The data have been validated according to the protocols and quality control (QC) requirements of the analytical method, DoD Final General Data Validation Guidelines, November 2019, and the USEPA Data Review and Validation Guidelines as follows:

- The USEPA "Data Review and Validation Guidelines for Perfluoroalkyl Substances (PFASs) Analyzed Using EPA Method 537," November 2018;
- and the reviewer's professional judgment.

The following data quality indicators were reviewed for this report:

Organics

- Date Completeness, Case Narrative & Custody Documentation
- Holding times
- Liquid Chromatography/Mass Spectrometry (LC/MS) Tuning
- Initial and continuing calibration summaries
- Method blank and field QC blank contamination
- Surrogate Spike recoveries
- Matrix Spike/Matrix Spike Duplicate (MS/MSD) recoveries
- Laboratory Control Sample/Laboratory Control Sample Duplicate (LCS/LCSD) recoveries
- Internal standard area and retention time summary forms
- Target Compound Identification
- Compound Quantitation
- Field Duplicate sample precision

A full (Stage 2B/4) data validation was performed with this review including a recalculation of 100% of the detected results in the samples.

Data Usability Assessment

There were no serious deficiencies of data.

The data are acceptable for the intended purposes. There were no qualifications.

Perfluorinated Alkyl Substances (PFAS)

Data Completeness, Case Narrative & Custody Documentation

• The case narrative and chain-of-custody documentation were included in the data package as required. All criteria were met.

Holding Times

• All samples were extracted within 14 days for water samples and analyzed within 28 days.

LC/MS Tuning

• All criteria were met.

Initial Calibration

• All relative standard deviation (%RSD) and/or correlation coefficients criteria were met.

Continuing Calibration

• All percent difference (%D) and RRF criteria were met.

Method Blank

• The method blanks were free of contamination.

Field QC Blank

Field QC sample results are summarized in the table below.

Blank ID	Compound	Conc. ng/L	Qualifier	Affected Samples
WI-CV-3FB10-1120	None - ND	1.5		
WI-CV-1FB34-1120	None - ND	13:	:82	
WI-CV-1FB01-1120	None - ND	58	38	
WI-CV-1FB07-1120	None - ND	(#)	3	<u> </u>
WI-CV-3FB17-1120	None - ND	ie.	(+):	ë
WI-AF-1FB12-1120	None - ND	les .	:e:t	¥

Surrogate Spike Recoveries

• All samples exhibited acceptable surrogate %R values.

Matrix Spike/Matrix Spike Duplicate (MS/MSD) Recoveries

• The MS/MSD samples exhibited acceptable percent recoveries (%R) and RPD values.

Laboratory Control Samples (LCS)

• The LCS samples exhibited acceptable percent recoveries (%R).

Internal Standard (IS) Area Performance

• All internal standards met response and retention time (RT) criteria.

Target Compound Identification

All mass spectra and quantitation criteria were met.

Compound Quantitation

All criteria were met.

Field Duplicate Sample Precision

Field duplicate samples are summarized below. The precision was acceptable.

Compound	WI-CV-1RW07-1120 ng/L	WI-CV-1RW07P-1120 ng/L	RPD	Qualifier
PFBS	32.7	30.6	7%	None
PFHxA	83.7	77.9	7%	
PFHpA	15.6	14.9	5%	
PFHxS	75.1	71.1	5%	
PFOA	231	219	5%	
PFOS	2.20	1.95	12%	

Compound	WI-AF-1RW12-1120 ng/L	WI-AF-1RW12P-1120 ng/L	RPD	Qualifier
PFBS	1.58	1.49	6%	None
PFHxA	0.959	0.832	14%	
PFOA	2.24	2.35	5%	
PFOS	1.63	1.72	5%	

Please contact the undersigned at (757) 564-0090 if you have any questions or need further information.

Signed:

Senior Chemist

Mancy Weater Dated: 12/21/20

Qualifier	Definition
U	The analyte was not detected and was reported as less than the LOD or as defined by the customer. The LOD has been adjusted for any dilution or concentration of the sample.
J	The reported result was an estimated value with an unknown bias.
J+	The result was an estimated quantity, but the result may be biased high.
J÷	The result was an estimated quantity, but the result may be biased low.
N	The analysis indicates the presence of an analyte for which there was presumptive evidence to make a "tentative identification."
NJ	The analyte has been "tentatively identified" or "presumptively" as present and the associated numerical value was the estimated concentration in the sample.
UJ	The analyte was not detected and was reported as less than the LOD or as defined by the customer. However, the associated numerical value is approximate.
X	The sample results (including non-detects) were affected by serious deficiencies in the ability to analyze the sample and to meet published method and project quality control criteria. The presence or absence of the analyte cannot be substantiated by the data provided. Acceptance or rejection of the data should be decided by the project team (which should include a project chemist), but exclusion of the data is recommended.



Sample ID: V	WI-CV-3RW10-11	20									EPA Metho	d 537.1
Client Data Name: Project: Location:	CH2M Hill 9000NVT8 Drinking Water		Matrix: Date Coll		nking Water Nov-20 10:10	Lab :	oratory Data Sample: Received:	2002511-0 16-Nov-20		Column:	BEH C18	
Analyte	Dilliking water	CAS Number	Conc. (ng/L)	DL	LOD	LOQ	Qualifiers	Batch	Extracted	Samp Size	Analyzed	Dilution
PFBS	-V/	375-73-5	190	0.753	1.51	2.01	- Canada	B0K0142	17-Nov-20	0.249 L	18-Nov-20 20:15	1
PFHxA		307-24-4	250	0.753	1.51	2.01		B0K0142	17-Nov-20	0.249 L	18-Nov-20 20:15	1
HFPO-DA		13252-13-6	ND	0.753	1.51	2.01		B0K0142	17-Nov-20	0.249 L	18-Nov-20 20:15	1
PFHpA		375-85-9	19.9	0.753	1.51	2.01		B0K0142	17-Nov-20	0.249 L	18-Nov-20 20:15	î
ADONA		919005-14-4	ND	0.753	1.51	2.01		B0K0142	17-Nov-20	0.249 L	18-Nov-20 20:15	1
PFHxS		355-46-4	80.9	0.753	1.51	2.01		B0K0142	17-Nov-20	0.249 L	18-Nov-20 20:15	1
PFOA		335-67-1	106	0.753	1.51	2.01		B0K0142	17-Nov-20	0.249 L	18-Nov-20 20:15	1
PFNA		375-95-1	ND	0.753	1.51	2.01		B0K0142	17-Nov-20	0.249 L	18-Nov-20 20:15	
PFOS		1763-23-1	2.12	0.753	1.51	2,01		B0K0142	17-Nov-20	0.249 L	18-Nov-20 20:15	1
9Cl-PF3ONS		756426-58-1	ND	0.753	1.51	2.01		B0K0142	17-Nov-20	0.249 L	18-Nov-20 20:15	1
PFDA		335-76-2	ND	0.753	1.51	2.01		B0K0142	17-Nov-20	0.249 L	18-Nov-20 20:15	1
MeFOSAA		2355-31-9	ND	0.753	1.51	2.01		B0K0142	17-Nov-20	0.249 L	18-Nov-20 20:15	1
EtFOSAA		2991-50-6	ND	0.753	1.51	2.01		B0K0142	17-Nov-20	0.249 L	18-Nov-20 20:15	1
PFUnA		2058-94-8	ND	0.753	1.51	2.01		B0K0142	17-Nov-20	0.249 L	18-Nov-20 20:15	1
PFDoA		307-55-1	ND	0.753	1.51	2.01		B0K0142	17-Nov-20	0.249 L	18-Nov-20 20:15	1
PFTrDA		72629-94-8	ND	0.753	1.51	2.01		B0K0142	17-Nov-20	0.249 L	18-Nov-20 20:15	1
11CI-PF3OUdS		763051-92-9	ND	0.753	1.51	2.01		B0K0142	17-Nov-20	0.249 L	18-Nov-20 20:15	1
PFTeDA		376-06-7	ND	0.753	1.51	2.01		B0K0142	17-Nov-20	0.249 L	18-Nov-20 20:15	1
Labeled Standa	rds	Туре	% Recovery		Limits		Qualifiers	Batch	Extracted	Samp Size	Analyzed	Dilution
13C2-PFHxA		SURR	100		70 - 130			B0K0142	17-Nov-20	0.249 L	18-Nov-20 20:15	1
13C2-PFDA		SURR	93.1		70 - 130			B0K0142	17-Nov-20	0.249 L	18-Nov-20 20:15	1
d5-EtFOSAA		SURR	78.5		70 - 130			B0K0142	17-Nov-20	0.249 L	18-Nov-20 20:15	1
13C3-HFPO-DA		SURR	108		70 - 130			B0K0142	17-Nov-20	0.249 L	18-Nov-20 20:15	1

LOD - Limit of Detection LOQ - Limit of quantitation Results reported to the DL.

When reported, PFHxS, PFOA, PFOS, MeFOSAA and EtFOSAA include both linear and branched isomers. Only the linear isomer is reported for all other analytes.

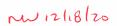
Work Order 2002511 Page 8 of 296



Sample ID: V	VI-CV-3FB10-112	20									EPA Metho	d 537.1
Client Data Name: Project:	CH2M Hill 9000NVT8		Matrix: Date Coll		nking Water Nov-20 10:10	Lab	oratory Data Sample: Received:	2002511-0		Column	BEH C18	
Location:	Drinking Water				1.00		0 110			a a		
Analyte		CAS Number	Conc. (ng/L)	DL	LOD	LOQ	Qualifiers	Batch	Extracted	Samp Size	Analyzed	Dilution
PFBS		375-73-5	ND	0.753	1.51	2.01		B0K0142	17-Nov-20	0.249 L	18-Nov-20 20:26	1
PFHxA		307-24-4	ND	0.753	1.51	2.01		B0K0142	17-Nov-20	0.249 L	18-Nov-20 20:26	1
HFPO-DA		13252-13-6	ND	0.753	1.51	2.01		B0K0142	17-Nov-20	0.249 L	18-Nov-20 20:26	1
PFHpA		375-85-9	ND	0.753	1.51	2.01		B0K0142	17-Nov-20	0.249 L	18-Nov-20 20:26	1
ADONA		919005-14-4	ND	0.753	1.51	2.01		B0K0142	17-Nov-20	0.249 L	18-Nov-20 20:26	1
PFHxS		355-46-4	ND	0.753	1.51	2.01		B0K0142	17-Nov-20	0.249 L	18-Nov-20 20:26	1
PFOA		335-67-1	ND	0.753	1.51	2.01		B0K0142	17-Nov-20	0.249 L	18-Nov-20 20:26	1
PFNA		375-95-1	ND	0.753	1.51	2.01		B0K0142	17-Nov-20	0.249 L	18-Nov-20 20:26	1
PFOS		1763-23-1	ND	0.753	1.51	2.01		B0K0142	17-Nov-20	0.249 L	18-Nov-20 20:26	1
9CI-PF3ONS		756426-58-1	ND	0.753	1.51	2.01		B0K0142	17-Nov-20	0.249 L	18-Nov-20 20:26	4
PFDA		335-76-2	ND	0.753	1.51	2.01		B0K0142	17-Nov-20	0.249 L	18-Nov-20 20:26	1
MeFOSAA		2355-31-9	ND	0.753	1.51	2.01		B0K0142	17-Nov-20	0.249 L	18-Nov-20 20:26	1
EtFOSAA		2991-50-6	ND	0.753	1.51	2.01		B0K0142	17-Nov-20	0.249 L	18-Nov-20 20:26	1
PFUnA		2058-94-8	ND	0.753	1.51	2.01		B0K0142	17-Nov-20	0.249 L	18-Nov-20 20:26	1
PFDoA		307-55-1	ND	0.753	1.51	2.01		B0K0142	17-Nov-20	0.249 L	18-Nov-20 20:26	1
PFTrDA		72629-94-8	ND	0.753	1.51	2.01		B0K0142	17-Nov-20	0.249 L	18-Nov-20 20:26	1
11CI-PF3OUdS		763051-92-9	ND	0.753	1.51	2.01		B0K0142	17-Nov-20	0.249 L	18-Nov-20 20:26	1
PFTeDA		376-06-7	ND	0.753	1.51	2.01		B0K0142	17-Nov-20	0.249 L	18-Nov-20 20:26	1
Labeled Standar	·ds	Type	% Recovery		Limits		Qualifiers	Batch	Extracted	Samp Size	Analyzed	Dilution
13C2-PFHxA		SURR	110		70 - 130			B0K0142	17-Nov-20	0.249 L	18-Nov-20 20:26	1
13C2-PFDA		SURR	107		70 - 130			B0K0142	17-Nov-20	0.249 L	18-Nov-20 20:26	1
d5-EtFOSAA		SURR	88.0		70 - 130			B0K0142	17-Nov-20	0.249 L	18-Nov-20 20:26	1
13C3-HFPO-DA		SURR	117		70 - 130			B0K0142	17-Nov-20	0.249 L	18-Nov-20 20:26	1

LOD - Limit of Detection LOQ - Limit of quantitation Results reported to the DL.

When reported, PFHxS, PFOA, PFOS, MeFOSAA and EtFOSAA include both linear and branched isomers. Only the linear isomer is reported for all other analytes.



Work Order 2002511 Page 9 of 296



Sample ID: V	VI-CV-1RW34-11	20									EPA Metho	d 537.1
Client Data		=				Labe	oratory Data					
Name:	CH2M Hill		Matrix:	Drir	iking Water	Lab :	Sample:	2002511-0)3	Column:	BEH C18	
Project:	9000NVT8		Date Coll	ected: 09-1	Nov-20 12:40	Date	Received:	16-Nov-26	0 10:02			
Location:	Drinking Water											
Analyte		CAS Number	Conc. (ng/L)	DL	LOD	LOQ	Qualifiers	Batch	Extracted	Samp Size	Analyzed	Dilution
PFBS		375-73-5	112	0.768	1.54	2.05		B0K0142	17-Nov-20	0.244 L	18-Nov-20 20:48	1
PFHxA		307-24-4	337	0.768	1.54	2.05		B0K0142	17-Nov-20	0.244 L	18-Nov-20 20:48	1
HFPO-DA		13252-13-6	ND	0.768	1.54	2.05		B0K0142	17-Nov-20	0.244 L	18-Nov-20 20:48	1
PFHpA		375-85-9	37.7	0.768	1.54	2.05		B0K0142	17-Nov-20	0.244 L	18-Nov-20 20:48	4
ADONA		919005-14-4	ND	0.768	1.54	2.05		B0K0142	17-Nov-20	0.244 L	18-Nov-20 20:48	1
PFHxS		355-46-4	98.2	0.768	1.54	2.05		B0K0142	17-Nov-20	0.244 L	18-Nov-20 20:48	1
PFOA		335-67-1	332	0.768	1.54	2.05		B0K0142	17-Nov-20	0.244 L	18-Nov-20 20:48	1
PFNA		375-95-1	ND	0.768	1.54	2.05		B0K0142	17-Nov-20	0.244 L	18-Nov-20 20:48	1
PFOS		1763-23-1	ND	0.768	1.54	2.05		B0K0142	17-Nov-20	0.244 L	18-Nov-20 20:48	1
9CI-PF3ONS		756426-58-1	ND	0.768	1.54	2.05		B0K0142	17-Nov-20	0.244 L	18-Nov-20 20:48	1
PFDA		335-76-2	ND	0.768	1.54	2.05		B0K0142	17-Nov-20	0.244 L	18-Nov-20 20:48	1
MeFOSAA		2355-31-9	ND	0.768	1.54	2.05		B0K0142	17-Nov-20	0.244 L	18-Nov-20 20:48	1
EtFOSAA		2991-50-6	ND	0.768	1.54	2.05		B0K0142	17-Nov-20	0.244 L	18-Nov-20 20:48	1
PFUnA		2058-94-8	ND	0.768	1.54	2.05		B0K0142	17-Nov-20	0.244 L	18-Nov-20 20:48	1
PFDoA		307-55-1	ND	0.768	1.54	2.05		B0K0142	17-Nov-20	0.244 L	18-Nov-20 20:48	1
PFTrDA		72629-94-8	ND	0.768	1.54	2.05		B0K0142	17-Nov-20	0.244 L	18-Nov-20 20:48	1
11CI-PF3OUdS		763051-92-9	ND	0.768	1.54	2.05		B0K0142	17-Nov-20	0.244 L	18-Nov-20 20:48	1
PFTeDA		376-06-7	ND	0.768	1.54	2.05		B0K0142	17-Nov-20	0.244 L	18-Nov-20 20:48	1
Labeled Standa	rds	Туре	% Recovery		Limits		Qualifiers	Batch	Extracted	Samp Size	Analyzed	Dilution
13C2-PFHxA	110000000000000000000000000000000000000	SURR	109		70 - 130			B0K0142	17-Nov-20	0.244 L	18-Nov-20 20:48	1
13C2-PFDA		SURR	101		70 - 130			B0K0142	17-Nov-20	0.244 L	18-Nov-20 20:48	1
d5-EtFOSAA		SURR	79.8		70 - 130			B0K0142	17-Nov-20	0.244 L	18-Nov-20 20:48	1
13C3-HFPO-DA		SURR	116		70 - 130			B0K0142	17-Nov-20	0.244 L	18-Nov-20 20:48	1

LOD - Limit of Detection LOQ - Limit of quantitation Results reported to the DL.

When reported, PFHxS, PFOA, PFOS, MeFOSAA and EtFOSAA include both linear and branched isomers. Only the linear isomer is reported for all other analytes.

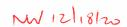
Work Order 2002511 Page 10 of 296



Sample ID: W	I-CV-1FB34-1120)									EPA Metho	d 537.1
Client Data Name: Project: Location:	CH2M Hill 9000NVT8 Drinking Water		Matrix: Date Colle		ing Water ov-20 12:40	Lab S	oratory Data Sample: Received:	2002511-0 16-Nov-20		Column	ВЕН С18	
Analyte	Dittiking water	CAS Number	Conc. (ng/L)	DL	LOD	LOQ	Qualifiers	Batch	Extracted	Samp Size	Analyzed	Dilution
PFBS	San bankaran	375-73-5	ND	0.739	1.48	1.97		B0K0142	17-Nov-20	0.254 L	18-Nov-20 20:37	1
PFHxA		307-24-4	ND	0.739	1.48	1.97		B0K0142	17-Nov-20	0.254 L	18-Nov-20 20:37	
HFPO-DA		13252-13-6	ND	0.739	1.48	1.97		B0K0142	17-Nov-20	0.254 L	18-Nov-20 20:37	
PFHpA		375-85-9	ND	0.739	1.48	1.97		B0K0142	17-Nov-20	0.254 L	18-Nov-20 20:37	1
ADONA		919005-14-4	ND	0.739	1.48	1.97		B0K0142	17-Nov-20	0.254 L	18-Nov-20 20:37	1
PFHxS		355-46-4	ND	0.739	1.48	1.97		B0K0142	17-Nov-20	0.254 L	18-Nov-20 20:37	1
PFOA		335-67-1	ND	0.739	1.48	1.97		B0K0142	17-Nov-20	0.254 L	18-Nov-20 20:37	1
PFNA		375-95-1	ND	0.739	1.48	1.97		B0K0142	17-Nov-20	0.254 L	18-Nov-20 20:37	1
PFOS		1763-23-1	ND	0.739	1.48	1.97		B0K0142	17-Nov-20	0.254 L	18-Nov-20 20:37	1
9CI-PF3ONS		756426-58-1	ND	0.739	1.48	1.97		B0K0142	17-Nov-20	0.254 L	18-Nov-20 20:37	1
PFDA		335-76-2	ND	0.739	1.48	1.97		B0K0142	17-Nov-20	0.254 L	18-Nov-20 20:37	1
MeFOSAA		2355-31-9	ND	0.739	1.48	1.97		B0K0142	17-Nov-20	0.254 L	18-Nov-20 20:37	1
EtFOSAA		2991-50-6	ND	0.739	1.48	1.97		B0K0142	17-Nov-20	0.254 L	18-Nov-20 20:37	1
PFUnA		2058-94-8	ND	0.739	1.48	1.97		B0K0142	17-Nov-20	0.254 L	18-Nov-20 20:37	1
PFDoA		307-55-1	ND	0.739	1.48	1.97		B0K0142	17-Nov-20	0.254 L	18-Nov-20 20:37	1
PFTrDA		72629-94-8	ND	0.739	1.48	1.97		B0K0142	17-Nov-20	0.254 L	18-Nov-20 20:37	1
11CI-PF3OUdS		763051-92-9	ND	0.739	1.48	1.97		B0K0142	17-Nov-20	0.254 L	18-Nov-20 20:37	1
PFTeDA		376-06-7	ND	0.739	1.48	1.97		B0K0142	17-Nov-20	0.254 L	18-Nov-20 20:37	1
Labeled Standard	ls	Туре	% Recovery		Limits		Qualifiers	Batch	Extracted	Samp Size	Analyzed	Dilution
13C2-PFHxA		SURR	108		70 - 130			B0K0142	17-Nov-20	0.254 L	18-Nov-20 20:37	I
13C2-PFDA		SURR	103		70 - 130			B0K0142	17-Nov-20	0.254 L	18-Nov-20 20:37	1
d5-EtFOSAA		SURR	80.0		70 - 130			B0K0142	17-Nov-20	0.254 L	18-Nov-20 20:37	1
13C3-HFPO-DA		SURR	115		70 - 130			B0K0142	17-Nov-20	0.254 L	18-Nov-20 20:37	I

LOD - Limit of Detection LOQ - Limit of quantitation Results reported to the DL.

When reported, PFHxS, PFOA, PFOS, MeFOSAA and EtFOSAA include both linear and branched isomers. Only the linear isomer is reported for all other analytes.



Work Order 2002511 Page 12 of 296



Sample ID: WI	-CV-1RW01-11	20									EPA Metho	d 537.1
Project:	CH2M Hill 9000NVT8 Drinking Water	c.	Matrix: Date Coll		rinking Water 9-Nov-20 12:55	Lab S	oratory Data Sample: Received:	2002511-0 16-Nov-20	_	Column:	BEH C18	
Analyte	Dilliking water	CAS Number	Conc. (ng/L)	DL	LOD	LOQ	Qualifiers	Batch	Extracted	Samp Size	Analyzed	Dilution
PFBS		375-73-5	24.1	0.768	1.54	2.05		B0K0142	17-Nov-20	0.244 L	18-Nov-20 20:59	1
PFHxA		307-24-4	79.5	0.768	1,54	2.05		B0K0142	17-Nov-20	0.244 L	18-Nov-20 20:59	1
HFPO-DA		13252-13-6	ND	0.768	1.54	2.05		B0K0142	17-Nov-20	0.244 L	18-Nov-20 20:59	1
PFHpA		375-85-9	20.2	0.768	1.54	2.05		B0K0142	17-Nov-20	0.244 L	18-Nov-20 20:59	1
ADONA		919005-14-4	ND	0.768	1.54	2.05		B0K0142	17-Nov-20	0.244 L	18-Nov-20 20:59	1
PFHxS		355-46-4	287	0.768	1.54	2.05		B0K0142	17-Nov-20	0.244 L	18-Nov-20 20:59	1
PFOA		335-67-1	271	0.768	1.54	2.05		B0K0142	17-Nov-20	0.244 L	18-Nov-20 20:59	1
PFNA		375-95-1	ND	0.768	1.54	2.05		B0K0142	17-Nov-20	0.244 L	18-Nov-20 20:59	1
PFOS		1763-23-1	2.75	0.768	1.54	2.05		B0K0142	17-Nov-20	0.244 L	18-Nov-20 20:59	1
9C1-PF3ONS		756426-58-1	ND	0.768	1.54	2.05		B0K0142	17-Nov-20	0.244 L	18-Nov-20 20:59	1
PFDA		335-76-2	ND	0.768	1.54	2.05		B0K0142	17-Nov-20	0.244 L	18-Nov-20 20:59	1
MeFOSAA		2355-31-9	ND	0.768	1.54	2.05		B0K0142	17-Nov-20	0.244 L	18-Nov-20 20:59	1
EtFOSAA		2991-50-6	ND	0.768	1.54	2.05		B0K0142	17-Nov-20	0.244 L	18-Nov-20 20:59	1
PFUnA		2058-94-8	ND	0.768	1.54	2.05		B0K0142	17-Nov-20	0.244 L	18-Nov-20 20:59	1
PFDoA		307-55-1	ND	0.768	1.54	2.05		B0K0142	17-Nov-20	0.244 L	18-Nov-20 20:59	_ 1
PFTrDA		72629-94-8	ND	0.768	1.54	2.05		B0K0142	17-Nov-20	0.244 L	18-Nov-20 20:59	1
11Cl-PF3OUdS		763051-92-9	ND	0.768	1.54	2.05		B0K0142	17-Nov-20	0.244 L	18-Nov-20 20:59	1
PFTeDA		376-06-7	ND	0.768	1.54	2.05		B0K0142	17-Nov-20	0.244 L	18-Nov-20 20:59	11
Labeled Standards	S	Type	% Recovery		Limits		Qualifiers	Batch	Extracted	Samp Size	Analyzed	Dilution
13C2-PFHxA		SURR	113		70 - 130			B0K0142	17-Nov-20	0.244 L	18-Nov-20 20:59	1
13C2-PFDA		SURR	103		70 - 130			B0K0142	17-Nov-20	0.244 L	18-Nov-20 20:59	1
d5-EtFOSAA		SURR	89.0		70 - 130			B0K0142	17-Nov-20	0.244 L	18-Nov-20 20:59	1
13C3-HFPO-DA		SURR	120		70 - 130			B0K0142	17-Nov-20	0.244 L	18-Nov-20 20:59	I

LOD - Limit of Detection LOQ - Limit of quantitation Results reported to the DL.

When reported, PFHxS, PFOA, PFOS, MeFOSAA and EtFOSAA include both linear and branched isomers. Only the linear isomer is reported for all other analytes.

M12/18/20

Work Order 2002511 Page 13 of 296



Sample ID: V	WI-CV-1FB01-1120										EPA Metho	d 537.1
Client Data						Labo	oratory Data					
Name:	CH2M Hill		Matrix:	Drink	ing Water	Lab S	Sample:	2002511-0)6	Column:	BEH C18	
Project:	9000NVT8		Date Colle	ected: 09-N	ov-20 12:55	Date	Received:	16-Nov-20	0 10:02			
Location:	Drinking Water											
Analyte		CAS Number	Conc. (ng/L)	DL	LOD	LOQ	Qualifiers	Batch	Extracted	Samp Size	Analyzed	Dilution
PFBS		375-73-5	ND	0.737	1.48	1.97		B0K0142	17-Nov-20	0.254 L	18-Nov-20 21:10	1
PFHxA		307-24-4	ND	0.737	1.48	1.97		B0K0142	17-Nov-20	0.254 L	18-Nov-20 21:10	1
HFPO-DA		13252-13-6	ND	0.737	1.48	1.97		B0K0142	17-Nov-20	0.254 L	18-Nov-20 21:10	1
PFHpA		375-85-9	ND	0.737	1.48	1.97		B0K0142	17-Nov-20	0.254 L	18-Nov-20 21:10	- 1
ADONA		919005-14-4	ND	0.737	1.48	1.97		B0K0142	17-Nov-20	0.254 L	18-Nov-20 21:10	1
PFHxS		355-46-4	ND	0.737	1.48	1.97		B0K0142	17-Nov-20	0.254 L	18-Nov-20 21:10	1
PFOA		335-67-1	ND	0.737	1.48	1.97		B0K0142	17-Nov-20	0.254 L	18-Nov-20 21:10	1
PFNA		375-95-1	ND	0.737	1.48	1.97		B0K0142	17-Nov-20	0.254 L	18-Nov-20 21:10	1
PFOS		1763-23-1	ND	0.737	1.48	1.97		B0K0142	17-Nov-20	0.254 L	18-Nov-20 21:10	1
9CI-PF3ONS		756426-58-1	ND	0.737	1.48	1.97		B0K0142	17-Nov-20	0.254 L	18-Nov-20 21:10	1
PFDA		335-76-2	ND	0.737	1.48	1.97		B0K0142	17-Nov-20	0.254 L	18-Nov-20 21:10	1
MeFOSAA		2355-31-9	ND	0.737	1.48	1.97		B0K0142	17-Nov-20	0.254 L	18-Nov-20 21:10	1
EtFOSAA		2991-50-6	ND	0.737	1.48	1.97		B0K0142	17-Nov-20	0.254 L	18-Nov-20 21:10	1
PFUnA		2058-94-8	ND	0.737	1.48	1.97		B0K0142	17-Nov-20	0.254 L	18-Nov-20 21:10	1
PFDoA		307-55-1	ND	0.737	1.48	1.97		B0K0142	17-Nov-20	0.254 L	18-Nov-20 21:10	1
PFTrDA		72629-94-8	ND	0.737	1.48	1.97		B0K0142	17-Nov-20	0.254 L	18-Nov-20 21:10	1
11CI-PF3OUdS		763051-92-9	ND	0.737	1.48	1.97		B0K0142	17-Nov-20	0.254 L	18-Nov-20 21:10	1
PFTeDA		376-06-7	ND	0.737	1.48	1.97		B0K0142	17-Nov-20	0.254 L	18-Nov-20 21:10	1
Labeled Standa	rds	Туре	% Recovery		Limits		Qualifiers	Batch	Extracted	Samp Size	Analyzed	Dilution
13C2-PFHxA		SURR	112		70 - 130			B0K0142	17-Nov-20	0.254 L	18-Nov-20 21:10	I
13C2-PFDA		SURR	104		70 - 130			B0K0142	17-Nov-20	0.254 L	18-Nov-20 21:10	1
d5-EtFOSAA		SURR	88.6		70 - 130			B0K0142	17-Nov-20	0.254 L	18-Nov-20 21:10	1
13C3-HFPO-DA		SURR	117		70 - 130			B0K0142	17-Nov-20	0.254 L	18-Nov-20 21:10	1

LOD - Limit of Detection LOQ - Limit of quantitation Results reported to the DL.

When reported, PFHxS, PFOA, PFOS, MeFOSAA and EtFOSAA include both linear and branched isomers. Only the linear isomer is reported for all other analytes.

Work Order 2002511 Page 14 of 296



Sample ID: \	WI-CV-1RW07-11	20									EPA Metho	d 537.1
Client Data Name: Project: Location:	CH2M Hill 9000NVT8 Drinking Water		Matrix: Date Coll		aking Water Nov-20 13:40	Lab S	oratory Data Sample: Received:	2002511-0 16-Nov-20		Column:	BEH C18	
Analyte		CAS Number	Conc. (ng/L)	DL	LOD	LOQ	Qualifiers	Batch	Extracted	Samp Size	Analyzed	Dilution
PFBS		375-73-5	32.7	0.756	1.51	2.02		B0K0142	17-Nov-20	0.248 L	18-Nov-20 21:21	1
PFHxA		307-24-4	83.7	0.756	1.51	2.02		B0K0142	17-Nov-20	0.248 L	18-Nov-20 21:21	1
HFPO-DA		13252-13-6	ND	0.756	1.51	2.02		B0K0142	17-Nov-20	0.248 L	18-Nov-20 21:21	1
PFHpA		375-85-9	15.6	0.756	1.51	2.02		B0K0142	17-Nov-20	0.248 L	18-Nov-20 21:21	1
ADONA		919005-14-4	ND	0.756	1.51	2.02		B0K0142	17-Nov-20	0.248 L	18-Nov-20 21:21	1
PFHxS		355-46-4	75.1	0.756	1.51	2.02		B0K0142	17-Nov-20	0.248 L	18-Nov-20 21:21	i
PFOA		335-67-1	231	0.756	1.51	2.02		B0K0142	17-Nov-20	0.248 L	18-Nov-20 21:21	1
PFNA		375-95-1	ND	0.756	1.51	2.02		B0K0142	17-Nov-20	0.248 L	18-Nov-20 21:21	1
PFOS		1763-23-1	2.20	0.756	1.51	2.02		B0K0142	17-Nov-20	0.248 L	18-Nov-20 21:21	1
9CI-PF3ONS		756426-58-1	ND	0.756	1.51	2.02		B0K0142	17-Nov-20	0.248 L	18-Nov-20 21:21	1
PFDA		335-76-2	ND	0.756	1.51	2.02		B0K0142	17-Nov-20	0.248 L	18-Nov-20 21:21	1
MeFOSAA		2355-31-9	ND	0.756	1.51	2.02		B0K0142	17-Nov-20	0.248 L	18-Nov-20 21:21	1
EtFOSAA		2991-50-6	ND	0.756	1.51	2.02		B0K0142	17-Nov-20	0.248 L	18-Nov-20 21:21	1
PFUnA		2058-94-8	ND	0.756	1.51	2.02		B0K0142	17-Nov-20	0.248 L	18-Nov-20 21:21	1
PFDoA		307-55-1	ND	0.756	1.51	2.02		B0K0142	17-Nov-20	0.248 L	18-Nov-20 21:21	-1
PFTrDA		72629-94-8	ND	0.756	1.51	2.02		B0K0142	17-Nov-20	0.248 L	18-Nov-20 21:21	1
11CI-PF3OUdS		763051-92-9	ND	0.756	1.51	2.02		B0K0142	17-Nov-20	0.248 L	18-Nov-20 21:21	1
PFTeDA		376-06-7	ND	0.756	1.51	2.02		B0K0142	17-Nov-20	0.248 L	18-Nov-20 21:21	1
Labeled Standa	ırds	Туре	% Recovery		Limits		Qualifiers	Batch	Extracted	Samp Size	Analyzed	Dilution
13C2-PFHxA		SURR	113		70 - 130			B0K0142	17-Nov-20	0.248 L	18-Nov-20 21:21	1
13C2-PFDA		SURR	103		70 - 130			B0K0142	17-Nov-20	0.248 L	18-Nov-20 21:21	1
d5-EtFOSAA		SURR	86.5		70 - 130			B0K0142	17-Nov-20	0.248 L	18-Nov-20 21:21	1
13C3-HFPO-DA	1	SURR	118		70 - 130			B0K0142	17-Nov-20	0.248 L	18-Nov-20 21:21	I

LOD - Limit of Detection LOQ - Limit of quantitation Results reported to the DL.

When reported, PFHxS, PFOA, PFOS, MeFOSAA and EtFOSAA include both linear and branched isomers. Only the linear isomer is reported for all other analytes.

Work Order 2002511 Page 15 of 296



Sample ID: V	VI-CV-1RW07P-1	120									EPA Metho	d 537.1
Client Data Name: Project: Location:	CH2M Hill 9000NVT8 Drinking Water		Matrix: Date Coll		nking Water Nov-20 13:45	Lab	Sample: Received:	2002511-0 16-Nov-20	-	Column:	BEH C18	
Analyte		CAS Number	Conc. (ng/L)	DL	LOD	LOQ	Qualifiers	Batch	Extracted	Samp Size	Analyzed	Dilution
PFBS	and the second	375-73-5	30.6	0.756	1.51	2.02		B0K0142	17-Nov-20	0.248 L	18-Nov-20 21:32	1
PFHxA		307-24-4	77.9	0.756	1.51	2.02		B0K0142	17-Nov-20	0.248 L	18-Nov-20 21:32	1
HFPO-DA		13252-13-6	ND	0.756	1.51	2.02		B0K0142	17-Nov-20	0.248 L	18-Nov-20 21:32	1
PFHpA		375-85-9	14.9	0.756	1.51	2.02		B0K0142	17-Nov-20	0.248 L	18-Nov-20 21:32	31
ADONA		919005-14-4	ND	0.756	1.51	2.02		B0K0142	17-Nov-20	0.248 L	18-Nov-20 21:32	1
PFHxS		355-46-4	71.1	0.756	1.51	2.02		B0K0142	17-Nov-20	0.248 L	18-Nov-20 21:32	1
PFOA		335-67-1	219	0.756	1.51	2.02		B0K0142	17-Nov-20	0.248 L	18-Nov-20 21:32	1
PFNA		375-95-1	ND	0.756	1.51	2.02		B0K0142	17-Nov-20	0.248 L	18-Nov-20 21:32	1
PFOS		1763-23-1	1.95	0.756	1.51	2.02	J	B0K0142	17-Nov-20	0.248 L	18-Nov-20 21:32	1
9Cl-PF3ONS		756426-58-1	ND	0.756	1.51	2.02		B0K0142	17-Nov-20	0.248 L	18-Nov-20 21:32	1
PFDA		335-76-2	ND	0.756	1.51	2.02		B0K0142	17-Nov-20	0.248 L	18-Nov-20 21:32	1
MeFOSAA		2355-31-9	ND	0.756	1.51	2.02		B0K0142	17-Nov-20	0.248 L	18-Nov-20 21:32	1
EtFOSAA		2991-50-6	ND	0.756	1.51	2.02		B0K0142	17-Nov-20	0.248 L	18-Nov-20 21:32	1
PFUnA		2058-94-8	ND	0.756	1.51	2.02		B0K0142	17-Nov-20	0.248 L	18-Nov-20 21:32	1
PFDoA		307-55-1	ND	0.756	1.51	2.02		B0K0142	17-Nov-20	0.248 L	18-Nov-20 21:32	1
PFTrDA		72629-94-8	ND	0.756	1.51	2.02		B0K0142	17-Nov-20	0.248 L	18-Nov-20 21:32	1
11Cl-PF3OUdS		763051-92-9	ND	0.756	1.51	2.02		B0K0142	17-Nov-20	0.248 L	18-Nov-20 21:32	_ 1
PFTeDA		376-06-7	ND	0.756	1.51	2.02		B0K0142	17-Nov-20	0.248 L	18-Nov-20 21:32	1
Labeled Standa	rds	Туре	% Recovery		Limits		Qualifiers	Batch	Extracted	Samp Size	Analyzed	Dilution
13C2-PFHxA		SURR	113		70 - 130			B0K0142	17-Nov-20	0.248 L	18-Nov-20 21:32	1
13C2-PFDA		SURR	103		70 - 130			B0K0142	17-Nov-20	0.248 L	18-Nov-20 21:32	1
d5-EtFOSAA		SURR	84.7		70 - 130			B0K0142	17-Nov-20	0.248 L	18-Nov-20 21:32	1
13C3-HFPO-DA		SURR	121		70 - 130			B0K0142	17-Nov-20	0.248 L	18-Nov-20 21:32	1

LOD - Limit of Detection LOQ - Limit of quantitation Results reported to the DL.

When reported, PFHxS, PFOA, PFOS, MeFOSAA and EtFOSAA include both linear and branched isomers. Only the linear isomer is reported for all other analytes.



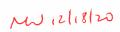
Work Order 2002511 Page 16 of 296



Sample ID: V	WI-CV-1FB07-112	0									EPA Metho	d 537.1
Client Data Name: Project: Location:	CH2M Hill 9000NVT8 Drinking Water		Matrix: Date Colle		king Water Nov-20 13:40	Lab S	oratory Data Sample: Received:	2002511-0 16-Nov-20		Column:	BEH C18	
Analyte	2	CAS Number	Conc. (ng/L)	DL	LOD	LOQ	Qualifiers	Batch	Extracted	Samp Size	Analyzed	Dilution
PFBS		375-73-5	ND	0.743	1.49	1.98		B0K0142	17-Nov-20	0.252 L	18-Nov-20 21:44	1
PFHxA		307-24-4	ND	0.743	1.49	1.98		B0K0142	17-Nov-20	0.252 L	18-Nov-20 21:44	1
HFPO-DA		13252-13-6	ND	0.743	1.49	1.98		B0K0142	17-Nov-20	- 0.252 L	18-Nov-20 21:44	1
PFHpA		375-85-9	ND	0.743	1.49	1.98		B0K0142	17-Nov-20	0.252 L	18-Nov-20 21:44	1
ADONA		919005-14-4	ND	0.743	1.49	1.98		B0K0142	17-Nov-20	0.252 L	18-Nov-20 21:44	1
PFHxS		355-46-4	ND	0.743	1.49	1.98		B0K0142	17-Nov-20	0.252 L	18-Nov-20 21:44	1
PFOA		335-67-1	ND	0.743	1.49	1.98		B0K0142	17-Nov-20	0.252 L	18-Nov-20 21:44	1
PFNA		375-95-1	ND	0.743	1.49	1.98		B0K0142	17-Nov-20	0.252 L	18-Nov-20 21:44	1
PFOS		1763-23-1	ND	0.743	1.49	1.98		B0K0142	17-Nov-20	0.252 L	18-Nov-20 21:44	1
9Cl-PF3ONS		756426-58-1	ND	0.743	1.49	1.98		B0K0142	17-Nov-20	0.252 L	18-Nov-20 21:44	1
PFDA		335-76-2	ND	0.743	1.49	1.98		B0K0142	17-Nov-20	0.252 L	18-Nov-20 21:44	1
MeFOSAA		2355-31-9	ND	0.743	1.49	1.98		B0K0142	17-Nov-20	0.252 L	18-Nov-20 21:44	1
EtFOSAA		2991-50-6	ND	0.743	1.49	1.98		B0K0142	17-Nov-20	0.252 L	18-Nov-20 21:44	1
PFUnA		2058-94-8	ND	0.743	1.49	1.98		B0K0142	17-Nov-20	0.252 L	18-Nov-20 21:44	1
PFDoA		307-55-1	ND	0.743	1.49	1.98		B0K0142	17-Nov-20	0.252 L	18-Nov-20 21:44	1
PFTrDA		72629-94-8	ND	0.743	1.49	1.98		B0K0142	17-Nov-20	0.252 L	18-Nov-20 21:44	1
11CI-PF3OUdS		763051-92-9	ND	0.743	1.49	1.98		B0K0142	17-Nov-20	0.252 L	18-Nov-20 21:44	1
PFTeDA		376-06-7	ND	0.743	1.49	1.98		B0K0142	17-Nov-20	0.252 L	18-Nov-20 21:44	1
Labeled Standa	rds	Туре	% Recovery		Limits		Qualifiers	Batch	Extracted	Samp Size	Analyzed	Dilution
13C2-PFHxA		SURR	105		70 - 130			B0K0142	17-Nov-20	0.252 L	18-Nov-20 21:44	1
13C2-PFDA		SURR	98.7		70 - 130			B0K0142	17-Nov-20	0.252 L	18-Nov-20 21:44	1
d5-EtFOSAA		SURR	82.7		70 - 130			B0K0142	17-Nov-20	0.252 L	18-Nov-20 21:44	1
13C3-HFPO-DA		SURR	114		70 - 130			B0K0142	17-Nov-20	0.252 L	18-Nov-20 21:44	1

LOD - Limit of Detection LOQ - Limit of quantitation Results reported to the DL.

When reported, PFHxS, PFOA, PFOS, MeFOSAA and EtFOSAA include both linear and branched isomers. Only the linear isomer is reported for all other analytes.





Sample ID: V	VI-CV-3RW17-112	20									EPA Metho	d 537.1
Client Data	×					Labo	oratory Data					
Name:	CH2M Hill		Matrix:		king Water	Lab S	Sample:	2002511-1	10	Column:	BEH C18	
Project:	9000NVT8		Date Coll	ected: 09-N	Nov-20 13:55	Date	Received:	16-Nov-20	0 10:02			
Location:	Drinking Water											
Analyte		CAS Number	Conc. (ng/L)	DL	LOD	LOQ	Qualifiers	Batch	Extracted	Samp Size	Analyzed	Dilution
PFBS		375-73-5	ND	0.775	1.55	2.07		B0K0142	17-Nov-20	0.242 L	18-Nov-20 21:55	1
PFHxA		307-24-4	ND	0.775	1.55	2.07		B0K0142	17-Nov-20	0.242 L	18-Nov-20 21:55	1
HFPO-DA		13252-13-6	ND	0.775	1.55	2.07		B0K0142	17-Nov-20	0.242 L	18-Nov-20 21:55	1
PFHpA		375-85-9	ND	0.775	1.55	2.07		B0K0142	17-Nov-20	0.242 L	18-Nov-20 21:55	1
ADONA		919005-14-4	ND	0.775	1.55	2.07		B0K0142	17-Nov-20	0.242 L	18-Nov-20 21:55	1
PFHxS		355-46-4	ND	0.775	1.55	2.07		B0K0142	17-Nov-20	0.242 L	18-Nov-20 21:55	1
PFOA		335-67-1	ND	0.775	1.55	2.07		B0K0142	17-Nov-20	0.242 L	18-Nov-20 21:55	1
PFNA		375-95-1	ND	0.775	1.55	2.07		B0K0142	17-Nov-20	0.242 L	18-Nov-20 21:55	1
PFOS		1763-23-1	ND	0.775	1.55	2.07		B0K0142	17-Nov-20	0.242 L	18-Nov-20 21:55	1
9C1-PF3ONS		756426-58-1	ND	0.775	1.55	2.07		B0K0142	17-Nov-20	0.242 L	18-Nov-20 21:55	1
PFDA		335-76-2	ND	0.775	1.55	2.07		B0K0142	17-Nov-20	0.242 L	18-Nov-20 21:55	1
MeFOSAA		2355-31-9	ND	0.775	1.55	2.07		B0K0142	17-Nov-20	0.242 L	18-Nov-20 21:55	1
EtFOSAA		2991-50-6	ND	0.775	1.55	2.07		B0K0142	17-Nov-20	0.242 L	18-Nov-20 21:55	1
PFUnA		2058-94-8	ND	0.775	1.55	2.07		B0K0142	17-Nov-20	0.242 L	18-Nov-20 21:55	Ī
PFDoA		307-55-1	ND	0.775	1.55	2.07		B0K0142	17-Nov-20	0.242 L	18-Nov-20 21:55	1
PFTrDA		72629-94-8	ND	0.775	1.55	2.07		B0K0142	17-Nov-20	0.242 L	18-Nov-20 21:55	1
11CI-PF3OUdS		763051-92-9	ND	0.775	1.55	2.07		B0K0142	17-Nov-20	0.242 L	18-Nov-20 21:55	1
PFTeDA		376-06-7	ND	0.775	1.55	2.07		B0K0142	17-Nov-20	0.242 L	18-Nov-20 21:55	1
Labeled Standa	rds	Туре	% Recovery		Limits		Qualifiers	Batch	Extracted	Samp Size	Analyzed	Dilution
13C2-PFHxA		SURR	107		70 - 130			B0K0142	17-Nov-20	0.242 L	18-Nov-20 21:55	ï
13C2-PFDA		SURR	93.4		70 - 130			B0K0142	17-Nov-20	0.242 L	18-Nov-20 21:55	T.
d5-EtFOSAA		SURR	79.7		70 - 130			B0K0142	17-Nov-20	0.242 L	18-Nov-20 21:55	1
13C3-HFPO-DA		SURR	112		70 - 130			B0K0142	17-Nov-20	0.242 L	18-Nov-20 21:55	- 1

LOD - Limit of Detection LOQ - Limit of quantitation Results reported to the DL.

When reported, PFHxS, PFOA, PFOS, MeFOSAA and EtFOSAA include both linear and branched isomers. Only the linear isomer is reported for all other analytes.

Work Order 2002511 Page 18 of 296



Sample ID: W	/I-CV-3FB17-112	0									EPA Metho	d 537.1
Client Data Name: Project: Location:	CH2M Hill 9000NVT8 Drinking Water		Matrix: Date Coll		king Water Nov-20 13:55	Lab S	oratory Data Sample: Received:	2002511-1 16-Nov-20	-	Column:	BEH C18	
Analyte		CAS Number	Conc. (ng/L)	DL	LOD	LOQ	Qualifiers	Batch	Extracted	Samp Size	Analyzed	Dilution
PFBS		375-73-5	ND	0.758	1.52	2.02		B0K0142	17-Nov-20	0.247 L	18-Nov-20 22:06	1
PFHxA		307-24-4	ND	0.758	1.52	2.02		B0K0142	17-Nov-20	0.247 L	18-Nov-20 22:06	1
HFPO-DA		13252-13-6	ND	0.758	1.52	2.02		B0K0142	17-Nov-20	0.247 L	18-Nov-20 22:06	1
PFHpA		375-85-9	ND	0.758	1.52	2.02		B0K0142	17-Nov-20	0.247 L	18-Nov-20 22:06	1
ADONA		919005-14-4	ND	0.758	1.52	2.02		B0K0142	17-Nov-20	0.247 L	18-Nov-20 22:06	1
PFHxS		355-46-4	ND	0.758	1.52	2.02		B0K0142	17-Nov-20	0.247 L	18-Nov-20 22:06	1
PFOA		335-67-1	ND	0.758	1.52	2.02		B0K0142	17-Nov-20	0.247 L	18-Nov-20 22:06	1
PFNA		375-95-1	ND	0.758	1.52	2.02		B0K0142	17-Nov-20	0.247 L	18-Nov-20 22:06	. 1
PFOS		1763-23-1	ND	0.758	1.52	2.02		B0K0142	17-Nov-20	0.247 L	18-Nov-20 22:06	. 1
9CI-PF3ONS		756426-58-1	ND	0.758	1.52	2.02		B0K0142	17-Nov-20	0.247 L	18-Nov-20 22:06	1
PFDA		335-76-2	ND	0.758	1.52	2.02		B0K0142	17-Nov-20	0.247 L	18-Nov-20 22:06	1
MeFOSAA		2355-31-9	ND	0.758	1.52	2.02		B0K0142	17-Nov-20	0.247 L	18-Nov-20 22:06	1
EtFOSAA		2991-50-6	ND	0.758	1.52	2.02		B0K0142	17-Nov-20	0.247 L	18-Nov-20 22:06	1
PFUnA		2058-94-8	ND	0.758	1.52	2.02		B0K0142	17-Nov-20	0.247 L	18-Nov-20 22:06	1
PFDoA		307-55-1	ND	0.758	1.52	2.02		B0K0142	17-Nov-20	0.247 L	18-Nov-20 22:06	1
PFTrDA		72629-94-8	ND	0.758	1.52	2.02		B0K0142	17-Nov-20	0.247 L	18-Nov-20 22:06	1
11Cl-PF3OUdS		763051-92-9	ND	0.758	1.52	2.02		B0K0142	17-Nov-20	0.247 L	18-Nov-20 22:06	1
PFTeDA		376-06-7	ND	0.758	1.52	2.02		B0K0142	17-Nov-20	0.247 L	18-Nov-20 22:06	1
Labeled Standar	ds	Туре	% Recovery		Limits		Qualifiers	Batch	Extracted	Samp Size	Analyzed	Dilution
13C2-PFHxA		SURR	110		70 - 130			B0K0142	17-Nov-20	0,247 L	18-Nov-20 22:06	1
13C2-PFDA		SURR	101		70 - 130			B0K0142	17-Nov-20	0.247 L	18-Nov-20 22:06	1
d5-EtFOSAA		SURR	86.8		70 - 130			B0K0142	17-Nov-20	0.247 L	18-Nov-20 22:06	1
13C3-HFPO-DA	4	SURR	117		70 - 130			B0K0142	17-Nov-20	0.247 L	18-Nov-20 22:06	I.

LOD - Limit of Detection LOQ - Limit of quantitation Results reported to the DL.

When reported, PFHxS, PFOA, PFOS, MeFOSAA and EtFOSAA include both linear and branched isomers. Only the linear isomer is reported for all other analytes.



Work Order 2002511 Page 19 of 296



Sample ID: WI	I-AF-1RW12-112	20									EPA Method	1 537.1
Client Data Name: Project: Location:	CH2M Hill 9000NVT8 Drinking Water		Matrix: Date Colle		nking Water Nov-20 16:10	Lab S	oratory Data Sample: Received:	2002511-1 16-Nov-20		Column:	BEH C18	
Analyte		CAS Number	Conc. (ng/L)	DL	LOD	LOQ	Qualifiers	Batch	Extracted	Samp Size	Analyzed	Dilution
PFBS		375-73-5	1.58	0.737	1.48	1.97	J	B0K0142	17-Nov-20	0.254 L	18-Nov-20 22:17	1
PFHxA		307-24-4	0.959	0.737	1.48	1.97	J	B0K0142	17-Nov-20	0.254 L	18-Nov-20 22:17	1
HFPO-DA		13252-13-6	ND	0.737	1.48	1.97		B0K0142	17-Nov-20	0.254 L	18-Nov-20 22:17	1
PFHpA		375-85-9	ND	0.737	1.48	1.97		B0K0142	17-Nov-20	0.254 L	18-Nov-20 22:17	1
ADONA		919005-14-4	ND	0.737	1.48	1.97		B0K0142	17-Nov-20	0.254 L	18-Nov-20 22:17	1
PFHxS		355-46-4	ND	0.737	1.48	1.97		B0K0142	17-Nov-20	0.254 L	18-Nov-20 22:17	1
PFOA		335-67-1	2.24	0.737	1.48	1.97		B0K0142	17-Nov-20	0.254 L	18-Nov-20 22:17	1
PFNA		375-95-1	ND	0.737	1.48	1.97		B0K0142	17-Nov-20	0.254 L	18-Nov-20 22:17	1
PFOS		1763-23-1	1.63	0.737	1.48	1.97	J	B0K0142	17-Nov-20	0.254 L	18-Nov-20 22:17	1
9CI-PF3ONS		756426-58-1	ND	0.737	1.48	1.97		B0K0142	17-Nov-20	0.254 L	18-Nov-20 22:17	1
PFDA		335-76-2	ND	0.737	1.48	1.97		B0K0142	17-Nov-20	0.254 L	18-Nov-20 22:17	1
MeFOSAA		2355-31-9	ND	0.737	1.48	1.97		B0K0142	17-Nov-20	0.254 L	18-Nov-20 22:17	1
EtFOSAA		2991-50-6	ND	0.737	1.48	1.97		B0K0142	17-Nov-20	0.254 L	18-Nov-20 22:17	1
PFUnA		2058-94-8	ND	0.737	1.48	1.97		B0K0142	17-Nov-20	0.254 L	18-Nov-20 22:17	1
PFDoA		307-55-1	ND	0.737	1.48	1.97		B0K0142	17-Nov-20	0.254 L	18-Nov-20 22:17	1
PFTrDA		72629-94-8	ND	0.737	1.48	1.97		B0K0142	17-Nov-20	0.254 L	18-Nov-20 22:17	1
11CI-PF3OUdS		763051-92-9	ND	0.737	1.48	1.97		B0K0142	17-Nov-20	0.254 L	18-Nov-20 22:17	1
PFTeDA		376-06-7	ND	0.737	1.48	1.97		B0K0142	17-Nov-20	0.254 L	18-Nov-20 22:17	1
Labeled Standard	s	Туре	% Recovery		Limits		Qualifiers	Batch	Extracted	Samp Size	Analyzed	Dilution
13C2-PFHxA		SURR	110		70 - 130			B0K0142	17-Nov-20	0.254 L	18-Nov-20 22:17	1
13C2-PFDA		SURR	103		70 - 130			B0K0142	17-Nov-20	0.254 L	18-Nov-20 22:17	t
d5-EtFOSAA		SURR	81.0		70 - 130			B0K0142	17-Nov-20	0.254 L	18-Nov-20 22:17	1
13C3-HFPO-DA		SURR	117		70 - 130			B0K0142	17-Nov-20	0.254 L	18-Nov-20 22:17	1

LOD - Limit of Detection LOQ - Limit of quantitation Results reported to the DL.

When reported, PFHxS, PFOA, PFOS, MeFOSAA and EtFOSAA include both linear and branched isomers. Only the linear isomer is reported for all other analytes.

pw/12/18/20

Work Order 2002511 Page 20 of 296



Sample ID: WI	I-AF-1RW12P-1	120									EPA Metho	d 537.1
Project:	CH2M Hill 9000NVT8 Drinking Water		Matrix: Drinking Wate Date Collected: 10-Nov-20 16		_	Lab S	oratory Data Sample: Received:	2002511-13 16-Nov-20 10:02		Column:	BEH C18	
Analyte	2	CAS Number	Conc. (ng/L)	DL	LOD	LOQ	Qualifiers	Batch	Extracted	Samp Size	Analyzed	Dilution
PFBS		375-73-5	1.49	0.766	1.53	2.04	J	B0K0142	17-Nov-20	0.245 L	18-Nov-20 22:28	1
PFHxA		307-24-4	0.832	0.766	1.53	2.04	J	B0K0142	17-Nov-20	0.245 L	18-Nov-20 22:28	1
HFPO-DA		13252-13-6	ND	0.766	1.53	2.04		B0K0142	17-Nov-20	0.245 L	18-Nov-20 22:28	1
PFHpA		375-85-9	ND	0.766	1.53	2.04		B0K0142	17-Nov-20	0.245 L	18-Nov-20 22:28	1
ADONA		919005-14-4	ND	0.766	1.53	2.04		B0K0142	17-Nov-20	0.245 L	18-Nov-20 22:28	1
PFHxS		355-46-4	ND	0.766	1.53	2.04		B0K0142	17-Nov-20	0.245 L	18-Nov-20 22:28	1
PFOA		335-67-1	2.35	0.766	1.53	2.04		B0K0142	17-Nov-20	0.245 L	18-Nov-20 22:28	1
PFNA		375-95-1	ND	0.766	1.53	2.04		B0K0142	17-Nov-20	0.245 L	18-Nov-20 22:28	1
PFOS		1763-23-1	1.72	0.766	1.53	2.04	J	B0K0142	17-Nov-20	0.245 L	18-Nov-20 22:28	1
9CI-PF3ONS		756426-58-1	ND	0.766	1.53	2.04		B0K0142	17-Nov-20	0.245 L	18-Nov-20 22:28	1
PFDA		335-76-2	ND	0.766	1.53	2.04		B0K0142	17-Nov-20	0.245 L	18-Nov-20 22:28	1
MeFOSAA		2355-31-9	ND	0.766	1.53	2.04		B0K0142	17-Nov-20	0.245 L	18-Nov-20 22:28	1
EtFOSAA		2991-50-6	ND	0.766	1.53	2.04		B0K0142	17-Nov-20	0.245 L	18-Nov-20 22:28	1
PFUnA		2058-94-8	ND	0.766	1.53	2.04		B0K0142	17-Nov-20	0.245 L	18-Nov-20 22:28	1
PFDoA		307-55-1	ND	0.766	1.53	2.04		B0K0142	17-Nov-20	0.245 L	18-Nov-20 22:28	1
PFTrDA		72629-94-8	ND	0.766	1.53	2.04		B0K0142	17-Nov-20	0.245 L	18-Nov-20 22:28	1
11Cl-PF3OUdS		763051-92-9	ND	0.766	1.53	2.04		B0K0142	17-Nov-20	0.245 L	18-Nov-20 22:28	1
PFTeDA		376-06-7	ND	0.766	1.53	2.04		B0K0142	17-Nov-20	0.245 L	18-Nov-20 22:28	1
Labeled Standard	s	Туре	% Recovery		Limits		Qualifiers	Batch	Extracted	Samp Size	Analyzed	Dilution
13C2-PFHxA		SURR	113		70 - 130			B0K0142	17-Nov-20	0.245 L	18-Nov-20 22:28	1
13C2-PFDA		SURR	103		70 - 130			B0K0142	17-Nov-20	0.245 L	18-Nov-20 22:28	1
d5-EtFOSAA		SURR	90.0		70 - 130			B0K0142	17-Nov-20	0.245 L	18-Nov-20 22:28	1
13C3-HFPO-DA		SURR	119		70 - 130			B0K0142	17-Nov-20	0.245 L	18-Nov-20 22:28	1

LOD - Limit of Detection LOQ - Limit of quantitation Results reported to the DL.

When reported, PFHxS, PFOA, PFOS, MeFOSAA and EtFOSAA include both linear and branched isomers. Only the linear isomer is reported for all other analytes.



Sample ID: V	VI-AF-1FB12-1120										EPA Metho	d 537.1
Client Data						La	boratory Data					
Name:	CH2M Hill		Matrix:	Ι	Orinking Water	Lat	b Sample:	2002511-1	4	Column:	BEH C18	
Project:	9000NVT8		Date Colle	ected: 1	10-Nov-20 16:10	Da	te Received:	16-Nov-20	0 10:02		22	
Location:	Drinking Water											
Analyte		CAS Number	Conc. (ng/L)	DL	LOD	LOQ	Qualifiers	Batch	Extracted	Samp Size	Analyzed	Dilution
PFBS		375-73-5	ND	0.739	1.48	1.97		B0K0142	17-Nov-20	0.254 L	18-Nov-20 22:39	1
PFHxA		307-24-4	ND	0.739	1.48	1.97		B0K0142	17-Nov-20	0.254 L	18-Nov-20 22:39	1
HFPO-DA		13252-13-6	ND	0.739	1.48	1.97		B0K0142	17-Nov-20	0.254 L	18-Nov-20 22:39	1
PFHpA		375-85-9	ND	0.739	1.48	1.97		B0K0142	17-Nov-20	0.254 L	18-Nov-20 22:39	1
ADONA		919005-14-4	ND	0.739	1.48	1.97		B0K0142	17-Nov-20	0.254 L	18-Nov-20 22:39	1
PFHxS		355-46-4	ND	0.739	1.48	1.97		B0K0142	17-Nov-20	0.254 L	18-Nov-20 22:39	1
PFOA		335-67-1	ND	0.739	1.48	1.97		B0K0142	17-Nov-20	0.254 L	18-Nov-20 22:39	1
PFNA		375-95-1	ND	0.739	1.48	1.97		B0K0142	17-Nov-20	0.254 L	18-Nov-20 22:39	1
PFOS		1763-23-1	ND	0.739	1.48	1.97		B0K0142	17-Nov-20	0.254 L	18-Nov-20 22:39	1
9CI-PF3ONS		756426-58-1	ND	0.739	1.48	1.97		B0K0142	17-Nov-20	0.254 L	18-Nov-20 22:39	1
PFDA		335-76-2	ND	0.739	1.48	1.97		B0K0142	17-Nov-20	0.254 L	18-Nov-20 22:39	1
MeFOSAA		2355-31-9	ND	0.739	1.48	1.97		B0K0142	17-Nov-20	0.254 L	18-Nov-20 22:39	1
EtFOSAA		2991-50-6	ND	0.739	1.48	1.97		B0K0142	17-Nov-20	0.254 L	18-Nov-20 22:39	1
PFUnA		2058-94-8	ND	0.739	1.48	1.97		B0K0142	17-Nov-20	0.254 L	18-Nov-20 22:39	1
PFDoA		307-55-1	ND	0.739	1.48	1.97		B0K0142	17-Nov-20	0.254 L	18-Nov-20 22:39	1
PFT _T DA		72629-94-8	ND	0.739	1.48	1.97		B0K0142	17-Nov-20	0.254 L	18-Nov-20 22:39	1
11CI-PF3OUdS		763051-92-9	ND	0.739	1.48	1.97		B0K0142	17-Nov-20	0.254 L	18-Nov-20 22:39	1
PFTeDA		376-06-7	ND	0.739	1.48	1.97		B0K0142	17-Nov-20	0.254 L	18-Nov-20 22:39	1
Labeled Standa	rds	Туре	% Recovery		Limits		Qualifiers	Batch	Extracted	Samp Size	Analyzed	Dilution
13C2-PFHxA		SURR	108		70 - 130			B0K0142	17-Nov-20	0.254 L	18-Nov-20 22:39	1
13C2-PFDA		SURR	101		70 - 130			B0K0142	17-Nov-20	0.254 L	18-Nov-20 22:39	1
d5-EtFOSAA		SURR	87.3		70 - 130			B0K0142	17-Nov-20	0.254 L	18-Nov-20 22:39	1
13C3-HFPO-DA		SURR	114		70 - 130			B0K0142	17-Nov-20	0.254 L	18-Nov-20 22:39	1

LOD - Limit of Detection LOQ - Limit of quantitation Results reported to the DL.

When reported, PFHxS, PFOA, PFOS, MeFOSAA and EtFOSAA include both linear and branched isomers. Only the linear isomer is reported for all other analytes.

nu il 18/20

Work Order 2002511 Page 22 of 296



DATA VALIDATION SUMMARY REPORT NAS WHIDBEY ISLAND, WASHINGTON

Client:

CH2M HILL, Inc., Corvallis, Oregon

SDG:

2002512

Laboratory:

Vista Analytical Laboratory, El Dorado Hills, California

Site:

NAS Whidbey Island, Residential Wells, CTO-4384, Washington

Date: December 18, 2020

		PFAS	
EDS ID	Client Sample ID	Laboratory Sample ID	Matrix
1	WI-AF-1RW32-1120	2002512-01	Water
2	WI-AF-1FB32-1120	2002512-02	Water
3	WI-AF-1RW40-1120	2002512-03	Water
4	WI-AF-1FB40-1120	2002512-04	Water
5	WI-AF-1RW33-1120	2002512-05	Water
6	WI-AF-1FB33-1120	2002512-06	Water
7	WI-A06-RW19-1120	2002512-07	Water
8	WI-A06-FB19-1120	2002512-08	Water
9	WI-AF-3RW41-1120	2002512-09	Water
10	WI-AF-3RW41P-1120	2002512-10	Water
11	WI-AF-3FB41-1120	2002512-11	Water
12	WI-AF-1RW68-1120	2002512-12	Water
13	WI-AF-1FB68-1120	2002512-13	Water
14	WI-A06-RW24-1120	2002512-14	Water
15	WI-A06-FB24-1120	2002512-15	Water

A full data validation was performed on the analytical data for eight water samples and seven aqueous field blank samples collected on November 10, 2020 by CH2M Hill at the NAS Whidbey Island site in Washington. The samples were analyzed under the EPA Method "Determination of Selected Perfluorinated Alkyl Acids in Drinking Water by Solid Phase Extraction and Liquid Chromatography/Tandem Mass Spectrometry (LC/MS/MS)".

Specific method references are as follows:

<u>Analysis</u> PFAS Method References
USEPA Method 537.1

The data have been validated according to the protocols and quality control (QC) requirements of the analytical method, DoD Final General Data Validation Guidelines, November 2019, and the USEPA Data Review and Validation Guidelines as follows:

 The USEPA "Data Review and Validation Guidelines for Perfluoroalkyl Substances (PFASs) Analyzed Using EPA Method 537," November 2018; and the reviewer's professional judgment.

The following data quality indicators were reviewed for this report:

Organics

- Date Completeness, Case Narrative & Custody Documentation
- Holding times
- Liquid Chromatography/Mass Spectrometry (LC/MS) Tuning
- Initial and continuing calibration summaries
- Method blank and field QC blank contamination
- Surrogate Spike recoveries
- Matrix Spike/Matrix Spike Duplicate (MS/MSD) recoveries
- Laboratory Control Sample/Laboratory Control Sample Duplicate (LCS/LCSD) recoveries
- Internal standard area and retention time summary forms
- Target Compound Identification
- Compound Quantitation
- Field Duplicate sample precision

A full (Stage 2B/4) data validation was performed with this review including a recalculation of 100% of the detected results in the samples.

Data Usability Assessment

There were no serious deficiencies of data.

The data are acceptable for the intended purposes as qualified for the deficiencies detailed in this report.

Please note that any results qualified (U) due to blank contamination may be then qualified (J) due to another action. Therefore, the results may be qualified (UJ) due to the culmination of the blank contaminations and actions from other exceedances of QC criteria.

Perfluorinated Alkyl Substances (PFAS)

Data Completeness, Case Narrative & Custody Documentation

• The case narrative and chain-of-custody documentation were included in the data package as required. All criteria were met.

Holding Times

• All samples were extracted within 14 days for water samples and analyzed within 28 days.

LC/MS Tuning

All criteria were met.

Initial Calibration

• All relative standard deviation (%RSD) and/or correlation coefficients criteria were met.

Continuing Calibration

• All percent difference (%D) and RRF criteria were met.

Method Blank

• The method blanks were free of contamination.

Field QC Blank

• Field QC sample results are summarized in the table below.

Blank ID	Compound	Conc. ng/L	Qualifier	Affected Samples
WI-AF-1FB32-1120	None - ND	-		
WI-AF-1FB40-1120	None - ND			-
WI-AF-1FB33-1120	None - ND	/25:		= = = = = = = = = = = = = = = = = = = =
WI-A06-FB19-1120	None - ND	5.2	-	
WI-AF-3FB41-1120	None - ND	(#:		*
WI-AF-1FB68-1120	None - ND	(#)	(4)	
WI-A06-FB24-1120	None - ND		-	9

Surrogate Spike Recoveries

All samples exhibited acceptable surrogate %R values.

Matrix Spike/Matrix Spike Duplicate (MS/MSD) Recoveries

MS/MSD samples were not analyzed.

Laboratory Control Samples (LCS)

The LCS samples exhibited acceptable percent recoveries (%R).

Internal Standard (IS) Area Performance

All internal standards met response and retention time (RT) criteria.

Target Compound Identification

All mass spectra and quantitation criteria were met.

Compound Quantitation

EDS Sample 1 exhibited a high concentration of PFOS over the calibration range of the instrument and was flagged (E) by the laboratory. Since the PFOS was already run at a 50X dilution, the sample was not further diluted because the internal standard would be compromised. The reviewer qualified the PFOS result as estimated (1) in this sample.

Field Duplicate Sample Precision

Field duplicate samples are summarized below. The precision was acceptable.

Compound	WI-AF-3RW41-1120 ng/L	WI-AF-3RW41P-1120 ng/L	RPD	Qualifier
PFBS	50.5	49.4	2%	None
PFHxA	16.0	14.9	7%	
PFHpA	2.86	2.89	1%	
PFHxS	45.2	43.3	4%	
PFOA	4.39	3.91	12%	
PFOS	14.1	12.3	14%	

Please contact the undersigned at (757) 564-0090 if you have any questions or need further information.

Signed:

Senior Chemist

Nancy Weaver Dated: 12/21/20

Qualifier	Definition
U	The analyte was not detected and was reported as less than the LOD or as defined by the customer. The LOD has been adjusted for any dilution or concentration of the sample.
J	The reported result was an estimated value with an unknown bias.
J+	The result was an estimated quantity, but the result may be biased high.
J-	The result was an estimated quantity, but the result may be biased low.
N	The analysis indicates the presence of an analyte for which there was presumptive evidence to make a "tentative identification."
NJ	The analyte has been "tentatively identified" or "presumptively" as present and the associated numerical value was the estimated concentration in the sample.
UJ	The analyte was not detected and was reported as less than the LOD or as defined by the customer. However, the associated numerical value is approximate.
X	The sample results (including non-detects) were affected by serious deficiencies in the ability to analyze the sample and to meet published method and project quality control criteria. The presence or absence of the analyte cannot be substantiated by the data provided. Acceptance or rejection of the data should be decided by the project team (which should include a project chemist), but exclusion of the data is recommended.



Sample ID: WI-	-AF-1RW32-112	20									EPA Method	d 537.1
Project:	CH2M Hill 9000NVT8 Drinking Water		Matrix: Date Colle		king Water Nov-20 07:55	Lab S	Pratory Data Sample: Received:	2002512-0 16-Nov-20		Column	BEH C18	
Analyte	Dilliking water	CAS Number	Conc. (ng/L)	DL	LOD	LOQ	Qualifiers	Batch	Extracted	Samp Size	Analyzed	Dilution
PFBS		375-73-5	1580	39.5	79.1	105	P,	B0K0143	17-Nov-20	0.237 L	19-Nov-20 17:08	50
PFHxA		307-24-4	1010	39.5	79.1	105	18	B0K0143	17-Nov-20	0.237 L	19-Nov-20 17:08	50
HFPO-DA		13252-13-6	ND	0.790	1.58	2.11		B0K0143	17-Nov-20	0.237 L	18-Nov-20 16:08	1
PFHpA		375-85-9	94.2	0.790	1.58	2.11		B0K0143	17-Nov-20	0.237 L	18-Nov-20 16:08	1
ADONA		919005-14-4	ND	0.790	1.58	2.11		B0K0143	17-Nov-20	0.237 L	18-Nov-20 16:08	1
PFHxS		355-46-4	13000	39.5	79.1	105	16	B0K0143	17-Nov-20	0.237 L	19-Nov-20 17:08	50
PFOA		335-67-1	289	0.790	1.58	2.11		B0K0143	17-Nov-20	0.237 L	18-Nov-20 16:08	1
PFNA		375-95-1	2.08	0.790	1.58	2.11	J	B0K0143	17-Nov-20	0.237 L	18-Nov-20 16:08	1
PFOS		1763-23-1	43100 🗂	39.5	79.1	105	D, E	B0K0143	17-Nov-20	0.237 L	19-Nov-20 17:08	50
9Cl-PF3ONS		756426-58-1	ND	0.790	1.58	2.11		B0K0143	17-Nov-20	0,237 L	18-Nov-20 16:08	l
PFDA		335-76-2	1.01	0.790	1.58	2.11	J	B0K0143	17-Nov-20	0.237 L	18-Nov-20 16:08	1
MeFOSAA		2355-31-9	ND	0.790	1.58	2.11		B0K0143	17-Nov-20	0.237 L	18-Nov-20 16:08	1
EtFOSAA		2991-50-6	ND	0.790	1.58	2.11		B0K0143	17-Nov-20	0.237 L	18-Nov-20 16:08	1
PFUnA		2058-94-8	ND	0.790	1.58	2.11		B0K0143	17-Nov-20	0.237 L	18-Nov-20 16:08	1
PFDoA		307-55-1	ND	0.790	1.58	2.11		B0K0143	17-Nov-20	0.237 L	18-Nov-20 16:08	1
PFTrDA		72629-94-8	ND	0.790	1.58	2.11		B0K0143	17-Nov-20	0.237 L	18-Nov-20 16:08	1
11Cl-PF3OUdS		763051-92-9	ND	0.790	1.58	2.11		B0K0143	17-Nov-20	0.237 L	18-Nov-20 16:08	1
PFTeDA		376-06-7	ND	0.790	1.58	2.11		B0K0143	17-Nov-20	0.237 L	18-Nov-20 16:08	
Labeled Standards	S	Туре	% Recovery		Limits		Qualifiers	Batch	Extracted	Samp Size	Analyzed	Dilution
13C2-PFHxA		SURR	113		70 - 130			B0K0143	17-Nov-20	0.237 L	18-Nov-20 16:08	1
13C2-PFDA		SURR	104		70 - 130			B0K0143	17-Nov-20	0.237 L	18-Nov-20 16:08	1
d5-EtFOSAA		SURR	84.6		70 - 130			B0K0143	17-Nov-20	0.237 L	18-Nov-20 16:08	1
13C3-HFPO-DA		SURR	122		70 - 130			B0K0143	17-Nov-20	0.237 L	18-Nov-20 16:08	1

LOD - Limit of Detection LOQ - Limit of quantitation Results reported to the DL.

When reported, PFHxS, PFOA, PFOS, MeFOSAA and EtFOSAA include both linear and branched isomers. Only the linear isomer is reported for all other analytes.

nu 12/18/20



Sample ID: Wi	I-AF-1FB32-1126										EPA Metho	d 537.1
Client Data Name: Project: Location:	CH2M Hill 9000NVT8 Drinking Water		Matrix: Date Coll		nking Water Nov-20 07:55	Lab S	Oratory Data Sample: Received:	2002512-0 16-Nov-20		Column:	BEH C18	
Analyte		CAS Number	Conc. (ng/L)	DL	LOD	LOQ	Qualifiers	Batch	Extracted	Samp Size	Analyzed	Dilution
PFBS	- 2	375-73-5	ND	0.727	1.45	1.94		B0K0143	17-Nov-20	0.258 L	18-Nov-20 16:19	1
PFHxA		307-24-4	ND	0.727	1.45	1.94		B0K0143	17-Nov-20	0.258 L	18-Nov-20 16:19	1
HFPO-DA		13252-13-6	ND	0.727	1.45	1.94		B0K0143	17-Nov-20	0.258 L	18-Nov-20 16:19	1
PFHpA		375-85-9	ND	0.727	1.45	1.94		B0K0143	17-Nov-20	0.258 L	18-Nov-20 16:19	1
ADONA		919005-14-4	ND	0.727	1.45	1.94		B0K0143	17-Nov-20	0.258 L	18-Nov-20 16:19	1
PFHxS		355-46-4	ND	0.727	1.45	1.94		B0K0143	17-Nov-20	0.258 L	18-Nov-20 16:19	1
PFOA		335-67-1	ND	0.727	1.45	1.94		B0K0143	17-Nov-20	0.258 L	18-Nov-20 16:19	1
PFNA		375-95-1	ND	0.727	1.45	1.94		B0K0143	17-Nov-20	0.258 L	18-Nov-20 16:19	-1
PFOS		1763-23-1	ND	0.727	1.45	1.94		B0K0143	17-Nov-20	0.258 L	18-Nov-20 16:19	1
9CI-PF3ONS		756426-58-1	ND	0.727	1.45	1.94		B0K0143	17-Nov-20	0.258 L	18-Nov-20 16:19	1
PFDA		335-76-2	ND	0.727	1.45	1.94		B0K0143	17-Nov-20	0.258 L	18-Nov-20 16:19	1
MeFOSAA		2355-31-9	ND	0.727	1.45	1.94		B0K0143	17-Nov-20	0.258 L	18-Nov-20 16:19	1
EtFOSAA		2991-50-6	ND	0.727	1.45	1.94		B0K0143	17-Nov-20	0.258 L	18-Nov-20 16:19	1
PFUnA		2058-94-8	ND	0.727	1.45	1.94		B0K0143	17-Nov-20	0.258 L	18-Nov-20 16:19	1
PFDoA		307-55-1	ND	0.727	1.45	1.94		B0K0143	17-Nov-20	0.258 L	18-Nov-20 16:19	1
PFTrDA		72629-94-8	ND	0.727	1.45	1.94		B0K0143	17-Nov-20	0.258 L	18-Nov-20 16:19	1
11CI-PF3OUdS		763051-92-9	ND	0.727	1.45	1.94		B0K0143	17-Nov-20	0.258 L	18-Nov-20 16:19	1
PFTeDA		376-06-7	ND	0.727	1.45	1.94		B0K0143	17-Nov-20	0.258 L	18-Nov-20 16:19	1
Labeled Standard	s	Туре	% Recovery		Limits		Qualifiers	Batch	Extracted	Samp Size	Analyzed	Dilution
13C2-PFHxA		SURR	116		70 - 130			B0K0143	17-Nov-20	0.258 L	18-Nov-20 16:19	1
13C2-PFDA		SURR	106		70 - 130			B0K0143	17-Nov-20	0.258 L	18-Nov-20 16:19	1
d5-EtFOSAA		SURR	92.2		70 - 130			B0K0143	17-Nov-20	0.258 L	18-Nov-20 16:19	1
13C3-HFPO-DA		SURR	125		70 - 130			B0K0143	17-Nov-20	0.258 L	18-Nov-20 16:19	1

LOD - Limit of Detection LOQ - Limit of quantitation Results reported to the DL.

When reported, PFHxS, PFOA, PFOS, MeFOSAA and EtFOSAA include both linear and branched isomers. Only the linear isomer is reported for all other analytes.

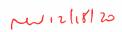
Work Order 2002512 Page 9 of 315



Sample ID: W	VI-AF-1RW40-112	20									EPA Metho	d 537.1
Client Data Name: Project: Location:	CH2M Hill 9000NVT8 Drinking Water		Matrix: Date Col		king Water Nov-20 09:10	Lab S	oratory Data Sample: Received:	2002512-0 16-Nov-20		Column:	BEH C18	
Analyte		CAS Number	Conc. (ng/L)	DL	LOD	LOQ	Qualifiers	Batch	Extracted	Samp Size	Analyzed	Dilution
PFBS		375-73-5	1.60	0.757	1.51	2.02	J	B0K0143	17-Nov-20	0.248 L	18-Nov-20 16:30	1
PFHxA		307-24-4	2.23	0.757	1.51	2.02		B0K0143	17-Nov-20	0.248 L	18-Nov-20 16:30	1
HFPO-DA		13252-13-6	ND	0.757	1.51	2.02		B0K0143	17-Nov-20	0.248 L	18-Nov-20 16:30	1
PFHpA		375-85-9	0.758	0.757	1,51	2.02	J	B0K0143	17-Nov-20	0.248 L	18-Nov-20 16:30	1
ADONA		919005-14-4	ND	0.757	1.51	2.02		B0K0143	17-Nov-20	0.248 L	18-Nov-20 16:30	1
PFHxS		355-46-4	6.00	0.757	1.51	2.02		B0K0143	17-Nov-20	0.248 L	18-Nov-20 16:30	1
PFOA		335-67-1	5.57	0.757	1.51	2.02		B0K0143	17-Nov-20	0.248 L	18-Nov-20 16:30	1
PFNA		375-95-1	ND	0.757	1.51	2.02		B0K0143	17-Nov-20	0.248 L	18-Nov-20 16:30	1
PFOS		1763-23-1	3.78	0.757	1.51	2,02		B0K0143	17-Nov-20	0.248 L	18-Nov-20 16:30	1
9CI-PF3ONS		756426-58-1	ND	0.757	1.51	2.02		B0K0143	17-Nov-20	0.248 L	18-Nov-20 16:30	1
PFDA		335-76-2	ND	0.757	1.51	2.02		B0K0143	17-Nov-20	0.248 L	18-Nov-20 16:30	1
MeFOSAA		2355-31-9	ND	0.757	1.51	2.02		B0K0143	17-Nov-20	0.248 L	18-Nov-20 16:30	1
EtFOSAA		2991-50-6	ND	0.757	1.51	2.02		B0K0143	17-Nov-20	0.248 L	18-Nov-20 16:30	1
PFUnA		2058-94-8	ND	0.757	1.51	2.02		B0K0143	17-Nov-20	0.248 L	18-Nov-20 16:30	1
PFDoA		307-55-1	ND	0.757	1.51	2.02		B0K0143	17-Nov-20	0.248 L	18-Nov-20 16:30	1
PFTrDA		72629-94-8	ND	0.757	1.51	2.02		B0K0143	17-Nov-20	0.248 L	18-Nov-20 16:30	1
11Cl-PF3OUdS		763051-92-9	ND	0.757	1.51	2.02		B0K0143	17-Nov-20	0.248 L	18-Nov-20 16:30	1
PFTeDA		376-06-7	ND	0.757	1.51	2.02		B0K0143	17-Nov-20	0.248 L	18-Nov-20 16:30	1
Labeled Standar	rds	Туре	% Recovery		Limits		Qualifiers	Batch	Extracted	Samp Size	Analyzed	Dilution
13C2-PFHxA		SURR	117		70 - 130			B0K0143	17-Nov-20	0.248 L	18-Nov-20 16:30	
13C2-PFDA		SURR	106		70 - 130			B0K0143	17-Nov-20	0.248 L	18-Nov-20 16:30	
d5-EtFOSAA		SURR	85.2		70 - 130			B0K0143	17-Nov-20	0.248 L	18-Nov-20 16:30	
13C3-HFPO-DA		SURR	125		70 - 130			B0K0143	17-Nov-20	0.248 L	18-Nov-20 16:30	1

LOD - Limit of Detection LOQ - Limit of quantitation Results reported to the DL.

When reported, PFHxS, PFOA, PFOS, MeFOSAA and EtFOSAA include both linear and branched isomers. Only the linear isomer is reported for all other analytes.



Work Order 2002512 Page 10 of 315

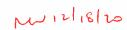


Sample ID: W	I-AF-1FB40-1120										EPA Metho	d 537.1
Client Data Name: Project: Location:	CH2M Hill 9000NVT8 Drinking Water		Matrix: Date Coll		inking Water -Nov-20 09:10	Lab S	Dratory Data Sample: Received:	2002512-0 16-Nov-20		Column:	BEH C18	
Analyte		CAS Number	Conc. (ng/L)	DL	LOD	LOQ	Qualifiers	Batch	Extracted	Samp Size	Analyzed	Dilution
PFBS		375-73-5	ND	0.748	1.49	1.99		B0K0143	17-Nov-20	0.251 L	18-Nov-20 16:41	1
PFHxA		307-24-4	ND	0.748	1.49	1.99		B0K0143	17-Nov-20	0.251 L	18-Nov-20 16:41	1
HFPO-DA		13252-13-6	ND	0.748	1.49	1.99		B0K0143	17-Nov-20	0.251 L	18-Nov-20 16:41	1
PFHpA		375-85-9	ND	0.748	1.49	1.99		B0K0143	17-Nov-20	0.251 L	18-Nov-20 16:41	1
ADONA		919005-14-4	ND	0.748	1.49	1.99		B0K0143	17-Nov-20	0.251 L	18-Nov-20 16:41	1
PFHxS		355-46-4	ND	0.748	1.49	1.99		B0K0143	17-Nov-20	0.251 L	18-Nov-20 16:41	1
PFOA		335-67-1	ND	0.748	1.49	1.99		B0K0143	17-Nov-20	0.251 L	18-Nov-20 16:41	1
PFNA		375-95-1	ND	0.748	1.49	1.99		B0K0143	17-Nov-20	0.251 L	18-Nov-20 16:41	1
PFOS		1763-23-1	ND	0.748	1.49	1.99		B0K0143	17-Nov-20	0.251 L	18-Nov-20 16:41	1
9Cl-PF3ONS		756426-58-1	ND	0.748	1.49	1.99		B0K0143	17-Nov-20	0.251 L	18-Nov-20 16:41	1
PFDA		335-76-2	ND	0.748	1.49	1.99		B0K0143	17-Nov-20	0.251 L	18-Nov-20 16:41	1
MeFOSAA		2355-31-9	ND	0.748	1.49	1.99		B0K0143	17-Nov-20	0.251 L	18-Nov-20 16:41	1
EtFOSAA		2991-50-6	ND	0.748	1.49	1.99		B0K0143	17-Nov-20	0.251 L	18-Nov-20 16:41	1
PFUnA		2058-94-8	ND	0.748	1.49	1.99		B0K0143	17-Nov-20	0.251 L	18-Nov-20 16:41	1
PFDoA		307-55-1	ND	0.748	1.49	1.99		B0K0143	17-Nov-20	0.251 L	18-Nov-20 16:41	1
PFTrDA		72629-94-8	ND	0.748	1.49	1.99		B0K0143	17-Nov-20	0.251 L	18-Nov-20 16:41	1
11CI-PF3OUdS		763051-92-9	ND	0.748	1.49	1.99		B0K0143	17-Nov-20	0.251 L	18-Nov-20 16:41	1
PFTeDA		376-06-7	ND	0.748	1.49	1.99		B0K0143	17-Nov-20	0.251 L	18-Nov-20 16:41	1
Labeled Standard	is	Туре	% Recovery		Limits		Qualifiers	Batch	Extracted	Samp Size	Analyzed	Dilution
13C2-PFHxA	Will die e	SURR	112		70 - 130			B0K0143	17-Nov-20	0.251 L	18-Nov-20 16:41	1
13C2-PFDA		SURR	104		70 - 130			B0K0143	17-Nov-20	0.251 L	18-Nov-20 16:41	1
d5-EtFOSAA		SURR	95.0		70 - 130			B0K0143	17-Nov-20	0.251 L	18-Nov-20 16:41	1
13C3-HFPO-DA		SURR	119		70 - 130			B0K0143	17-Nov-20	0.251 L	18-Nov-20 16:41	11

DL - Detection Limit LOD - Limit of Detection LOQ - Limit of quantitation

Results reported to the DL.

When reported, PFHxS, PFOA, PFOS, MeFOSAA and EtFOSAA include both linear and branched isomers. Only the linear isomer is reported for all other analytes.



Work Order 2002512 Page 11 of 315



Sample ID: WI	-AF-1RW33-112	20									EPA Metho	d 537.1
Project:	CH2M Hill 9000NVT8 Drinking Water		Matrix: Date Coll		nking Water Nov-20 10:10	Lab S	oratory Data Sample: Received:	2002512-0 16-Nov-20		Column:	BEH C18	
Analyte		CAS Number	Conc. (ng/L)	DL	LOD	LOQ	Qualifiers	Batch	Extracted	Samp Size	Analyzed	Dilution
PFBS		375-73-5	63.7	0.732	1.46	1.95		B0K0143	17-Nov-20	0.256 L	18-Nov-20 16:52	1
PFHxA		307-24-4	81.4	0.732	1.46	1.95		B0K0143	17-Nov-20	0.256 L	18-Nov-20 16:52	1
HFPO-DA		13252-13-6	ND	0.732	1.46	1.95		B0K0143	17-Nov-20	0.256 L	18-Nov-20 16:52	1
PFHpA		375-85-9	1.72	0.732	1.46	1.95	J	B0K0143	17-Nov-20	0.256 L	18-Nov-20 16:52	Ĭ.
ADONA		919005-14-4	ND	0.732	1.46	1.95		B0K0143	17-Nov-20	0.256 L	18-Nov-20 16:52	1
PFHxS		355-46-4	6.20	0.732	1.46	1.95		B0K0143	17-Nov-20	0.256 L	18-Nov-20 16:52	4
PFOA		335-67-1	ND	0.732	1.46	1.95		B0K0143	17-Nov-20	0.256 L	18-Nov-20 16:52	1
PFNA		375-95-1	ND	0.732	1.46	1.95		B0K0143	17-Nov-20	0.256 L	18-Nov-20 16:52	1
PFOS		1763-23-1	ND	0.732	1.46	1.95		B0K0143	17-Nov-20	0.256 L	18-Nov-20 16:52	1
9Cl-PF3ONS		756426-58-1	ND	0.732	1.46	1.95		B0K0143	17-Nov-20	0.256 L	18-Nov-20 16:52	1
PFDA		335-76-2	ND	0.732	1.46	1.95		B0K0143	17-Nov-20	0.256 L	18-Nov-20 16:52	1
MeFOSAA		2355-31-9	ND	0.732	1.46	1.95		B0K0143	17-Nov-20	0.256 L	18-Nov-20 16:52	1
EtFOSAA		2991-50-6	ND	0.732	1.46	1.95		B0K0143	17-Nov-20	0.256 L	18-Nov-20 16:52	1
PFUnA		2058-94-8	ND	0.732	1.46	1.95		B0K0143	17-Nov-20	0.256 L	18-Nov-20 16:52	1
PFDoA		307-55-1	ND	0.732	1.46	1.95		B0K0143	17-Nov-20	0.256 L	18-Nov-20 16:52	1
PFTrDA		72629-94-8	ND	0.732	1.46	1.95		B0K0143	17-Nov-20	0.256 L	18-Nov-20 16:52	1
11CI-PF3OUdS		763051-92-9	ND	0.732	1.46	1.95		B0K0143	17-Nov-20	0.256 L	18-Nov-20 16:52	
PFTeDA		376-06-7	ND	0.732	1.46	1.95		B0K0143	17-Nov-20	0.256 L	18-Nov-20 16:52	
Labeled Standards	S	Туре	% Recovery		Limits		Qualifiers	Batch	Extracted	Samp Size	Analyzed	Dilution
13C2-PFHxA		SURR	116		70 - 130			B0K0143	17-Nov-20	0.256 L	18-Nov-20 16:52	
13C2-PFDA		SURR	103		70 - 130			B0K0143	17-Nov-20	0.256 L	18-Nov-20 16:52	
d5-EtFOSAA		SURR	84.4		70 - 130			B0K0143	17-Nov-20	0.256 L	18-Nov-20 16:52	
13C3-HFPO-DA		SURR	125		70 - 130			B0K0143	17-Nov-20	0.256 L	18-Nov-20 16:52	11

DL - Detection Limit LOD - Limit of Detection LOQ - Limit of quantitation

Results reported to the DL.

When reported, PFHxS, PFOA, PFOS, McFOSAA and EtFOSAA include both linear and branched isomers. Only the linear isomer is reported for all other analytes.

NU 12/18/20

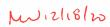
Work Order 2002512 Page 12 of 315



Sample ID: V	VI-AF-1FB33-1120)									EPA Metho	d 537.1
Client Data Name: Project: Location:	CH2M Hill 9000NVT8 Drinking Water		Matrix: Date Coll		rinking Water 0-Nov-20 10:10	Lab S	Sample: Received:	2002512-0 16-Nov-20		Column:	BEH C18	
Analyte	Difficulty water	CAS Number	Conc. (ng/L)	DL	LOD	LOQ	Qualifiers	Batch	Extracted	Samp Size	Analyzed	Dilution
PFBS		375-73-5	ND	0.724	1.45	1.93		B0K0143	17-Nov-20	0.259 L	18-Nov-20 17:03	1
PFHxA		307-24-4	ND	0.724	1.45	1.93		B0K0143	17-Nov-20	0.259 L	18-Nov-20 17:03	1
HFPO-DA		13252-13-6	ND	0.724	1.45	1.93		B0K0143	17-Nov-20	0.259 L	18-Nov-20 17:03	1
PFHpA		375-85-9	ND	0.724	1.45	1.93		B0K0143	17-Nov-20	0.259 L	18-Nov-20 17:03	1
ADONA		919005-14-4	ND	0.724	1.45	1.93		B0K0143	17-Nov-20	0.259 L	18-Nov-20 17:03	1
PFHxS		355-46-4	ND	0.724	1.45	1.93		B0K0143	17-Nov-20	0.259 L	18-Nov-20 17:03	1
PFOA		335-67-1	ND	0.724	1.45	1.93		B0K0143	17-Nov-20	0.259 L	18-Nov-20 17:03	1
PFNA		375-95-1	ND	0.724	1,45	1.93		B0K0143	17-Nov-20	0.259 L	18-Nov-20 17:03	1
PFOS		1763-23-1	ND	0.724	1.45	1.93		B0K0143	17-Nov-20	0.259 L	18-Nov-20 17:03	1
9CI-PF3ONS		756426-58-1	ND	0.724	1.45	1.93		B0K0143	17-Nov-20	0.259 L	18-Nov-20 17:03	1
PFDA		335-76-2	ND	0.724	1.45	1.93		B0K0143	17-Nov-20	0.259 L	18-Nov-20 17:03	1
MeFOSAA		2355-31-9	ND	0.724	1.45	1.93		B0K0143	17-Nov-20	0.259 L	18-Nov-20 17:03	1
EtFOSAA		2991-50-6	ND	0.724	1.45	1.93		B0K0143	17-Nov-20	0.259 L	18-Nov-20 17:03	1
PFUnA		2058-94-8	ND	0.724	1.45	1.93		B0K0143	17-Nov-20	0.259 L	18-Nov-20 17:03	1
PFDoA		307-55-1	ND	0.724	1.45	1.93		B0K0143	17-Nov-20	0.259 L	18-Nov-20 17:03	1
PFTrDA		72629-94-8	ND	0.724	1.45	1.93		B0K0143	17-Nov-20	0.259 L	18-Nov-20 17:03	1
11CI-PF3OUdS		763051-92-9	ND	0.724	1.45	1.93		B0K0143	17-Nov-20	0.259 L	18-Nov-20 17:03	1
PFTeDA		376-06-7	ND	0.724	1.45	1.93		B0K0143	17-Nov-20	0.259 L	18-Nov-20 17:03	1
Labeled Standa	rds	Туре	% Recovery		Limits		Qualifiers	Batch	Extracted	Samp Size	Analyzed	Dilution
13C2-PFHxA		SURR	115		70 - 130			B0K0143	17-Nov-20	0.259 L	18-Nov-20 17:03	1
13C2-PFDA		SURR	109		70 - 130			B0K0143	17-Nov-20	0.259 L	18-Nov-20 17:03	1
d5-EtFOSAA		SURR	90.4		70 - 130			B0K0143	17-Nov-20	0.259 L	18-Nov-20 17:03	1
13C3-HFPO-DA		SURR	122		70 - 130			B0K0143	17-Nov-20	0.259 L	18-Nov-20 17:03	1

LOD - Limit of Detection LOQ - Limit of quantitation Results reported to the DL.

When reported, PFHxS, PFOA, PFOS, MeFOSAA and EtFOSAA include both linear and branched isomers. Only the linear isomer is reported for all other analytes.



Work Order 2002512 Page 13 of 315



Sample ID:	WI-A06-RW19-112	20									EPA Metho	d 537.1
Client Data Name: Project: Location:	CH2M Hill 9000NVT8 Drinking Water		Matrix: Date Col		nking Water Nov-20 11:10	Lab S	Sample: Received:	2002512-0 16-Nov-20		Column	BEH C18	
Analyte	Dilliking water	CAS Number	Conc. (ng/L)	DL	LOD	LOQ	Qualifiers	Batch	Extracted	Samp Size	Analyzed	Dilution
PFBS	e rhanzen	375-73-5	55.3	0.746	1.49	1.99		B0K0143	17-Nov-20	0.251 L	18-Nov-20 17:18	1
PFHxA		307-24-4	69.7	0.746	1.49	1.99		B0K0143	17-Nov-20	0.251 L	18-Nov-20 17:18	1
HFPO-DA		13252-13-6	ND	0.746	1.49	1.99		B0K0143	17-Nov-20	0.251 L	18-Nov-20 17:18	1
PFHpA		375-85-9	32.1	0.746	1.49	1.99		B0K0143	17-Nov-20	0.251 L	18-Nov-20 17:18	1
ADONA		919005-14-4	ND	0.746	1.49	1.99		B0K0143	17-Nov-20	0.251 L	18-Nov-20 17:18	1
PFHxS		355-46-4	211	0.746	1.49	1.99		B0K0143	17-Nov-20	0.251 L	18-Nov-20 17:18	1
PFOA		335-67-1	46.5	0.746	1.49	1.99		B0K0143	17-Nov-20	0.251 L	18-Nov-20 17:18	1
PFNA		375-95-1	2.76	0.746	1.49	1.99		B0K0143	17-Nov-20	0.251 L	18-Nov-20 17:18	1
PFOS		1763-23-1	89.3	0.746	1.49	1.99		B0K0143	17-Nov-20	0.251 L	18-Nov-20 17:18	1
9CI-PF3ONS		756426-58-1	ND	0.746	1.49	1.99		B0K0143	17-Nov-20	0.251 L	18-Nov-20 17:18	1
PFDA		335-76-2	ND	0.746	1.49	1.99		B0K0143	17-Nov-20	0.251 L	18-Nov-20 17:18	1
MeFOSAA		2355-31-9	ND	0.746	1.49	1.99		B0K0143	17-Nov-20	0.251 L	18-Nov-20 17:18	1
EtFOSAA		2991-50-6	ND	0.746	1.49	1.99		B0K0143	17-Nov-20	0.251 L	18-Nov-20 17:18	1
PFUnA		2058-94-8	ND	0.746	1.49	1.99		B0K0143	17-Nov-20	0.251 L	18-Nov-20 17:18	1
PFDoA		307-55-1	ND	0.746	1.49	1.99		B0K0143	17-Nov-20	0.251 L	18-Nov-20 17:18	1
PFTrDA		72629-94-8	ND	0.746	1.49	1.99		B0K0143	17-Nov-20	0.251 L	18-Nov-20 17:18	1
11CI-PF3OUdS		763051-92-9	ND	0.746	1.49	1.99		B0K0143	17-Nov-20	0.251 L	18-Nov-20 17:18	1
PFTeDA		376-06-7	ND	0.746	1.49	1.99		B0K0143	17-Nov-20	0.251 L	18-Nov-20 17:18	
Labeled Stand	ards	Туре	% Recovery		Limits		Qualifiers	Batch	Extracted	Samp Size	Analyzed	Dilution
13C2-PFHxA		SURR	114		70 - 130			B0K0143	17-Nov-20	0.251 L	18-Nov-20 17:18	
13C2-PFDA		SURR	106		70 - 130			B0K0143	17-Nov-20	0.251 L	18-Nov-20 17:18	1
d5-EtFOSAA		SURR	90.0		70 - 130			B0K0143	17-Nov-20	0.251 L	18-Nov-20 17:18	1
13C3-HFPO-D	A	SURR	116		70 - 130			B0K0143	17-Nov-20	0.251 L	18-Nov-20 17:18	11

LOD - Limit of Detection LOQ - Limit of quantitation Results reported to the DL.

When reported, PFHxS, PFOA, PFOS, MeFOSAA and EtFOSAA include both linear and branched isomers. Only the linear isomer is reported for all other analytes.

m. 18/2

Work Order 2002512 Page 14 of 315



Sample ID: V	VI-A06-FB19-1120										EPA Metho	d 537.1
Client Data Name: Project: Location:	CH2M Hill 9000NVT8 Drinking Water		Matrix: Date Coll		king Water Nov-20 11:10	Lab S	oratory Data Sample: Received:	2002512-0 16-Nov-20		Column	BEH C18	
Analyte		CAS Number	Conc. (ng/L)	DL	LOD	LOQ	Qualifiers	Batch	Extracted	Samp Size	Analyzed	Dilution
PFBS		375-73-5	ND	0.748	1.49	2.00		B0K0143	17-Nov-20	0.251 L	18-Nov-20 17:29	1
PFHxA		307-24-4	ND	0.748	1.49	2.00		B0K0143	17-Nov-20	0.251 L	18-Nov-20 17:29	1
HFPO-DA		13252-13-6	ND	0.748	1.49	2.00		B0K0143	17-Nov-20	0.251 L	18-Nov-20 17:29	1
PFHpA		375-85-9	ND	0.748	1.49	2.00		B0K0143	17-Nov-20	0.251 L	18-Nov-20 17:29	1
ADONA		919005-14-4	ND	0.748	1.49	2.00		B0K0143	17-Nov-20	0.251 L	18-Nov-20 17:29	1
PFHxS		355-46-4	ND	0.748	1.49	2.00		B0K0143	17-Nov-20	0.251 L	18-Nov-20 17:29	1
PFOA		335-67-1	ND	0.748	1.49	2.00		B0K0143	17-Nov-20	0.251 L	18-Nov-20 17:29	1
PFNA		375-95-1	ND	0.748	1.49	2.00		B0K0143	17-Nov-20	0.251 L	18-Nov-20 17:29	1
PFOS		1763-23-1	ND	0.748	1.49	2.00		B0K0143	17-Nov-20	0.251 L	18-Nov-20 17:29	1
9CI-PF3ONS		756426-58-1	ND	0.748	1.49	2.00		B0K0143	17-Nov-20	0.251 L	18-Nov-20 17:29	1
PFDA		335-76-2	ND	0.748	1.49	2.00		B0K0143	17-Nov-20	0.251 L	18-Nov-20 17:29	1
MeFOSAA		2355-31-9	ND	0.748	1.49	2.00		B0K0143	17-Nov-20	0.251 L	18-Nov-20 17:29	1
EtFOSAA		2991-50-6	ND	0.748	1.49	2.00		B0K0143	17-Nov-20	0.251 L	18-Nov-20 17:29	1
PFUnA		2058-94-8	ND	0.748	1.49	2.00		B0K0143	17-Nov-20	0.251 L	18-Nov-20 17:29	1
PFDoA		307-55-1	ND	0.748	1.49	2.00		B0K0143	17-Nov-20	0.251 L	18-Nov-20 17:29	1
PFTrDA		72629-94-8	ND	0.748	1.49	2.00		B0K0143	17-Nov-20	0.251 L	18-Nov-20 17:29	1
11Cl-PF3OUdS		763051-92-9	ND	0.748	1.49	2.00		B0K0143	17-Nov-20	0.251 L	18-Nov-20 17:29	1
PFTeDA		376-06-7	ND	0.748	1.49	2.00		B0K0143	17-Nov-20	0.251 L	18-Nov-20 17:29	1
Labeled Standar	rds	Туре	% Recovery		Limits		Qualifiers	Batch	Extracted	Samp Size	Analyzed	Dilution
13C2-PFHxA	1 1 1 1 1 1 1	SURR	109		70 - 130			B0K0143	17-Nov-20	0.251 L	18-Nov-20 17:29	1
13C2-PFDA		SURR	101		70 - 130			B0K0143	17-Nov-20	0.251 L	18-Nov-20 17:29	
d5-EtFOSAA		SURR	86.3		70 - 130			B0K0143	17-Nov-20	0.251 L	18-Nov-20 17:29	
13C3-HFPO-DA		SURR	112		70 - 130			B0K0143	17-Nov-20	0.251 L	18-Nov-20 17:29	11

LOD - Limit of Detection LOQ - Limit of quantitation Results reported to the DL.

When reported, PFHxS, PFOA, PFOS, MeFOSAA and EtFOSAA include both linear and branched isomers. Only the linear isomer is reported for all other analytes.

Work Order 2002512



Sample ID: WI-	-AF-3RW41-112	20									EPA Metho	d 537.1
Client Data						Labo	oratory Data					
Name:	CH2M Hill		Matrix:	Dr	inking Water	Lab	Sample:	2002512-0)9	Column:	BEH C18	
Project:	9000NVT8		Date Coll	ected: 10	-Nov-20 13:05	Date	Received:	16-Nov-20	0 10:02			
-	Drinking Water											
Analyte		CAS Number	Conc. (ng/L)	DL	LOD	LOQ	Qualifiers	Batch	Extracted	Samp Size	Analyzed	Dilution
PFBS		375-73-5	50.5	0.755	1.51	2.01		B0K0143	17-Nov-20	0.248 L	18-Nov-20 17:40	1
PFHxA		307-24-4	16.0	0.755	1.51	2.01		B0K0143	17-Nov-20	0.248 L	18-Nov-20 17:40	1
HFPO-DA		13252-13-6	ND	0.755	1.51	2.01		B0K0143	17-Nov-20	0.248 L	18-Nov-20 17:40	1
PFHpA		375-85-9	2.86	0.755	1.51	2.01		B0K0143	17-Nov-20	0.248 L	18-Nov-20 17:40	1
ADONA		919005-14-4	ND	0.755	1.51	2.01		B0K0143	17-Nov-20	0.248 L	18-Nov-20 17:40	1
PFHxS		355-46-4	45.2	0.755	1.51	2.01		B0K0143	17-Nov-20	0.248 L	18-Nov-20 17:40	1
PFOA		335-67-1	4.39	0.755	1.51	2.01		B0K0143	17-Nov-20	0.248 L	18-Nov-20 17:40	1
PFNA		375-95-1	ND	0.755	1.51	2.01		B0K0143	17-Nov-20	0.248 L	18-Nov-20 17:40	1
PFOS		1763-23-1	14.1	0.755	1.51	2.01		B0K0143	17-Nov-20	0.248 L	18-Nov-20 17:40	1
9CI-PF3ONS		756426-58-1	ND	0.755	1.51	2.01		B0K0143	17-Nov-20	0.248 L	18-Nov-20 17:40	1
PFDA		335-76-2	ND	0.755	1.51	2.01		B0K0143	17-Nov-20	0.248 L	18-Nov-20 17:40	1
MeFOSAA		2355-31-9	ND	0.755	1.51	2.01		B0K0143	17-Nov-20	0.248 L	18-Nov-20 17:40	1
EtFOSAA		2991-50-6	ND	0.755	1.51	2.01		B0K0143	17-Nov-20	0.248 L	18-Nov-20 17:40	1
PFUnA		2058-94-8	ND	0.755	1.51	2.01		B0K0143	17-Nov-20	0.248 L	18-Nov-20 17:40	1
PFDoA		307-55-1	ND	0.755	1.51	2.01		B0K0143	17-Nov-20	0.248 L	18-Nov-20 17:40	1
PFTrDA		72629-94-8	ND	0.755	1.51	2.01		B0K0143	17-Nov-20	0.248 L	18-Nov-20 17:40	1
11CI-PF3OUdS		763051-92-9	ND	0.755	1.51	2.01		B0K0143	17-Nov-20	0.248 L	18-Nov-20 17:40	1
PFTeDA		376-06-7	ND	0.755	1.51	2.01		B0K0143	17-Nov-20	0.248 L	18-Nov-20 17:40	1
Labeled Standards	i	Туре	% Recovery		Limits		Qualifiers	Batch	Extracted	Samp Size	Analyzed	Dilution
13C2-PFHxA	15/2	SURR	116		70 - 130			B0K0143	17-Nov-20	0.248 L	18-Nov-20 17:40	1
13C2-PFDA		SURR	100		70 - 130			B0K0143	17-Nov-20	0.248 L	18-Nov-20 17:40	1
d5-EtFOSAA		SURR	86.0		70 - 130			B0K0143	17-Nov-20	0.248 L	18-Nov-20 17:40	1
13C3-HFPO-DA		SURR	121		70 - 130			B0K0143	17-Nov-20	0.248 L	18-Nov-20 17:40	I

LOD - Limit of Detection LOQ - Limit of quantitation Results reported to the DL.

When reported, PFHxS, PFOA, PFOS, MeFOSAA and EtFOSAA include both linear and branched isomers. Only the linear isomer is reported for all other analytes.

Work Order 2002512 Page 16 of 315



Sample ID: W	I-AF-3RW41P-1	120									EPA Metho	od 537.1
Client Data						Labo	oratory Data					
Name:	CH2M Hill		Matrix:	Dr	rinking Water	Lab :	Sample:	2002512-1	10	Column:	BEH C18	
Project:	9000NVT8		Date Coll)-Nov-20 13:10	Date	Received:	16-Nov-20	0 10:02			
Location:	Drinking Water											
Analyte		CAS Number	Conc. (ng/L)	DL	LOD	LOQ	Qualifiers	Batch	Extracted	Samp Size	Analyzed	Dilution
PFBS	The state of	375-73-5	49.4	0.763	1.52	2.03		B0K0143	17-Nov-20	0.246 L	18-Nov-20 17:51	1
PFHxA		307-24-4	14.9	0.763	1.52	2.03		B0K0143	17-Nov-20	0.246 L	18-Nov-20 17:51	1
HFPO-DA		13252-13-6	ND	0.763	1.52	2.03		B0K0143	17-Nov-20	0.246 L	18-Nov-20 17:51	1
PFHpA		375-85-9	2.89	0.763	1.52	2.03		B0K0143	17-Nov-20	0.246 L	18-Nov-20 17:51	1
ADONA		919005-14-4	ND	0.763	1.52	2.03		B0K0143	17-Nov-20	0.246 L	18-Nov-20 17:51	1
PFHxS		355-46-4	43.3	0.763	1.52	2.03		B0K0143	17-Nov-20	0.246 L	18-Nov-20 17:51	1
PFOA		335-67-1	3.91	0.763	1.52	2.03		B0K0143	17-Nov-20	0.246 L	18-Nov-20 17:51	1
PFNA		375-95-1	ND	0.763	1.52	2.03		B0K0143	17-Nov-20	0.246 L	18-Nov-20 17:51	1
PFOS		1763-23-1	12.3	0.763	1.52	2.03		B0K0143	17-Nov-20	0.246 L	18-Nov-20 17:51	1
9Cl-PF3ONS		756426-58-1	ND	0.763	1.52	2.03		B0K0143	17-Nov-20	0.246 L	18-Nov-20 17:51	1
PFDA		335-76-2	ND	0.763	1.52	2.03		B0K0143	17-Nov-20	0.246 L	18-Nov-20 17:51	1
MeFOSAA		2355-31-9	ND	0.763	1.52	2.03		B0K0143	17-Nov-20	0.246 L	18-Nov-20 17:51	1
EtFOSAA		2991-50-6	ND	0.763	1.52	2.03		B0K0143	17-Nov-20	0.246 L	18-Nov-20 17:51	1
PFUnA		2058-94-8	ND	0.763	1.52	2.03		B0K0143	17-Nov-20	0.246 L	18-Nov-20 17:51	1
PFDoA		307-55-1	ND	0.763	1.52	2.03		B0K0143	17-Nov-20	0.246 L	18-Nov-20 17:51	1
PFTrDA		72629-94-8	ND	0.763	1.52	2.03		B0K0143	17-Nov-20	0.246 L	18-Nov-20 17:51	1
11CI-PF3OUdS		763051-92-9	ND	0.763	1.52	2.03		B0K0143	17-Nov-20	0.246 L	18-Nov-20 17:51	1
PFTeDA		376-06-7	ND	0.763	1.52	2.03		B0K0143	17-Nov-20	0.246 L	18-Nov-20 17:51	
Labeled Standard	ds	Туре	% Recovery		Limits		Qualifiers	Batch	Extracted	Samp Size	Analyzed	Dilution
13C2-PFHxA		SURR	114		70 - 130			B0K0143	17-Nov-20	0.246 L	18-Nov-20 17:51	
13C2-PFDA		SURR	103		70 - 130			B0K0143	17-Nov-20	0.246 L	18-Nov-20 17:51	
d5-EtFOSAA		SURR	86.3		70 - 130			B0K0143	17-Nov-20	0.246 L	18-Nov-20 17:51	
13C3-HFPO-DA		SURR	120		70 - 130			B0K0143	17-Nov-20	0.246 L	18-Nov-20 17:51	1

LOD - Limit of Detection LOQ - Limit of quantitation Results reported to the DL.

When reported, PFHxS, PFOA, PFOS, McFOSAA and EtFOSAA include both linear and branched isomers. Only the linear isomer is reported for all other analytes.

Work Order 2002512 Page 17 of 315



Sample ID: W	I-AF-3FB41-1120)									EPA Metho	d 537.1
Client Data Name: Project: Location:	CH2M Hill 9000NVT8 Drinking Water		Matrix: Date Colle		Orinking Water 10-Nov-20 13:05	Lab S	oratory Data Sample: Received:	2002512-1 16-Nov-20		Column:	BEH C18	
Analyte	Brinning Water	CAS Number	Conc. (ng/L)	DL	LOD	LOQ	Qualifiers	Batch	Extracted	Samp Size	Analyzed	Dilution
PFBS		375-73-5	ND	0.723	1.45	1.93		B0K0143	17-Nov-20	0.259 L	18-Nov-20 18:02	1
PFHxA		307-24-4	ND	0.723	1.45	1.93		B0K0143	17-Nov-20	0.259 L	18-Nov-20 18:02	1
HFPO-DA		13252-13-6	ND	0.723	1.45	1.93		B0K0143	17-Nov-20	0.259 L	18-Nov-20 18:02	1
PFHpA		375-85-9	ND	0.723	1.45	1.93		B0K0143	17-Nov-20	0.259 L	18-Nov-20 18:02	1
ADONA		919005-14-4	ND	0,723	1.45	1.93		B0K0143	17-Nov-20	0.259 L	18-Nov-20 18:02	- 1
PFHxS		355-46-4	ND	0.723	1.45	1.93		B0K0143	17-Nov-20	0.259 L	18-Nov-20 18:02	1
PFOA		335-67-1	ND	0.723	1.45	1.93		B0K0143	17-Nov-20	0.259 L	18-Nov-20 18:02	1
PFNA		375-95-1	ND	0.723	1.45	1.93		B0K0143	17-Nov-20	0.259 L	18-Nov-20 18:02	1
PFOS		1763-23-1	ND	0.723	1.45	1.93		B0K0143	17-Nov-20	0.259 L	18-Nov-20 18:02	1
9Cl-PF3ONS		756426-58-1	ND	0.723	1.45	1.93		B0K0143	17-Nov-20	0.259 L	18-Nov-20 18:02	1
PFDA		335-76-2	ND	0.723	1.45	1.93		B0K0143	17-Nov-20	0.259 L	18-Nov-20 18:02	1
MeFOSAA		2355-31-9	ND	0.723	1.45	1.93		B0K0143	17-Nov-20	0.259 L	18-Nov-20 18:02	1
EtFOSAA		2991-50-6	ND	0.723	1.45	1.93		B0K0143	17-Nov-20	0.259 L	18-Nov-20 18:02	1
PFUnA		2058-94-8	ND	0.723	1.45	1.93		B0K0143	17-Nov-20	0.259 L	18-Nov-20 18:02	1
PFDoA		307-55-1	ND	0.723	1.45	1.93		B0K0143	17-Nov-20	0.259 L	18-Nov-20 18:02	1
PFTrDA		72629-94-8	ND	0.723	1.45	1.93		B0K0143	17-Nov-20	0.259 L	18-Nov-20 18:02	1
11CI-PF3OUdS		763051-92-9	ND	0.723	1.45	1.93		B0K0143	17-Nov-20	0.259 L	18-Nov-20 18:02	1
PFTeDA		376-06-7	ND	0.723	1.45	1.93		B0K0143	17-Nov-20	0.259 L	18-Nov-20 18:02	
Labeled Standard	ls	Туре	% Recovery		Limits		Qualifiers	Batch	Extracted	Samp Size	Analyzed	Dilution
13C2-PFHxA		SURR	112		70 - 130			B0K0143	17-Nov-20	0.259 L	18-Nov-20 18:02	
13C2-PFDA		SURR	103		70 - 130			B0K0143	17-Nov-20	0.259 L	18-Nov-20 18:02	
d5-EtFOSAA		SURR	91.7		70 - 130			B0K0143	17-Nov-20	0.259 L	18-Nov-20 18:02	
13C3-HFPO-DA		SURR	118		70 - 130			B0K0143	17-Nov-20	0.259 L	18-Nov-20 18:02	I

LOD - Limit of Detection LOQ - Limit of quantitation Results reported to the DL.

When reported, PFHxS, PFOA, PFOS, MeFOSAA and EtFOSAA include both linear and branched isomers. Only the linear isomer is reported for all other analytes.

Work Order 2002512 Page 18 of 315



Sample ID: WI-	-AF-1RW68-112	20									EPA Method	d 537.1
Project:	CH2M Hill 9000NVT8 Drinking Water		Matrix: Date Coll		Drinking Water 10-Nov-20 14:10	Lab S	Sample: Received:	2002512-1 16-Nov-20		Column	BEH C18	
Analyte		CAS Number	Conc. (ng/L)	DL	LOD	LOQ	Qualifiers	Batch	Extracted	Samp Size	Analyzed	Dilution
PFBS		375-73-5	ND	0.75	1 1.50	2.00		B0K0143	17-Nov-20	0.250 L	18-Nov-20 18:13	1
PFHxA		307-24-4	ND	0.75	1.50	2.00		B0K0143	17-Nov-20	0.250 L	18-Nov-20 18:13	1
HFPO-DA		13252-13-6	ND	0.75	1.50	2.00		B0K0143	17-Nov-20	0.250 L	18-Nov-20 18:13	1
PFHpA		375-85-9	ND	0.75	1 1.50	2.00		B0K0143	17-Nov-20	0.250 L	18-Nov-20 18:13	1
ADONA		919005-14-4	ND	0.75	1 1.50	2.00		B0K0143	17-Nov-20	0.250 L	18-Nov-20 18:13	1
PFHxS		355-46-4	ND	0.75	1 1.50	2.00		B0K0143	17-Nov-20	0.250 L	18-Nov-20 18:13	1
PFOA		335-67-1	ND	0.75	1 1.50	2.00		B0K0143	17-Nov-20	0.250 L	18-Nov-20 18:13	1
PFNA		375-95-1	ND	0.75	1 1.50	2.00		B0K0143	17-Nov-20	0.250 L	18-Nov-20 18:13	1
PFOS		1763-23-1	ND	0.75	1 1.50	2.00		B0K0143	17-Nov-20	0.250 L	18-Nov-20 18:13	1
9CI-PF3ONS		756426-58-1	ND	0.75	1 1.50	2.00		B0K0143	17-Nov-20	0.250 L	18-Nov-20 18:13	1
PFDA		335-76-2	ND	0.75	1 1.50	2.00		B0K0143	17-Nov-20	0.250 L	18-Nov-20 18:13	1
MeFOSAA		2355-31-9	ND	0.75	1 1.50	2.00		B0K0143	17-Nov-20	0.250 L	18-Nov-20 18:13	1
EtFOSAA		2991-50-6	ND	0.75	1 1.50	2.00		B0K0143	17-Nov-20	0.250 L	18-Nov-20 18:13	1
PFUnA		2058-94-8	ND	0.75	1 1.50	2.00		B0K0143	17-Nov-20	0.250 L	18-Nov-20 18:13	1
PFDoA		307-55-1	ND	0.75	1 1.50	2.00		B0K0143	17-Nov-20	0.250 L	18-Nov-20 18:13	1
PFTrDA		72629-94-8	ND	0.75	1 1.50	2.00		B0K0143	17-Nov-20	0.250 L	18-Nov-20 18:13	1
11CI-PF3OUdS		763051-92-9	ND	0.75	1.50	2.00		B0K0143	17-Nov-20	0.250 L	18-Nov-20 18:13	1
PFTeDA		376-06-7	ND	0.75	1 1.50	2.00		B0K0143	17-Nov-20	0.250 L	18-Nov-20 18:13	1
Labeled Standards	S	Туре	% Recovery		Limits		Qualifiers	Batch	Extracted	Samp Size	Analyzed	Dilution
13C2-PFHxA		SURR	115		70 - 130			B0K0143	17-Nov-20	0.250 L	18-Nov-20 18:13	1
13C2-PFDA		SURR	99.2		70 = 130			B0K0143	17-Nov-20	0.250 L	18-Nov-20 18:13	
d5-EtFOSAA		SURR	83.1		70 - 130			B0K0143	17-Nov-20	0.250 L	18-Nov-20 18:13	1
13C3-HFPO-DA		SURR	122		70 - 130			B0K0143	17-Nov-20	0.250 L	18-Nov-20 18:13	11

LOD - Limit of Detection LOQ - Limit of quantitation Results reported to the DL.

When reported, PFHxS, PFOA, PFOS, MeFOSAA and EtFOSAA include both linear and branched isomers. Only the linear isomer is reported for all other analytes.

Work Order 2002512 Page 19 of 315



Sample ID: W	I-AF-1FB68-1120										EPA Metho	d 537.1
Client Data Name: Project: Location:	CH2M Hill 9000NVT8 Drinking Water		Matrix: Date Colle		ing Water ov-20 14:10	Lab	oratory Data Sample: Received:	2002512-1 16-Nov-20		Column:	BEH C18	
Analyte	Drinking water	CAS Number	Conc. (ng/L)	DL	LOD	LOQ	Qualifiers	Batch	Extracted	Samp Size	Analyzed	Dilution
PFBS		375-73-5	ND	0.741	1.48	1.98		B0K0143	17-Nov-20	0.253 L	18-Nov-20 18:24	- 1
PFHxA		307-24-4	ND	0.741	1.48	1.98		B0K0143	17-Nov-20	0.253 L	18-Nov-20 18:24	1
HFPO-DA		13252-13-6	ND	0.741	1.48	1.98		B0K0143	17-Nov-20	0.253 L	18-Nov-20 18:24	- 1
PFHpA		375-85-9	ND	0.741	1,48	1.98		B0K0143	17-Nov-20	0.253 L	18-Nov-20 18:24	1
ADONA		919005-14-4	ND	0.741	1.48	1.98		B0K0143	17-Nov-20	0.253 L	18-Nov-20 18:24	1
PFHxS		355-46-4	ND	0.741	1.48	1.98		B0K0143	17-Nov-20	0.253 L	18-Nov-20 18:24	1
PFOA		335-67-1	ND	0.741	1.48	1.98		B0K0143	17-Nov-20	0.253 L	18-Nov-20 18:24	1
PFNA		375-95-1	ND	0.741	1.48	1.98		B0K0143	17-Nov-20	0.253 L	18-Nov-20 18:24	- 4
PFOS		1763-23-1	ND	0.741	1.48	1.98		B0K0143	17-Nov-20	0.253 L	18-Nov-20 18:24	1
9CI-PF3ONS		756426-58-1	ND	0.741	1.48	1.98		B0K0143	17-Nov-20	0.253 L	18-Nov-20 18:24	1
PFDA		335-76-2	ND	0.741	1.48	1.98		B0K0143	17-Nov-20	0.253 L	18-Nov-20 18:24	1
MeFOSAA		2355-31-9	ND	0.741	1.48	1.98		B0K0143	17-Nov-20	0.253 L	18-Nov-20 18:24	
EtFOSAA		2991-50-6	ND	0.741	1.48	1.98		B0K0143	17-Nov-20	0.253 L	18-Nov-20 18:24	
PFUnA		2058-94-8	ND	0.741	1.48	1.98		B0K0143	17-Nov-20	0.253 L	18-Nov-20 18:24	
PFDoA		307-55-1	ND	0.741	1.48	1.98		B0K0143	17-Nov-20	0.253 L	18-Nov-20 18:24	1
PFTrDA		72629-94-8	ND	0.741	1.48	1.98		B0K0143	17-Nov-20	0.253 L	18-Nov-20 18:24	1
11CI-PF3OUdS		763051-92-9	ND	0.741	1.48	1.98		B0K0143	17-Nov-20	0.253 L	18-Nov-20 18:24	
PFTeDA		376-06-7	ND	0.741	1.48	1.98		B0K0143	17-Nov-20	0.253 L	18-Nov-20 18:24	
Labeled Standar	ds	Type	% Recovery		Limits		Qualifiers	Batch	Extracted	Samp Size		Dilution
13C2-PFHxA		SURR	112		70 - 130			B0K0143	17-Nov-20	0.253 L	18-Nov-20 18:24	
13C2-PFDA		SURR	101		70 - 130			B0K0143	17-Nov-20	0.253 L	18-Nov-20 18:24	
d5-EtFOSAA		SURR	91.3		70 - 130			B0K0143	17-Nov-20	0.253 L	18-Nov-20 18:24	
13C3-HFPO-DA		SURR	119		70 - 130			B0K0143	17-Nov-20		18-Nov-20 18:24	I

LOD - Limit of Detection LOQ - Limit of quantitation Results reported to the DL.

When reported, PFHxS, PFOA, PFOS, MeFOSAA and EtFOSAA include both linear and branched isomers. Only the linear isomer is reported for all other analytes.

Work Order 2002512 Page 20 of 315



Sample ID: V	VI-A06-RW24-112	0									EPA Metho	d 537.1
Client Data Name: Project: Location:	CH2M Hill 9000NVT8 Drinking Water		Matrix: Date Coll		inkir.g Water -Nov-20 15:00	Lab S	oratory Data Sample: Received:	2002512-1 16-Nov-20		Column:	BEH C18	
Analyte		CAS Number	Conc. (ng/L)	DL	LOD	LOQ	Qualifiers	Batch	Extracted	Samp Size	Analyzed	Dilution
PFBS		375-73-5	22.0	0.755	1.51	2.01		B0K0143	17-Nov-20	0.248 L	18-Nov-20 18:36	1
PFHxA		307-24-4	59.5	0.755	1.51	2.01		B0K0143	17-Nov-20	0.248 L	18-Nov-20 18:36	1
HFPO-DA		13252-13-6	ND	0.755	1.51	2.01		B0K0143	17-Nov-20	0.248 L	18-Nov-20 18:36	1
PFHpA		375-85-9	8.22	0.755	1.51	2.01		B0K0143	17-Nov-20	0.248 L	18-Nov-20 18:36	1
ADONA		919005-14-4	ND	0.755	1.51	2.01		B0K0143	17-Nov-20	0.248 L	18-Nov-20 18:36	1
PFHxS		355-46-4	367	0.755	1.51	2.01		B0K0143	17-Nov-20	0.248 L	18-Nov-20 18:36	1
PFOA		335-67-1	52.1	0.755	1.51	2.01		B0K0143	17-Nov-20	0.248 L	18-Nov-20 18:36	1
PFNA		375-95-1	ND	0.755	1.51	2.01		B0K0143	17-Nov-20	0.248 L	18-Nov-20 18:36	1
PFOS		1763-23-1	206	0.755	1.51	2.01		B0K0143	17-Nov-20	0.248 L	18-Nov-20 18:36	1
9CI-PF3ONS		756426-58-1	ND	0.755	1.51	2.01		B0K0143	17-Nov-20	0.248 L	18-Nov-20 18:36	1
PFDA		335-76-2	ND	0.755	1.51	2.01		B0K0143	17-Nov-20	0.248 L	18-Nov-20 18:36	1
MeFOSAA		2355-31-9	ND	0.755	1.51	2.01		B0K0143	17-Nov-20	0.248 L	18-Nov-20 18:36	1
EtFOSAA		2991-50-6	ND	0.755	1.51	2.01		B0K0143	17-Nov-20	0.248 L	18-Nov-20 18:36	1
PFUnA		2058-94-8	ND	0.755	1.51	2.01		B0K0143	17-Nov-20	0.248 L	18-Nov-20 18:36	1
PFDoA		307-55-1	ND	0.755	1.51	2.01		B0K0143	17-Nov-20	0.248 L	18-Nov-20 18:36	1
PFTrDA		72629-94-8	ND	0.755	1.51	2.01		B0K0143	17-Nov-20	0.248 L	18-Nov-20 18:36	- 1
11CI-PF3OUdS		763051-92-9	ND	0.755	1.51	2.01		B0K0143	17-Nov-20	0.248 L	18-Nov-20 18:36	1
PFTeDA		376-06-7	ND	0.755	1.51	2.01		B0K0143	17-Nov-20	0.248 L	18-Nov-20 18:36	- 1
Labeled Standa	rds	Туре	% Recovery		Limits		Qualifiers	Batch	Extracted	Samp Size	Analyzed	Dilution
13C2-PFHxA		SURR	110		70 - 130			B0K0143	17-Nov-20	0.248 L	18-Nov-20 18:36	1
13C2-PFDA		SURR	98.5		70 - 130			B0K0143	17-Nov-20	0.248 L	18-Nov-20 18:36	1
d5-EtFOSAA		SURR	79.8		70 - 130			B0K0143	17-Nov-20	0.248 L	18-Nov-20 18:36	1
13C3-HFPO-DA		SURR	118		70 - 130			B0K0143	17-Nov-20	0.248 L	18-Nov-20 18:36	1

LOD - Limit of Detection LOQ - Limit of quantitation Results reported to the DL.

When reported, PFHxS, PFOA, PFOS, MeFOSAA and EtFOSAA include both linear and branched isomers. Only the linear isomer is reported for all other analytes.

Work Order 2002512 Page 21 of 315



Sample ID: WI-	-A06-FB24-1120										EPA Metho	d 537.1
Project:	CH2M Hill 9000NVT8 Drinking Water		Matrix: Date Coll		rinking Water 0-Nov-20 15:00	Lab S	oratory Data Sample: Received:	2002512-1 16-Nov-20		Column:	BEH C18	
Analyte		CAS Number	Conc. (ng/L)	DL	LOD	LOQ	Qualifiers	Batch	Extracted	Samp Size	Analyzed	Dilution
PFBS	The state of the	375-73-5	ND	0.743	1.49	1.98		B0K0143	17-Nov-20	0.252 L	18-Nov-20 18:47	1
PFHxA		307-24-4	ND	0.743	1.49	1.98		B0K0143	17-Nov-20	0.252 L	18-Nov-20 18:47	1
HFPO-DA		13252-13-6	ND	0.743	1.49	1.98		B0K0143	17-Nov-20	0.252 L	18-Nov-20 18:47	1
PFHpA		375-85-9	ND	0.743	1.49	1.98		B0K0143	17-Nov-20	0.252 L	18-Nov-20 18:47	1
ADONA		919005-14-4	ND	0.743	1.49	1.98		B0K0143	17-Nov-20	0.252 L	18-Nov-20 18:47	1
PFHxS		355-46-4	ND	0.743	1,49	1.98		B0K0143	17-Nov-20	0.252 L	18-Nov-20 18:47	1
PFOA		335-67-1	ND	0.743	1.49	1.98		B0K0143	17-Nov-20	0.252 L	18-Nov-20 18:47	1
PFNA		375-95-1	ND	0.743	1.49	1.98		B0K0143	17-Nov-20	0.252 L	18-Nov-20 18:47	1
PFOS		1763-23-1	ND	0.743	1.49	1.98		B0K0143	17-Nov-20	0.252 L	18-Nov-20 18:47	1
9Cl-PF3ONS		756426-58-1	ND	0.743	1.49	1.98		B0K0143	17-Nov-20	0.252 L	18-Nov-20 18:47	1
PFDA		335-76-2	ND	0.743	1.49	1.98		B0K0143	17-Nov-20	0.252 L	18-Nov-20 18:47	1
MeFOSAA		2355-31-9	ND	0.743	1.49	1.98		B0K0143	17-Nov-20	0.252 L	18-Nov-20 18:47	1
EtFOSAA		2991-50-6	ND	0.743	1.49	1.98		B0K0143	17-Nov-20	0.252 L	18-Nov-20 18:47	1
PFUnA		2058-94-8	ND	0.743	1.49	1.98		B0K0143	17-Nov-20	0.252 L	18-Nov-20 18:47	1
PFDoA		307-55-1	ND	0.743	1.49	1.98		B0K0143	17-Nov-20	0.252 L	18-Nov-20 18:47	1
PFTrDA		72629-94-8	ND	0.743	1.49	1.98		B0K0143	17-Nov-20	0.252 L	18-Nov-20 18:47	i
11Cl-PF3OUdS		763051-92-9	ND	0.743	1.49	1.98		B0K0143	17-Nov-20	0.252 L	18-Nov-20 18:47	1
PFTeDA		376-06-7	ND	0.743	1.49	1.98		B0K0143	17-Nov-20	0.252 L	18-Nov-20 18:47	1
Labeled Standards	s	Туре	% Recovery		Limits		Qualifiers	Batch	Extracted	Samp Size	Analyzed	Dilution
13C2-PFHxA		SURR	113		70 - 130			B0K0143	17-Nov-20	0.252 L	18-Nov-20 18:47	
13C2-PFDA		SURR	104		70 - 130			B0K0143	17-Nov-20	0.252 L	18-Nov-20 18:47	
d5-EtFOSAA		SURR	89.7		70 - 130			B0K0143	17-Nov-20	0.252 L	18-Nov-20 18:47	1
13C3-HFPO-DA		SURR	122		70 - 130			B0K0143	17-Nov-20	0.252 L	18-Nov-20 18:47	1

LOD - Limit of Detection LOQ - Limit of quantitation Results reported to the DL.

When reported, PFHxS, PFOA, PFOS, MeFOSAA and EtFOSAA include both linear and branched isomers. Only the linear isomer is reported for all other analytes.

Work Order 2002512 Page 22 of 315



DATA VALIDATION SUMMARY REPORT NAS WHIDBEY ISLAND, WASHINGTON

Client: CH2M HILL, Inc., Corvallis, Oregon

SDG: 2002513

Laboratory: Vista Analytical Laboratory, El Dorado Hills, California

Site: NAS Whidbey Island, Residential Wells, CTO-4384, Washington

Date: December 18, 2020

		PFAS	
EDS ID	Client Sample ID	Laboratory Sample ID	Matrix
1	WI-CV-1RW27-1120	2002513-01	Water
1MS	WI-CV-1RW27-1120MS	2002513-01MS	Water
1MSD	WI-CV-1RW27-1120MSD	2002513-01MSD	Water
2	WI-CV-1FB27-1120	2002513-02	Water
3	WI-CV-1RW25-1120	2002513-03	Water
4	WI-CV-1FB25-1120	2002513-04	Water
5	WI-CV-1RW26-1120	2002513-05	Water
6	WI-CV-1RW26P-1120	2002513-06	Water
7	WI-CV-1FB26-1120	2002513-07	Water
8	WI-CV-1RW23-1120	2002513-08	Water
9	WI-CV-1FB23-1120	2002513-09	Water
10	WI-CV-3RW11-1120	2002513-10	Water
11	WI-CV-3RW11P-1120	2002513-11	Water
12	WI-CV-3FB11-1120	2002513-12	Water

A full data validation was performed on the analytical data for seven water samples and five aqueous field blank samples collected on November 11, 2020 by CH2M Hill at the NAS Whidbey Island site in Washington. The samples were analyzed under the EPA Method "Determination of Selected Perfluorinated Alkyl Acids in Drinking Water by Solid Phase Extraction and Liquid Chromatography/Tandem Mass Spectrometry (LC/MS/MS)".

Specific method references are as follows:

Analysis Method References
PFAS USEPA Method 537.1

The data have been validated according to the protocols and quality control (QC) requirements of the analytical method, DoD Final General Data Validation Guidelines, November 2019, and the USEPA Data Review and Validation Guidelines as follows:

- The USEPA "Data Review and Validation Guidelines for Perfluoroalkyl Substances (PFASs) Analyzed Using EPA Method 537," November 2018;
- and the reviewer's professional judgment.

The following data quality indicators were reviewed for this report:

Organics

- Date Completeness, Case Narrative & Custody Documentation
- Holding times
- Liquid Chromatography/Mass Spectrometry (LC/MS) Tuning
- Initial and continuing calibration summaries
- Method blank and field QC blank contamination
- Surrogate Spike recoveries
- Matrix Spike/Matrix Spike Duplicate (MS/MSD) recoveries
- Laboratory Control Sample/Laboratory Control Sample Duplicate (LCS/LCSD) recoveries
- Internal standard area and retention time summary forms
- Target Compound Identification
- Compound Quantitation
- Field Duplicate sample precision

A full (Stage 2B/4) data validation was performed with this review including a recalculation of 100% of the detected results in the samples.

Data Usability Assessment

There were no serious deficiencies of data.

The data are acceptable for the intended purposes. There were no qualifications.

Perfluorinated Alkyl Substances (PFAS)

Data Completeness, Case Narrative & Custody Documentation

• The case narrative and chain-of-custody documentation were included in the data package as required. All criteria were met.

Holding Times

• All samples were extracted within 14 days for water samples and analyzed within 28 days.

LC/MS Tuning

All criteria were met.

Initial Calibration

• All relative standard deviation (%RSD) and/or correlation coefficients criteria were met.

Continuing Calibration

All percent difference (%D) and RRF criteria were met.

Method Blank

• The method blanks were free of contamination.

Field QC Blank

• Field QC sample results are summarized in the table below.

Blank ID	Compound	Conc. ng/L	Qualifier	Affected Samples
WI-CV-1FB27-1120	None - ND	-	9.	
WI-CV-1FB25-1120	None - ND		- es	#
WI-CV-1FB26-1120	None - ND		140	2
WI-CV-1FB23-1120	None - ND	=======================================	227	ų.
WI-CV-3FB11-1120	None - ND	- E	<u> </u>	(<u>u</u>

Surrogate Spike Recoveries

• All samples exhibited acceptable surrogate %R values.

Matrix Spike/Matrix Spike Duplicate (MS/MSD) Recoveries

• The MS/MSD samples exhibited acceptable percent recoveries (%R) and RPD values.

Laboratory Control Samples (LCS)

• The LCS samples exhibited acceptable percent recoveries (%R).

Internal Standard (IS) Area Performance

• All internal standards met response and retention time (RT) criteria.

Target Compound Identification

• All mass spectra and quantitation criteria were met.

Compound Quantitation

All criteria were met.

Field Duplicate Sample Precision

Field duplicate samples are summarized below. The precision was acceptable.

Compound	WI-CV-1RW26-1120 ng/L	WI-CV-1RW26P-1120 ng/L	RPD	Qualifier
None	ND	ND	= =	

Compound	WI-CV-3RW11-1120 ng/L	WI-CV-3RW11P-1120 ng/L	RPD	Qualifier
PFBS	32.9	30.7	7%	None
PFHxA	91.9	90.1	2%	
PFHpA	14.6	14.4	1%	
PFHxS	80.4	76.8	5%	
PFOA	396	384	3%	
PFOS	1.92	1.50	25%	

Please contact the undersigned at (757) 564-0090 if you have any questions or need further information.

Signed:

Nancy Weaver Dated: 12/21/20

Senior Chemist

Qualifier	Definition
U	The analyte was not detected and was reported as less than the LOD or as defined by the customer. The LOD has been adjusted for any dilution or concentration of the sample.
J	The reported result was an estimated value with an unknown bias.
J+	The result was an estimated quantity, but the result may be biased high.
J-	The result was an estimated quantity, but the result may be biased low.
N	The analysis indicates the presence of an analyte for which there was presumptive evidence to make a "tentative identification."
NJ	The analyte has been "tentatively identified" or "presumptively" as present and the associated numerical value was the estimated concentration in the sample.
UJ	The analyte was not detected and was reported as less than the LOD or as defined by the customer. However, the associated numerical value is approximate.
X	The sample results (including non-detects) were affected by serious deficiencies in the ability to analyze the sample and to meet published method and project quality control criteria. The presence or absence of the analyte cannot be substantiated by the data provided. Acceptance or rejection of the data should be decided by the project team (which should include a project chemist), but exclusion of the data is recommended.



Sample ID: WI	-CV-1RW27-112	20									EPA Metho	d 537.1
Project:	CH2M Hill 9000NVT8 Drinking Water		Matrix: Date Coll		king Water Nov-20 09:10	Lab S	Pratory Data Sample: Received:	2002513-0 16-Nov-20		Column	BEH C18	
Analyte		CAS Number	Conc. (ng/L)	DL	LOD	LOQ	Qualifiers	Batch	Extracted	Samp Size	Analyzed	Dilution
PFBS	17 71001	375-73-5	ND	0.780	1.56	2.08		B0K0144	18-Nov-20	0.240 L	19-Nov-20 18:25	1
PFHxA		307-24-4	ND	0.780	1.56	2.08		B0K0144	18-Nov-20	0.240 L	19-Nov-20 18:25	1
HFPO-DA		13252-13-6	ND	0.780	1.56	2.08		B0K0144	18-Nov-20	0.240 L	19-Nov-20 18:25	1
PFHpA		375-85-9	ND	0.780	1.56	2.08		B0K0144	18-Nov-20	0.240 L	19-Nov-20 18:25	1
ADONA		919005-14-4	ND	0.780	1.56	2.08		B0K0144	18-Nov-20	0.240 L	19-Nov-20 18:25	1
PFHxS		355-46-4	ND	0.780	1.56	2.08		B0K0144	18-Nov-20	0.240 L	19-Nov-20 18:25	1
PFOA		335-67-1	ND	0.780	1.56	2.08		B0K0144	18-Nov-20	0.240 L	19-Nov-20 18:25	1
PFNA		375-95-1	ND	0.780	1.56	2.08		B0K0144	18-Nov-20	0.240 L	19-Nov-20 18:25	1
PFOS		1763-23-1	ND	0.780	1.56	2.08		B0K0144	18-Nov-20	0.240 L	19-Nov-20 18:25	1
9CI-PF3ONS		756426-58-1	ND	0.780	1.56	2.08		B0K0144	18-Nov-20	0.240 L	19-Nov-20 18:25	1
PFDA		335-76-2	ND	0.780	1.56	2.08		B0K0144	18-Nov-20	0.240 L	19-Nov-20 18:25	1
MeFOSAA		2355-31-9	ND	0.780	1.56	2.08		B0K0144	18-Nov-20	0.240 L	19-Nov-20 18:25	1
EtFOSAA		2991-50-6	ND	0.780	1.56	2.08		B0K0144	18-Nov-20	0.240 L	19-Nov-20 18:25	1
PFUnA		2058-94-8	ND	0.780	1.56	2.08		B0K0144	18-Nov-20	0.240 L	19-Nov-20 18:25	1
PFDoA		307-55-1	ND	0.780	1.56	2.08		B0K0144	18-Nov-20	0.240 L	19-Nov-20 18:25	1
PFTrDA		72629-94-8	ND	0.780	1.56	2.08		B0K0144	18-Nov-20	0.240 L	19-Nov-20 18:25	1
11Cl-PF3OUdS		763051-92-9	ND	0.780	1.56	2.08		B0K0144	18-Nov-20	0.240 L	19-Nov-20 18:25	1
PFTeDA		376-06-7	ND	0.780	1.56	2.08		B0K0144	18-Nov-20	0.240 L	19-Nov-20 18:25	1
Labeled Standard	s	Type	% Recovery		Limits		Qualifiers	Batch	Extracted	Samp Size	Analyzed	Dilution
13C2-PFHxA		SURR	111		70 - 130			B0K0144	18-Nov-20	0.240 L	19-Nov-20 18:25	1
13C2-PFDA		SURR	98.0		70 - 130			B0K0144	18-Nov-20	0.240 L	19-Nov-20 18:25	1
d5-EtFOSAA		SURR	91.3		70 - 130			B0K0144	18-Nov-20	0.240 L	19-Nov-20 18:25	1
13C3-HFPO-DA		SURR	117		70 - 130			B0K0144	18-Nov-20	0.240 L	19-Nov-20 18:25	1

LOD - Limit of Detection LOQ - Limit of quantitation Results reported to the DL.

When reported, PFHxS, PFOA, PFOS, MeFOSAA and EtFOSAA include both linear and branched isomers. Only the linear isomer is reported for all other analytes.

Work Order 2002513 Page 8 of 274



Sample ID: W	'I-CV-1FB27-112	0									EPA Metho	d 537.1
Client Data Name: Project:	CH2M Hill 9000NVT8		Matrix: Date Coll		king Water Nov-20 09:10	Lab S	oratory Data Sample: Received:	2002513-0 16-Nov-20	_	Column:	BEH C18	
Location:	Drinking Water											
Analyte		CAS Number	Conc. (ng/L)	DL	LOD	LOQ	Qualifiers	Batch	Extracted	Samp Size	Analyzed	Dilution
PFBS		375-73-5	ND	0.744	1.49	1.98		B0K0144	18-Nov-20	0.252 L	19-Nov-20 18:36	-1
PFHxA		307-24-4	ND	0.744	1.49	1.98		B0K0144	18-Nov-20	0.252 L	19-Nov-20 18:36	1
HFPO-DA		13252-13-6	ND	0.744	1.49	1.98		B0K0144	18-Nov-20	0.252 L	19-Nov-20 18:36	1
PFHpA		375-85-9	ND	0.744	1.49	1.98		B0K0144	18-Nov-20	0.252 L	19-Nov-20 18:36	1
ADONA		919005-14-4	ND	0.744	1.49	1.98		B0K0144	18-Nov-20	0.252 L	19-Nov-20 18:36	1
PFHxS		355-46-4	ND	0.744	1.49	1.98		B0K0144	18-Nov-20	0.252 L	19-Nov-20 18:36	1
PFOA		335-67-1	ND	0.744	1.49	1.98		B0K0144	18-Nov-20	0.252 L	19-Nov-20 18:36	1
PFNA		375-95-1	ND	0.744	1.49	1.98		B0K0144	18-Nov-20	0.252 L	19-Nov-20 18:36	1
PFOS		1763-23-1	ND	0.744	1.49	1.98		B0K0144	18-Nov-20	0.252 L	19-Nov-20 18:36	1
9CI-PF3ONS		756426-58-1	ND	0.744	1.49	1.98		B0K0144	18-Nov-20	0.252 L	19-Nov-20 18:36	1
PFDA		335-76-2	ND	0.744	1.49	1.98		B0K0144	18-Nov-20	0.252 L	19-Nov-20 18:36	1
MeFOSAA		2355-31-9	ND	0.744	1.49	1.98		B0K0144	18-Nov-20	0.252 L	19-Nov-20 18:36	1
EtFOSAA		2991-50-6	ND	0.744	1.49	1.98		B0K0144	18-Nov-20	0.252 L	19-Nov-20 18:36	1
PFUnA		2058-94-8	ND	0.744	1.49	1.98		B0K0144	18-Nov-20	0.252 L	19-Nov-20 18:36	1
PFDoA		307-55-1	ND	0.744	1.49	1.98		B0K0144	18-Nov-20	0.252 L	19-Nov-20 18:36	1
PFTrDA		72629-94-8	ND	0.744	1.49	1.98		B0K0144	18-Nov-20	0.252 L	19-Nov-20 18:36	1
11CI-PF3OUdS		763051-92-9	ND	0.744	1.49	1.98		B0K0144	18-Nov-20	0.252 L	19-Nov-20 18:36	1
PFTeDA		376-06-7	ND	0.744	1.49	1.98		B0K0144	18-Nov-20	0.252 L	19-Nov-20 18:36	1
Labeled Standar	ds	Туре	% Recovery		Limits		Qualifiers	Batch	Extracted	Samp Size	Analyzed	Dilution
13C2-PFHxA	100	SURR	116		70 - 130			B0K0144	18-Nov-20	0.252 L	19-Nov-20 18:36	1
13C2-PFDA		SURR	104		70 - 130			B0K0144	18-Nov-20	0.252 L	19-Nov-20 18:36	
d5-EtFOSAA		SURR	93.0		70 - 130			B0K0144	18-Nov-20	0.252 L	19-Nov-20 18:36	1
13C3-HFPO-DA		SURR	120		70 - 130			B0K0144	18-Nov-20	0.252 L	19-Nov-20 18:36	11

DL - Detection Limit LOD - Limit of Detection LOQ - Limit of quantitation

Results reported to the DL.

When reported, PFHxS, PFOA, PFOS, MeFOSAA and EtFOSAA include both linear and branched isomers. Only the linear isomer is reported for all other analytes.

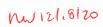
Work Order 2002513 Page 10 of 274



Sample ID: WI	-CV-1RW25-112	20									EPA Metho	d 537.1
Project:	CH2M Hill 9000NVT8 Drinking Water		Matrix: Date Coll		Orinking Water 1-Nov-20 09:30	Lab S	Sample: Received:	2002513-0 16-Nov-20		Column	BEH C18	
Analyte		CAS Number	Conc. (ng/L)	DL	LOD	LOQ	Qualifiers	Batch	Extracted	Samp Size	Analyzed	Dilution
PFBS	E PERMIT	375-73-5	ND	0.753	1.51	2.01		B0K0144	18-Nov-20	0.249 L	19-Nov-20 18:47	- 1
PFHxA		307-24-4	ND	0.753	1.51	2.01		B0K0144	18-Nov-20	0.249 L	19-Nov-20 18:47	12
HFPO-DA		13252-13-6	ND	0,753	1.51	2.01		B0K0144	18-Nov-20	0.249 L	19-Nov-20 18:47	1
PFHpA		375-85-9	ND	0.753	1.51	2.01		B0K0144	18-Nov-20	0.249 L	19-Nov-20 18:47	1
ADONA		919005-14-4	ND	0.753	1.51	2.01		B0K0144	18-Nov-20	0.249 L	19-Nov-20 18:47	1
PFHxS		355-46-4	ND	0.753	1.51	2.01		B0K0144	18-Nov-20	0.249 L	19-Nov-20 18:47	1
PFOA		335-67-1	ND	0.753	1.51	2.01		B0K0144	18-Nov-20	0.249 L	19-Nov-20 18:47	1
PFNA		375-95-1	ND	0.753	1.51	2.01		B0K0144	18-Nov-20	0.249 L	19-Nov-20 18:47	1
PFOS		1763-23-1	ND	0.753	1.51	2.01		B0K0144	18-Nov-20	0.249 L	19-Nov-20 18:47	1
9CI-PF3ONS		756426-58-1	ND	0.753	1.51	2.01		B0K0144	18-Nov-20	0.249 L	19-Nov-20 18:47	1
PFDA		335-76-2	ND	0.753	1.51	2.01		B0K0144	18-Nov-20	0.249 L	19-Nov-20 18:47	1
MeFOSAA		2355-31-9	ND	0.753	1.51	2.01		B0K0144	18-Nov-20	0.249 L	19-Nov-20 18:47	1
EtFOSAA		2991-50-6	ND	0.753	1.51	2.01		B0K0144	18-Nov-20	0.249 L	19-Nov-20 18:47	1
PFUnA		2058-94-8	ND	0.753	1.51	2.01		B0K0144	18-Nov-20	0.249 L	19-Nov-20 18:47	1
PFDoA		307-55-1	ND	0.753	1.51	2.01		B0K0144	18-Nov-20	0.249 L	19-Nov-20 18:47	1
PFTrDA		72629-94-8	ND	0.753	1.51	2.01		B0K0144	18-Nov-20	0.249 L	19-Nov-20 18:47	1
11CI-PF3OUdS		763051-92-9	ND	0.753	1.51	2.01		B0K0144	18-Nov-20	0.249 L	19-Nov-20 18:47	1
PFTeDA		376-06-7	ND	0.753	1.51	2.01		B0K0144	18-Nov-20	0.249 L	19-Nov-20 18:47	1
Labeled Standards	s	Туре	% Recovery		Limits		Qualifiers	Batch	Extracted	Samp Size	Analyzed	Dilution
13C2-PFHxA		SURR	111		70 - 130			B0K0144	18-Nov-20	0.249 L	19-Nov-20 18:47	1
13C2-PFDA		SURR	96.8		70 - 130			B0K0144	18-Nov-20	0.249 L	19-Nov-20 18:47	1
d5-EtFOSAA		SURR	84.9		70 - 130			B0K0144	18-Nov-20	0.249 L	19-Nov-20 18:47	1
13C3-HFPO-DA		SURR	118		70 - 130			B0K0144	18-Nov-20	0.249 L	19-Nov-20 18:47	1

LOD - Limit of Detection LOQ - Limit of quantitation Results reported to the DL.

When reported, PFHxS, PFOA, PFOS, MeFOSAA and EtFOSAA include both linear and branched isomers. Only the linear isomer is reported for all other analytes.



Work Order 2002513 Page 11 of 274



Sample ID: V	VI-CV-1FB25-1120)									EPA Metho	d 537.1
Client Data	01101 / 17111			5.			oratory Data	2002512.6				
Name:	CH2M Hill		Matrix:		iking Water		Sample:	2002513-0		Column:	BEH C18	
Project:	9000NVT8		Date Colle	ected: 11-1	Nov-20 09:30	Date	Received:	16-Nov-20	0 10:02			
Location:	Drinking Water											
Analyte		CAS Number	Conc. (ng/L)	DL	LOD	LOQ	Qualifiers	Batch	Extracted	Samp Size	Analyzed	Dilution
PFBS		375-73-5	ND	0.729	1.46	1.94		B0K0144	18-Nov-20	0.257 L	19-Nov-20 18:58	1
PFHxA		307-24-4	ND	0.729	1.46	1.94		B0K0144	18-Nov-20	0.257 L	19-Nov-20 18:58	1
HFPO-DA		13252-13-6	ND	0.729	1.46	1.94		B0K0144	18-Nov-20	0.257 L	19-Nov-20 18:58	1
PFHpA		375-85-9	ND	0.729	1.46	1.94		B0K0144	18-Nov-20	0.257 L	19-Nov-20 18:58	1
ADONA		919005-14-4	ND	0.729	1.46	1.94		B0K0144	18-Nov-20	0.257 L	19-Nov-20 18:58	1
PFHxS		355-46-4	ND	0.729	1.46	1.94		B0K0144	18-Nov-20	0.257 L	19-Nov-20 18:58	4
PFOA		335-67-1	ND	0.729	1.46	1.94		B0K0144	18-Nov-20	0.257 L	19-Nov-20 18:58	1
PFNA		375-95-1	ND	0.729	1.46	1.94		B0K0144	18-Nov-20	0.257 L	19-Nov-20 18:58	L
PFOS		1763-23-1	ND	0.729	1.46	1.94		B0K0144	18-Nov-20	0.257 L	19-Nov-20 18:58	1
9CI-PF3ONS		756426-58-1	ND	0.729	1.46	1.94		B0K0144	18-Nov-20	0.257 L	19-Nov-20 18:58	1
PFDA		335-76-2	ND	0.729	1.46	1.94		B0K0144	18-Nov-20	0.257 L	19-Nov-20 18:58	1
MeFOSAA		2355-31-9	ND	0.729	1.46	1.94		B0K0144	18-Nov-20	0.257 L	19-Nov-20 18:58	1
EtFOSAA		2991-50-6	ND	0.729	1.46	1.94		B0K0144	18-Nov-20	0.257 L	19-Nov-20 18:58	1
PFUnA		2058-94-8	ND	0.729	1.46	1.94		B0K0144	18-Nov-20	0.257 L	19-Nov-20 18:58	1
PFDoA		307-55-1	ND	0.729	1.46	1.94		B0K0144	18-Nov-20	0.257 L	19-Nov-20 18:58	1
PFTrDA		72629-94-8	ND	0.729	1.46	1.94		B0K0144	18-Nov-20	0.257 L	19-Nov-20 18:58	1
11CI-PF3OUdS		763051-92-9	ND	0.729	1.46	1.94		B0K0144	18-Nov-20	0.257 L	19-Nov-20 18:58	1
PFTeDA		376-06-7	ND	0.729	1.46	1.94		B0K0144	18-Nov-20	0.257 L	19-Nov-20 18:58	
Labeled Standar	rds	Туре	% Recovery		Limits		Qualifiers	Batch	Extracted	Samp Size	Analyzed	Dilution
13C2-PFHxA		SURR	112		70 - 130			B0K0144	18-Nov-20	0.257 L	19-Nov-20 18:58	1
13C2-PFDA		SURR	102		70 - 130			B0K0144	18-Nov-20	0.257 L	19-Nov-20 18:58	
d5-EtFOSAA		SURR	91.2		70 - 130			B0K0144	18-Nov-20	0.257 L	19-Nov-20 18:58	
13C3-HFPO-DA		SURR	118		70 - 130			B0K0144	18-Nov-20	0.257 L	19-Nov-20 18:58	1

LOD - Limit of Detection LOQ - Limit of quantitation Results reported to the DL.

When reported, PFHxS, PFOA, PFOS, MeFOSAA and EtFOSAA include both linear and branched isomers. Only the linear isomer is reported for all other analytes.

Work Order 2002513 Page 12 of 274



Sample ID: W	I-CV-1RW26-112	20									EPA Metho	d 537.1
Client Data						Labo	oratory Data					
Name:	CH2M Hill		Matrix:	Dri	nking Water	Lab	Sample:	2002513-0)5	Column	BEH C18	
Project:	9000NVT8		Date Colle	ected: 11-	Nov-20 09:50	Date	Received:	16-Nov-20	0 10:02			
Location:	Drinking Water											
Analyte		CAS Number	Conc. (ng/L)	DL	LOD	LOQ	Qualifiers	Batch	Extracted	Samp Size	Analyzed	Dilution
PFBS		375-73-5	ND	0.755	1.51	2.01		B0K0144	18-Nov-20	0.248 L	19-Nov-20 19:09	1
PFHxA		307-24-4	ND	0.755	1.51	2.01		B0K0144	18-Nov-20	0.248 L	19-Nov-20 19:09	1
HFPO-DA		13252-13-6	ND	0.755	1.51	2.01		B0K0144	18-Nov-20	0.248 L	19-Nov-20 19:09	1
PFHpA		375-85-9	ND	0.755	1.51	2.01		B0K0144	18-Nov-20	0.248 L	19-Nov-20 19:09	1
ADONA		919005-14-4	ND	0.755	1.51	2.01		B0K0144	18-Nov-20	0.248 L	19-Nov-20 19:09	1
PFHxS		355-46-4	ND	0.755	1.51	2.01		B0K0144	18-Nov-20	0.248 L	19-Nov-20 19:09	1
PFOA		335-67-1	ND	0.755	1.51	2.01		B0K0144	18-Nov-20	0.248 L	19-Nov-20 19:09	1
PFNA		375-95-1	ND	0.755	1.51	2.01		B0K0144	18-Nov-20	0.248 L	19-Nov-20 19:09	1
PFOS		1763-23-1	ND	0.755	1.51	2.01		B0K0144	18-Nov-20	0.248 L	19-Nov-20 19:09	1
9CI-PF3ONS		756426-58-1	ND	0.755	1.51	2.01		B0K0144	18-Nov-20	0.248 L	19-Nov-20 19:09	1
PFDA		335-76-2	ND	0.755	1.51	2.01		B0K0144	18-Nov-20	0.248 L	19-Nov-20 19:09	1
MeFOSAA		2355-31-9	ND	0.755	1.51	2.01		B0K0144	18-Nov-20	0.248 L	19-Nov-20 19:09	1
EtFOSAA		2991-50-6	ND	0.755	1.51	2.01		B0K0144	18-Nov-20	0.248 L	19-Nov-20 19:09	1
PFUnA		2058-94-8	ND	0.755	1.51	2.01		B0K0144	18-Nov-20	0.248 L	19-Nov-20 19:09	1
PFDoA		307-55-1	ND	0.755	1.51	2.01		B0K0144	18-Nov-20	0.248 L	19-Nov-20 19:09	1
PFTrDA		72629-94-8	ND	0.755	1.51	2.01		B0K0144	18-Nov-20	0.248 L	19-Nov-20 19:09	1
11Cl-PF3OUdS		763051-92-9	ND	0.755	1.51	2.01		B0K0144	18-Nov-20	0.248 L	19-Nov-20 19:09	1
PFTeDA		376-06-7	ND	0.755	1.51	2.01		B0K0144	18-Nov-20	0.248 L	19-Nov-20 19:09	1
Labeled Standard	is	Туре	% Recovery		Limits		Qualifiers	Batch	Extracted	Samp Size	Analyzed	Dilution
13C2-PFHxA		SURR	115		70 - 130			B0K0144	18-Nov-20	0.248 L	19-Nov-20 19:09	1
13C2-PFDA		SURR	103		70 - 130			B0K0144	18-Nov-20	0.248 L	19-Nov-20 19:09	1
d5-EtFOSAA		SURR	85.6		70 - 130			B0K0144	18-Nov-20	0.248 L	19-Nov-20 19:09	1
13C3-HFPO-DA		SURR	120		70 - 130			B0K0144	18-Nov-20	0.248 L	19-Nov-20 19:09	11

LOD - Limit of Detection LOQ - Limit of quantitation Results reported to the DL.

When reported, PFHxS, PFOA, PFOS, MeFOSAA and EtFOSAA include both linear and branched isomers. Only the linear isomer is reported for all other analytes.

New 12/18/20

Work Order 2002513 Page 13 of 274



Sample ID: V	VI-CV-1RW26P-1	120									EPA Metho	od 537.1
Client Data						Labo	oratory Data					
Name:	CH2M Hill		Matrix:	Drin	king Water	Lab S	Sample:	2002513-0)6	Column:	BEH C18	
Project:	9000NVT8		Date Colle	ected: 11-N	ov-20 09:55	Date	Received:	16-Nov-20	0 10:02			
Location:	Drinking Water											
Analyte		CAS Number	Conc. (ng/L)	DL	LOD	LOQ	Qualifiers	Batch	Extracted	Samp Size	Analyzed	Dilution
PFBS		375-73-5	ND	0.767	1.54	2.05		B0K0144	18-Nov-20	0.244 L	19-Nov-20 19:21	1
PFHxA		307-24-4	ND	0.767	1.54	2.05		B0K0144	18-Nov-20	0.244 L	19-Nov-20 19:21	1
HFPO-DA		13252-13-6	ND	0.767	1.54	2.05		B0K0144	18-Nov-20	0.244 L	19-Nov-20 19:21	1
PFHpA		375-85-9	ND	0.767	1.54	2.05		B0K0144	18-Nov-20	0.244 L	19-Nov-20 19:21	1
ADONA		919005-14-4	ND	0.767	1.54	2.05		B0K0144	18-Nov-20	0.244 L	19-Nov-20 19:21	1
PFHxS		355-46-4	ND	0.767	1.54	2.05		B0K0144	18-Nov-20	0.244 L	19-Nov-20 19:21	1
PFOA	A 1 - 10 - 10 - 10 - 10 - 10 - 10 - 10 -	335-67-1	ND	0.767	1.54	2.05		B0K0144	18-Nov-20	0.244 L	19-Nov-20 19:21	1
PFNA		375-95-1	ND	0.767	1.54	2.05		B0K0144	18-Nov-20	0.244 L	19-Nov-20 19:21	1
PFOS		1763-23-1	ND	0.767	1.54	2.05		B0K0144	18-Nov-20	0.244 L	19-Nov-20 19:21	1
9CI-PF3ONS		756426-58-1	ND	0.767	1.54	2.05		B0K0144	18-Nov-20	0.244 L	19-Nov-20 19:21	1
PFDA		335-76-2	ND	0.767	1.54	2.05		B0K0144	18-Nov-20	0.244 L	19-Nov-20 19:21	1
MeFOSAA		2355-31-9	ND	0.767	1.54	2.05		B0K0144	18-Nov-20	0.244 L	19-Nov-20 19:21	1
EtFOSAA		2991-50-6	ND	0.767	1.54	2.05		B0K0144	18-Nov-20	0.244 L	19-Nov-20 19:21	1
PFUnA		2058-94-8	ND	0.767	1.54	2.05		B0K0144	18-Nov-20	0.244 L	19-Nov-20 19:21	1
PFDoA		307-55-1	ND	0.767	1.54	2.05		B0K0144	18-Nov-20	0.244 L	19-Nov-20 19:21	1
PFTrDA		72629-94-8	ND	0.767	1.54	2.05		B0K0144	18-Nov-20	0.244 L	19-Nov-20 19:21	1
11Cl-PF3OUdS		763051-92-9	ND	0.767	1.54	2.05		B0K0144	18-Nov-20	0.244 L	19-Nov-20 19:21	1
PFTeDA		376-06-7	ND	0.767	1.54	2.05		B0K0144	18-Nov-20	0.244 L	19-Nov-20 19:21	1
Labeled Standar	rds	Туре	% Recovery		Limits		Qualifiers	Batch	Extracted	Samp Size	Analyzed	Dilution
13C2-PFHxA		SURR	115		70 - 130			B0K0144	18-Nov-20	0.244 L	19-Nov-20 19:21	1
13C2-PFDA		SURR	103		70 - 130			B0K0144	18-Nov-20	0.244 L	19-Nov-20 19:21	1
d5-EtFOSAA		SURR	84.3		70 - 130			B0K0144	18-Nov-20	0.244 L	19-Nov-20 19:21	1
13C3-HFPO-DA		SURR	118		70 - 130			B0K0144	18-Nov-20	0.244 L	19-Nov-20 19:21	1

LOD - Limit of Detection LOQ - Limit of quantitation Results reported to the DL.

When reported, PFHxS, PFOA, PFOS, MeFOSAA and EtFOSAA include both linear and branched isomers. Only the linear isomer is reported for all other analytes.

nN12/18/20

Work Order 2002513 Page 14 of 274



Sample ID: W	I-CV-1FB26-112	0									EPA Metho	d 537.1
Client Data Name: Project: Location:	CH2M Hill 9000NVT8 Drinking Water		Matrix: Date Coll		inking Water -Nov-20 09:50	Lab	Sample: Received:	2002513-0 16-Nov-20		Column	BEH C18	
Analyte		CAS Number	Conc. (ng/L)	DL	LOD	LOQ	Qualifiers	Batch	Extracted	Samp Size	Analyzed	Dilution
PFBS	the state of	375-73-5	ND	0.731	1.46	1.95		B0K0144	18-Nov-20	0.257 L	19-Nov-20 19:32	1
PFHxA		307-24-4	ND	0.731	1.46	1.95		B0K0144	18-Nov-20	0.257 L	19-Nov-20 19:32	1
HFPO-DA		13252-13-6	ND	0.731	1.46	1.95		B0K0144	18-Nov-20	0.257 L	19-Nov-20 19:32	1
PFHpA		375-85-9	ND	0.731	1.46	1.95		B0K0144	18-Nov-20	0.257 L	19-Nov-20 19:32	1
ADONA		919005-14-4	ND	0.731	1.46	1.95		B0K0144	18-Nov-20	0.257 L	19-Nov-20 19:32	1
PFHxS		355-46-4	ND	0.731	1.46	1.95		B0K0144	18-Nov-20	0.257 L	19-Nov-20 19:32	I
PFOA		335-67-1	ND	0.731	1.46	1.95		B0K0144	18-Nov-20	0.257 L	19-Nov-20 19:32	- 1
PFNA		375-95-1	ND	0.731	1.46	1.95		B0K0144	18-Nov-20	0.257 L	19-Nov-20 19:32	1
PFOS		1763-23-1	ND	0.731	1.46	1.95		B0K0144	18-Nov-20	0.257 L	19-Nov-20 19:32	1
9C1-PF3ONS		756426-58-1	ND	0.731	1.46	1.95		B0K0144	18-Nov-20	0.257 L	19-Nov-20 19:32	1
PFDA		335-76-2	ND	0.731	1.46	1.95		B0K0144	18-Nov-20	0.257 L	19-Nov-20 19:32	1
MeFOSAA		2355-31-9	ND	0.731	1.46	1.95		B0K0144	18-Nov-20	0.257 L	19-Nov-20 19:32	1
EtFOSAA		2991-50-6	ND	0.731	1.46	1.95		B0K0144	18-Nov-20	0.257 L	19-Nov-20 19:32	1
PFUnA		2058-94-8	ND	0.731	1.46	1.95		B0K0144	18-Nov-20	0.257 L	19-Nov-20 19:32	1
PFDoA		307-55-1	ND	0.731	1.46	1.95		B0K0144	18-Nov-20	0.257 L	19-Nov-20 19:32	1
PFTrDA		72629-94-8	ND	0.731	1.46	1.95		B0K0144	18-Nov-20	0.257 L	19-Nov-20 19:32	1
11Cl-PF3OUdS		763051-92-9	ND	0.731	1.46	1.95		B0K0144	18-Nov-20	0.257 L	19-Nov-20 19:32	_ 1
PFTeDA		376-06-7	ND	0.731	1.46	1.95		B0K0144	18-Nov-20	0.257 L	19-Nov-20 19:32	1
Labeled Standard	is	Type	% Recovery		Limits		Qualifiers	Batch	Extracted	Samp Size	Analyzed	Dilution
13C2-PFHxA		SURR	109		70 - 130			B0K0144	18-Nov-20	0.257 L	19-Nov-20 19:32	
13C2-PFDA		SURR	98.3		70 - 130			B0K0144	18-Nov-20	0.257 L	19-Nov-20 19:32	1
d5-EtFOSAA		SURR	90.2		70 - 130			B0K0144	18-Nov-20	0.257 L	19-Nov-20 19:32	
13C3-HFPO-DA		SURR	115		70 - 130			B0K0144	18-Nov-20	0.257 L	19-Nov-20 19:32	1

LOD - Limit of Detection LOQ - Limit of quantitation Results reported to the DL

When reported, PFHxS, PFOA, PFOS, MeFOSAA and EtFOSAA include both linear and branched isomers. Only the linear isomer is reported for all other analytes.

NW 12/18/20

Work Order 2002513 Page 15 of 274



Sample ID: W	T-CV-1RW23-11	20									EPA Metho	d 537.1
Client Data						Labo	oratory Data					
Name:	CH2M Hill		Matrix:	Dri	nking Water	Lab S	Sample:	2002513-0	08	Column:	BEH C18	
Project:	9000NVT8		Date Coll		Nov-20 10:10	Date	Received:	16-Nov-20	0 10:02			
Location:	Drinking Water											
Analyte	-	CAS Number	Conc. (ng/L)	DL	LOD	LOQ	Qualifiers	Batch	Extracted	Samp Size	Analyzed	Dilution
PFBS	The Aller	375-73-5	16.3	0.750	1.50	2.00		B0K0144	18-Nov-20	0.250 L	19-Nov-20 19:43	1
PFHxA		307-24-4	44.0	0.750	1.50	2.00		B0K0144	18-Nov-20	0.250 L	19-Nov-20 19:43	1
HFPO-DA		13252-13-6	ND	0.750	1.50	2.00		B0K0144	18-Nov-20	0.250 L	19-Nov-20 19:43	1
PFHpA		375-85-9	9.94	0.750	1.50	2.00		B0K0144	18-Nov-20	0.250 L	19-Nov-20 19:43	1
ADONA		919005-14-4	ND	0.750	1.50	2.00		B0K0144	18-Nov-20	0.250 L	19-Nov-20 19:43	1
PFHxS		355-46-4	53.7	0.750	1.50	2.00		B0K0144	18-Nov-20	0.250 L	19-Nov-20 19:43	1
PFOA		335-67-1	57.9	0.750	1.50	2.00		B0K0144	18-Nov-20	0.250 L	19-Nov-20 19:43	1
PFNA		375-95-1	ND	0.750	1.50	2.00		B0K0144	18-Nov-20	0.250 L	19-Nov-20 19:43	1
PFOS		1763-23-1	1.51	0.750	1.50	2.00	J	B0K0144	18-Nov-20	0.250 L	19-Nov-20 19:43	1
9Cl-PF3ONS		756426-58-1	ND	0.750	1.50	2.00		B0K0144	18-Nov-20	0.250 L	19-Nov-20 19:43	1
PFDA		335-76-2	ND	0.750	1.50	2.00		B0K0144	18-Nov-20	0.250 L	19-Nov-20 19:43	1
MeFOSAA		2355-31-9	ND	0.750	1.50	2.00		B0K0144	18-Nov-20	0.250 L	19-Nov-20 19:43	1
EtFOSAA		2991-50-6	ND	0.750	1.50	2.00		B0K0144	18-Nov-20	0.250 L	19-Nov-20 19:43	1
PFUnA		2058-94-8	ND	0.750	1.50	2.00		B0K0144	18-Nov-20	0.250 L	19-Nov-20 19:43	1
PFDoA		307-55-1	ND	0.750	1.50	2.00		B0K0144	18-Nov-20	0.250 L	19-Nov-20 19:43	1
PFTrDA		72629-94-8	ND	0.750	1.50	2.00		B0K0144	18-Nov-20	0.250 L	19-Nov-20 19:43	1
11Cl-PF3OUdS		763051-92-9	ND	0.750	1.50	2.00		B0K0144	18-Nov-20	0.250 L	19-Nov-20 19:43	1
PFTeDA		376-06-7	ND	0.750	1.50	2.00		B0K0144	18-Nov-20	0.250 L	19-Nov-20 19:43	11
Labeled Standar	ds	Туре	% Recovery		Limits		Qualifiers	Batch	Extracted	Samp Size	Analyzed	Dilution
13C2-PFHxA	41 7 10 10	SURR	105		70 - 130			B0K0144	18-Nov-20	0.250 L	19-Nov-20 19:43	
13C2-PFDA		SURR	96.2		70 - 130			B0K0144	18-Nov-20	0.250 L	19-Nov-20 19:43	1
d5-EtFOSAA		SURR	83.8		70 - 130			B0K0144	18-Nov-20	0.250 L	19-Nov-20 19:43	
13C3-HFPO-DA		SURR	111		70 - 130			B0K0144	18-Nov-20	0.250 L	19-Nov-20 19:43	1

LOD - Limit of Detection LOQ - Limit of quantitation Results reported to the DL.

When reported, PFHxS, PFOA, PFOS, MeFOSAA and EtFOSAA include both linear and branched isomers. Only the linear isomer is reported for all other analytes.



Sample ID: W	VI-CV-1FB23-112	0									EPA Metho	d 537.1
Client Data			-			Lab	oratory Data					
Name:	CH2M Hill		Matrix:	Dr	inking Water	Lab	Sample:	2002513-0)9	Column:	BEH C18	
Project:	9000NVT8		Date Colle	ected: 11	-Nov-20 10:10	Date	Received:	16-Nov-20	0 10:02			
Location:	Drinking Water											
Analyte		CAS Number	Conc. (ng/L)	DL	LOD	LOQ	Qualifiers	Batch	Extracted	Samp Size	Analyzed	Dilution
PFBS		375-73-5	ND	0.746	1.49	1.99		B0K0144	18-Nov-20	0.251 L	19-Nov-20 19:54	1
PFHxA		307-24-4	ND	0.746	1.49	1.99		B0K0144	18-Nov-20	0.251 L	19-Nov-20 19:54	1
HFPO-DA		13252-13-6	ND	0.746	1.49	1.99		B0K0144	18-Nov-20	0.251 L	19-Nov-20 19:54	1
PFHpA		375-85-9	ND	0.746	1.49	1.99		B0K0144	18-Nov-20	0.251 L	19-Nov-20 19:54	1
ADONA		919005-14-4	ND	0.746	1.49	1.99		B0K0144	18-Nov-20	0.251 L	19-Nov-20 19:54	1
PFHxS		355-46-4	ND	0.746	1.49	1.99		B0K0144	18-Nov-20	0.251 L	19-Nov-20 19:54	1
PFOA		335-67-1	ND	0.746	1.49	1.99		B0K0144	18-Nov-20	0.251 L	19-Nov-20 19:54	1
PFNA		375-95-1	ND	0.746	1.49	1.99		B0K0144	18-Nov-20	0.251 L	19-Nov-20 19:54	1
PFOS		1763-23-1	ND	0.746	1.49	1.99		B0K0144	18-Nov-20	0.251 L	19-Nov-20 19:54	1.
9CI-PF3ONS		756426-58-1	ND	0.746	1.49	1.99		B0K0144	18-Nov-20	0.251 L	19-Nov-20 19:54	1
PFDA		335-76-2	ND	0.746	1.49	1.99		B0K0144	18-Nov-20	0.251 L	19-Nov-20 19:54	1
MeFOSAA		2355-31-9	ND	0.746	1.49	1.99		B0K0144	18-Nov-20	0.251 L	19-Nov-20 19:54	1
EtFOSAA		2991-50-6	ND	0.746	1.49	1.99		B0K0144	18-Nov-20	0.251 L	19-Nov-20 19:54	1
PFUnA		2058-94-8	ND	0.746	1.49	1.99		B0K0144	18-Nov-20	0.251 L	19-Nov-20 19:54	1
PFDoA		307-55-1	ND	0.746	1.49	1.99		B0K0144	18-Nov-20	0.251 L	19-Nov-20 19:54	1
PFTrDA		72629-94-8	ND	0.746	1.49	1.99		B0K0144	18-Nov-20	0.251 L	19-Nov-20 19:54	ī
11Cl-PF3OUdS		763051-92-9	ND	0.746	1.49	1.99		B0K0144	18-Nov-20	0.251 L	19-Nov-20 19:54	1
PFTeDA		376-06-7	ND	0.746	1.49	1.99		B0K0144	18-Nov-20	0.251 L	19-Nov-20 19:54	i
Labeled Standar	rds	Туре	% Recovery		Limits		Qualifiers	Batch	Extracted	Samp Size	Analyzed	Dilution
13C2-PFHxA	The Parks	SURR	110		70 - 130			B0K0144	18-Nov-20	0.251 L	19-Nov-20 19:54	
13C2-PFDA		SURR	98.6		70 - 130			B0K0144	18-Nov-20	0.251 L	19-Nov-20 19:54	
d5-EtFOSAA		SURR	87.4		70 - 130			B0K0144	18-Nov-20	0.251 L	19-Nov-20 19:54	1
13C3-HFPO-DA		SURR	114		70 - 130			B0K0144	18-Nov-20	0.251 L	19-Nov-20 19:54	1

LOD - Limit of Detection LOQ - Limit of quantitation Results reported to the DL.

When reported, PFHxS, PFOA, PFOS, MeFOSAA and EtFOSAA include both linear and branched isomers. Only the linear isomer is reported for all other analytes.

Work Order 2002513 Page 17 of 274



Sample ID: WI	I-CV-3RW11-112	20									EPA Metho	d 537.1
	CH2M Hill 9000NVT8 Drinking Water		Matrix: Date Colle		king Water Nov-20 11:00	Lab S	oratory Data Sample: Received:	2002513-1 16-Nov-20	· ·	Column:	BEH C18	
Analyte		CAS Number	Conc. (ng/L)	DL	LOD	LOQ	Qualifiers	Batch	Extracted	Samp Size	Analyzed	Dilution
PFBS		375-73-5	32.9	0.760	1.52	2.03		B0K0144	18-Nov-20	0.247 L	19-Nov-20 20:05	1
PFHxA		307-24-4	91.9	0.760	1.52	2.03		B0K0144	18-Nov-20	0.247 L	19-Nov-20 20:05	1
HFPO-DA		13252-13-6	ND	0.760	1.52	2.03		B0K0144	18-Nov-20	0.247 L	19-Nov-20 20:05	1
PFHpA		375-85-9	14.6	0.760	1.52	2.03		B0K0144	18-Nov-20	0.247 L	19-Nov-20 20:05	1
ADONA		919005-14-4	ND	0.760	1.52	2.03		B0K0144	18-Nov-20	0.247 L	19-Nov-20 20:05	1
PFHxS		355-46-4	80.4	0.760	1.52	2.03		B0K0144	18-Nov-20	0.247 L	19-Nov-20 20:05	1
PFOA		335-67-1	396	0.760	1.52	2.03		B0K0144	18-Nov-20	0.247 L	19-Nov-20 20:05	1
PFNA		375-95-1	ND	0.760	1.52	2.03		B0K0144	18-Nov-20	0.247 L	19-Nov-20 20:05	1
PFOS		1763-23-1	1.92	0.760	1.52	2.03	J	B0K0144	18-Nov-20	0.247 L	19-Nov-20 20:05	1
9CI-PF3ONS		756426-58-1	ND	0.760	1.52	2.03		B0K0144	18-Nov-20	0.247 L	19-Nov-20 20:05	1
PFDA		335-76-2	ND	0.760	1.52	2.03		B0K0144	18-Nov-20	0.247 L	19-Nov-20 20:05	1
MeFOSAA		2355-31-9	ND	0.760	1.52	2.03		B0K0144	18-Nov-20	0.247 L	19-Nov-20 20:05	1
EtFOSAA		2991-50-6	ND	0.760	1.52	2.03		B0K0144	18-Nov-20	0.247 L	19-Nov-20 20:05	1
PFUnA		2058-94-8	ND	0.760	1.52	2.03		B0K0144	18-Nov-20	0.247 L	19-Nov-20 20:05	1
PFDoA		307-55-1	ND	0.760	1.52	2.03		B0K0144	18-Nov-20	0.247 L	19-Nov-20 20:05	1
PFTrDA		72629-94-8	ND	0.760	1.52	2.03		B0K0144	18-Nov-20	0.247 L	19-Nov-20 20:05	1
11CI-PF3OUdS		763051-92-9	ND	0.760	1.52	2.03		B0K0144	18-Nov-20	0.247 L	19-Nov-20 20:05	1
PFTeDA		376-06-7	ND	0.760	1.52	2.03		B0K0144	18-Nov-20	0.247 L	19-Nov-20 20:05	
Labeled Standard	s	Туре	% Recovery		Limits		Qualifiers	Batch	Extracted	Samp Size	Analyzed	Dilution
13C2-PFHxA	THE STATE OF	SURR	114		70 - 130			B0K0144	18-Nov-20	0.247 L	19-Nov-20 20:05	
13C2-PFDA		SURR	99.4		70 - 130			B0K0144	18-Nov-20	0.247 L	19-Nov-20 20:05	
d5-EtFOSAA		SURR	91.9		70 - 130			B0K0144	18-Nov-20	0.247 L	19-Nov-20 20:05	
13C3-HFPO-DA		SURR	118		70 - 130			B0K0144	18-Nov-20	0.247 L	19-Nov-20 20:05	1

DL - Detection Limit LOD - Limit of Detection LOQ - Limit of quantitation

Results reported to the DL.

When reported, PFHxS, PFOA, PFOS, MeFOSAA and EtFOSAA include both linear and branched isomers. Only the linear isomer is reported for all other analytes.

NW 12/18/20

Work Order 2002513 Page 18 of 274



Sample ID: WI-	-CV-3RW11P-1	120									EPA Metho	d 537.1
Project:	CH2M Hill 9000NVT8 Drinking Water		Matrix: Date Coll		king Water lov-20 11:05	Lab S	oratory Data Sample: Received:	2002513-1 16-Nov-20		Column	BEH C18	
Analyte		CAS Number	Conc. (ng/L)	DL	LOD	LOQ	Qualifiers	Batch	Extracted	Samp Size	Analyzed	Dilution
PFBS	1 1 3 3 3 3	375-73-5	30.7	0.757	1.51	2.02		B0K0144	18-Nov-20	0.248 L	19-Nov-20 20:16	1
PFHxA		307-24-4	90.1	0.757	1.51	2.02		B0K0144	18-Nov-20	0.248 L	19-Nov-20 20:16	- 1
HFPO-DA		13252-13-6	ND	0.757	1.51	2.02		B0K0144	18-Nov-20	0.248 L	19-Nov-20 20:16	1
PFHpA		375-85-9	14.4	0.757	1.51	2.02		B0K0144	18-Nov-20	0.248 L	19-Nov-20 20:16	ĵ
ADONA		919005-14-4	ND	0.757	1.51	2.02		B0K0144	18-Nov-20	0.248 L	19-Nov-20 20:16	1
PFHxS		355-46-4	76.8	0.757	1.51	2.02		B0K0144	18-Nov-20	0.248 L	19-Nov-20 20:16	1
PFOA		335-67-1	384	0.757	1.51	2.02		B0K0144	18-Nov-20	0.248 L	19-Nov-20 20:16	1
PFNA		375-95-1	ND	0.757	1.51	2.02		B0K0144	18-Nov-20	0.248 L	19-Nov-20 20:16	1
PFOS		1763-23-1	1.50	0.757	1.51	2.02	J	B0K0144	18-Nov-20	0.248 L	19-Nov-20 20:16	1
9CI-PF3ONS		756426-58-1	ND	0.757	1.51	2.02		B0K0144	18-Nov-20	0.248 L	19-Nov-20 20:16	1
PFDA		335-76-2	ND	0.757	1.51	2.02		B0K0144	18-Nov-20	0.248 L	19-Nov-20 20:16	1
MeFOSAA		2355-31-9	ND	0.757	1.51	2.02		B0K0144	18-Nov-20	0.248 L	19-Nov-20 20:16	1
EtFOSAA		2991-50-6	ND	0.757	1.51	2.02		B0K0144	18-Nov-20	0.248 L	19-Nov-20 20:16	1
PFUnA		2058-94-8	ND	0.757	1.51	2.02		B0K0144	18-Nov-20	0.248 L	19-Nov-20 20:16	1
PFDoA		307-55-1	ND	0.757	1.51	2.02		B0K0144	18-Nov-20	0.248 L	19-Nov-20 20:16	1
PFTrDA		72629-94-8	ND	0.757	1.51	2.02		B0K0144	18-Nov-20	0.248 L	19-Nov-20 20:16	1
11CI-PF3OUdS		763051-92-9	ND	0.757	1.51	2.02		B0K0144	18-Nov-20	0.248 L	19-Nov-20 20:16	1
PFTeDA		376-06-7	ND	0.757	1.51	2.02		B0K0144	18-Nov-20	0.248 L	19-Nov-20 20:16	1
Labeled Standards		Туре	% Recovery		Limits		Qualifiers	Batch	Extracted	Samp Size	Analyzed	Dilution
13C2-PFHxA		SURR	107		70 - 130			B0K0144	18-Nov-20	0.248 L	19-Nov-20 20:16	
13C2-PFDA		SURR	96.2		70 - 130			B0K0144	18-Nov-20	0.248 L	19-Nov-20 20:16	1
d5-EtFOSAA		SURR	86.7		70 - 130			B0K0144	18-Nov-20	0.248 L	19-Nov-20 20:16	
13C3-HFPO-DA		SURR	111		70 - 130			B0K0144	18-Nov-20	0.248 L	19-Nov-20 20:16	1

LOD - Limit of Detection LOQ - Limit of quantitation Results reported to the DL.

When reported, PFHxS, PFOA, PFOS, MeFOSAA and EtFOSAA include both linear and branched isomers. Only the linear isomer is reported for all other analytes.

nu 12/18/20

Work Order 2002513 Page 19 of 274



Sample ID: W	/I-CV-3FB11-1120										EPA Metho	d 537.1
Client Data Name: Project: Location:	CH2M Hill 9000NVT8 Drinking Water		Matrix: Date Coll		Orinking Water 11-Nov-20 11:00	Lab	oratory Data Sample: Received:	2002513-1 16-Nov-20		Column:	BEH C18	
Analyte	Dilliking Water	CAS Number	Conc. (ng/L)	DL	LOD	LOQ	Qualifiers	Batch	Extracted	Samp Size	Analyzed	Dilution
PFBS		375-73-5	ND	0.721	1.44	1.92		B0K0144	18-Nov-20	0.260 L	19-Nov-20 20:27	1
PFHxA		307-24-4	ND	0.721	1.44	1.92		B0K0144	18-Nov-20	0.260 L	19-Nov-20 20:27	1
HFPO-DA		13252-13-6	ND	0.721	1.44	1.92		B0K0144	18-Nov-20	0.260 L	19-Nov-20 20:27	1
PFHpA		375-85-9	ND	0.721	1.44	1.92		B0K0144	18-Nov-20	0.260 L	19-Nov-20 20:27	1
ADONA		919005-14-4	ND	0.721	1.44	1.92		B0K0144	18-Nov-20	0.260 L	19-Nov-20 20:27	I
PFHxS		355-46-4	ND	0.721	1.44	1.92		B0K0144	18-Nov-20	0.260 L	19-Nov-20 20:27	1
PFOA		335-67-1	ND	0.721	1.44	1.92		B0K0144	18-Nov-20	0.260 L	19-Nov-20 20:27	1
PFNA		375-95-1	ND	0.721	1.44	1.92		B0K0144	18-Nov-20	0.260 L	19-Nov-20 20:27	1
PFOS		1763-23-1	ND	0.721	1.44	1.92		B0K0144	18-Nov-20	0.260 L	19-Nov-20 20:27	1
9Cl-PF3ONS		756426-58-1	ND	0.721	1.44	1.92		B0K0144	18-Nov-20	0.260 L	19-Nov-20 20:27	1
PFDA		335-76-2	ND	0.721	1.44	1.92		B0K0144	18-Nov-20	0.260 L	19-Nov-20 20:27	1
MeFOSAA		2355-31-9	ND	0.721	1.44	1.92		B0K0144	18-Nov-20	0.260 L	19-Nov-20 20:27	1
EtFOSAA		2991-50-6	ND	0.721	1.44	1.92		B0K0144	18-Nov-20	0.260 L	19-Nov-20 20:27	1
PFUnA		2058-94-8	ND	0.721	1.44	1.92		B0K0144	18-Nov-20	0.260 L	19-Nov-20 20:27	1
PFDoA		307-55-1	ND	0.721	1.44	1.92		B0K0144	18-Nov-20	0.260 L	19-Nov-20 20:27	1
PFTrDA		72629-94-8	ND	0.721	1.44	1.92		B0K0144	18-Nov-20	0.260 L	19-Nov-20 20:27	1
11CI-PF3OUdS		763051-92-9	ND	0.721	1.44	1.92		B0K0144	18-Nov-20	0.260 L	19-Nov-20 20:27	1
PFTeDA		376-06-7	ND	0.721	1.44	1.92		B0K0144	18-Nov-20	0.260 L	19-Nov-20 20:27	1
Labeled Standar	ds	Туре	% Recovery		Limits		Qualifiers	Batch	Extracted	Samp Size	Analyzed	Dilution
13C2-PFHxA		SURR	110		70 - 130			B0K0144	18-Nov-20	0.260 L	19-Nov-20 20:27	1
13C2-PFDA		SURR	96.3		70 - 130			B0K0144	18-Nov-20	0.260 L	19-Nov-20 20:27	1
d5-EtFOSAA		SURR	92.0		70 - 130			B0K0144	18-Nov-20	0.260 L	19-Nov-20 20:27	1
13C3-HFPO-DA		SURR	114		70 - 130			B0K0144	18-Nov-20	0.260 L	19-Nov-20 20:27	- 1

LOD - Limit of Detection LOQ - Limit of quantitation Results reported to the DL.

When reported, PFHxS, PFOA, PFOS, MeFOSAA and EtFOSAA include both linear and branched isomers. Only the linear isomer is reported for all other analytes.

NWIZLI8/20

Work Order 2002513 Page 20 of 274



DATA VALIDATION SUMMARY REPORT NAS WHIDBEY ISLAND, WASHINGTON

Client:

CH2M HILL, Inc., Corvallis, Oregon

SDG:

2002514

Laboratory:

Vista Analytical Laboratory, El Dorado Hills, California

Site:

NAS Whidbey Island, Residential Wells, CTO-4384, Washington

Date:

December 18, 2020

		PFAS	
EDS ID	Client Sample ID	Laboratory Sample ID	Matrix
1	WI-CV-1RW14-1120	2002514-01	Water
2	WI-CV-1FB14-1120	2002514-02	Water
3	WI-CV-1RW22-1120	2002514-03	Water
4	WI-CV-1FB22-1120	2002514-04	Water
5	WI-CV-1RW90-1120	2002514-05	Water
6	WI-CV-1RW90P-1120	2002514-06	Water
7	WI-CV-1FB90-1120	2002514-07	Water
8	WI-CV-1RW40-1120	2002514-08	Water
9	WI-CV-1FB40-1120	2002514-09	Water

A full data validation was performed on the analytical data for five water samples and four aqueous field blank samples collected on November 11, 2020 by CH2M Hill at the NAS Whidbey Island site in Washington. The samples were analyzed under the EPA Method "Determination of Selected Perfluorinated Alkyl Acids in Drinking Water by Solid Phase Extraction and Liquid Chromatography/Tandem Mass Spectrometry (LC/MS/MS)".

Specific method references are as follows:

<u>Analysis</u> PFAS Method References
USEPA Method 537.1

The data have been validated according to the protocols and quality control (QC) requirements of the analytical method, DoD Final General Data Validation Guidelines, November 2019, and the USEPA Data Review and Validation Guidelines as follows:

- The USEPA "Data Review and Validation Guidelines for Perfluoroalkyl Substances (PFASs) Analyzed Using EPA Method 537," November 2018;
- and the reviewer's professional judgment.

The following data quality indicators were reviewed for this report:

Organics

- Date Completeness, Case Narrative & Custody Documentation
- Holding times
- Liquid Chromatography/Mass Spectrometry (LC/MS) Tuning
- Initial and continuing calibration summaries
- Method blank and field QC blank contamination
- Surrogate Spike recoveries
- Matrix Spike/Matrix Spike Duplicate (MS/MSD) recoveries
- Laboratory Control Sample/Laboratory Control Sample Duplicate (LCS/LCSD) recoveries
- Internal standard area and retention time summary forms
- Target Compound Identification
- Compound Quantitation
- Field Duplicate sample precision

A full (Stage 2B/4) data validation was performed with this review including a recalculation of 100% of the detected results in the samples.

Data Usability Assessment

There were no serious deficiencies of data.

The data are acceptable for the intended purposes. There were no qualifications.

Perfluorinated Alkyl Substances (PFAS)

Data Completeness, Case Narrative & Custody Documentation

• The case narrative and chain-of-custody documentation were included in the data package as required. All criteria were met.

Holding Times

All samples were extracted within 14 days for water samples and analyzed within 28 days.

LC/MS Tuning

All criteria were met.

Initial Calibration

• All relative standard deviation (%RSD) and/or correlation coefficients criteria were met.

Continuing Calibration

• All percent difference (%D) and RRF criteria were met.

Method Blank

• The method blanks were free of contamination.

Field QC Blank

• Field QC sample results are summarized in the table below.

Blank ID	Compound	Conc.	Qualifier	Affected Samples
		ng/L		•
WI-CV-1FB14-1120	None - ND	2	2	=
WI-CV-1FB22-1120	None - ND		-	-
WI-CV-1FB90-1120	None - ND		-	-
WI-CV-1FB40-1120	None - ND		-	=

Surrogate Spike Recoveries

• All samples exhibited acceptable surrogate %R values.

Matrix Spike/Matrix Spike Duplicate (MS/MSD) Recoveries

MS/MSD samples were not analyzed.

Laboratory Control Samples (LCS)

• The LCS samples exhibited acceptable percent recoveries (%R).

Internal Standard (IS) Area Performance

• All internal standards met response and retention time (RT) criteria.

Target Compound Identification

All mass spectra and quantitation criteria were met.

Compound Quantitation

All criteria were met.

Field Duplicate Sample Precision

Field duplicate samples are summarized below. The precision was acceptable.

Compound	WI-CV-1RW90-1120 ng/L	WI-CV-1RW90P-1120 ng/L	RPD	Qualifier
PFBS	41.5	41.8	1%	None
PFHxA	60.4	61.7	2%	
PFHpA	17.6	17.6	0%	
PFHxS	191	189	1%	
PFOA	169	165	2%	
PFOS	10.3	10.2	1%	

Please contact the undersigned at (757) 564-0090 if you have any questions or need further information.

Signed:

Senior Chemist

Mancy Weaver Dated: 12/21/20

Qualifier	Definition
U	The analyte was not detected and was reported as less than the LOD or as defined by the customer. The LOD has been adjusted for any dilution or concentration of the sample.
J	The reported result was an estimated value with an unknown bias.
J+	The result was an estimated quantity, but the result may be biased high.
J-	The result was an estimated quantity, but the result may be biased low.
N	The analysis indicates the presence of an analyte for which there was presumptive evidence to make a "tentative identification."
NJ	The analyte has been "tentatively identified" or "presumptively" as present and the associated numerical value was the estimated concentration in the sample.
UJ	The analyte was not detected and was reported as less than the LOD or as defined by the customer. However, the associated numerical value is approximate.
X	The sample results (including non-detects) were affected by serious deficiencies in the ability to analyze the sample and to meet published method and project quality control criteria. The presence or absence of the analyte cannot be substantiated by the data provided. Acceptance or rejection of the data should be decided by the project team (which should include a project chemist), but exclusion of the data is recommended.



Sample ID: W	'I-CV-1RW14-11	20									EPA Metho	d 537.1
Client Data Name:	CH2M Hill		Matrix:	Dri	nking Water		oratory Data Sample:	2002514-0	01	Column:	BEH C18	
Project: Location:	9000NVT8 Drinking Water		Date Coll	ected: [[-	Nov-20 14:10	Date	Received:	16-Nov-20	0 10:02			
Analyte		CAS Number	Conc. (ng/L)	DL	LOD	LOQ	Qualifiers	Batch	Extracted	Samp Size	Analyzed	Dilution
PFBS		375-73-5	ND	0.757	1.51	2.02		B0K0145	18-Nov-20	0.248 L	19-Nov-20 21:44	1
PFHxA		307-24-4	ND	0.757	1.51	2.02		B0K0145	18-Nov-20	0.248 L	19-Nov-20 21:44	1
HFPO-DA		13252-13-6	ND	0.757	1.51	2.02		B0K0145	18-Nov-20	0.248 L	19-Nov-20 21:44	1
PFHpA		375-85-9	ND	0.757	1,51	2.02		B0K0145	18-Nov-20	0.248 L	19-Nov-20 21:44	1
ADONA		919005-14-4	ND	0.757	1.51	2.02		B0K0145	18-Nov-20	0.248 L	19-Nov-20 21:44	1
PFHxS		355-46-4	ND	0.757	1.51	2.02		B0K0145	18-Nov-20	0.248 L	19-Nov-20 21:44	1
PFOA		335-67-1	ND	0.757	1.51	2.02		B0K0145	18-Nov-20	0.248 L	19-Nov-20 21:44	1
PFNA		375-95-1	ND	0.757	1.51	2.02		B0K0145	18-Nov-20	0.248 L	19-Nov-20 21:44	1
PFOS		1763-23-1	ND	0.757	1.51	2.02		B0K0145	18-Nov-20	0.248 L	19-Nov-20 21:44	1
9CI-PF3ONS		756426-58-1	ND	0.757	1.51	2.02		B0K0145	18-Nov-20	0.248 L	19-Nov-20 21:44	1
PFDA		335-76-2	ND	0.757	1.51	2.02		B0K0145	18-Nov-20	0.248 L	19-Nov-20 21:44	1
MeFOSAA		2355-31-9	ND	0.757	1.51	2.02		B0K0145	18-Nov-20	0.248 L	19-Nov-20 21:44	1
EtFOSAA		2991-50-6	ND	0.757	1.51	2.02		B0K0145	18-Nov-20	0.248 L	19-Nov-20 21:44	1
PFUnA		2058-94-8	ND	0.757	1.51	2.02		B0K0145	18-Nov-20	0.248 L	19-Nov-20 21:44	1
PFDoA		307-55-1	ND	0.757	1.51	2.02		B0K0145	18-Nov-20	0.248 L	19-Nov-20 21:44	1
PFTrDA		72629-94-8	ND	0.757	1.51	2.02		B0K0145	18-Nov-20	0.248 L	19-Nov-20 21:44	1
11Cl-PF3OUdS		763051-92-9	ND	0.757	1.51	2.02		B0K0145	18-Nov-20	0.248 L	19-Nov-20 21:44	1
PFTeDA		376-06-7	ND	0.757	1.51	2.02		B0K0145	18-Nov-20	0.248 L	19-Nov-20 21:44	1
Labeled Standar	ds	Туре	% Recovery		Limits		Qualifiers	Batch	Extracted	Samp Size	Analyzed	Dilution
13C2-PFHxA		SURR	116		70 - 130			B0K0145	18-Nov-20	0.248 L	19-Nov-20 21:44	1
13C2-PFDA		SURR	108		70 - 130			B0K0145	18-Nov-20	0.248 L	19-Nov-20 21:44	1
d5-EtFOSAA		SURR	92.2		70 - 130			B0K0145	18-Nov-20	0.248 L	19-Nov-20 21:44	1
13C3-HFPO-DA		SURR	125		70 - 130			B0K0145	18-Nov-20	0.248 L	19-Nov-20 21:44	1_

LOD - Limit of Detection LOQ - Limit of quantitation Results reported to the DL.

When reported, PFHxS, PFOA, PFOS, MeFOSAA and EtFOSAA include both linear and branched isomers. Only the linear isomer is reported for all other analytes.



Sample ID: V	VI-CV-1FB14-1120										EPA Metho	d 537.1
Client Data						Labo	oratory Data					
Name:	CH2M Hill		Matrix:	Dri	nking Water	Lab S	Sample:	2002514-0)2	Column:	BEH C18	
Project:	9000NVT8		Date Colle	ected: []-	Nov-20 14:10	Date	Received:	16-Nov-20	0 10:02		22	
Location:	Drinking Water											
Analyte		CAS Number	Conc. (ng/L)	DL	LOD	LOQ	Qualifiers	Batch	Extracted	Samp Size	Analyzed	Dilution
PFBS		375-73-5	ND	0.743	1.49	1.98		B0K0145	18-Nov-20	0.252 L	19-Nov-20 21:55	1
PFHxA		307-24-4	ND	0.743	1.49	1.98		B0K0145	18-Nov-20	0.252 L	19-Nov-20 21:55	1
HFPO-DA		13252-13-6	ND	0.743	1.49	1.98		B0K0145	18-Nov-20	0.252 L	19-Nov-20 21:55	1
PFHpA		375-85-9	ND	0.743	1.49	1.98		B0K0145	18-Nov-20	0.252 L	19-Nov-20 21:55	1
ADONA		919005-14-4	ND	0.743	1.49	1.98		B0K0145	18-Nov-20	0.252 L	19-Nov-20 21:55	1
PFHxS		355-46-4	ND	0.743	1.49	1.98		B0K0145	18-Nov-20	0.252 L	19-Nov-20 21:55	1
PFOA		335-67-1	ND	0.743	1.49	1,98		B0K0145	18-Nov-20	0.252 L	19-Nov-20 21:55	1
PFNA		375-95-1	ND	0.743	1.49	1.98		B0K0145	18-Nov-20	0.252 L	19-Nov-20 21:55	1
PFOS		1763-23-1	ND	0.743	1.49	1.98		B0K0145	18-Nov-20	0.252 L	19-Nov-20 21:55	1
9C1-PF3ONS		756426-58-1	ND	0.743	1.49	1.98		B0K0145	18-Nov-20	0.252 L	19-Nov-20 21:55	1
PFDA		335-76-2	ND	0.743	1.49	1.98		B0K0145	18-Nov-20	0.252 L	19-Nov-20 21:55	1
MeFOSAA		2355-31-9	ND	0.743	1.49	1.98		B0K0145	18-Nov-20	0.252 L	19-Nov-20 21:55	1
EtFOSAA		2991-50-6	ND	0.743	1.49	1.98		B0K0145	18-Nov-20	0.252 L	19-Nov-20 21:55	1
PFUnA		2058-94-8	ND	0.743	1.49	1.98		B0K0145	18-Nov-20	0.252 L	19-Nov-20 21:55	1
PFDoA		307-55-1	ND	0.743	1.49	1.98		B0K0145	18-Nov-20	0.252 L	19-Nov-20 21:55	1
PFTrDA		72629-94-8	ND	0.743	1.49	1.98		B0K0145	18-Nov-20	0.252 L	19-Nov-20 21:55	1
11CI-PF3OUdS		763051-92-9	ND	0.743	1.49	1.98		B0K0145	18-Nov-20	0.252 L	19-Nov-20 21:55	1
PFTeDA		376-06-7	ND	0.743	1,49	1.98		B0K0145	18-Nov-20	0.252 L	19-Nov-20 21:55	1
Labeled Standar	rds	Туре	% Recovery		Limits		Qualifiers	Batch	Extracted	Samp Size	Analyzed	Dilution
13C2-PFHxA		SURR	122		70 - 130			B0K0145	18-Nov-20	0.252 L	19-Nov-20 21:55	1
13C2-PFDA		SURR	108		70 - 130			B0K0145	18-Nov-20	0.252 L	19-Nov-20 21:55	1
d5-EtFOSAA		SURR	97.8		70 - 130			B0K0145	18-Nov-20	0.252 L	19-Nov-20 21:55	1
13C3-HFPO-DA		SURR	127		70 - 130			B0K0145	18-Nov-20	0.252 L	19-Nov-20 21:55	1

LOD - Limit of Detection LOQ - Limit of quentitation Results reported to the DL.

When reported, PFHxS, PFOA, PFOS, MeFOSAA and EtFOSAA include both linear and branched isomers. Only the linear isomer is reported for all other analytes.

mi2/18/20

Work Order 2002514 Page 9 of 343



Sample ID: W	I-CV-1RW22-11	20									EPA Metho	d 537.1
Client Data Name: Project: Location:	CH2M Hill 9000NVT8 Drinking Water		Matrix: Date Coll		king Water Nov-20 15:05	Lab S	oratory Data Sample: Received:	2002514-0 16-Nov-20		Column	: BEH C18	
Analyte	8	CAS Number	Conc. (ng/L)	DL	LOD	LOQ	Qualifiers	Batch	Extracted	Samp Size	Analyzed	Dilution
PFBS		375-73-5	ND	0.744	1.49	1.98		B0K0145	18-Nov-20	0.252 L	20-Nov-20 18:25	- 1
PFHxA		307-24-4	ND	0.744	1.49	1.98		B0K0145	18-Nov-20	0.252 L	20-Nov-20 18:25	1
HFPO-DA		13252-13-6	ND	0.744	1.49	1.98		B0K0145	18-Nov-20	0.252 L	20-Nov-20 18:25	- 1
PFHpA		375-85-9	ND	0.744	1.49	1.98		B0K0145	18-Nov-20	0.252 L	20-Nov-20 18:25	1
ADONA		919005-14-4	ND	0.744	1.49	1.98		B0K0145	18-Nov-20	0.252 L	20-Nov-20 18:25	1
PFHxS		355-46-4	ND	0.744	1.49	1.98		B0K0145	18-Nov-20	0.252 L	20-Nov-20 18:25	1
PFOA		335-67-1	ND	0.744	1.49	1.98		B0K0145	18-Nov-20	0.252 L	20-Nov-20 18:25	1
PFNA		375-95-1	ND	0.744	1.49	1.98		B0K0145	18-Nov-20	0.252 L	20-Nov-20 18:25	1
PFOS		1763-23-1	ND	0.744	1.49	1.98		B0K0145	18-Nov-20	0.252 L	20-Nov-20 18:25	1
9Cl-PF3ONS		756426-58-1	ND	0.744	1.49	1.98		B0K0145	18-Nov-20	0.252 L	20-Nov-20 18:25	1
PFDA		335-76-2	ND	0.744	1.49	1.98		B0K0145	18-Nov-20	0.252 L	20-Nov-20 18:25	1
MeFOSAA		2355-31-9	ND	0.744	1.49	1.98		B0K0145	18-Nov-20	0.252 L	20-Nov-20 18:25	1
EtFOSAA		2991-50-6	ND	0.744	1.49	1.98		B0K0145	18-Nov-20	0.252 L	20-Nov-20 18:25	1
PFUnA		2058-94-8	ND	0.744	1.49	1.98		B0K0145	18-Nov-20	0.252 L	20-Nov-20 18:25	1
PFDoA		307-55-1	ND	0.744	1.49	1.98		B0K0145	18-Nov-20	0.252 L	20-Nov-20 18:25	1
PFTrDA		72629-94-8	ND	0.744	1.49	1.98		B0K0145	18-Nov-20	0.252 L	20-Nov-20 18:25	1
11CI-PF3OUdS		763051-92-9	ND	0.744	1.49	1.98		B0K0145	18-Nov-20	0.252 L	20-Nov-20 18:25	- 1
PFTeDA		376-06-7	ND	0.744	1.49	1.98		B0K0145	18-Nov-20	0.252 L	20-Nov-20 18:25	1
Labeled Standard	s	Туре	% Recovery		Limits		Qualifiers	Batch	Extracted	Samp Size	Analyzed	Dilution
13C2-PFHxA		SURR	107		70 - 130			B0K0145	18-Nov-20	0.252 L	20-Nov-20 18:25	1
13C2-PFDA		SURR	119		70 - 130			B0K0145	18-Nov-20	0.252 L	20-Nov-20 18:25	1
d5-EtFOSAA		SURR	98.8		70 - 130			B0K0145	18-Nov-20	0.252 L	20-Nov-20 18:25	
13C3-HFPO-DA		SURR	105		70 - 130			B0K0145	18-Nov-20	0.252 L	20-Nov-20 18:25	1

LOD - Limit of Detection LOQ - Limit of quantitation Results reported to the DL.

When reported, PFHxS, PFOA, PFOS, MeFOSAA and EtFOSAA include both linear and branched isomers. Only the linear isomer is reported for all other analytes.



Sample ID: V	WI-CV-1FB22-112	0									EPA Metho	d 537.1
Client Data Name: Project: Location:	CH2M Hill 9000NVT8 Drinking Water		Matrix: Date Coll		nking Water Nov-20 15:05	Lab S	Fratory Data Sample: Received:	2002514-0 16-Nov-20		Column	: BEH C18	
Analyte	Dilliking Water	CAS Number	Conc. (ng/L)	DL	LOD	LOQ	Qualifiers	Batch	Extracted	Samp Size	Analyzed	Dilution
PFBS		375-73-5	ND	0.745	1.49	1.99		B0K0145	18-Nov-20	0.252 L	19-Nov-20 22:18	1
PFHxA		307-24-4	ND	0.745	1.49	1.99		B0K0145	18-Nov-20	0.252 L	19-Nov-20 22:18	1
HFPO-DA		13252-13-6	ND	0.745	1.49	1.99		B0K0145	18-Nov-20	0.252 L	19-Nov-20 22:18	1
PFHpA		375-85-9	ND	0.745	1.49	1.99		B0K0145	18-Nov-20	0.252 L	19-Nov-20 22:18	1
ADONA		919005-14-4	ND	0.745	1.49	1.99		B0K0145	18-Nov-20	0.252 L	19-Nov-20 22:18	1
PFHxS		355-46-4	ND	0.745	1.49	1.99		B0K0145	18-Nov-20	0.252 L	19-Nov-20 22:18	1
PFOA		335-67-1	ND	0.745	1.49	1.99		B0K0145	18-Nov-20	0.252 L	19-Nov-20 22:18	1
PFNA		375-95-1	ND	0.745	1.49	1.99		B0K0145	18-Nov-20	0.252 L	19-Nov-20 22:18	1
PFOS		1763-23-1	ND	0.745	1.49	1.99		B0K0145	18-Nov-20	0.252 L	19-Nov-20 22:18	1
9CI-PF3ONS		756426-58-1	ND	0.745	1.49	1.99		B0K0145	18-Nov-20	0.252 L	19-Nov-20 22:18	1
PFDA		335-76-2	ND	0.745	1.49	1.99		B0K0145	18-Nov-20	0.252 L	19-Nov-20 22:18	1
MeFOSAA		2355-31-9	ND	0.745	1.49	1.99		B0K0145	18-Nov-20	0.252 L	19-Nov-20 22:18	1
EtFOSAA		2991-50-6	ND	0.745	1.49	1.99		B0K0145	18-Nov-20	0.252 L	19-Nov-20 22:18	1
PFUnA		2058-94-8	ND	0.745	1.49	1.99		B0K0145	18-Nov-20	0.252 L	19-Nov-20 22:18	1
PFDoA		307-55-1	ND	0.745	1.49	1.99		B0K0145	18-Nov-20	0.252 L	19-Nov-20 22:18	1
PFTrDA		72629-94-8	ND	0.745	1.49	1.99		B0K0145	18-Nov-20	0.252 L	19-Nov-20 22:18	1
11CI-PF3OUdS		763051-92-9	ND	0.745	1.49	1.99		B0K0145	18-Nov-20	0.252 L	19-Nov-20 22:18	1
PFTeDA		376-06-7	ND	0.745	1.49	1.99		B0K0145	18-Nov-20	0.252 L	19-Nov-20 22:18	1
Labeled Standa	rds	Туре	% Recovery		Limits		Qualifiers	Batch	Extracted	Samp Size	Analyzed	Dilution
13C2-PFHxA		SURR	96.2		70 - 130			B0K0145	18-Nov-20	0.252 L	19-Nov-20 22:18	1
13C2-PFDA		SURR	86.1		70 - 130			B0K0145	18-Nov-20	0.252 L	19-Nov-20 22:18	1
d5-EtFOSAA		SURR	78.0		70 - 130			B0K0145	18-Nov-20	0.252 L	19-Nov-20 22:18	1
13C3-HFPO-DA		SURR	99.6		70 - 130			B0K0145	18-Nov-20	0.252 L	19-Nov-20 22:18	1

LOD - Limit of Detection LOQ - Limit of quantitation Results reported to the DL.

When reported, PFHxS, PFOA, PFOS, MeFOSAA and EtFOSAA include both linear and branched isomers. Only the linear isomer is reported for all other analytes.

Work Order 2002514 Page 11 of 343



Sample ID: W	T-CV-1RW90-11	20									EPA Metho	d 537.1
Client Data Name: Project: Location:	CH2M Hill 9000NVT8 Drinking Water		Matrix: Date Coll		king Water Nov-20 16:05	Lab S	oratory Data Sample: Received:	2002514-0 16-Nov-20	· · ·	Column	BEH C18	
Analyte		CAS Number	Conc. (ng/L)	DL	LOD	LOQ	Qualifiers	Batch	Extracted	Samp Size	Analyzed	Dilution
PFBS		375-73-5	41.5	0.746	1.49	1.99		B0K0145	18-Nov-20	0.251 L	19-Nov-20 22:29	1
PFHxA		307-24-4	60.4	0.746	1.49	1.99		B0K0145	18-Nov-20	0.251 L	19-Nov-20 22:29	1
HFPO-DA		13252-13-6	ND	0.746	1.49	1.99		B0K0145	18-Nov-20	0.251 L	19-Nov-20 22:29	1
PFHpA		375-85-9	17.6	0.746	1.49	1.99		B0K0145	18-Nov-20	0.251 L	19-Nov-20 22:29	1
ADONA		919005-14-4	ND	0.746	1.49	1.99		B0K0145	18-Nov-20	0.251 L	19-Nov-20 22:29	1
PFHxS		355-46-4	191	0.746	1.49	1.99		B0K0145	18-Nov-20	0.251 L	19-Nov-20 22:29	1
PFOA		335-67-1	169	0.746	1.49	1.99		B0K0145	18-Nov-20	0.251 L	19-Nov-20 22:29	1
PFNA		375-95-1	ND	0.746	1.49	1.99		B0K0145	18-Nov-20	0.251 L	19-Nov-20 22:29	1
PFOS		1763-23-1	10.3	0.746	1.49	1.99		B0K0145	18-Nov-20	0.251 L	19-Nov-20 22:29	1
9CI-PF3ONS		756426-58-1	ND	0.746	1.49	1.99		B0K0145	18-Nov-20	0.251 L	19-Nov-20 22:29	1
PFDA		335-76-2	ND	0.746	1.49	1.99		B0K0145	18-Nov-20	0.251 L	19-Nov-20 22:29	1
MeFOSAA		2355-31-9	ND	0.746	1.49	1.99		B0K0145	18-Nov-20	0.251 L	19-Nov-20 22:29	1
EtFOSAA		2991-50-6	ND	0.746	1.49	1.99		B0K0145	18-Nov-20	0.251 L	19-Nov-20 22:29	1
PFUnA		2058-94-8	ND	0.746	1.49	1.99		B0K0145	18-Nov-20	0.251 L	19-Nov-20 22:29	1
PFDoA		307-55-1	ND	0.746	1.49	1.99		B0K0145	18-Nov-20	0.251 L	19-Nov-20 22:29	1
PFTrDA		72629-94-8	ND	0.746	1.49	1.99		B0K0145	18-Nov-20	0.251 L	19-Nov-20 22:29	1
11CI-PF3OUdS		763051-92-9	ND	0.746	1.49	1.99		B0K0145	18-Nov-20	0.251 L	19-Nov-20 22:29	1
PFTeDA		376-06-7	ND	0.746	1.49	1.99		B0K0145	18-Nov-20	0.251 L	19-Nov-20 22:29	1
Labeled Standar	ds	Type	% Recovery		Limits		Qualifiers	Batch	Extracted	Samp Size	Analyzed	Dilution
13C2-PFHxA		SURR	118		70 - 130			B0K0145	18-Nov-20	0.251 L	19-Nov-20 22:29	
13C2-PFDA		SURR	108		70 - 130			B0K0145	18-Nov-20	0.251 L	19-Nov-20 22:29	1
d5-EtFOSAA		SURR	97.1		70 - 130			B0K0145	18-Nov-20	0.251 L	19-Nov-20 22:29	1
13C3-HFPO-DA		SURR	125		70 - 130			B0K0145	18-Nov-20	0.251 L	19-Nov-20 22:29	1

LOD - Limit of Detection LOQ - Limit of quantitation Results reported to the DL.

When reported, PFHxS, PFOA, PFOS, MeFOSAA and EtFOSAA include both linear and branched isomers. Only the linear isomer is reported for all other analytes.

Work Order 2002514 Page 12 of 343



Sample ID: W	I-CV-1RW90P-1	120									EPA Metho	d 537.1
Client Data			2			Labo	oratory Data					
Name:	CH2M Hill		Matrix:	Drin	king Water	Lab S	Sample:	2002514-0	06	Column:	BEH C18	
Project:	9000NVT8		Date Colle	ected: 11-N	ov-20 16:10	Date	Received:	16-Nov-20	0 10:02			
Location:	Drinking Water											
Analyte		CAS Number	Conc. (ng/L)	DL	LOD	LOQ	Qualifiers	Batch	Extracted	Samp Size	Analyzed	Dilution
PFBS		375-73-5	41.8	0.745	1.49	1.99		B0K0145	18-Nov-20	0.252 L	19-Nov-20 22:40	1
PFHxA		307-24-4	61.7	0.745	1.49	1.99		B0K0145	18-Nov-20	0.252 L	19-Nov-20 22:40	1
HFPO-DA		13252-13-6	ND	0.745	1.49	1.99		B0K0145	18-Nov-20	0.252 L	19-Nov-20 22:40	1
PFHpA		375-85-9	17.6	0.745	1.49	1.99		B0K0145	18-Nov-20	0.252 L	19-Nov-20 22:40	1
ADONA		919005-14-4	ND	0.745	1.49	1.99		B0K0145	18-Nov-20	0.252 L	19-Nov-20 22:40	1
PFHxS		355-46-4	189	0.745	1.49	1.99		B0K0145	18-Nov-20	0.252 L	19-Nov-20 22:40	1
PFOA		335-67-1	165	0.745	1.49	1.99		B0K0145	18-Nov-20	0.252 L	19-Nov-20 22:40	1
PFNA		375-95-1	ND	0.745	1.49	1.99		B0K0145	18-Nov-20	0.252 L	19-Nov-20 22:40	1
PFOS		1763-23-1	10.2	0.745	1.49	1.99		B0K0145	18-Nov-20	0.252 L	19-Nov-20 22:40	1
9C1-PF3ONS		756426-58-1	ND	0.745	1.49	1.99		B0K0145	18-Nov-20	0.252 L	19-Nov-20 22:40	1
PFDA		335-76-2	ND	0.745	1.49	1.99		B0K0145	18-Nov-20	0.252 L	19-Nov-20 22:40	1
MeFOSAA		2355-31-9	ND	0.745	1.49	1.99		B0K0145	18-Nov-20	0.252 L	19-Nov-20 22:40	1
EtFOSAA		2991-50-6	ND	0.745	1.49	1.99		B0K0145	18-Nov-20	0.252 L	19-Nov-20 22:40	1
PFUnA		2058-94-8	ND	0.745	1.49	1.99		B0K0145	18-Nov-20	0.252 L	19-Nov-20 22:40	1
PFDoA		307-55-1	ND	0.745	1.49	1.99		B0K0145	18-Nov-20	0.252 L	19-Nov-20 22:40	1
PFTrDA		72629-94-8	ND	0.745	1.49	1.99		B0K0145	18-Nov-20	0.252 L	19-Nov-20 22:40	1
11CI-PF3OUdS		763051-92-9	ND	0.745	1.49	1.99		B0K0145	18-Nov-20	0.252 L	19-Nov-20 22:40	1
PFTeDA		376-06-7	ND	0.745	1.49	1.99		B0K0145	18-Nov-20	0.252 L	19-Nov-20 22:40	1
Labeled Standard	ds	Туре	% Recovery		Limits		Qualifiers	Batch	Extracted	Samp Size	Analyzed	Dilution
13C2-PFHxA		SURR	119		70 - 130			B0K0145	18-Nov-20	0.252 L	19-Nov-20 22:40	1
13C2-PFDA		SURR	106		70 - 130			B0K0145	18-Nov-20	0.252 L	19-Nov-20 22:40	1
d5-EtFOSAA		SURR	102		70 - 130			B0K0145	18-Nov-20	0.252 L	19-Nov-20 22:40	1
13C3-HFPO-DA		SURR	125		70 - 130			B0K0145	18-Nov-20	0.252 L	19-Nov-20 22:40	1

LOD - Limit of Detection LOQ - Limit of quantitation Results reported to the DL.

When reported, PFHxS, PFOA, PFOS, MeFOSAA and EtFOSAA include both linear and branched isomers. Only the linear isomer is reported for all other analytes.



Sample ID: W	I-CV-1FB90-112	0									EPA Metho	d 537.1
Client Data Name: Project: Location:	CH2M Hill 9000NVT8 Drinking Water		Matrix: Date Coll		Drinking Water 11-Nov-20 16:05	Lab	oratory Data Sample: Received:	2002514-0 16-Nov-20		Column:	BEH C18	
Analyte		CAS Number	Conc. (ng/L)	DL	LOD	LOQ	Qualifiers	Batch	Extracted	Samp Size	Analyzed	Dilution
PFBS		375-73-5	ND	0.761	1 1.52	2.03		B0K0145	18-Nov-20	0.246 L	19-Nov-20 22:51	1
PFHxA		307-24-4	ND	0.761	1 1.52	2.03		B0K0145	18-Nov-20	0.246 L	19-Nov-20 22:51	1
HFPO-DA		13252-13-6	ND	0.761	1 1.52	2.03		B0K0145	18-Nov-20	0.246 L	19-Nov-20 22:51	1
PFHpA		375-85-9	ND	0.761	1 1.52	2.03		B0K0145	18-Nov-20	0.246 L	19-Nov-20 22:51	1
ADONA		919005-14-4	ND	0.761	1 1.52	2.03		B0K0145	18-Nov-20	0.246 L	19-Nov-20 22:51	1
PFHxS		355-46-4	ND	0.76	1 1.52	2.03		B0K0145	18-Nov-20	0.246 L	19-Nov-20 22:51	1
PFOA		335-67-1	ND	0.761	1.52	2.03		B0K0145	18-Nov-20	0.246 L	19-Nov-20 22:51	1
PFNA		375-95-1	ND	0.76	1.52	2.03		B0K0145	18-Nov-20	0.246 L	19-Nov-20 22:51	1
PFOS		1763-23-1	ND	0.761	1 1.52	2.03		B0K0145	18-Nov-20	0.246 L	19-Nov-20 22:51	1
9CI-PF3ONS		756426-58-1	ND	0.761	1.52	2.03		B0K0145	18-Nov-20	0.246 L	19-Nov-20 22:51	1
PFDA		335-76-2	ND	0.761	1 1.52	2.03		B0K0145	18-Nov-20	0.246 L	19-Nov-20 22:51	1
MeFOSAA		2355-31-9	ND	0.761	1 1.52	2.03		B0K0145	18-Nov-20	0.246 L	19-Nov-20 22:51	1
EtFOSAA		2991-50-6	ND	0.761	1 1.52	2.03		B0K0145	18-Nov-20	0.246 L	19-Nov-20 22:51	1
PFUnA		2058-94-8	ND	0.761	1 1.52	2.03		B0K0145	18-Nov-20	0.246 L	19-Nov-20 22:51	1
PFDoA		307-55-1	ND	0.761	1 1.52	2.03		B0K0145	18-Nov-20	0.246 L	19-Nov-20 22:51	1
PFTrDA		72629-94-8	ND	0.761	1 1.52	2.03		B0K0145	18-Nov-20	0.246 L	19-Nov-20 22:51	1
11Cl-PF3OUdS		763051-92-9	ND	0.761	1 1.52	2.03		B0K0145	18-Nov-20	0.246 L	19-Nov-20 22:51	1
PFTeDA		376-06-7	ND	0.761	1.52	2.03		B0K0145	18-Nov-20	0.246 L	19-Nov-20 22:51	11
Labeled Standard	ls	Туре	% Recovery		Limits		Qualifiers	Batch	Extracted	Samp Size	Analyzed	Dilution
13C2-PFHxA	Liketic to Table	SURR	110		70 - 130			B0K0145	18-Nov-20	0.246 L	19-Nov-20 22:51	
13C2-PFDA		SURR	97.8		70 - 130			B0K0145	18-Nov-20	0.246 L	19-Nov-20 22:51	
d5-EtFOSAA		SURR	87.7		70 - 130			B0K0145	18-Nov-20	0.246 L	19-Nov-20 22:51	
13C3-HFPO-DA		SURR	114		70 - 130			B0K0145	18-Nov-20	0.246 L	19-Nov-20 22:51	1

LOD - Limit of Detection LOQ - Limit of quantitation Results reported to the DL.

When reported, PFHxS, PFOA, PFOS, MeFOSAA and EtFOSAA include both linear and branched isomers. Only the linear isomer is reported for all other analytes.

Work Order 2002514 Page 14 of 343



Sample ID: W	/I-CV-1RW40-11	20									EPA Metho	d 537.1
Client Data Name: Project: Location:	CH2M Hill 9000NVT8 Drinking Water		Matrix: Date Colle		rinking Water -Nov-20 13:10	Lab S	Sample: Received:	2002514-0 16-Nov-20		Column:	BEH C18	
Analyte	Dinking water	CAS Number	Conc. (ng/L)	DL	LOD	LOQ	Qualifiers	Batch	Extracted	Samp Size	Analyzed	Dilution
PFBS		375-73-5	ND	0.750	1.50	2.00		B0K0145	18-Nov-20	0.250 L	19-Nov-20 23:02	1
PFHxA		307-24-4	ND	0.750	1.50	2.00		B0K0145	18-Nov-20	0.250 L	19-Nov-20 23:02	1
HFPO-DA		13252-13-6	ND	0.750	1.50	2.00		B0K0145	18-Nov-20	0.250 L	19-Nov-20 23:02	1
PFHpA		375-85-9	ND	0.750	1.50	2.00		B0K0145	18-Nov-20	0.250 L	19-Nov-20 23:02	1
ADONA		919005-14-4	ND	0.750	1.50	2.00		B0K0145	18-Nov-20	0.250 L	19-Nov-20 23:02	1
PFHxS		355-46-4	ND	0.750	1.50	2.00		B0K0145	18-Nov-20	0.250 L	19-Nov-20 23:02	1.
PFOA		335-67-1	ND	0.750	1.50	2.00		B0K0145	18-Nov-20	0.250 L	19-Nov-20 23:02	1
PFNA		375-95-1	ND	0.750	1.50	2.00		B0K0145	18-Nov-20	0.250 L	19-Nov-20 23:02	1
PFOS		1763-23-1	ND	0.750	1.50	2.00		B0K0145	18-Nov-20	0.250 L	19-Nov-20 23:02	1
9C1-PF3ONS		756426-58-1	ND	0.750	1.50	2.00		B0K0145	18-Nov-20	0.250 L	19-Nov-20 23:02	1
PFDA		335-76-2	ND	0.750	1.50	2.00		B0K0145	18-Nov-20	0.250 L	19-Nov-20 23:02	1
MeFOSAA		2355-31-9	ND	0.750	1.50	2.00		B0K0145	18-Nov-20	0.250 L	19-Nov-20 23:02	1
EtFOSAA		2991-50-6	ND	0.750	1.50	2.00		B0K0145	18-Nov-20	0.250 L	19-Nov-20 23:02	1
PFUnA		2058-94-8	ND	0.750	1.50	2.00		B0K0145	18-Nov-20	0.250 L	19-Nov-20 23:02	1
PFDoA		307-55-1	ND	0.750	1.50	2.00		B0K0145	18-Nov-20	0.250 L	19-Nov-20 23:02	1
PFTrDA		72629-94-8	ND	0.750	1.50	2.00		B0K0145	18-Nov-20	0.250 L	19-Nov-20 23:02	1
11CI-PF3OUdS		763051-92-9	ND	0.750	1.50	2.00		B0K0145	18-Nov-20	0.250 L	19-Nov-20 23:02	1
PFTeDA		376-06-7	ND	0.750	1.50	2.00		B0K0145	18-Nov-20	0.250 L	19-Nov-20 23:02	1
Labeled Standar	ds	Type	% Recovery		Limits		Qualifiers	Batch	Extracted	Samp Size	Analyzed	Dilution
13C2-PFHxA		SURR	113		70 - 130			B0K0145	18-Nov-20	0.250 L	19-Nov-20 23:02	1
13C2-PFDA		SURR	103		70 - 130			B0K0145	18-Nov-20	0.250 L	19-Nov-20 23:02	1
d5-EtFOSAA		SURR	91.0		70 - 130			B0K0145	18-Nov-20	0.250 L	19-Nov-20 23:02	1
13C3-HFPO-DA		SURR	119		70 - 130			B0K0145	18-Nov-20	0.250 L	19-Nov-20 23:02	1

LOD - Limit of Detection LOQ - Limit of quantitation Results reported to the DL.

When reported, PFHxS, PFOA, PFOS, MeFOSAA and EtFOSAA include both linear and branched isomers. Only the linear isomer is reported for all other analytes.

Work Order 2002514 Page 15 of 343



Sample ID: W	'I-CV-1FB40-112	0									EPA Metho	d 537.1
Client Data Name: Project: Location:	CH2M Hill 9000NVT8 Drinking Water		Matrix: Date Coll		inking Water -Nov-20 13:10	Lab S	oratory Data Sample: Received:	2002514-0 16-Nov-20		Column	BEH C18	
Analyte		CAS Number	Conc. (ng/L)	DL	LOD	LOQ	Qualifiers	Batch	Extracted	Samp Size	Analyzed	Dilution
PFBS		375-73-5	ND	0.727	1.45	1.94		B0K0145	18-Nov-20	0.258 L	19-Nov-20 23:13	1
PFHxA		307-24-4	ND	0.727	1.45	1.94		B0K0145	18-Nov-20	0.258 L	19-Nov-20 23:13	1
HFPO-DA		13252-13-6	ND	0.727	1.45	1.94		B0K0145	18-Nov-20	0.258 L	19-Nov-20 23:13	1
PFHpA		375-85-9	ND	0.727	1.45	1.94		B0K0145	18-Nov-20	0.258 L	19-Nov-20 23:13	1
ADONA		919005-14-4	ND	0.727	1.45	1.94		B0K0145	18-Nov-20	0.258 L	19-Nov-20 23:13	1
PFHxS		355-46-4	ND	0.727	1.45	1.94		B0K0145	18-Nov-20	0.258 L	19-Nov-20 23:13	1
PFOA		335-67-1	ND	0.727	1.45	1.94		B0K0145	18-Nov-20	0.258 L	19-Nov-20 23:13	1
PFNA		375-95-1	ND	0.727	1.45	1.94		B0K0145	18-Nov-20	0.258 L	19-Nov-20 23:13	1
PFOS		1763-23-1	ND	0.727	1.45	1.94		B0K0145	18-Nov-20	0.258 L	19-Nov-20 23:13	1
9Cl-PF3ONS		756426-58-1	ND	0.727	1.45	1.94		B0K0145	18-Nov-20	0.258 L	19-Nov-20 23:13	1
PFDA		335-76-2	ND	0.727	1.45	1.94		B0K0145	18-Nov-20	0.258 L	19-Nov-20 23:13	1
MeFOSAA		2355-31-9	ND	0.727	1.45	1.94		B0K0145	18-Nov-20	0.258 L	19-Nov-20 23:13	1
EtFOSAA		2991-50-6	ND	0.727	1.45	1.94		B0K0145	18-Nov-20	0.258 L	19-Nov-20 23:13	1
PFUnA		2058-94-8	ND	0.727	1.45	1.94		B0K0145	18-Nov-20	0.258 L	19-Nov-20 23:13	1
PFDoA		307-55-1	ND	0.727	1.45	1.94		B0K0145	18-Nov-20	0.258 L	19-Nov-20 23:13	1
PFTrDA		72629-94-8	ND	0.727	1.45	1.94		B0K0145	18-Nov-20	0.258 L	19-Nov-20 23:13	1
11CI-PF3OUdS		763051-92-9	ND	0.727	1.45	1.94		B0K0145	18-Nov-20	0.258 L	19-Nov-20 23:13	1
PFTeDA		376-06-7	ND	0.727	1.45	1.94		B0K0145	18-Nov-20	0.258 L	19-Nov-20 23:13	1
Labeled Standar	ds	Туре	% Recovery		Limits		Qualifiers	Batch	Extracted	Samp Size	Analyzed	Dilution
13C2-PFHxA	TVIS CALL	SURR	113		70 - 130			B0K0145	18-Nov-20	0.258 L	19-Nov-20 23:13	1
13C2-PFDA		SURR	99.2		70 - 130			B0K0145	18-Nov-20	0.258 L	19-Nov-20 23:13	1
d5-EtFOSAA		SURR	95.7		70 - 130			B0K0145	18-Nov-20	0.258 L	19-Nov-20 23:13	1
13C3-HFPO-DA		SURR	118		70 - 130			B0K0145	18-Nov-20	0.258 L	19-Nov-20 23:13	I

LOD - Limit of Detection LOQ - Limit of quantitation Results reported to the DL.

When reported, PFHxS, PFOA, PFOS, MeFOSAA and EtFOSAA include both linear and branched isomers. Only the linear isomer is reported for all other analytes.

Work Order 2002514 Page 16 of 343



DATA VALIDATION SUMMARY REPORT NAS WHIDBEY ISLAND, WASHINGTON

Client: CH2M HILL, Inc., Corvallis, Oregon

SDG: 2002519

Laboratory: Vista Analytical Laboratory, El Dorado Hills, California

Site: NAS Whidbey Island, Residential Wells, CTO-4384, Washington

Date: December 18, 2020

		PFAS	
EDS ID	Client Sample ID	Laboratory Sample ID	Matrix
1	WI-A06-RW14-1120	2002519-01	Water
2	WI-A06-FB14-1120	2002519-02	Water
3	WI-AF-1RW28-1120	2002519-03	Water
3MS	WI-AF-1RW28-1120MS	2002519-03MS	Water
3MSD	WI-AF-1RW28-1120MSD	2002519-03MSD	Water
4	WI-AF-1FB28-1120	2002519-04	Water
5	WI-AF-1RW01-1120	2002519-05	Water
6	WI-AF-1FB01-1120	2002519-06	Water
7	WI-A06-RW05-1120	2002519-07	Water
7MS	WI-A06-RW05-1120MS	2002519-07MS	Water
7MSD	WI-A06-RW05-1120MSD	2002519-07MSD	Water
8	WI-A06-FB05-1120	2002519-08	Water
9	WI-A06-RW03-1120	2002519-09	Water
10	WI-A06-RW03P-1120	2002519-10	Water
11	WI-A06-FB03-1120	2002519-11	Water
12	WI-A06-RW04-1120	2002519-12	Water
13	WI-A06-FB04-1120	2002519-13	Water

A full data validation was performed on the analytical data for seven water samples and six aqueous field blank samples collected on November 12, 2020 by CH2M Hill at the NAS Whidbey Island site in Washington. The samples were analyzed under the EPA Method "Determination of Selected Perfluorinated Alkyl Acids in Drinking Water by Solid Phase Extraction and Liquid Chromatography/Tandem Mass Spectrometry (LC/MS/MS)".

Specific method references are as follows:

Analysis Method References
PFAS USEPA Method 537.1

The data have been validated according to the protocols and quality control (QC) requirements of the analytical method, DoD Final General Data Validation Guidelines, November 2019, and the USEPA Data Review and Validation Guidelines as follows:

- The USEPA "Data Review and Validation Guidelines for Perfluoroalkyl Substances (PFASs) Analyzed Using EPA Method 537," November 2018;
- and the reviewer's professional judgment.

The following data quality indicators were reviewed for this report:

Organics

- Date Completeness, Case Narrative & Custody Documentation
- Holding times
- Liquid Chromatography/Mass Spectrometry (LC/MS) Tuning
- Initial and continuing calibration summaries
- Method blank and field QC blank contamination
- Surrogate Spike recoveries
- Matrix Spike/Matrix Spike Duplicate (MS/MSD) recoveries
- Laboratory Control Sample/Laboratory Control Sample Duplicate (LCS/LCSD) recoveries
- Internal standard area and retention time summary forms
- Target Compound Identification
- Compound Quantitation
- Field Duplicate sample precision

A full (Stage 2B/4) data validation was performed with this review including a recalculation of 100% of the detected results in the samples.

Data Usability Assessment

There were no serious deficiencies of data.

The data are acceptable for the intended purposes. There were no qualifications.

Perfluorinated Alkyl Substances (PFAS)

Data Completeness, Case Narrative & Custody Documentation

• The case narrative and chain-of-custody documentation were included in the data package as required. All criteria were met.

Holding Times

All samples were extracted within 14 days for water samples and analyzed within 28 days.

LC/MS Tuning

• All criteria were met.

Initial Calibration

• All relative standard deviation (%RSD) and/or correlation coefficients criteria were met.

Continuing Calibration

• All percent difference (%D) and RRF criteria were met.

Method Blank

• The method blanks were free of contamination.

Field QC Blank

• Field QC sample results are summarized in the table below.

Blank ID	Compound	Conc.	Qualifier	Affected Samples
WI-A06-FB14-1120	None - ND	ng/L		
WI-AF-1FB28-1120	None - ND			-
WI-AF-1FB01-1120	None - ND			Ti
WI-A06-FB05-1120	None - ND	•	-	5
WI-A06-FB03-1120	None - ND	350		
WI-A06-FB04-1120	None - ND		=	= = = = = = = = = = = = = = = = = = = =

Surrogate Spike Recoveries

• All samples exhibited acceptable surrogate %R values.

Matrix Spike/Matrix Spike Duplicate (MS/MSD) Recoveries

• The MS/MSD samples exhibited acceptable percent recoveries (%R) and RPD values.

Laboratory Control Samples (LCS)

• The LCS samples exhibited acceptable percent recoveries (%R).

Internal Standard (IS) Area Performance

• All internal standards met response and retention time (RT) criteria.

Target Compound Identification

• All mass spectra and quantitation criteria were met.

Compound Quantitation

• All criteria were met.

Field Duplicate Sample Precision

• Field duplicate samples are summarized below. The precision was acceptable.

Compound	WI-A06-RW03-1120 ng/L	WI-A06-RW03P-1120 ng/L	RPD	Qualifier
PFBS	35.2	34.5	2%	None
PFHxA	56.4	54.4	4%	ľ
PFHpA	19.5	19.3	1%	ľ
PFHxS	117	103	13%	
PFOA	37.2	35.1	6%	
PFOS	15.4	15.7	2%	

Please contact the undersigned at (757) 564-0090 if you have any questions or need further information.

Signed:

Many Weaver Dated: 12/21/20

Senior Chemist

Qualifier	Definition
U	The analyte was not detected and was reported as less than the LOD or as defined by the customer. The LOD has been adjusted for any dilution or concentration of the sample.
J	The reported result was an estimated value with an unknown bias.
J+	The result was an estimated quantity, but the result may be biased high.
J-	The result was an estimated quantity, but the result may be biased low.
N	The analysis indicates the presence of an analyte for which there was presumptive evidence to make a "tentative identification."
NJ	The analyte has been "tentatively identified" or "presumptively" as present and the associated numerical value was the estimated concentration in the sample.
UJ	The analyte was not detected and was reported as less than the LOD or as defined by the customer. However, the associated numerical value is approximate.
X	The sample results (including non-detects) were affected by serious deficiencies in the ability to analyze the sample and to meet published method and project quality control criteria. The presence or absence of the analyte cannot be substantiated by the data provided. Acceptance or rejection of the data should be decided by the project team (which should include a project chemist), but exclusion of the data is recommended.



Sample ID: W	'I-A06-RW14-112	0									EPA Metho	d 537.1
Client Data Name: Project:	CH2M Hill 9000NVT8		_		rinking Water 2-Nov-20 11:30	Lab S	oratory Data Sample: Received:	2002519-01 17-Nov-20 10:43		Column	Column: BEH C18	
Location:	Drinking Water	CAS Number	Conc. (ng/L)	DL	LOD	LOQ	Qualifiers	Batch	Extracted	Samp Size	Analyzed	Dilution
Analyte							Quantiters					
PFBS		375-73-5	55.9	0.745	1.49	1.99		B0K0156	19-Nov-20	0.252 L	20-Nov-20 19:43	- 3
PFHxA		307-24-4	65.2	0.745	1.49	1.99		B0K0156	19-Nov-20	0.252 L	20-Nov-20 19:43	
HFPO-DA		13252-13-6	ND	0.745	1.49	1.99		B0K0156	19-Nov-20	0.252 L	20-Nov-20 19:43	
PFHpA		375-85-9	16.7	0.745	1.49	1.99		B0K0156	19-Nov-20	0.252 L	20-Nov-20 19:43	
ADONA		919005-14-4	ND	0.745	1.49	1.99		B0K0156	19-Nov-20	0.252 L	20-Nov-20 19:43	
PFHxS		355-46-4	220	0.745	1.49	1.99		B0K0156	19-Nov-20	0.252 L	20-Nov-20 19:43	
PFOA		335-67-1	24.2	0.745	1.49	1.99		B0K0156	19-Nov-20	0.252 L	20-Nov-20 19:43	
PFNA		375-95-1	ND	0.745	1.49	1.99		B0K0156	19-Nov-20	0.252 L	20-Nov-20 19:43	1
PFOS		1763-23-1	14.4	0.745	1.49	1.99		B0K0156	19-Nov-20	0.252 L	20-Nov-20 19:43	1
9CI-PF3ONS		756426-58-1	ND	0.745	1.49	1.99		B0K0156	19-Nov-20	0.252 L	20-Nov-20 19:43	1
PFDA		335-76-2	ND	0.745	1.49	1.99		B0K0156	19-Nov-20	0.252 L	20-Nov-20 19:43	1
MeFOSAA		2355-31-9	ND	0.745	1.49	1.99		B0K0156	19-Nov-20	0.252 L	20-Nov-20 19:43	1
EtFOSAA		2991-50-6	ND	0.745	1.49	1.99		B0K0156	19-Nov-20	0.252 L	20-Nov-20 19:43	1
PFUnA		2058-94-8	ND	0.745	1.49	1.99		B0K0156	19-Nov-20	0.252 L	20-Nov-20 19:43	10
PFDoA		307-55-1	ND	0.745	1.49	1.99		B0K0156	19-Nov-20	0.252 L	20-Nov-20 19:43	1.
PFTrDA		72629-94-8	ND	0.745	1.49	1.99		B0K0156	19-Nov-20	0.252 L	20-Nov-20 19:43	1
11CI-PF3OUdS		763051-92-9	ND	0.745	1.49	1.99		B0K0156	19-Nov-20	0.252 L	20-Nov-20 19:43	1
PFTeDA		376-06-7	ND	0.745	1.49	1.99		B0K0156	19-Nov-20	0.252 L	20-Nov-20 19:43	1
Labeled Standar	ds	Туре	% Recovery		Limits		Qualifiers	Batch	Extracted	Samp Size	Analyzed	Dilution
13C2-PFHxA		SURR	102		70 - 130			B0K0156	19-Nov-20	0.252 L	20-Nov-20 19:43	1
13C2-PFDA		SURR	110		70 - 130			B0K0156	19-Nov-20	0.252 L	20-Nov-20 19:43	1
d5-EtFOSAA		SURR	89.9		70 - 130			B0K0156	19-Nov-20	0.252 L	20-Nov-20 19:43	1
13C3-HFPO-DA		SURR	98.3		70 - 130			B0K0156	19-Nov-20	0.252 L	20-Nov-20 19:43	1

LOD - Limit of Detection LOQ - Limit of quantitation Results reported to the DL.

When reported, PFHxS, PFOA, PFOS, MeFOSAA and EtFOSAA include both linear and branched isomers. Only the linear isomer is reported for all other analytes.



Sample ID: V	WI-A06-FB14-1120)									EPA Metho	d 537.1
Client Data Name: Project:	CH2M Hill 9000NVT8		Matrix: Date Colle		aking Water Nov-20 11:30	Lab S	oratory Data Sample: Received:	2002519-0 17-Nov-20		Column	BEH C18	
Location:	Drinking Water					Į.						
Analyte		CAS Number	Conc. (ng/L)	DL	LOD	LOQ	Qualifiers	Batch	Extracted	Samp Size	Analyzed	Dilution
PFBS		375-73-5	ND	0.754	1.51	2.01		B0K0156	19-Nov-20	0.249 L	20-Nov-20 19:54	1
PFHxA		307-24-4	ND	0.754	1.51	2.01		B0K0156	19-Nov-20	0.249 L	20-Nov-20 19:54	1
HFPO-DA		13252-13-6	ND	0.754	1.51	2.01		B0K0156	19-Nov-20	0.249 L	20-Nov-20 19:54	1
PFHpA		375-85-9	ND	0.754	1.51	2.01		B0K0156	19-Nov-20	0.249 L	20-Nov-20 19:54	1.
ADONA		919005-14-4	ND	0.754	1.51	2.01		B0K0156	19-Nov-20	0.249 L	20-Nov-20 19:54	1
PFHxS		355-46-4	ND	0.754	1.51	2.01		B0K0156	19-Nov-20	0.249 L	20-Nov-20 19:54	1
PFOA		335-67-1	ND	0.754	1.51	2.01		B0K0156	19-Nov-20	0.249 L	20-Nov-20 19:54	1
PFNA		375-95-1	ND	0.754	1.51	2.01		B0K0156	19-Nov-20	0.249 L	20-Nov-20 19:54	1
PFOS		1763-23-1	ND	0.754	1.51	2.01		B0K0156	19-Nov-20	0.249 L	20-Nov-20 19:54	1
9CI-PF3ONS		756426-58-1	ND	0.754	1.51	2.01		B0K0156	19-Nov-20	0.249 L	20-Nov-20 19:54	1
PFDA		335-76-2	ND	0.754	1.51	2.01		B0K0156	19-Nov-20	0.249 L	20-Nov-20 19:54	1
MeFOSAA		2355-31-9	ND	0.754	1.51	2.01		B0K0156	19-Nov-20	0.249 L	20-Nov-20 19:54	1
EtFOSAA		2991-50-6	ND	0.754	1.51	2.01		B0K0156	19-Nov-20	0.249 L	20-Nov-20 19:54	1
PFUnA		2058-94-8	ND	0.754	1.51	2.01		B0K0156	19-Nov-20	0.249 L	20-Nov-20 19:54	1
PFDoA		307-55-1	ND	0.754	1.51	2.01		B0K0156	19-Nov-20	0.249 L	20-Nov-20 19:54	1
PFTrDA		72629-94-8	ND	0.754	1.51	2.01		B0K0156	19-Nov-20	0.249 L	20-Nov-20 19:54	1
11CI-PF3OUdS		763051-92-9	ND	0.754	1.51	2.01		B0K0156	19-Nov-20	0.249 L	20-Nov-20 19:54	1
PFTeDA		376-06-7	ND	0.754	1.51	2.01		B0K0156	19-Nov-20	0.249 L	20-Nov-20 19:54	1
Labeled Standa	rds	Type	% Recovery		Limits		Qualifiers	Batch	Extracted	Samp Size	Analyzed	Dilution
13C2-PFHxA		SURR	104		70 - 130			B0K0156	19-Nov-20	0.249 L	20-Nov-20 19:54	1
13C2-PFDA		SURR	108		70 - 130			B0K0156	19-Nov-20	0.249 L	20-Nov-20 19:54	1
d5-EtFOSAA		SURR	92.1		70 - 130			B0K0156	19-Nov-20	0.249 L	20-Nov-20 19:54	1
13C3-HFPO-DA		SURR	101		70 - 130			B0K0156	19-Nov-20	0.249 L	20-Nov-20 19:54	1

LOD - Limit of Detection LOQ - Limit of quantitation Results reported to the DL.

When reported, PFHxS, PFOA, PFOS, MeFOSAA and EtFOSAA include both linear and branched isomers. Only the linear isomer is reported for all other analytes.

Work Order 2002519 Page 9 of 301



Sample ID: V	VI-AF-1RW28-112	20									EPA Metho	d 537.1
Client Data Name: Project: Location:	CH2M Hill 9000NVT8 Drinking Water		Matrix: Date Coll		inking Water -Nov-20 12:55	Lab S	oratory Data Sample: Received:	2002519-0 17-Nov-20		Column	BEH C18	
Analyte		CAS Number	Conc. (ng/L)	DL	LOD	LOQ	Qualifiers	Batch	Extracted	Samp Size	Analyzed	Dilution
PFBS		375-73-5	2.72	0.740	1.48	1.97		B0K0156	19-Nov-20	0.253 L	20-Nov-20 20:05	1
PFHxA		307-24-4	5.85	0.740	1.48	1.97		B0K0156	19-Nov-20	0.253 L	20-Nov-20 20:05	1
HFPO-DA		13252-13-6	ND	0.740	1.48	1.97		B0K0156	19-Nov-20	0.253 L	20-Nov-20 20:05	1
PFHpA		375-85-9	3.77	0.740	1.48	1.97		B0K0156	19-Nov-20	0.253 L	20-Nov-20 20:05	1
ADONA		919005-14-4	ND	0.740	1.48	1.97		B0K0156	19-Nov-20	0.253 L	20-Nov-20 20:05	1
PFHxS		355-46-4	9.23	0.740	1.48	1.97		B0K0156	19-Nov-20	0.253 L	20-Nov-20 20:05	1
PFOA		335-67-1	31.4	0.740	1.48	1.97		B0K0156	19-Nov-20	0.253 L	20-Nov-20 20:05	1
PFNA		375-95-1	ND	0.740	1.48	1.97		B0K0156	19-Nov-20	0.253 L	20-Nov-20 20:05	1
PFOS		1763-23-1	0.961	0.740	1.48	1.97	J	B0K0156	19-Nov-20	0.253 L	20-Nov-20 20:05	1
9CI-PF3ONS		756426-58-1	ND	0.740	1.48	1.97		B0K0156	19-Nov-20	0.253 L	20-Nov-20 20:05	1
PFDA		335-76-2	ND	0.740	1.48	1.97		B0K0156	19-Nov-20	0.253 L	20-Nov-20 20:05	1
MeFOSAA		2355-31-9	ND	0.740	1.48	1.97		B0K0156	19-Nov-20	0.253 L	20-Nov-20 20:05	1
EtFOSAA		2991-50-6	ND	0.740	1.48	1.97		B0K0156	19-Nov-20	0.253 L	20-Nov-20 20:05	1
PFUnA		2058-94-8	ND	0.740	1.48	1.97		B0K0156	19-Nov-20	0.253 L	20-Nov-20 20:05	1
PFDoA		307-55-1	ND	0.740	1.48	1.97		B0K0156	19-Nov-20	0.253 L	20-Nov-20 20:05	1
PFTrDA		72629-94-8	ND	0.740	1.48	1.97		B0K0156	19-Nov-20	0.253 L	20-Nov-20 20:05	1
11Cl-PF3OUdS		763051-92-9	ND	0.740	1.48	1.97		B0K0156	19-Nov-20	0.253 L	20-Nov-20 20:05	1
PFTeDA		376-06-7	ND	0.740	1.48	1.97		B0K0156	19-Nov-20	0.253 L	20-Nov-20 20:05	1
Labeled Standa	rds	Type	% Recovery		Limits		Qualifiers	Batch	Extracted	Samp Size	Analyzed	Dilution
13C2-PFHxA		SURR	94.0		70 - 130			B0K0156	19-Nov-20	0.253 L	20-Nov-20 20:05	1
13C2-PFDA		SURR	101		70 - 130			B0K0156	19-Nov-20	0.253 L	20-Nov-20 20:05	1
d5-EtFOSAA		SURR	78.2		70 - 130			B0K0156	19-Nov-20	0.253 L	20-Nov-20 20:05	- 1
13C3-HFPO-DA		SURR	88.4		70 - 130			B0K0156	19-Nov-20	0.253 L	20-Nov-20 20:05	11

LOD - Limit of Detection LOQ - Limit of quantitation Results reported to the DL.



Sample ID: W	I-AF-1FB28-1120)									EPA Metho	d 537.1
Client Data Name: Project: Location:	CH2M Hill 9000NVT8 Drinking Water		Matrix: Date Colle		Orinking Water 12-Nov-20 12:55	Lab S	oratory Data Sample: Received:	2002519-0 17-Nov-20		Column	BEH C18	
Analyte		CAS Number	Conc. (ng/L)	DL	LOD	LOQ	Qualifiers	Batch	Extracted	Samp Size	Analyzed	Dilution
PFBS		375-73-5	ND	0.745	1.49	1.99		B0K0156	19-Nov-20	0.252 L	20-Nov-20 20:16	1
PFHxA		307-24-4	ND	0.745	1.49	1.99		B0K0156	19-Nov-20	0.252 L	20-Nov-20 20:16	1
HFPO-DA		13252-13-6	ND	0.745	1.49	1.99		B0K0156	19-Nov-20	0.252 L	20-Nov-20 20:16	1
PFHpA		375-85-9	ND	0.745	1.49	1.99		B0K0156	19-Nov-20	0.252 L	20-Nov-20 20:16	1
ADONA		919005-14-4	ND	0.745	1.49	1.99		B0K0156	19-Nov-20	0.252 L	20-Nov-20 20:16	1
PFHxS		355-46-4	ND	0.745	1.49	1.99		B0K0156	19-Nov-20	0.252 L	20-Nov-20 20:16	1
PFOA		335-67-1	ND	0.745	1.49	1.99		B0K0156	19-Nov-20	0.252 L	20-Nov-20 20:16	1
PFNA		375-95-1	ND	0.745	1.49	1.99		B0K0156	19-Nov-20	0.252 L	20-Nov-20 20:16	1
PFOS		1763-23-1	ND	0.745	1.49	1.99		B0K0156	19-Nov-20	0.252 L	20-Nov-20 20:16	1
9Cl-PF3ONS		756426-58-1	ND	0.745	1.49	1.99		B0K0156	19-Nov-20	0.252 L	20-Nov-20 20:16	1
PFDA		335-76-2	ND	0.745	1.49	1.99		B0K0156	19-Nov-20	0.252 L	20-Nov-20 20:16	1
MeFOSAA		2355-31-9	ND	0.745	1.49	1.99		B0K0156	19-Nov-20	0.252 L	20-Nov-20 20:16	1
EtFOSAA		2991-50-6	ND	0.745	1.49	1.99		B0K0156	19-Nov-20	0.252 L	20-Nov-20 20:16	1
PFUnA		2058-94-8	ND	0.745	1.49	1.99		B0K0156	19-Nov-20	0.252 L	20-Nov-20 20:16	1
PFDoA		307-55-1	ND	0.745	1.49	1.99		B0K0156	19-Nov-20	0.252 L	20-Nov-20 20:16	1
PFTrDA		72629-94-8	ND	0.745	1.49	1.99		B0K0156	19-Nov-20	0.252 L	20-Nov-20 20:16	1
11Cl-PF3OUdS		763051-92-9	ND	0.745	1.49	1.99		B0K0156	19-Nov-20	0.252 L	20-Nov-20 20:16	1
PFTeDA		376-06-7	ND	0.745	1.49	1.99		B0K0156	19-Nov-20	0.252 L	20-Nov-20 20:16	1
Labeled Standard	ls	Туре	% Recovery		Limits		Qualifiers	Batch	Extracted	Samp Size	Analyzed	Dilution
13C2-PFHxA	1 1 1 1 1 No. 1 No.	SURR	99.0		70 - 130			B0K0156	19-Nov-20	0.252 L	20-Nov-20 20:16	_1
13C2-PFDA		SURR	108		70 - 130			B0K0156	19-Nov-20	0.252 L	20-Nov-20 20:16	i
d5-EtFOSAA		SURR	84.6		70 - 130			B0K0156	19-Nov-20	0.252 L	20-Nov-20 20:16	1
13C3-HFPO-DA		SURR	95.4		70 - 130			B0K0156	19-Nov-20	0.252 L	20-Nov-20 20:16	1

Work Order 2002519

LOD - Limit of Detection LOQ - Limit of quantitation Results reported to the DL.



Sample ID: V	VI-AF-1RW01-112	20									EPA Metho	d 537.1
Client Data Name: Project: Location:	CH2M Hill 9000NVT8		Matrix: Date Colle		nking Water Nov-20 14:20	Lab S	oratory Data Sample: Received:	2002519-0 17-Nov-20	-	Column	: BEH C18	
Analyte	Drinking Water	CAS Number	Conc. (ng/L)	DL	LOD	LOQ	Qualifiers	Batch	Extracted	Samp Size	Analyzed	Dilution
PFBS		375-73-5	ND	0.755	1.51	2.01		B0K0156	19-Nov-20	0.248 L	20-Nov-20 20:27	1
PFHxA		307-24-4	ND	0.755	1.51	2.01		B0K0156	19-Nov-20	0.248 L	20-Nov-20 20:27	
HFPO-DA		13252-13-6	ND	0.755	1.51	2.01		B0K0156	19-Nov-20	0.248 L	20-Nov-20 20:27	
PFHpA		375-85-9	ND	0.755	1.51	2.01		B0K0156	19-Nov-20	0.248 L	20-Nov-20 20:27	1
ADONA		919005-14-4	ND	0.755	1.51	2.01		B0K0156	19-Nov-20	0.248 L	20-Nov-20 20:27	1
PFHxS		355-46-4	ND	0.755	1.51	2.01		B0K0156	19-Nov-20	0.248 L	20-Nov-20 20:27	1
PFOA		335-67-1	ND	0.755	1.51	2.01		B0K0156	19-Nov-20	0.248 L	20-Nov-20 20:27	1
PFNA		375-95-1	ND	0.755	1.51	2.01		B0K0156	19-Nov-20	0.248 L	20-Nov-20 20:27	1
PFOS		1763-23-1	ND	0.755	1.51	2.01		B0K0156	19-Nov-20	0.248 L	20-Nov-20 20:27	1
9CI-PF3ONS		756426-58-1	ND	0.755	1.51	2.01		B0K0156	19-Nov-20	0.248 L	20-Nov-20 20:27	1
PFDA		335-76-2	ND	0.755	1.51	2.01		B0K0156	19-Nov-20	0.248 L	20-Nov-20 20:27	1
MeFOSAA		2355-31-9	ND	0.755	1.51	2.01		B0K0156	19-Nov-20	0.248 L	20-Nov-20 20:27	1
EtFOSAA		2991-50-6	ND	0.755	1.51	2.01		B0K0156	19-Nov-20	0.248 L	20-Nov-20 20:27	1
PFUnA		2058-94-8	ND	0.755	1.51	2.01		B0K0156	19-Nov-20	0.248 L	20-Nov-20 20:27	1
PFDoA		307-55-1	ND	0.755	1.51	2.01		B0K0156		0.248 L	20-Nov-20 20:27	1
PFTrDA		72629-94-8	ND	0.755	1.51	2.01		B0K0156	19-Nov-20	0.248 L	20-Nov-20 20:27	1
11CI-PF3OUdS		763051-92-9	ND	0.755	1.51	2.01		B0K0156	19-Nov-20	0.248 L	20-Nov-20 20:27	1
PFTeDA		376-06-7	ND	0.755	1.51	2.01		B0K0156	19-Nov-20	0.248 L	20-Nov-20 20:27	
Labeled Standa	rds	Туре	% Recovery		Limits		Qualifiers	Batch	Extracted	Samp Size	Analyzed	Dilution
13C2-PFHxA		SURR	92.1		70 - 130			B0K0156	19-Nov-20	0.248 L	20-Nov-20 20:27	1
13C2-PFDA		SURR	103		70 - 130			B0K0156	19-Nov-20	0.248 L	20-Nov-20 20:27	1
d5-EtFOSAA		SURR	86.0		70 - 130			B0K0156	19-Nov-20	0.248 L	20-Nov-20 20:27	
13C3-HFPO-DA		SURR	87.7		70 - 130			B0K0156	19-Nov-20	0.248 L	20-Nov-20 20:27	1

LOD - Limit of Detection LOQ - Limit of quantitation Results reported to the DL.

When reported, PFHxS, PFOA, PFOS, MeFOSAA and EtFOSAA include both linear and branched isomers. Only the linear isomer is reported for all other analytes.

Work Order 2002519 Page 13 of 301



Sample ID: WI	-AF-1FB01-1120)									EPA Metho	d 537.1
Project:	CH2M Hill 9000NVT8 Drinking Water		Matrix: Date Colle		king Water Nov-20 14:20	Lab S	oratory Data Sample: Received:	2002519-0 17-Nov-20		Column	BEH C18	
Analyte		CAS Number	Conc. (ng/L)	DL	LOD	LOQ	Qualifiers	Batch	Extracted	Samp Size	Analyzed	Dilution
PFBS		375-73-5	ND	0.757	1.51	2.02		B0K0156	19-Nov-20	0.248 L	20-Nov-20 20:38	1
PFHxA		307-24-4	ND	0.757	1.51	2.02		B0K0156	19-Nov-20	0.248 L	20-Nov-20 20:38	1
HFPO-DA		13252-13-6	ND	0.757	1.51	2.02		B0K0156	19-Nov-20	0.248 L	20-Nov-20 20:38	1
PFHpA		375-85-9	ND	0.757	1.51	2.02		B0K0156	19-Nov-20	0.248 L	20-Nov-20 20:38	1
ADONA		919005-14-4	ND	0.757	1.51	2.02		B0K0156	19-Nov-20	0.248 L	20-Nov-20 20:38	1
PFHxS		355-46-4	ND	0.757	1.51	2.02		B0K0156	19-Nov-20	0.248 L	20-Nov-20 20:38	1
PFOA		335-67-1	ND	0.757	1.51	2.02		B0K0156	19-Nov-20	0.248 L	20-Nov-20 20:38	1
PFNA		375-95-1	ND	0.757	1.51	2.02		B0K0156	19-Nov-20	0.248 L	20-Nov-20 20:38	1.
PFOS		1763-23-1	ND	0.757	1.51	2.02		B0K0156	19-Nov-20	0.248 L	20-Nov-20 20:38	1
9CI-PF3ONS		756426-58-1	ND	0.757	1.51	2.02		B0K0156	19-Nov-20	0.248 L	20-Nov-20 20:38	1
PFDA		335-76-2	ND	0.757	1.51	2.02		B0K0156	19-Nov-20	0.248 L	20-Nov-20 20:38	1
MeFOSAA		2355-31-9	ND	0.757	1.51	2.02		B0K0156	19-Nov-20	0.248 L	20-Nov-20 20:38	1
EtFOSAA		2991-50-6	ND	0.757	1.51	2.02		B0K0156	19-Nov-20	0.248 L	20-Nov-20 20:38	1
PFUnA		2058-94-8	ND	0.757	1.51	2.02		B0K0156	19-Nov-20	0.248 L	20-Nov-20 20:38	. 1
PFDoA		307-55-1	ND	0.757	1.51	2.02		B0K0156	19-Nov-20	0.248 L	20-Nov-20 20:38	1
PFTrDA		72629-94-8	ND	0.757	1.51	2.02		B0K0156	19-Nov-20	0.248 L	20-Nov-20 20:38	1
11CI-PF3OUdS		763051-92-9	ND	0.757	1.51	2.02		B0K0156	19-Nov-20	0.248 L	20-Nov-20 20:38	1
PFTeDA		376-06-7	ND	0.757	1.51	2.02		B0K0156	19-Nov-20	0.248 L	20-Nov-20 20:38	. 1
Labeled Standard	s	Туре	% Recovery		Limits		Qualifiers	Batch	Extracted	Samp Size	Analyzed	Dilution
13C2-PFHxA		SURR	97.3		70 - 130			B0K0156	19-Nov-20	0.248 L	20-Nov-20 20:38	1
13C2-PFDA		SURR	106		70 - 130			B0K0156	19-Nov-20	0.248 L	20-Nov-20 20:38	
d5-EtFOSAA		SURR	93.7		70 - 130			B0K0156	19-Nov-20	0.248 L	20-Nov-20 20:38	
13C3-HFPO-DA		SURR	91.9		70 - 130			B0K0156	19-Nov-20	0.248 L	20-Nov-20 20:38	1

LOD - Limit of Detection LOQ - Limit of quantitation Results reported to the DL.

When reported, PFHxS, PFOA, PFOS, MeFOSAA and EtFOSAA include both linear and branched isomers. Only the linear isomer is reported for all other analytes.

Work Order 2002519 Page 14 of 301



Sample ID: W	I-A06-RW05-112	0									EPA Metho	d 537.1
Client Data						Labo	oratory Data					
Name:	CH2M Hill		Matrix:	Drin	king Water	Lab	Sample:	2002519-0)7	Column	BEH C18	
Project:	9000NVT8		Date Coll	ected; 12-N	lov-20 15:35	Date	Received:	17-Nov-20	0 10:43			
Location:	Drinking Water											
Analyte		CAS Number	Conc. (ng/L)	DL	LOD	LOQ	Qualifiers	Batch	Extracted	Samp Size	Analyzed	Dilution
PFBS	i and institution	375-73-5	20.6	0.723	1.45	1.93		B0K0156	19-Nov-20	0.259 L	20-Nov-20 20:49	1
PFHxA		307-24-4	45.2	0.723	1.45	1.93		B0K0156	19-Nov-20	0.259 L	20-Nov-20 20:49	1
HFPO-DA		13252-13-6	ND	0.723	1.45	1.93		B0K0156	19-Nov-20	0.259 L	20-Nov-20 20:49	1
PFHpA		375-85-9	15.4	0.723	1.45	1.93		B0K0156	19-Nov-20	0.259 L	20-Nov-20 20:49	1
ADONA		919005-14-4	ND	0.723	1.45	1.93		B0K0156	19-Nov-20	0.259 L	20-Nov-20 20:49	1
PFHxS		355-46-4	170	0.723	1.45	1.93		B0K0156	19-Nov-20	0.259 L	20-Nov-20 20:49	î
PFOA		335-67-1	53.5	0.723	1.45	1.93		B0K0156	19-Nov-20	0.259 L	20-Nov-20 20:49	1
PFNA		375-95-1	1.03	0.723	1.45	1.93	J	B0K0156	19-Nov-20	0.259 L	20-Nov-20 20:49	4
PFOS		1763-23-1	62.3	0.723	1.45	1.93		B0K0156	19-Nov-20	0.259 L	20-Nov-20 20:49	- 1
9CI-PF3ONS		756426-58-1	ND	0.723	1.45	1.93		B0K0156	19-Nov-20	0.259 L	20-Nov-20 20:49	1
PFDA		335-76-2	ND	0.723	1.45	1.93		B0K0156	19-Nov-20	0.259 L	20-Nov-20 20:49	1
MeFOSAA		2355-31-9	ND	0.723	1.45	1.93		B0K0156	19-Nov-20	0.259 L	20-Nov-20 20:49	1
EtFOSAA		2991-50-6	ND	0.723	1.45	1.93		B0K0156	19-Nov-20	0.259 L	20-Nov-20 20:49	1
PFUnA		2058-94-8	ND	0.723	1.45	1.93		B0K0156	19-Nov-20	0.259 L	20-Nov-20 20:49	1
PFDoA		307-55-1	ND	0.723	1.45	1.93		B0K0156	19-Nov-20	0.259 L	20-Nov-20 20:49	1
PFTrDA		72629-94-8	ND	0.723	1.45	1.93		B0K0156	19-Nov-20	0.259 L	20-Nov-20 20:49	1
11Cl-PF3OUdS		763051-92-9	ND	0.723	1.45	1.93		B0K0156	19-Nov-20	0.259 L	20-Nov-20 20:49	1
PFTeDA		376-06-7	ND	0.723	1.45	1.93		B0K0156	19-Nov-20	0.259 L	20-Nov-20 20:49	1
Labeled Standard	s	Type	% Recovery		Limits		Qualifiers	Batch	Extracted	Samp Size	Analyzed	Dilution
13C2-PFHxA		SURR	93.7		70 - 130			B0K0156	19-Nov-20	0.259 L	20-Nov-20 20:49	
13C2-PFDA		SURR	97.5		70 - 130			B0K0156	19-Nov-20	0.259 L	20-Nov-20 20:49	1
d5-EtFOSAA		SURR	74.6		70 - 130			B0K0156	19-Nov-20	0.259 L	20-Nov-20 20:49	1
13C3-HFPO-DA		SURR	89.7		70 - 130			B0K0156	19-Nov-20	0.259 L	20-Nov-20 20:49	1

LOD - Limit of Detection LOQ - Limit of quantitation Results reported to the DL.

When reported, PFHxS, PFOA, PFOS, MeFOSAA and EtFOSAA include both linear and branched isomers. Only the linear isomer is reported for all other analytes.

Work Order 2002519 Page 15 of 301



Sample ID: W	'I-A06-FB05-1120	•									EPA Metho	d 537.1
Client Data Name: Project: Location:	CH2M Hill 9000NVT8 Drinking Water		Matrix: Date Coll		nking Water Nov-20 15:35	Lab S	oratory Data Sample: Received:	2002519-0 17-Nov-20		Column	BEH C18	
Analyte		CAS Number	Conc. (ng/L)	DL	LOD	LOQ	Qualifiers	Batch	Extracted	Samp Size	Analyzed	Dilution
PFBS		375-73-5	ND	0.723	1.45	1.93		B0K0156	19-Nov-20	0.259 L	20-Nov-20 21:00	1
PFHxA		307-24-4	ND	0.723	1.45	1.93		B0K0156	19-Nov-20	0.259 L	20-Nov-20 21:00	1
HFPO-DA		13252-13-6	ND	0.723	1.45	1.93		B0K0156	19-Nov-20	0.259 L	20-Nov-20 21:00	1
PFHpA		375-85-9	ND	0.723	1.45	1.93		B0K0156	19-Nov-20	0.259 L	20-Nov-20 21:00	1
ADONA		919005-14-4	ND	0.723	1.45	1.93		B0K0156	19-Nov-20	0.259 L	20-Nov-20 21:00	1
PFHxS		355-46-4	ND	0.723	1.45	1.93		B0K0156	19-Nov-20	0.259 L	20-Nov-20 21:00	1
PFOA		335-67-1	ND	0.723	1.45	1.93		B0K0156	19-Nov-20	0.259 L	20-Nov-20 21:00	1
PFNA		375-95-1	ND	0.723	1.45	1.93		B0K0156	19-Nov-20	0.259 L	20-Nov-20 21:00	1
PFOS		1763-23-1	ND	0.723	1.45	1.93		B0K0156	19-Nov-20	0.259 L	20-Nov-20 21:00	1
9CI-PF3ONS		756426-58-1	ND	0.723	1.45	1.93		B0K0156	19-Nov-20	0.259 L	20-Nov-20 21:00	1
PFDA		335-76-2	ND	0.723	1.45	1.93		B0K0156	19-Nov-20	0.259 L	20-Nov-20 21:00	1
MeFOSAA		2355-31-9	ND	0.723	1.45	1.93		B0K0156	19-Nov-20	0.259 L	20-Nov-20 21:00	1
EtFOSAA		2991-50-6	ND	0.723	1.45	1.93		B0K0156	19-Nov-20	0.259 L	20-Nov-20 21:00	1
PFUnA		2058-94-8	ND	0.723	1.45	1.93		B0K0156	19-Nov-20	0.259 L	20-Nov-20 21:00	1
PFDoA		307-55-1	ND	0.723	1.45	1.93		B0K0156	19-Nov-20	0.259 L	20-Nov-20 21:00	1
PFTrDA		72629-94-8	ND	0.723	1.45	1.93		B0K0156	19-Nov-20	0.259 L	20-Nov-20 21:00	1
11CI-PF3OUdS		763051-92-9	ND	0.723	1.45	1.93		B0K0156	19-Nov-20	0.259 L	20-Nov-20 21:00	1
PFTeDA		376-06-7	ND	0.723	1.45	1.93		B0K0156	19-Nov-20	0.259 L	20-Nov-20 21:00	1
Labeled Standar	ds	Туре	% Recovery		Limits		Qualifiers	Batch	Extracted	Samp Size	Analyzed	Dilution
13C2-PFHxA		SURR	92.2		70 - 130			B0K0156	19-Nov-20	0.259 L	20-Nov-20 21:00	1
13C2-PFDA		SURR	100		70 - 130			B0K0156	19-Nov-20	0.259 L	20-Nov-20 21:00	1
d5-EtFOSAA		SURR	80.2		70 - 130			B0K0156	19-Nov-20	0.259 L	20-Nov-20 21:00	1
13C3-HFPO-DA		SURR	88.1		70 - 130			B0K0156	19-Nov-20	0.259 L	20-Nov-20 21:00	11

LOD - Limit of Detection LOQ - Limit of quantitation Results reported to the DL.

When reported, PFHxS, PFOA, PFOS, MeFOSAA and EtFOSAA include both linear and branched isomers. Only the linear isomer is reported for all other analytes.

Work Order 2002519 Page 17 of 301



Sample ID: W	/I-A06-RW03-112	0									EPA Metho	d 537.1
Client Data Name: Project:	CH2M Hill 9000NVT8		Matrix: Date Coll		king Water	Lab S	oratory Data Sample: Received:	2002519-0 17-Nov-20		Column	ВЕН С18	
Location:	Drinking Water											
Analyte		CAS Number	Conc. (ng/L)	DL	LOD	LOQ	Qualifiers	Batch	Extracted	Samp Size	Analyzed	Dilution
PFBS		375-73-5	35.2	0.726	1.45	1.94		B0K0156	19-Nov-20	0.258 L	20-Nov-20 21:11	- 1
PFHxA		307-24-4	56.4	0.726	1.45	1.94		B0K0156	19-Nov-20	0.258 L	20-Nov-20 21:11	1
HFPO-DA		13252-13-6	ND	0.726	1.45	1.94		B0K0156	19-Nov-20	0.258 L	20-Nov-20 21:11	1
PFHpA		375-85-9	19.5	0.726	1.45	1.94		B0K0156	19-Nov-20	0.258 L	20-Nov-20 21:11	1
ADONA		919005-14-4	ND	0.726	1.45	1.94		B0K0156	19-Nov-20	0.258 L	20-Nov-20 21:11	1
PFHxS		355-46-4	117	0.726	1.45	1.94		B0K0156	19-Nov-20	0.258 L	20-Nov-20 21:11	1
PFOA		335-67-1	37.2	0.726	1.45	1.94		B0K0156	19-Nov-20	0.258 L	20-Nov-20 21:11	1
PFNA		375-95-1	ND	0.726	1.45	1.94		B0K0156	19-Nov-20	0.258 L	20-Nov-20 21:11	1
PFOS		1763-23-1	15.4	0.726	1.45	1.94		B0K0156	19-Nov-20	0.258 L	20-Nov-20 21:11	1
9Cl-PF3ONS		756426-58-1	ND	0.726	1.45	1.94		B0K0156	19-Nov-20	0.258 L	20-Nov-20 21:11	1
PFDA		335-76-2	ND	0.726	1.45	1.94		B0K0156	19-Nov-20	0.258 L	20-Nov-20 21:11	1
MeFOSAA		2355-31-9	ND	0.726	1.45	1.94		B0K0156	19-Nov-20	0.258 L	20-Nov-20 21:11	1
EtFOSAA		2991-50-6	ND	0.726	1.45	1.94		B0K0156	19-Nov-20	0.258 L	20-Nov-20 21:11	1
PFUnA		2058-94-8	ND	0.726	1.45	1.94		B0K0156	19-Nov-20	0.258 L	20-Nov-20 21:11	1
PFDoA		307-55-1	ND	0.726	1.45	1.94		B0K0156	19-Nov-20	0.258 L	20-Nov-20 21:11	1
PFTrDA		72629-94-8	ND	0.726	1.45	1.94		B0K0156	19-Nov-20	0.258 L	20-Nov-20 21:11	1
11CI-PF3OUdS		763051-92-9	ND	0.726	1.45	1.94		B0K0156	19-Nov-20	0.258 L	20-Nov-20 21:11	1
PFTeDA		376-06-7	ND	0.726	1.45	1.94		B0K0156	19-Nov-20	0.258 L	20-Nov-20 21:11	1
Labeled Standar	ds	Туре	% Recovery		Limits		Qualifiers	Batch	Extracted	Samp Size	Analyzed	Dilution
13C2-PFHxA		SURR	99.9		70 - 130			B0K0156	19-Nov-20	0.258 L	20-Nov-20 21:11	1
13C2-PFDA		SURR	107		70 - 130			B0K0156	19-Nov-20	0.258 L	20-Nov-20 21:11	1
d5-EtFOSAA		SURR	90.7		70 - 130			B0K0156	19-Nov-20	0.258 L	20-Nov-20 21:11	
13C3-HFPO-DA		SURR	95.7		70 - 130			B0K0156	19-Nov-20	0.258 L	20-Nov-20 21:11	1

LOD - Limit of Detection LOQ - Limit of quantitation Results reported to the DL.

When reported, PFHxS, PFOA, PFOS, MeFOSAA and EtFOSAA include both linear and branched isomers. Only the linear isomer is reported for all other analytes.

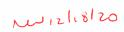
Work Order 2002519 Page 18 of 301



Sample ID: W	I-A06-RW03P-11	120									EPA Metho	d 537.1
Client Data Name: Project: Location:	CH2M Hill 9000NVT8 Drinking Water		Matrix: Date Colle		Drinking Water 12-Nov-20 16:10	Lab	oratory Data Sample: Received:	2002519-1 17-Nov-20		Column	BEH C18	
Analyte	21111111g 114101	CAS Number	Conc. (ng/L)	DL	LOD	LOQ	Qualifiers	Batch	Extracted	Samp Size	Analyzed	Dilution
PFBS		375-73-5	34.5	0.769	9 1.54	2.05		B0K0156	19-Nov-20	0.244 L	20-Nov-20 21:22	1
PFHxA		307-24-4	54.4	0.769	1.54	2.05		B0K0156	19-Nov-20	0.244 L	20-Nov-20 21:22	1
HFPO-DA		13252-13-6	ND	0.769	1.54	2.05		B0K0156	19-Nov-20	0.244 L	20-Nov-20 21:22	1
PFHpA		375-85-9	19.3	0.769	1.54	2.05		B0K0156	19-Nov-20	0.244 L	20-Nov-20 21:22	1
ADONA		919005-14-4	ND	0.769		2.05		B0K0156	19-Nov-20	0.244 L	20-Nov-20 21:22	1
PFHxS		355-46-4	103	0.769	1.54	2.05		B0K0156	19-Nov-20	0.244 L	20-Nov-20 21:22	1
PFOA		335-67-1	35.1	0.769	1.54	2.05		B0K0156	19-Nov-20	0.244 L	20-Nov-20 21:22	1
PFNA		375-95-1	ND	0.769	1.54	2.05		B0K0156	19-Nov-20	0.244 L	20-Nov-20 21:22	1
PFOS		1763-23-1	15.7	0.769	1.54	2.05		B0K0156	19-Nov-20	0.244 L	20-Nov-20 21:22	1
9CI-PF3ONS		756426-58-1	ND	0.769	1.54	2.05		B0K0156	19-Nov-20	0.244 L	20-Nov-20 21:22	1
PFDA		335-76-2	ND	0.769	1.54	2.05		B0K0156	19-Nov-20	0.244 L	20-Nov-20 21:22	1
MeFOSAA		2355-31-9	ND	0.769	1.54	2.05		B0K0156	19-Nov-20	0.244 L	20-Nov-20 21:22	1
EtFOSAA		2991-50-6	ND	0.769	1.54	2.05		B0K0156	19-Nov-20	0.244 L	20-Nov-20 21:22	1
PFUnA		2058-94-8	ND	0.769	1.54	2.05		B0K0156	19-Nov-20	0.244 L	20-Nov-20 21:22	1
PFDoA		307-55-1	ND	0.769	1.54	2.05		B0K0156	19-Nov-20	0.244 L	20-Nov-20 21:22	- 1
PFTrDA		72629-94-8	ND	0.769	1.54	2.05		B0K0156	19-Nov-20	0.244 L	20-Nov-20 21:22	1
11CI-PF3OUdS		763051-92-9	ND	0.769	1.54	2.05		B0K0156	19-Nov-20	0.244 L	20-Nov-20 21:22	1
PFTeDA		376-06-7	ND	0.769	1.54	2.05		B0K0156	19-Nov-20	0.244 L	20-Nov-20 21:22	1
Labeled Standard	s	Туре	% Recovery		Limits		Qualifiers	Batch	Extracted	Samp Size	Analyzed	Dilution
13C2-PFHxA		SURR	93.8		70 - 130			B0K0156	19-Nov-20	0.244 L	20-Nov-20 21:22	
13C2-PFDA		SURR	101		70 - 130			B0K0156	19-Nov-20	0.244 L	20-Nov-20 21:22	1
d5-EtFOSAA		SURR	90.8		70 - 130			B0K0156	19-Nov-20	0.244 L	20-Nov-20 21:22	
13C3-HFPO-DA		SURR	90.2		70 - 130			B0K0156	19-Nov-20	0.244 L	20-Nov-20 21:22	1

LOD - Limit of Detection LOQ - Limit of quantitation Results reported to the DL.

When reported, PFHxS, PFOA, PFOS, MeFOSAA and EtFOSAA include both linear and branched isomers. Only the linear isomer is reported for all other analytes.



Work Order 2002519 Page 19 of 301



Sample ID: W	/I-A06-FB03-1120										EPA Metho	d 537.1
Client Data Name: Project: Location:	CH2M Hill 9000NVT8 Drinking Water		Matrix: Date Colle		rinking Water 2-Nov-20 16:05	Lab S	Sample: Received:	2002519-1 17-Nov-20		Column	BEH C18	
Analyte		CAS Number	Conc. (ng/L)	DL	LOD	LOQ	Qualifiers	Batch	Extracted	Samp Size	Analyzed	Dilution
PFBS		375-73-5	ND	0.745	1.49	1.99		B0K0156	19-Nov-20	0.252 L	21-Nov-20 11:58	1
PFHxA		307-24-4	ND	0.745	1.49	1.99		B0K0156	19-Nov-20	0.252 L	21-Nov-20 11:58	1
HFPO-DA		13252-13-6	ND	0.745	1.49	1.99		B0K0156	19-Nov-20	0.252 L	21-Nov-20 11:58	-1.
PFHpA		375-85-9	ND	0.745	1.49	1.99		B0K0156	19-Nov-20	0.252 L	21-Nov-20 11:58	1
ADONA		919005-14-4	ND	0.745	1.49	1.99		B0K0156	19-Nov-20	0.252 L	21-Nov-20 11:58	1
PFHxS		355-46-4	ND	0.745	1.49	1.99		B0K0156	19-Nov-20	0.252 L	21-Nov-20 11:58	1
PFOA		335-67-1	ND	0.745	1.49	1.99		B0K0156	19-Nov-20	0.252 L	21-Nov-20 11:58	1
PFNA		375-95-1	ND	0.745	1.49	1.99		B0K0156	19-Nov-20	0.252 L	21-Nov-20 11:58	I
PFOS		1763-23-1	ND	0.745	1.49	1.99		B0K0156	19-Nov-20	0.252 L	21-Nov-20 11:58	1
9C1-PF3ONS		756426-58-1	ND	0.745	1.49	1.99		B0K0156	19-Nov-20	0.252 L	21-Nov-20 11:58	1
PFDA		335-76-2	ND	0.745	1.49	1.99		B0K0156	19-Nov-20	0.252 L	21-Nov-20 11:58	1
MeFOSAA		2355-31-9	ND	0.745	1.49	1.99		B0K0156	19-Nov-20	0.252 L	21-Nov-20 11:58	1
EtFOSAA		2991-50-6	ND	0.745	1.49	1.99		B0K0156	19-Nov-20	0.252 L	21-Nov-20 11:58	1
PFUnA		2058-94-8	ND	0.745	1.49	1.99		B0K0156	19-Nov-20	0.252 L	21-Nov-20 11:58	1
PFDoA		307-55-1	ND	0.745	1.49	1.99		B0K0156	19-Nov-20	0.252 L	21-Nov-20 11:58	1
PFTrDA		72629-94-8	ND	0.745	1.49	1.99		B0K0156	19-Nov-20	0.252 L	21-Nov-20 11:58	4
11CI-PF3OUdS		763051-92-9	ND	0.745	1.49	1.99		B0K0156	19-Nov-20	0.252 L	21-Nov-20 11:58	1
PFTeDA		376-06-7	ND	0.745	1.49	1.99		B0K0156	19-Nov-20	0.252 L	21-Nov-20 11:58	
Labeled Standar	ds	Туре	% Recovery		Limits		Qualifiers	Batch	Extracted	Samp Size	Analyzed	Dilution
13C2-PFHxA		SURR	73.7		70 - 130			B0K0156	19-Nov-20	0.252 L	21-Nov-20 11:58	1
13C2-PFDA		SURR	83.1		70 - 130			B0K0156	19-Nov-20	0.252 L	21-Nov-20 11:58	
d5-EtFOSAA		SURR	71.5		70 - 130			B0K0156	19-Nov-20	0.252 L	21-Nov-20 11:58	
13C3-HFPO-DA		SURR	70.7		70 - 130			B0K0156	19-Nov-20	0.252 L	21-Nov-20 11:58	11

DL - Detection Limit LOD - Limit of Detection LOQ - Limit of quantitation

Results reported to the DL.

When reported, PFHxS, PFOA, PFOS, MeFOSAA and EtFOSAA include both linear and branched isomers. Only the linear isomer is reported for all other analytes.

rwi21,8/20

Work Order 2002519 Page 20 of 301



Sample ID: WI	I-A06-RW04-112	80									EPA Metho	d 537.1
Client Data Name: Project: Location:	CH2M Hill 9000NVT8 Drinking Water		Matrix: Date Coll		Drinking Water 12-Nov-20 16:20	Lab	oratory Data Sample: Received:	2002519-1 17-Nov-20	_	Column	BEH C18	
Analyte	<u> </u>	CAS Number	Conc. (ng/L)	DL	LOD	LOQ	Qualifiers	Batch	Extracted	Samp Size	Analyzed	Dilution
PFBS	271	375-73-5	32.5	0.752	2 1.51	2.01		B0K0156	19-Nov-20	0.249 L	20-Nov-20 21:44	1
PFHxA		307-24-4	5.60	0.752	2 1.51	2.01		B0K0156	19-Nov-20	0.249 L	20-Nov-20 21:44	1
HFPO-DA		13252-13-6	ND	0.752	2 1.51	2.01		B0K0156	19-Nov-20	0.249 L	20-Nov-20 21:44	1
PFHpA		375-85-9	3.17	0.752	2 1.51	2.01		B0K0156	19-Nov-20	0.249 L	20-Nov-20 21:44	. 1
ADONA		919005-14-4	ND	0.752	2 1.51	2.01		B0K0156	19-Nov-20	0.249 L	20-Nov-20 21:44	1
PFHxS		355-46-4	75.1	0.752	2 1.51	2.01		B0K0156	19-Nov-20	0.249 L	20-Nov-20 21:44	- 1
PFOA		335-67-1	6.23	0.752	2 1.51	2.01		B0K0156	19-Nov-20	0.249 L	20-Nov-20 21:44	1
PFNA		375-95-1	ND	0.752	2 1.51	2.01		B0K0156	19-Nov-20	0.249 L	20-Nov-20 21:44	1
PFOS		1763-23-1	5.81	0.752	2 1.51	2.01		B0K0156	19-Nov-20	0.249 L	20-Nov-20 21:44	- 1
9CI-PF3ONS		756426-58-1	ND	0.752	2 1.51	2.01		B0K0156	19-Nov-20	0.249 L	20-Nov-20 21:44	- 1
PFDA		335-76-2	ND	0.752	2 1.51	2.01		B0K0156	19-Nov-20	0.249 L	20-Nov-20 21:44	1
MeFOSAA		2355-31-9	ND	0.752	2 1.51	2.01		B0K0156	19-Nov-20	0.249 L	20-Nov-20 21:44	- 1
EtFOSAA		2991-50-6	ND	0.752	2 1.51	2.01		B0K0156	19-Nov-20	0.249 L	20-Nov-20 21:44	1
PFUnA		2058-94-8	ND	0.752	2 1.51	2.01		B0K0156	19-Nov-20	0.249 L	20-Nov-20 21:44	. 1
PFDoA		307-55-1	ND	0.752	2 1.51	2.01		B0K0156	19-Nov-20	0.249 L	20-Nov-20 21:44	1
PFTrDA		72629-94-8	ND	0.752	2 1.51	2.01		B0K0156	19-Nov-20	0.249 L	20-Nov-20 21:44	1
11CI-PF3OUdS		763051-92-9	ND	0.752	2 1.51	2.01		B0K0156	19-Nov-20	0.249 L	20-Nov-20 21:44	1
PFTeDA		376-06-7	ND	0.752	2 1.51	2.01		B0K0156	19-Nov-20	0.249 L	20-Nov-20 21:44	1
Labeled Standard	S	Type	% Recovery		Limits		Qualifiers	Batch	Extracted	Samp Size	Analyzed	Dilution
13C2-PFHxA		SURR	89.3		70 - 130			B0K0156	19-Nov-20	0.249 L	20-Nov-20 21:44	- 1
13C2-PFDA		SURR	92.7		70 - 130			B0K0156	19-Nov-20	0.249 L	20-Nov-20 21:44	1
d5-EtFOSAA		SURR	76.7		70 - 130			B0K0156	19-Nov-20	0.249 L	20-Nov-20 21:44	
13C3-HFPO-DA		SURR	87.8		70 - 130			B0K0156	19-Nov-20	0.249 L	20-Nov-20 21:44	1

LOD - Limit of Detection LOQ - Limit of quantitation Results reported to the DL.

When reported, PFHxS, PFOA, PFOS, MeFOSAA and EtFOSAA include both linear and branched isomers. Only the linear isomer is reported for all other analytes.

Work Order 2002519 Page 21 of 301



Sample ID: W	/I-A06-FB04-1120										EPA Metho	d 537.1
Client Data Name: Project: Location:	CH2M Hill 9000NVT8 Drinking Water		Matrix: Date Coll		Drinking Water 12-Nov-20 16:20	Lab	oratory Data Sample: Received:	2002519-1 17-Nov-20	-	Column	BEH C18	
Analyte	Diffiking water	CAS Number	Conc. (ng/L)	DL	LOD	LOQ	Qualifiers	Batch	Extracted	Samp Size	Analyzed	Dilution
PFBS		375-73-5	ND	0.75	1 1.50	2.00		B0K0156	19-Nov-20	0.250 L	20-Nov-20 21:55	1
PFHxA		307-24-4	ND	0.75		2.00		B0K0156	19-Nov-20	0.250 L	20-Nov-20 21:55	1
HFPO-DA		13252-13-6	ND	0.75		2.00		B0K0156		0.250 L	20-Nov-20 21:55	1
PFHpA		375-85-9	ND	0.75		2.00		B0K0156	19-Nov-20	0.250 L	20-Nov-20 21:55	
ADONA		919005-14-4	ND	0.75	1 1.50	2,00		B0K0156	19-Nov-20	0.250 L	20-Nov-20 21:55	1
PFHxS		355-46-4	ND	0.75		2.00		B0K0156	19-Nov-20	0.250 L	20-Nov-20 21:55	1
PFOA		335-67-1	ND	0.75	1 1.50	2.00		B0K0156	19-Nov-20	0.250 L	20-Nov-20 21:55	1
PFNA		375-95-1	ND	0.75	1 1.50	2.00		B0K0156	19-Nov-20	0.250 L	20-Nov-20 21:55	î
PFOS		1763-23-1	ND	0.75	1 1.50	2.00		B0K0156	19-Nov-20	0.250 L	20-Nov-20 21:55	1_
9CI-PF3ONS		756426-58-1	ND	0.75	1 1.50	2.00		B0K0156	19-Nov-20	0.250 L	20-Nov-20 21:55	1
PFDA		335-76-2	ND	0.75	1 1.50	2.00		B0K0156	19-Nov-20	0.250 L	20-Nov-20 21:55	1
MeFOSAA		2355-31-9	ND	0.751	1.50	2.00		B0K0156	19-Nov-20	0.250 L	20-Nov-20 21:55	1
EtFOSAA		2991-50-6	ND	0.75	1 1.50	2.00		B0K0156	19-Nov-20	0.250 L	20-Nov-20 21:55	1
PFUnA		2058-94-8	ND	0.75	1 1.50	2.00		B0K0156	19-Nov-20	0.250 L	20-Nov-20 21:55	1
PFDoA		307-55-1	ND	0.751	1 1.50	2.00		B0K0156	19-Nov-20	0.250 L	20-Nov-20 21:55	1
PFTrDA		72629-94-8	ND	0.75	1.50	2.00		B0K0156	19-Nov-20	0.250 L	20-Nov-20 21:55	1
11Cl-PF3OUdS		763051-92-9	ND	0.751	1 1.50	2.00		B0K0156	19-Nov-20	0.250 L	20-Nov-20 21:55	1
PFTeDA		376-06-7	ND	0.75	1 1.50	2.00		B0K0156	19-Nov-20	0.250 L	20-Nov-20 21:55	11
Labeled Standar	ds	Type	% Recovery		Limits		Qualifiers	Batch	Extracted	Samp Size	Analyzed	Dilution
13C2-PFHxA		SURR	93.7		70 - 130			B0K0156	19-Nov-20	0.250 L	20-Nov-20 21:55	1
13C2-PFDA		SURR	102		70 - 130			B0K0156	19-Nov-20	0.250 L	20-Nov-20 21:55	1
d5-EtFOSAA		SURR	89.5		70 - 130			B0K0156	19-Nov-20	0.250 L	20-Nov-20 21:55	1
13C3-HFPO-DA		SURR	90.5		70 - 130			B0K0156	19-Nov-20	0.250 L	20-Nov-20 21:55	1

LOD - Limit of Detection LOQ - Limit of quantitation Results reported to the DL.

When reported, PFHxS, PFOA, PFOS, MeFOSAA and EtFOSAA include both linear and branched isomers. Only the linear isomer is reported for all other analytes.

Work Order 2002519 Page 22 of 301



DATA VALIDATION SUMMARY REPORT NAS WHIDBEY ISLAND, WASHINGTON

Client: CH2M HILL, Inc., Corvallis, Oregon

SDG: 2002520

Laboratory: Vista Analytical Laboratory, El Dorado Hills, California

Site: NAS Whidbey Island, Residential Wells, CTO-4384, Washington

Date: December 18, 2020

		PFAS	
EDS ID	Client Sample ID	Laboratory Sample ID	Matrix
1	WI-CV-2RW04-1120	2002520-01	Water
2	WI-CV-2FB04-1120	2002520-02	Water
3	WI-CV-1RW37-1120	2002520-03	Water
4	WI-CV-1FB37-1120	2002520-04	Water
5	WI-CV-3RW07-1120	2002520-05	Water
6	WI-CV-3FB07-1120	2002520-06	Water
7	WI-CV-2RW02-1120	2002520-07	Water
8	WI-CV-2FB02-1120	2002520-08	Water

A full data validation was performed on the analytical data for four water samples and four aqueous field blank samples collected on November 13, 2020 by CH2M Hill at the NAS Whidbey Island site in Washington. The samples were analyzed under the EPA Method "Determination of Selected Perfluorinated Alkyl Acids in Drinking Water by Solid Phase Extraction and Liquid Chromatography/Tandem Mass Spectrometry (LC/MS/MS)".

Specific method references are as follows:

Analysis Method References
PFAS USEPA Method 537.1

The data have been validated according to the protocols and quality control (QC) requirements of the analytical method, DoD Final General Data Validation Guidelines, November 2019, and the USEPA Data Review and Validation Guidelines as follows:

- The USEPA "Data Review and Validation Guidelines for Perfluoroalkyl Substances (PFASs) Analyzed Using EPA Method 537," November 2018;
- and the reviewer's professional judgment.

The following data quality indicators were reviewed for this report:

Organics

- Date Completeness, Case Narrative & Custody Documentation
- Holding times
- Liquid Chromatography/Mass Spectrometry (LC/MS) Tuning
- Initial and continuing calibration summaries
- Method blank and field QC blank contamination
- Surrogate Spike recoveries
- Matrix Spike/Matrix Spike Duplicate (MS/MSD) recoveries
- Laboratory Control Sample/Laboratory Control Sample Duplicate (LCS/LCSD) recoveries
- Internal standard area and retention time summary forms
- Target Compound Identification
- Compound Quantitation
- Field Duplicate sample precision

A full (Stage 2B/4) data validation was performed with this review including a recalculation of 100% of the detected results in the samples.

Data Usability Assessment

There were no serious deficiencies of data.

The data are acceptable for the intended purposes. There were no qualifications.

Perfluorinated Alkyl Substances (PFAS)

Data Completeness, Case Narrative & Custody Documentation

• The case narrative and chain-of-custody documentation were included in the data package as required. All criteria were met.

Holding Times

• All samples were extracted within 14 days for water samples and analyzed within 28 days.

LC/MS Tuning

All criteria were met.

Initial Calibration

• All relative standard deviation (%RSD) and/or correlation coefficients criteria were met.

Continuing Calibration

• All percent difference (%D) and RRF criteria were met.

Method Blank

• The method blanks were free of contamination.

Field QC Blank

Field QC sample results are summarized in the table below.

Blank ID	Compound	Conc. ng/L	Qualifier	Affected Samples
WI-CV-2FB04-1120	None - ND		120	
WI-CV-1FB37-1120	None - ND	3	- 5	<u> </u>
WI-CV-3FB07-1120	None - ND	=	1.	-
WI-CV-2FB02-1120	None - ND	5.	55	

Surrogate Spike Recoveries

• All samples exhibited acceptable surrogate %R values.

Matrix Spike/Matrix Spike Duplicate (MS/MSD) Recoveries

MS/MSD samples were not analyzed.

Laboratory Control Samples (LCS)

• The LCS samples exhibited acceptable percent recoveries (%R).

Internal Standard (IS) Area Performance

• All internal standards met response and retention time (RT) criteria.

Target Compound Identification

All mass spectra and quantitation criteria were met.

Compound Quantitation

All criteria were met.

Field Duplicate Sample Precision

Field duplicate samples were not collected.

Please contact the undersigned at (757) 564-0090 if you have any questions or need further information.

Signed:

Nancy Weaver Dated: 12/21/20

Senior Chemist

Qualifier	Definition
U	The analyte was not detected and was reported as less than the LOD or as defined by the customer. The LOD has been adjusted for any dilution or concentration of the sample.
J	The reported result was an estimated value with an unknown bias.
J+	The result was an estimated quantity, but the result may be biased high.
J-	The result was an estimated quantity, but the result may be biased low.
N	The analysis indicates the presence of an analyte for which there was presumptive evidence to make a "tentative identification."
NJ	The analyte has been "tentatively identified" or "presumptively" as present and the associated numerical value was the estimated concentration in the sample.
UJ	The analyte was not detected and was reported as less than the LOD or as defined by the customer. However, the associated numerical value is approximate.
X	The sample results (including non-detects) were affected by serious deficiencies in the ability to analyze the sample and to meet published method and project quality control criteria. The presence or absence of the analyte cannot be substantiated by the data provided. Acceptance or rejection of the data should be decided by the project team (which should include a project chemist), but exclusion of the data is recommended.



Sample ID: WI	-CV-2RW04-112	20									EPA Metho	d 537.1
Project:	CH2M Hill 9000NVT8 Drinking Water		Matrix: Date Colle		nking Water Nov-20 09:05	Lab S	oratory Data Sample: Received:	2002520-0 17-Nov-20		Column	: BEH C18	
Analyte	-	CAS Number	Conc. (ng/L)	DL	LOD	LOQ	Qualifiers	Batch	Extracted	Samp Size	Analyzed	Dilution
PFBS		375-73-5	17.2	0.764	1.52	2.04		B0K0157	19-Nov-20	0.246 L	20-Nov-20 23:13	1
PFHxA		307-24-4	6.33	0.764	1.52	2.04		B0K0157	19-Nov-20	0.246 L	20-Nov-20 23:13	1
HFPO-DA		13252-13-6	ND	0.764	1.52	2.04		B0K0157	19-Nov-20	0.246 L	20-Nov-20 23:13	1
PFHpA		375-85-9	2.95	0.764	1.52	2.04		B0K0157	19-Nov-20	0.246 L	20-Nov-20 23:13	1
ADONA		919005-14-4	ND	0.764	1.52	2.04		B0K0157	19-Nov-20	0.246 L	20-Nov-20 23:13	1
PFHxS		355-46-4	21.7	0.764	1.52	2.04		B0K0157	19-Nov-20	0.246 L	20-Nov-20 23:13	1
PFOA		335-67-1	10.8	0.764	1.52	2.04		B0K0157	19-Nov-20	0.246 L	20-Nov-20 23:13	1
PFNA		375-95-1	ND	0.764	1.52	2.04		B0K0157	19-Nov-20	0.246 L	20-Nov-20 23:13	1
PFOS		1763-23-1	21.6	0.764	1.52	2.04		B0K0157	19-Nov-20	0.246 L	20-Nov-20 23:13	1
9CI-PF3ONS		756426-58-1	ND	0.764	1.52	2.04		B0K0157	19-Nov-20	0.246 L	20-Nov-20 23:13	1
PFDA		335-76-2	ND	0.764	1.52	2.04		B0K0157	19-Nov-20	0.246 L	20-Nov-20 23:13	1
MeFOSAA		2355-31-9	ND	0.764	1.52	2.04		B0K0157	19-Nov-20	0.246 L	20-Nov-20 23:13	1
EtFOSAA		2991-50-6	ND	0.764	1.52	2.04		B0K0157	19-Nov-20	0.246 L	20-Nov-20 23:13	1
PFUnA		2058-94-8	ND	0.764	1.52	2.04		B0K0157	19-Nov-20	0.246 L	20-Nov-20 23:13	1
PFDoA		307-55-1	ND	0.764	1.52	2.04		B0K0157	19-Nov-20	0.246 L	20-Nov-20 23:13	1
PFTrDA		72629-94-8	ND	0.764	1.52	2.04		B0K0157	19-Nov-20	0.246 L	20-Nov-20 23:13	1
11Cl-PF3OUdS		763051-92-9	ND	0.764	1.52	2.04		B0K0157	19-Nov-20	0.246 L	20-Nov-20 23:13	1
PFTeDA		376-06-7	ND	0.764	1.52	2.04		B0K0157	19-Nov-20	0.246 L	20-Nov-20 23:13	1
Labeled Standards	S	Туре	% Recovery		Limits		Qualifiers	Batch	Extracted	Samp Size	Analyzed	Dilution
13C2-PFHxA		SURR	98.8		70 - 130			B0K0157	19-Nov-20	0.246 L	20-Nov-20 23:13	1
13C2-PFDA		SURR	111		70 - 130			B0K0157	19-Nov-20	0.246 L	20-Nov-20 23:13	1
d5-EtFOSAA		SURR	95.2		70 - 130			B0K0157	19-Nov-20	0.246 L	20-Nov-20 23:13	1
13C3-HFPO-DA		SURR	97.4		70 - 130			B0K0157	19-Nov-20	0.246 L	20-Nov-20 23:13	1

LOD - Limit of Detection LOQ - Limit of quantitation Results reported to the DL.



Sample ID: V	VI-CV-2FB04-112	0									EPA Metho	d 537.1
Client Data						Lab	oratory Data					
Name:	CH2M Hill		Matrix:	D	rinking Water	Lab	Sample:	2002520-0)2	Column	BEH C18	
Project:	9000NVT8		Date Colle	ected: 1	3-Nov-20 09:05	Date	e Received:	17-Nov-20	0 10:43		5511 515	
Location:	Drinking Water											
Analyte		CAS Number	Conc. (ng/L)	DL	LOD	LOQ	Qualifiers	Batch	Extracted	Samp Size	Analyzed	Dilution
PFBS		375-73-5	ND	0.755	1.51	2.01		B0K0157	19-Nov-20	0.248 L	20-Nov-20 23:24	1
PFHxA		307-24-4	ND	0.755	1.51	2.01		B0K0157	19-Nov-20	0.248 L	20-Nov-20 23:24	1
HFPO-DA		13252-13-6	ND	0.755	1.51	2.01		B0K0157	19-Nov-20	0.248 L	20-Nov-20 23:24	1
PFHpA		375-85-9	ND	0.755	1.51	2.01		B0K0157	19-Nov-20	0.248 L	20-Nov-20 23:24	1
ADONA		919005-14-4	ND	0.755	1.51	2.01		B0K0157	19-Nov-20	0.248 L	20-Nov-20 23:24	1
PFHxS		355-46-4	ND	0.755	1.51	2.01		B0K0157	19-Nov-20	0.248 L	20-Nov-20 23:24	î
PFOA		335-67-1	ND	0.755	1.51	2.01		B0K0157	19-Nov-20	0.248 L	20-Nov-20 23:24	1
PFNA		375-95-1	ND	0.755	1.51	2.01		B0K0157	19-Nov-20	0.248 L	20-Nov-20 23:24	1
PFOS		1763-23-1	ND	0.755	1.51	2.01		B0K0157	19-Nov-20	0.248 L	20-Nov-20 23:24	1
9Cl-PF3ONS		756426-58-1	ND	0.755	1.51	2.01		B0K0157	19-Nov-20	0.248 L	20-Nov-20 23:24	1
PFDA		335-76-2	ND	0.755	1.51	2.01		B0K0157	19-Nov-20	0.248 L	20-Nov-20 23:24	1
MeFOSAA		2355-31-9	ND	0.755	1.51	2.01		B0K0157	19-Nov-20	0.248 L	20-Nov-20 23:24	1
EtFOSAA		2991-50-6	ND	0.755	1.51	2.01		B0K0157	19-Nov-20	0.248 L	20-Nov-20 23:24	1
PFUnA		2058-94-8	ND	0.755	1.51	2.01		B0K0157	19-Nov-20	0.248 L	20-Nov-20 23:24	1
PFDoA		307-55-1	ND	0.755	1.51	2.01		B0K0157	19-Nov-20	0.248 L	20-Nov-20 23:24	1
PFTrDA		72629-94-8	ND	0.755	1.51	2.01		B0K0157	19-Nov-20	0.248 L	20-Nov-20 23:24	1
11CI-PF3OUdS		763051-92-9	ND	0.755	1.51	2.01		B0K0157	19-Nov-20	0.248 L	20-Nov-20 23:24	1
PFTeDA		376-06-7	ND	0.755	1.51	2.01		B0K0157	19-Nov-20	0.248 L	20-Nov-20 23:24	1
Labeled Standa	rds	Туре	% Recovery		Limits		Qualifiers	Batch	Extracted	Samp Size	Analyzed	Dilution
13C2-PFHxA		SURR	101		70 - 130			B0K0157	19-Nov-20	0.248 L	20-Nov-20 23:24	1
13C2-PFDA		SURR	117		70 - 130			B0K0157	19-Nov-20	0.248 L	20-Nov-20 23:24	1
d5-EtFOSAA		SURR	93.3		70 - 130			B0K0157	19-Nov-20	0.248 L	20-Nov-20 23:24	1
13C3-HFPO-DA		SURR	97.4		70 - 130			B0K0157	19-Nov-20	0.248 L	20-Nov-20 23:24	1

LOD - Limit of Detection LOQ - Limit of quantitation Results reported to the DL.

When reported, PFHxS, PFOA, PFOS, MeFOSAA and EtFOSAA include both linear and branched isomers. Only the linear isomer is reported for all other analytes.

Work Order 2002520 Page 9 of 252



Sample ID: W	/I-CV-1RW37-11	20									EPA Metho	d 537.1
Client Data						Labo	oratory Data					
Name:	CH2M Hill		Matrix:	Dri	nking Water	Lab S	Sample:	2002520-0)3	Column	BEH C18	
Project:	9000NVT8		Date Coll	ected: 13-	Nov-20 10:15	Date	Received:	17-Nov-20	0 10:43			
Location:	Drinking Water											
Analyte		CAS Number	Conc. (ng/L)	DL	LOD	LOQ	Qualifiers	Batch	Extracted	Samp Size	Analyzed	Dilution
PFBS		375-73-5	ND	0.750	1.50	2.00		B0K0157	19-Nov-20	0.250 L	20-Nov-20 23:35	1
PFHxA		307-24-4	ND	0.750	1.50	2.00		B0K0157	19-Nov-20	0.250 L	20-Nov-20 23:35	1
HFPO-DA		13252-13-6	ND	0.750	1.50	2.00		B0K0157	19-Nov-20	0.250 L	20-Nov-20 23:35	1
PFHpA		375-85-9	ND	0.750	1.50	2.00		B0K0157	19-Nov-20	0.250 L	20-Nov-20 23:35	1
ADONA		919005-14-4	ND	0.750	1.50	2.00		B0K0157	19-Nov-20	0.250 L	20-Nov-20 23:35	1
PFHxS		355-46-4	ND	0.750	1.50	2.00		B0K0157	19-Nov-20	0.250 L	20-Nov-20 23:35	1
PFOA		335-67-1	ND	0.750	1.50	2.00		B0K0157	19-Nov-20	0.250 L	20-Nov-20 23:35	1
PFNA		375-95-1	ND	0.750	1.50	2.00		B0K0157	19-Nov-20	0.250 L	20-Nov-20 23:35	1
PFOS		1763-23-1	ND	0.750	1.50	2.00		B0K0157	19-Nov-20	0.250 L	20-Nov-20 23:35	1
9Cl-PF3ONS		756426-58-1	ND	0.750	1.50	2.00		B0K0157	19-Nov-20	0.250 L	20-Nov-20 23:35	1
PFDA		335-76-2	ND	0.750	1.50	2.00		B0K0157	19-Nov-20	0.250 L	20-Nov-20 23:35	1
MeFOSAA		2355-31-9	ND	0.750	1.50	2.00		B0K0157	19-Nov-20	0.250 L	20-Nov-20 23:35	1
EtFOSAA		2991-50-6	ND	0.750	1.50	2.00		B0K0157	19-Nov-20	0.250 L	20-Nov-20 23:35	1
PFUnA		2058-94-8	ND	0.750	1.50	2.00		B0K0157	19-Nov-20	0.250 L	20-Nov-20 23:35	1
PFDoA		307-55-1	ND	0.750	1.50	2.00		B0K0157	19-Nov-20	0.250 L	20-Nov-20 23:35	1
PFTrDA		72629-94-8	ND	0.750	1.50	2.00		B0K0157	19-Nov-20	0.250 L	20-Nov-20 23:35	1
11Cl-PF3OUdS		763051-92-9	ND	0.750	1.50	2.00		B0K0157	19-Nov-20	0.250 L	20-Nov-20 23:35	1
PFTeDA		376-06-7	ND	0.750	1.50	2.00		B0K0157	19-Nov-20	0.250 L	20-Nov-20 23:35	1
Labeled Standar	ds	Type	% Recovery		Limits		Qualifiers	Batch	Extracted	Samp Size	Analyzed	Dilution
13C2-PFHxA		SURR	98.0		70 - 130			B0K0157	19-Nov-20	0.250 L	20-Nov-20 23:35	1
13C2-PFDA		SURR	106		70 - 130			B0K0157	19-Nov-20	0.250 L	20-Nov-20 23:35	1
d5-EtFOSAA		SURR	86.3		70 - 130			B0K0157	19-Nov-20	0.250 L	20-Nov-20 23:35	1
13C3-HFPO-DA		SURR	95.3		70 - 130			B0K0157	19-Nov-20	0.250 L	20-Nov-20 23:35	1

LOD - Limit of Detection LOQ - Limit of quantitation Results reported to the DL.

When reported, PFHxS, PFOA, PFOS, MeFOSAA and EtFOSAA include both linear and branched isomers. Only the linear isomer is reported for all other analytes.

Work Order 2002520 Page 10 of 252



Sample ID: W	I-CV-1FB37-1120										EPA Metho	d 537.1
Client Data Name: Project: Location:	CH2M Hill 9000NVT8 Drinking Water		Matrix: Date Colle		nking Water Nov-20 10:15	Lab S	Dratory Data Sample: Received:	2002520-0 17-Nov-20		Column	: BEH C18	
Analyte		CAS Number	Conc. (ng/L)	DL	LOD	LOQ	Qualifiers	Batch	Extracted	Samp Size	Analyzed	Dilution
PFBS		375-73-5	ND	0.752	1.51	2.00		B0K0157	19-Nov-20	0.249 L	21-Nov-20 12:20	1
PFHxA		307-24-4	ND	0.752	1.51	2.00		B0K0157	19-Nov-20	0.249 L	21-Nov-20 12:20	1
HFPO-DA		13252-13-6	ND	0.752	1.51	2.00		B0K0157	19-Nov-20	0.249 L	21-Nov-20 12:20	1
PFHpA		375-85-9	ND	0.752	1.51	2.00		B0K0157	19-Nov-20	0.249 L	21-Nov-20 12:20	1
ADONA		919005-14-4	ND	0.752	1.51	2.00		B0K0157	19-Nov-20	0.249 L	21-Nov-20 12:20	1
PFHxS		355-46-4	ND	0.752	1.51	2.00		B0K0157	19-Nov-20	0.249 L	21-Nov-20 12:20	1
PFOA		335-67-1	ND	0.752	1.51	2.00		B0K0157	19-Nov-20	0.249 L	21-Nov-20 12:20	1
PFNA		375-95-1	ND	0.752	1.51	2.00		B0K0157	19-Nov-20	0.249 L	21-Nov-20 12:20	4
PFOS		1763-23-1	ND	0.752	1.51	2.00		B0K0157	19-Nov-20	0.249 L	21-Nov-20 12:20	1
9CI-PF3ONS		756426-58-1	ND	0.752	1.51	2.00		B0K0157	19-Nov-20	0.249 L	21-Nov-20 12:20	1
PFDA		335-76-2	ND	0.752	1.51	2.00		B0K0157	19-Nov-20	0.249 L	21-Nov-20 12:20	1
MeFOSAA		2355-31-9	ND	0.752	1.51	2.00		B0K0157	19-Nov-20	0.249 L	21-Nov-20 12:20	1
EtFOSAA		2991-50-6	ND	0.752	1.51	2.00		B0K0157	19-Nov-20	0.249 L	21-Nov-20 12:20	1
PFUnA		2058-94-8	ND	0.752	1.51	2.00		B0K0157	19-Nov-20	0.249 L	21-Nov-20 12:20	1
PFDoA		307-55-1	ND	0.752	1.51	2.00		B0K0157	19-Nov-20	0.249 L	21-Nov-20 12:20	1
PFTrDA		72629-94-8	ND	0.752	1.51	2.00		B0K0157	19-Nov-20	0.249 L	21-Nov-20 12:20	1
11Cl-PF3OUdS		763051-92-9	ND	0.752	1.51	2.00		B0K0157	19-Nov-20	0.249 L	21-Nov-20 12:20	1
PFTeDA		376-06-7	ND	0.752	1.51	2.00		B0K0157	19-Nov-20	0.249 L	21-Nov-20 12:20	1
Labeled Standard	s	Туре	% Recovery		Limits		Qualifiers	Batch	Extracted	Samp Size	Analyzed	Dilution
13C2-PFHxA		SURR	95.1		70 - 130			B0K0157	19-Nov-20	0.249 L	21-Nov-20 12:20	1
13C2-PFDA		SURR	105		70 - 130			B0K0157	19-Nov-20	0.249 L	21-Nov-20 12:20	1
d5-EtFOSAA		SURR	96.1		70 - 130			B0K0157	19-Nov-20	0.249 L	21-Nov-20 12:20	1
13C3-HFPO-DA		SURR	89.7		70 - 130			B0K0157	19-Nov-20	0.249 L	21-Nov-20 12:20	1

LOD - Limit of Detection LOQ - Limit of quantitation Results reported to the DL.

When reported, PFHxS, PFOA, PFOS, MeFOSAA and EtFOSAA include both linear and branched isomers. Only the linear isomer is reported for all other analytes.

Work Order 2002520 Page 11 of 252



Sample ID: W	I-CV-3RW07-11	20									EPA Metho	d 537.1
Client Data							oratory Data					
Name:	CH2M Hill		Matrix:		king Water		Sample:	2002520-0		Column	BEH C18	
Project:	9000NVT8		Date Colle	ected: 13-N	lov-20 11:15	Date	Received:	17-Nov-20	0 10:43			
Location:	Drinking Water											
Analyte		CAS Number	Conc. (ng/L)	ÐL	LOD	LOQ	Qualifiers	Batch	Extracted	Samp Size	Analyzed	Dilution
PFBS	WITH THE RESERVE	375-73-5	ND	0.761	1.52	2.03		B0K0157	19-Nov-20	0.246 L	21-Nov-20 12:31	1
PFHxA		307-24-4	ND	0.761	1.52	2.03		B0K0157	19-Nov-20	0.246 L	21-Nov-20 12:31	1
HFPO-DA		13252-13-6	ND	0.761	1.52	2.03		B0K0157	19-Nov-20	0.246 L	21-Nov-20 12:31	1
PFHpA		375-85-9	ND	0.761	1.52	2.03		B0K0157	19-Nov-20	0.246 L	21-Nov-20 12:31	1
ADONA		919005-14-4	ND	0.761	1.52	2.03		B0K0157	19-Nov-20	0.246 L	21-Nov-20 12:31	1
PFHxS		355-46-4	ND	0.761	1.52	2.03		B0K0157	19-Nov-20	0.246 L	21-Nov-20 12:31	1
PFOA		335-67-1	ND	0.761	1.52	2.03		B0K0157	19-Nov-20	0.246 L	21-Nov-20 12:31	1
PFNA		375-95-1	ND	0.761	1.52	2.03		B0K0157	19-Nov-20	0.246 L	21-Nov-20 12:31	1
PFOS		1763-23-1	ND	0.761	1.52	2.03		B0K0157	19-Nov-20	0.246 L	21-Nov-20 12:31	1
9C1-PF3ONS		756426-58-1	ND	0.761	1.52	2.03		B0K0157	19-Nov-20	0.246 L	21-Nov-20 12:31	1
PFDA		335-76-2	ND	0.761	1.52	2.03		B0K0157	19-Nov-20	0.246 L	21-Nov-20 12:31	1
MeFOSAA		2355-31-9	ND	0.761	1.52	2.03		B0K0157	19-Nov-20	0.246 L	21-Nov-20 12:31	1
EtFOSAA		2991-50-6	ND	0.761	1.52	2.03		B0K0157	19-Nov-20	0.246 L	21-Nov-20 12:31	1
PFUnA		2058-94-8	ND	0.761	1.52	2.03		B0K0157	19-Nov-20	0.246 L	21-Nov-20 12:31	1
PFDoA		307-55-1	ND	0.761	1.52	2.03		B0K0157	19-Nov-20	0.246 L	21-Nov-20 12:31	1
PFT _T DA		72629-94-8	ND	0.761	1.52	2.03		B0K0157	19-Nov-20	0.246 L	21-Nov-20 12:31	1
11CI-PF3OUdS		763051-92-9	ND	0.761	1.52	2.03		B0K0157	19-Nov-20	0.246 L	21-Nov-20 12:31	- 1
PFTeDA		376-06-7	ND	0.761	1.52	2.03		B0K0157	19-Nov-20	0.246 L	21-Nov-20 12:31	11
Labeled Standard	is	Туре	% Recovery		Limits		Qualifiers	Batch	Extracted	Samp Size	Analyzed	Dilution
13C2-PFHxA		SURR	97.5		70 - 130			B0K0157	19-Nov-20	0.246 L	21-Nov-20 12:31	
13C2-PFDA		SURR	105		70 - 130			B0K0157	19-Nov-20	0.246 L	21-Nov-20 12:31	1
d5-EtFOSAA		SURR	84.8		70 - 130			B0K0157	19-Nov-20	0.246 L	21-Nov-20 12:31	
13C3-HFPO-DA		SURR	94.6		70 - 130			B0K0157	19-Nov-20	0.246 L	21-Nov-20 12:31	1

LOD - Limit of Detection LOQ - Limit of quantitation Results reported to the DL.



Sample ID: V	VI-CV-3FB07-112	0									EPA Metho	d 537.1
Client Data Name: Project: Location:	CH2M Hill 9000NVT8 Drinking Water		Matrix: Date Coll		inking Water -Nov-20 11:15	Lab	oratory Data Sample: Received:	2002520-0 17-Nov-20		Column	BEH C18	
Analyte		CAS Number	Conc. (ng/L)	DL	LOD	LOQ	Qualifiers	Batch	Extracted	Samp Size	Analyzed	Dilution
PFBS		375-73-5	ND	0.720	1.44	1.92		B0K0157	19-Nov-20	0.260 L	21-Nov-20 12:42	1
PFHxA		307-24-4	ND	0.720	1.44	1.92		B0K0157	19-Nov-20	0.260 L	21-Nov-20 12:42	1
HFPO-DA		13252-13-6	ND	0.720	1.44	1.92		B0K0157	19-Nov-20	0.260 L	21-Nov-20 12:42	1.
PFHpA		375-85-9	ND	0.720	1.44	1.92		B0K0157	19-Nov-20	0.260 L	21-Nov-20 12:42	1
ADONA		919005-14-4	ND	0.720	1.44	1.92		B0K0157	19-Nov-20	0.260 L	21-Nov-20 12:42	1
PFHxS		355-46-4	ND	0.720	1.44	1.92		B0K0157	19-Nov-20	0.260 L	21-Nov-20 12:42	1
PFOA		335-67-1	ND	0.720	1.44	1.92		B0K0157	19-Nov-20	0.260 L	21-Nov-20 12:42	1
PFNA		375-95-1	ND	0.720	1.44	1.92		B0K0157	19-Nov-20	0.260 L	21-Nov-20 12:42	1
PFOS		1763-23-1	ND	0.720	1.44	1.92		B0K0157	19-Nov-20	0.260 L	21-Nov-20 12:42	1
9CI-PF3ONS		756426-58-1	ND	0.720	1.44	1.92		B0K0157	19-Nov-20	0.260 L	21-Nov-20 12:42	1
PFDA		335-76-2	ND	0.720	1.44	1.92		B0K0157	19-Nov-20	0.260 L	21-Nov-20 12:42	1
MeFOSAA		2355-31-9	ND	0.720	1.44	1.92		B0K0157	19-Nov-20	0.260 L	21-Nov-20 12:42	1
EtFOSAA		2991-50-6	ND	0.720	1.44	1.92		B0K0157	19-Nov-20	0.260 L	21-Nov-20 12:42	1
PFUnA		2058-94-8	ND	0.720	1.44	1.92		B0K0157	19-Nov-20	0.260 L	21-Nov-20 12:42	1
PFDoA		307-55-1	ND	0.720	1.44	1.92		B0K0157	19-Nov-20	0.260 L	21-Nov-20 12:42	1
PFTrDA		72629-94-8	ND	0.720	1.44	1.92		B0K0157	19-Nov-20	0.260 L	21-Nov-20 12:42	. 1
11CI-PF3OUdS		763051-92-9	ND	0.720	1.44	1.92		B0K0157	19-Nov-20	0.260 L	21-Nov-20 12:42	1
PFTeDA		376-06-7	ND	0.720	1.44	1.92		B0K0157	19-Nov-20	0.260 L	21-Nov-20 12:42	1
Labeled Standar	rds	Type	% Recovery		Limits		Qualifiers	Batch	Extracted	Samp Size	Analyzed	Dilution
13C2-PFHxA		SURR	97.0		70 - 130			B0K0157	19-Nov-20	0.260 L	21-Nov-20 12:42	Î
13C2-PFDA		SURE	106		70 - 130			B0K0157	19-Nov-20	0.260 L	21-Nov-20 12:42	1
d5-EtFOSAA		SURR	95.8		70 - 130			B0K0157	19-Nov-20	0.260 L	21-Nov-20 12:42	1
13C3-HFPO-DA		SURR	93.2		70 - 130			B0K0157	19-Nov-20	0.260 L	21-Nov-20 12:42	. 1

LOD - Limit of Detection LOQ - Limit of quantitation Results reported to the DL.

When reported, PFHxS, PFOA, PFOS, MeFOSAA and EtFOSAA include both linear and branched isomers. Only the linear isomer is reported for all other analytes.

Work Order 2002520 Page 13 of 252



Sample ID: W	VI-CV-2RW02-11	20									EPA Metho	d 537.1
Client Data						Labo	oratory Data					
Name:	CH2M Hill		Matrix:	Dr	inking Water	Lab S	Sample:	2002520-0	07	Column	: BEH C18	
Project:	9000NVT8		Date Coll		-Nov-20 14:20		Received:	17-Nov-20	0 10:43		. Den ere	
Location:	Drinking Water											
Analyte		CAS Number	Conc. (ng/L)	DL	LOD	LOQ	Qualifiers	Batch	Extracted	Samp Size	Analyzed	Dilution
PFBS		375-73-5	19.8	0.761	1.52	2.03		B0K0157	19-Nov-20	0.246 L	21-Nov-20 00:19	1
PFHxA		307-24-4	78.9	0.761	1.52	2.03		B0K0157	19-Nov-20	0.246 L	21-Nov-20 00:19	1
HFPO-DA		13252-13-6	ND	0.761	1.52	2.03		B0K0157	19-Nov-20	0.246 L	21-Nov-20 00:19	1
PFHpA		375-85-9	17.1	0.761	1.52	2.03		B0K0157	19-Nov-20	0.246 L	21-Nov-20 00:19	1
ADONA		919005-14-4	ND	0.761	1.52	2.03		B0K0157	19-Nov-20	0.246 L	21-Nov-20 00:19	1
PFHxS		355-46-4	53.4	0.761	1.52	2.03		B0K0157	19-Nov-20	0.246 L	21-Nov-20 00:19	1
PFOA		335-67-1	263	0.761	1.52	2.03		B0K0157	19-Nov-20	0.246 L	21-Nov-20 00:19	1
PFNA		375-95-1	ND	0.761	1.52	2.03		B0K0157	19-Nov-20	0.246 L	21-Nov-20 00:19	1
PFOS		1763-23-1	ND	0.761	1.52	2.03		B0K0157	19-Nov-20	0.246 L	21-Nov-20 00:19	1
9CI-PF3ONS		756426-58-1	ND	0.761	1.52	2.03		B0K0157	19-Nov-20	0.246 L	21-Nov-20 00:19	1
PFDA		335-76-2	ND	0.761	1.52	2.03		B0K0157	19-Nov-20	0.246 L	21-Nov-20 00:19	1
MeFOSAA		2355-31-9	ND	0.761	1.52	2.03		B0K0157	19-Nov-20	0.246 L	21-Nov-20 00:19	1
EtFOSAA		2991-50-6	ND	0.761	1.52	2.03		B0K0157	19-Nov-20	0.246 L	21-Nov-20 00:19	1
PFUnA		2058-94-8	ND	0.761	1.52	2.03		B0K0157	19-Nov-20	0.246 L	21-Nov-20 00:19	1.
PFDoA		307-55-1	ND	0.761	1.52	2.03		B0K0157	19-Nov-20	0.246 L	21-Nov-20 00:19	1
PFTrDA		72629-94-8	ND	0.761	1.52	2.03		B0K0157	19-Nov-20	0.246 L	21-Nov-20 00:19	1
11Cl-PF3OUdS		763051-92-9	ND	0.761	1.52	2.03		B0K0157	19-Nov-20	0.246 L	21-Nov-20 00:19	1
PFTeDA		376-06-7	ND	0.761	1.52	2.03		B0K0157	19-Nov-20	0.246 L	21-Nov-20 00:19	1
Labeled Standar	rds	Туре	% Recovery		Limits		Qualifiers	Batch	Extracted	Samp Size	Analyzed	Dilution
13C2-PFHxA		SURR	96.2		70 - 130			B0K0157	19-Nov-20	0.246 L	21-Nov-20 00:19	1
13C2-PFDA		SURR	105		70 - 130			B0K0157	19-Nov-20	0.246 L	21-Nov-20 00:19	1
d5-EtFOSAA		SURR	81.1		70 - 130			B0K0157	19-Nov-20	0.246 L	21-Nov-20 00:19	1
13C3-HFPO-DA		SURR	93.5		70 - 130			B0K0157	19-Nov-20	0.246 L	21-Nov-20 00:19	1

LOD - Limit of Detection LOQ - Limit of quantitation Results reported to the DL.

When reported, PFHxS, PFOA, PFOS, MeFOSAA and EtFOSAA include both linear and branched isomers. Only the linear isomer is reported for all other analytes.

Work Order 2002520 Page 14 of 252



Sample ID: W	/I-CV-2FB02-1120)									EPA Metho	d 537.1
Client Data Name: Project: Location:	CH2M Hill 9000NVT8 Drinking Water		Matrix: Date Colle		rinking Water 3-Nov-20 14:20	Lab	oratory Data Sample: Received:	2002520-0 17-Nov-20		Column	BEH C18	
Analyte		CAS Number	Conc. (ng/L)	DL	LOD	LOQ	Qualifiers	Batch	Extracted	Samp Size	Analyzed	Dilution
PFBS		375-72-5	ND	0.756	1.51	2.01		B0K0157	19-Nov-20	0.248 L	21-Nov-20 00:30	- 1
PFHxA		307-24-4	ND	0.756	1.51	2.01		B0K0157	19-Nov-20	0.248 L	21-Nov-20 00:30	1.
HFPO-DA		13252-13-6	ND	0.756	1.51	2.01		B0K0157	19-Nov-20	0.248 L	21-Nov-20 00:30	1
PFHpA		375-85-9	ND	0.756	1.51	2.01		B0K0157	19-Nov-20	0.248 L	21-Nov-20 00:30	1
ADONA		919005-14-4	ND	0.756	1.51	2.01		B0K0157	19-Nov-20	0.248 L	21-Nov-20 00:30	1
PFHxS		355-4€-4	ND	0.756	1.51	2.01		B0K0157	19-Nov-20	0.248 L	21-Nov-20 00:30	1
PFOA		335-67-1	ND	0.756	1.51	2.01		B0K0157	19-Nov-20	0.248 L	21-Nov-20 00:30	1
PFNA		375-95-1	ND	0.756	1.51	2.01		B0K0157	19-Nov-20	0.248 L	21-Nov-20 00:30	1
PFOS		1763-23-1	ND	0.756	1.51	2.01		B0K0157	19-Nov-20	0.248 L	21-Nov-20 00:30	1
9CI-PF3ONS		756426-58-1	ND	0.756	1.51	2.01		B0K0157	19-Nov-20	0.248 L	21-Nov-20 00:30	Ĩ
PFDA		335-76-2	ND	0.756	1.51	2.01		B0K0157	19-Nov-20	0.248 L	21-Nov-20 00:30	1
MeFOSAA		2355-31-9	ND	0.756	1.51	2.01		B0K0157	19-Nov-20	0.248 L	21-Nov-20 00:30	1
EtFOSAA		2991-50-6	ND	0.756	1.51	2.01		B0K0157	19-Nov-20	0.248 L	21-Nov-20 00:30	1
PFUnA		2058-94-8	ND	0.756	1.51	2.01		B0K0157	19-Nov-20	0.248 L	21-Nov-20 00:30	1
PFDoA		307-55-1	ND	0.756	1.51	2.01		B0K0157	19-Nov-20	0.248 L	21-Nov-20 00:30	1
PFTrDA		72629-94-8	ND	0.756	1.51	2.01		B0K0157	19-Nov-20	0.248 L	21-Nov-20 00:30	ĩ
11CI-PF3OUdS		763051-92-9	ND	0.756	1.51	2.01		B0K0157	19-Nov-20	0.248 L	21-Nov-20 00:30	1
PFTeDA		376-0€-7	ND	0.756	1.51	2.01		B0K0157	19-Nov-20	0.248 L	21-Nov-20 00:30	
Labeled Standar	ds	Туре	% Recovery		Limits		Qualifiers	Batch	Extracted	Samp Size	Analyzed	Dilution
13C2-PFHxA		SURR	95.0		70 - 130			B0K0157	19-Nov-20	0.248 L	21-Nov-20 00:30	1
13C2-PFDA		SURR	107		70 - 130			B0K0157	19-Nov-20	0.248 L	21-Nov-20 00:30	1
d5-EtFOSAA		SURR	88.5		70 - 130			B0K0157	19-Nov-20	0.248 L	21-Nov-20 00:30	1
13C3-HFPO-DA		SURR	93.9		70 - 130			B0K0157	19-Nov-20	0.248 L	21-Nov-20 00:30	1

LOD - Limit of Detection LOQ - Limit of quantitation Results reported to the DL.



DATA VALIDATION SUMMARY REPORT NAS WHIDBEY ISLAND, WASHINGTON

Client: CH2M HILL, Inc., Corvallis, Oregon

SDG: 2002558

Laboratory: Vista Analytical Laboratory, El Dorado Hills, California

Site: NAS Whidbey Island, Residential Wells, CTO-4384, Washington

Date: December 18, 2020

		PFAS	
EDS ID	Client Sample ID	Laboratory Sample ID	Matrix
1	WI-CV-1RW72-1120	2002558-01	Water
2	WI-CV-1FB72-1120	2002558-02	Water
3	WI-CV-3RW18-1120	2002558-03	Water
4	WI-CV-3FB18-1120	2002558-04	Water
5	WI-A06-RW18-1120	2002558-05	Water
6	WI-A06-FB18-1120	2002558-06	Water
7	WI-AF-1RW51-1120	2002558-07	Water
8	WI-AF-1FB51-1120	2002558-08	Water
9	WI-A06-RW20-1120	2002558-09	Water
10	WI-A06-FB20-1120	2002558-10	Water

A full data validation was performed on the analytical data for five water samples and five aqueous field blank samples collected on November 18, 2020 by CH2M Hill at the NAS Whidbey Island site in Washington. The samples were analyzed under the EPA Method "Determination of Selected Perfluorinated Alkyl Acids in Drinking Water by Solid Phase Extraction and Liquid Chromatography/Tandem Mass Spectrometry (LC/MS/MS)".

Specific method references are as follows:

Analysis Method References
PFAS USEPA Method 537.1

The data have been validated according to the protocols and quality control (QC) requirements of the analytical method, DoD Final General Data Validation Guidelines, November 2019, and the USEPA Data Review and Validation Guidelines as follows:

- The USEPA "Data Review and Validation Guidelines for Perfluoroalkyl Substances (PFASs) Analyzed Using EPA Method 537," November 2018;
- and the reviewer's professional judgment.

The following data quality indicators were reviewed for this report:

Organics

- Date Completeness, Case Narrative & Custody Documentation
- Holding times
- Liquid Chromatography/Mass Spectrometry (LC/MS) Tuning
- Initial and continuing calibration summaries
- Method blank and field QC blank contamination
- Surrogate Spike recoveries
- Matrix Spike/Matrix Spike Duplicate (MS/MSD) recoveries
- Laboratory Control Sample/Laboratory Control Sample Duplicate (LCS/LCSD) recoveries
- Internal standard area and retention time summary forms
- Target Compound Identification
- Compound Quantitation
- Field Duplicate sample precision

A full (Stage 2B/4) data validation was performed with this review including a recalculation of 100% of the detected results in the samples.

Data Usability Assessment

There were no serious deficiencies of data.

The data are acceptable for the intended purposes. There were no qualifications.

Perfluorinated Alkyl Substances (PFAS)

Data Completeness, Case Narrative & Custody Documentation

 The case narrative and chain-of-custody documentation were included in the data package as required. All criteria were met.

Holding Times

All samples were extracted within 14 days for water samples and analyzed within 28 days.

LC/MS Tuning

All criteria were met.

Initial Calibration

• All relative standard deviation (%RSD) and/or correlation coefficients criteria were met.

Continuing Calibration

• All percent difference (%D) and RRF criteria were met.

Method Blank

• The method blanks were free of contamination.

Field QC Blank

Field QC sample results are summarized in the table below.

Blank ID	Compound	Conc. ng/L	Qualifier	Affected Samples
WI-CV-1FB72-1120	None - ND	79	14/	
WI-CV-3FB18-1120	None - ND		2	
WI-A06-FB18-1120	None - ND	12	20	
WI-AF-1FB51-1120	None - ND	62	-	-
WI-A06-FB20-1120	None - ND	Ţ.	/	-

Surrogate Spike Recoveries

• All samples exhibited acceptable surrogate %R values.

Matrix Spike/Matrix Spike Duplicate (MS/MSD) Recoveries

MS/MSD samples were not analyzed.

Laboratory Control Samples (LCS)

• The LCS samples exhibited acceptable percent recoveries (%R).

Internal Standard (IS) Area Performance

• All internal standards met response and retention time (RT) criteria.

Target Compound Identification

• All mass spectra and quantitation criteria were met.

Compound Quantitation

• All criteria were met.

Field Duplicate Sample Precision

Field duplicate samples were not collected.

Please contact the undersigned at (757) 564-0090 if you have any questions or need further information.

Signed:

Nancy Weaver Dated: 12/21/20

Senior Chemist

Qualifier	Definition
U	The analyte was not detected and was reported as less than the LOD or as defined by the customer. The LOD has been adjusted for any dilution or concentration of the sample.
J	The reported result was an estimated value with an unknown bias.
J+	The result was an estimated quantity, but the result may be biased high.
J-	The result was an estimated quantity, but the result may be biased low.
N	The analysis indicates the presence of an analyte for which there was presumptive evidence to make a "tentative identification."
NJ	The analyte has been "tentatively identified" or "presumptively" as present and the associated numerical value was the estimated concentration in the sample.
UJ	The analyte was not detected and was reported as less than the LOD or as defined by the customer. However, the associated numerical value is approximate.
X	The sample results (including non-detects) were affected by serious deficiencies in the ability to analyze the sample and to meet published method and project quality control criteria. The presence or absence of the analyte cannot be substantiated by the data provided. Acceptance or rejection of the data should be decided by the project team (which should include a project chemist), but exclusion of the data is recommended.



Sample ID: V	VI-CV-1RW72-11	20									EPA Metho	d 537.1
Client Data Name: Project: Location:	CH2M Hill 9000NVT8 Drinking Water		Matrix: Date Colle		nking Water Nov-20 10:15	Lab	oratory Data Sample: Received:	2002558-0 20-Nov-20		Column	: ВЕН С18	
Analyte		CAS Number	Conc. (ng/L)	DL	LOD	LOQ	Qualifiers	Batch	Extracted	Samp Size	Analyzed	Dilution
PFBS		375-73-5	1.59	0.783	1.57	2.09	J	B0K0182	22-Nov-20	0.239 L	24-Nov-20 02:17	1
PFHxA		307-24-4	1.86	0.783	1.57	2.09	J	B0K0182	22-Nov-20	0.239 L	24-Nov-20 02:17	1
HFPO-DA		13252-13-6	ND	0.783	1.57	2.09		B0K0182	22-Nov-20	0.239 L	24-Nov-20 02:17	1
PFHpA		375-85-9	ND	0.783	1.57	2.09		B0K0182	22-Nov-20	0.239 L	24-Nov-20 02:17	1
ADONA		919005-14-4	ND	0.783	1.57	2.09		B0K0182	22-Nov-20	0.239 L	24-Nov-20 02:17	1
PFHxS		355-46-4	1.15	0.783	1.57	2.09	J	B0K0182	22-Nov-20	0.239 L	24-Nov-20 02:17	1
PFOA		335-67-1	1.18	0.783	1.57	2.09	J	B0K0182	22-Nov-20	0.239 L	24-Nov-20 02:17	1
PFNA		375-95-1	ND	0.783	1.57	2.09		B0K0182	22-Nov-20	0.239 L	24-Nov-20 02:17	1
PFOS		1763-23-1	ND	0.783	1.57	2.09		B0K0182	22-Nov-20	0.239 L	24-Nov-20 02:17	1
9CI-PF3ONS		756426-58-1	ND	0.783	1.57	2.09		B0K0182	22-Nov-20	0.239 L	24-Nov-20 02:17	1
PFDA		335-76-2	ND	0.783	1.57	2.09		B0K0182	22-Nov-20	0.239 L	24-Nov-20 02:17	1
MeFOSAA		2355-31-9	ND	0.783	1.57	2.09		B0K0182	22-Nov-20	0.239 L	24-Nov-20 02:17	1
EtFOSAA		2991-50-6	ND	0.783	1.57	2.09		B0K0182	22-Nov-20	0.239 L	24-Nov-20 02:17	1
PFUnA		2058-94-8	ND	0.783	1.57	2.09		B0K0182	22-Nov-20	0.239 L	24-Nov-20 02:17	1
PFDoA		307-55-1	ND	0.783	1.57	2.09		B0K0182	22-Nov-20	0.239 L	24-Nov-20 02:17	1
PFTrDA		72629-94-8	ND	0.783	1.57	2.09		B0K0182	22-Nov-20	0.239 L	24-Nov-20 02:17	1
11CI-PF3OUdS		763051-92-9	ND	0.783	1.57	2.09		B0K0182	22-Nov-20	0.239 L	24-Nov-20 02:17	1
PFTeDA		376-06-7	ND	0.783	1.57	2.09		B0K0182	22-Nov-20	0.239 L	24-Nov-20 02:17	1_
Labeled Standar	ds	Type	% Recovery		Limits		Qualifiers	Batch	Extracted	Samp Size	Analyzed	Dilution
13C2-PFHxA		SURR	95.9		70 - 130			B0K0182	22-Nov-20	0.239 L	24-Nov-20 02:17	1
13C2-PFDA		SURR	95.2		70 - 130			B0K0182	22-Nov-20	0.239 L	24-Nov-20 02:17	1
d5-EtFOSAA		SURR	72.1		70 - 130			B0K0182	22-Nov-20	0.239 L	24-Nov-20 02:17	1
13C3-HFPO-DA		SURR	90.2		70 - 130			B0K0182	22-Nov-20	0.239 L	24-Nov-20 02:17	11

DL - Detection Limit LOD - Limit of Detection LOQ - Limit of quantitation

Results reported to the DL.



Sample ID: W	I-CV-1FB72-112	0									EPA Metho	d 537.1
Client Data Name: Project: Location:	CH2M Hill 9000NVT8 Drinking Water		Matrix: Date Coll		rinking Water S-Nov-20 10:15	Lab S	Pratory Data Sample: Received:	2002558-0 20-Nov-20		Column	: BEH C18	
Analyte	2	CAS Number	Conc. (ng/L)	DL	LOD	LOQ	Qualifiers	Batch	Extracted	Samp Size	Analyzed	Dilution
PFBS		375-73-5	ND	0.737	1.47	1.96		B0K0182	22-Nov-20	0.255 L	24-Nov-20 02:28	1
PFHxA		307-24-4	ND	0.737	1.47	1.96		B0K0182	22-Nov-20	0.255 L	24-Nov-20 02:28	L)
HFPO-DA		13252-13-6	ND	0.737	1.47	1.96		B0K0182	22-Nov-20	0.255 L	24-Nov-20 02:28	1
PFHpA		375-85-9	ND	0.737	1.47	1.96		B0K0182	22-Nov-20	0.255 L	24-Nov-20 02:28	1
ADONA		919005-14-4	ND	0.737	1.47	1.96		B0K0182	22-Nov-20	0.255 L	24-Nov-20 02:28	. 1
PFHxS		355-46-4	ND	0.737	1.47	1.96		B0K0182	22-Nov-20	0.255 L	24-Nov-20 02:28	
PFOA		335-67-1	ND	0.737	1.47	1.96		B0K0182	22-Nov-20	0.255 L	24-Nov-20 02:28	1
PFNA		375-95-1	ND	0.737	1.47	1.96		B0K0182	22-Nov-20	0.255 L	24-Nov-20 02:28	1
PFOS		1763-23-1	ND	0.737	1.47	1.96		B0K0182	22-Nov-20	0.255 L	24-Nov-20 02:28	1
9Cl-PF3ONS		756426-58-1	ND	0.737	1.47	1.96		B0K0182	22-Nov-20	0.255 L	24-Nov-20 02:28	1
PFDA		335-76-2	ND	0.737	1.47	1.96		B0K0182	22-Nov-20	0.255 L	24-Nov-20 02:28	1
MeFOSAA		2355-31-9	ND	0.737	1.47	1.96		B0K0182	22-Nov-20	0.255 L	24-Nov-20 02:28	1
EtFOSAA		2991-50-6	ND	0.737	1.47	1.96		B0K0182	22-Nov-20	0.255 L	24-Nov-20 02:28	1
PFUnA		2058-94-8	ND	0.737	1.47	1.96		B0K0182	22-Nov-20	0.255 L	24-Nov-20 02:28	1
PFDoA		307-55-1	ND	0.737	1.47	1.96		B0K0182	22-Nov-20	0.255 L	24-Nov-20 02:28	1
PFTrDA		72629-94-8	ND	0.737	1.47	1.96		B0K0182	22-Nov-20	0.255 L	24-Nov-20 02:28	1
11CI-PF3OUdS		763051-92-9	ND	0.737	1.47	1.96		B0K0182	22-Nov-20	0.255 L	24-Nov-20 02:28	1
PFTeDA		376-06-7	ND	0.737	1.47	1.96		B0K0182	22-Nov-20	0.255 L	24-Nov-20 02:28	
Labeled Standard	ls	Туре	% Recovery		Limits		Qualifiers	Batch	Extracted	Samp Size	Analyzed	Dilution
13C2-PFHxA		SURR	93.9		70 - 130			B0K0182	22-Nov-20	0.255 L	24-Nov-20 02:28	
13C2-PFDA		SURR	95.5		70 - 130			B0K0182	22-Nov-20	0.255 L	24-Nov-20 02:28	
d5-EtFOSAA		SURR	82.7		70 - 130			B0K0182	22-Nov-20	0.255 L	24-Nov-20 02:28	
13C3-HFPO-DA		SURR	88.9		70 - 130			B0K0182	22-Nov-20	0.255 L	24-Nov-20 02:28	1

LOD - Limit of Detection LOQ - Limit of quantitation Results reported to the DL.

When reported, PFHxS, PFOA, PFOS, MeFOSAA and EtFOSAA include both linear and branched isomers. Only the linear isomer is reported for all other analytes.

Work Order 2002558



Sample ID: WI-	-CV-3RW18-112	20									EPA Metho	d 537.1
Project:	CH2M Hill 9000NVT8 Drinking Water		Matrix: Date Coll		inking Water -Nov-20 11:15	Lab S	Sample: Received:	2002558-0 20-Nov-20		Column	: BEH C18	
Analyte	Dilliking water	CAS Number	Conc. (ng/L)	DL	LOD	LOQ	Qualifiers	Batch	Extracted	Samp Size	Analyzed	Dilution
PFBS	170	375-73-5	ND	0.768	1.54	2.05		B0K0182	22-Nov-20	0.244 L	24-Nov-20 02:39	1
PFHxA		307-24-4	ND	0.768	1.54	2.05		B0K0182	22-Nov-20	0.244 L	24-Nov-20 02:39	1
HFPO-DA		13252-13-6	ND	0.768	1.54	2.05		B0K0182	22-Nov-20	0.244 L	24-Nov-20 02:39	1
PFHpA		375-85-9	ND	0.768	1.54	2.05		B0K0182	22-Nov-20	0.244 L	24-Nov-20 02:39	1
ADONA		919005-14-4	ND	0.768	1.54	2.05		B0K0182	22-Nov-20	0.244 L	24-Nov-20 02:39	1
PFHxS		355-46-4	ND	0.768	1.54	2.05		B0K0182	22-Nov-20	0.244 L	24-Nov-20 02:39	1
PFOA		335-67-1	ND	0.768	1.54	2.05		B0K0182	22-Nov-20	0.244 L	24-Nov-20 02:39	_1
PFNA		375-95-1	ND	0.768	1.54	2.05		B0K0182	22-Nov-20	0.244 L	24-Nov-20 02:39	1
PFOS		1763-23-1	ND	0.768	1.54	2.05		B0K0182	22-Nov-20	0.244 L	24-Nov-20 02:39	1
9Cl-PF3ONS		756426-58-1	ND	0.768	1.54	2.05		B0K0182	22-Nov-20	0.244 L	24-Nov-20 02:39	1
PFDA		335-76-2	ND	0.768	1.54	2.05		B0K0182	22-Nov-20	0.244 L	24-Nov-20 02:39	1
MeFOSAA		2355-31-9	ND	0.768	1.54	2.05		B0K0182	22-Nov-20	0.244 L	24-Nov-20 02:39	1
EtFOSAA		2991-50-6	ND	0.768	1.54	2.05		B0K0182	22-Nov-20	0.244 L	24-Nov-20 02:39	1
PFUnA		2058-94-8	ND	0.768	1.54	2.05		B0K0182	22-Nov-20	0.244 L	24-Nov-20 02:39	1
PFDoA		307-55-1	ND	0.768	1.54	2.05		B0K0182	22-Nov-20	0.244 L	24-Nov-20 02:39	1
PFTrDA		72629-94-8	ND	0.768	1.54	2.05		B0K0182	22-Nov-20	0.244 L	24-Nov-20 02:39	1
11Cl-PF3OUdS		763051-92-9	ND	0.768	1.54	2.05		B0K0182	22-Nov-20	0.244 L	24-Nov-20 02:39	1
PFTeDA		376-06-7	ND	0.768	1.54	2.05		B0K0182	22-Nov-20	0.244 L	24-Nov-20 02:39	1_
Labeled Standards	5	Туре	% Recovery		Limits		Qualifiers	Batch	Extracted	Samp Size	Analyzed	Dilution
13C2-PFHxA	2 - 2	SURR	91.3		70 - 130			B0K0182	22-Nov-20	0.244 L	24-Nov-20 02:39	
13C2-PFDA		SURR	90.9		70 - 130			B0K0182	22-Nov-20	0.244 L	24-Nov-20 02:39	1
d5-EtFOSAA		SURR	72.7		70 - 130			B0K0182	22-Nov-20	0.244 L	24-Nov-20 02:39	
13C3-HFPO-DA		SURR	88.7		70 - 130			B0K0182	22-Nov-20	0.244 L	24-Nov-20 02:39	1

LOD - Limit of Detection LOQ - Limit of quantitation Results reported to the DL.

When reported, PFHxS, PFOA, PFOS, MeFOSAA and EtFOSAA include both linear and branched isomers. Only the linear isomer is reported for all other analytes.

Work Order 2002558 Page 10 of 260



Sample ID: V	VI-CV-3FB18-1120	0									EPA Metho	d 537.1
Client Data						Labo	oratory Data					
Name:	CH2M Hill		Matrix:	Drir	nking Water	Lab S	Sample:	2002558-0	04	Column	BEH C18	
Project:	9000NVT8		Date Colle	ected: 18-1	Nov-20 11:15	Date	Received:	20-Nov-20	0 10:00			
Location:	Drinking Water											
Analyte		CAS Number	Conc. (ng/L)	DL	LOD	LOQ	Qualifiers	Batch	Extracted	Samp Size	Analyzed	Dilution
PFBS		375-73-5	ND	0.738	1.48	1.97		B0K0182	22-Nov-20	0.254 L	24-Nov-20 02:50	1
PFHxA		307-24-4	ND	0.738	1.48	1.97		B0K0182	22-Nov-20	0.254 L	24-Nov-20 02:50	1
HFPO-DA		13252-13-6	ND	0.738	1.48	1.97		B0K0182	22-Nov-20	0.254 L	24-Nov-20 02:50	1
PFHpA		375-85-9	ND	0.738	1.48	1.97		B0K0182	22-Nov-20	0.254 L	24-Nov-20 02:50	1
ADONA		919005-14-4	ND	0.738	1.48	1.97		B0K0182	22-Nov-20	0.254 L	24-Nov-20 02:50	1
PFHxS		355-46-4	ND	0.738	1.48	1.97		B0K0182	22-Nov-20	0.254 L	24-Nov-20 02:50	1
PFOA		335-67-1	ND	0.738	1.48	1.97		B0K0182	22-Nov-20	0.254 L	24-Nov-20 02:50	1
PFNA		375-95-1	ND	0.738	1.48	1.97		B0K0182	22-Nov-20	0.254 L	24-Nov-20 02:50	1
PFOS		1763-23-1	ND	0.738	1.48	1.97		B0K0182	22-Nov-20	0.254 L	24-Nov-20 02:50	1
9CI-PF3ONS		756426-58-1	ND	0.738	1.48	1.97		B0K0182	22-Nov-20	0.254 L	24-Nov-20 02:50	1
PFDA		335-76-2	ND	0.738	1.48	1.97		B0K0182	22-Nov-20	0.254 L	24-Nov-20 02:50	1
MeFOSAA		2355-31-9	ND	0.738	1.48	1.97		B0K0182	22-Nov-20	0.254 L	24-Nov-20 02:50	1
EtFOSAA		2991-50-6	ND	0.738	1.48	1.97		B0K0182	22-Nov-20	0.254 L	24-Nov-20 02:50	1
PFUnA		2058-94-8	ND	0.738	1.48	1.97		B0K0182	22-Nov-20	0.254 L	24-Nov-20 02:50	1
PFDoA		307-55-1	ND	0.738	1.48	1.97		B0K0182	22-Nov-20	0.254 L	24-Nov-20 02:50	1
PFTrDA		72629-94-8	ND	0.738	1.48	1.97		B0K0182	22-Nov-20	0.254 L	24-Nov-20 02:50	1
11Cl-PF3OUdS		763051-92-9	ND	0.738	1.48	1.97		B0K0182	22-Nov-20	0.254 L	24-Nov-20 02:50	1
PFTeDA		376-06-7	ND	0.738	1.48	1.97		B0K0182	22-Nov-20	0.254 L	24-Nov-20 02:50	1
Labeled Standa	rds	Туре	% Recovery		Limits		Qualifiers	Batch	Extracted	Samp Size	Analyzed	Dilution
13C2-PFHxA	NIS CONTRACT	SURR	94.1		70 - 130			B0K0182	22-Nov-20	0.254 L	24-Nov-20 02:50	
13C2-PFDA		SURR	96.4		70 - 130			B0K0182	22-Nov-20	0.254 L	24-Nov-20 02:50	
d5-EtFOSAA		SURR	87.7		70 - 130			B0K0182	22-Nov-20	0.254 L	24-Nov-20 02:50	
13C3-HFPO-DA		SURR	90.6		70 - 130			B0K0182	22-Nov-20	0.254 L	24-Nov-20 02:50	_1

DL - Detection Limit LOD - Limit of Detection LOQ - Limit of quantitation

Results reported to the DL.

When reported, PFHxS, PFOA, PFOS, MeFOSAA and EtFOSAA include both linear and branched isomers. Only the linear isomer is reported for all other analytes.

Work Order 2002558 Page 11 of 260



Sample ID: W	/I-A06-RW18-112	0									EPA Metho	od 537.1
Client Data						Lab	oratory Data					
Name:	CH2M Hill		Matrix:	Dri	nking Water		Sample:	2002558-0)5	Column	BEH C18	
Project:	9000NVT8		Date Colle	ected: 18-	Nov-20 12:55	Date	Received:	20-Nov-20	010:00			
Location:	Drinking Water											
Analyte		CAS Number	Conc. (ng/L)	DL	LOD	LOQ	Qualifiers	Batch	Extracted	Samp Size	Analyzed	Dilution
PFBS		375-73-5	22.9	0.766	1.53	2.04		B0K0182	22-Nov-20	0.245 L	24-Nov-20 03:01	1
PFHxA		307-24-4	26.8	0.766	1.53	2.04		B0K0182	22-Nov-20	0.245 L	24-Nov-20 03:01	1
HFPO-DA		13252-13-6	ND	0.766	1.53	2.04		B0K0182	22-Nov-20	0.245 L	24-Nov-20 03:01	1
PFHpA		375-85-9	8.51	0.766	1.53	2.04		B0K0182	22-Nov-20	0.245 L	24-Nov-20 03:01	1
ADONA		919005-14-4	ND	0.766	1.53	2.04		B0K0182	22-Nov-20	0.245 L	24-Nov-20 03:01	1
PFHxS		355-46-4	91.3	0.766	1.53	2.04		B0K0182	22-Nov-20	0.245 L	24-Nov-20 03:01	1
PFOA		335-67-1	25.5	0.766	1.53	2.04		B0K0182	22-Nov-20	0.245 L	24-Nov-20 03:01	1
PFNA		375-95-1	ND	0.766	1.53	2.04		B0K0182	22-Nov-20	0.245 L	24-Nov-20 03:01	1
PFOS		1763-23-1	18.6	0.766	1.53	2.04		B0K0182	22-Nov-20	0.245 L	24-Nov-20 03:01	1
9CI-PF3ONS		756426-58-1	ND	0.766	1.53	2.04		B0K0182	22-Nov-20	0.245 L	24-Nov-20 03:01	1
PFDA		335-76-2	ND	0.766	1.53	2.04		B0K0182	22-Nov-20	0.245 L	24-Nov-20 03:01	1
MeFOSAA		2355-31-9	ND	0.766	1.53	2.04		B0K0182	22-Nov-20	0.245 L	24-Nov-20 03:01	1
EtFOSAA		2991-50-6	ND	0.766	1.53	2.04		B0K0182	22-Nov-20	0.245 L	24-Nov-20 03:01	1
PFUnA		2058-94-8	ND	0.766	1.53	2.04		B0K0182	22-Nov-20	0.245 L	24-Nov-20 03:01	1
PFDoA		307-55-1	ND	0.766	1.53	2.04		B0K0182	22-Nov-20	0.245 L	24-Nov-20 03:01	1
PFTrDA		72629-94-8	ND	0.766	1.53	2.04		B0K0182	22-Nov-20	0.245 L	24-Nov-20 03:01	1
11Cl-PF3OUdS		763051-92-9	ND	0.766	1.53	2.04		B0K0182	22-Nov-20	0.245 L	24-Nov-20 03:01	1
PFTeDA		376-06-7	ND	0.766	1.53	2.04		B0K0182	22-Nov-20	0.245 L	24-Nov-20 03:01	1
Labeled Standar	ds	Туре	% Recovery		Limits		Qualifiers	Batch	Extracted	Samp Size	Analyzed	Dilution
13C2-PFHxA		SURR	98.1		70 - 130			B0K0182	22-Nov-20	0.245 L	24-Nov-20 03:01	1
13C2-PFDA		SURR	96.1		70 - 130			B0K0182	22-Nov-20	0.245 L	24-Nov-20 03:01	1
d5-EtFOSAA		SURR	74.5		70 - 130			B0K0182	22-Nov-20	0.245 L	24-Nov-20 03:01	1
13C3-HFPO-DA		SURR	94.4		70 - 130			B0K0182	22-Nov-20	0.245 L	24-Nov-20 03:01	1

LOD - Limit of Detection LOQ - Limit of quantitation Results reported to the DL.



Sample ID: WI-	-A06-FB18-1120										EPA Metho	d 537.1
Project:	CH2M Hill 9000NVT8 Drinking Water		Matrix: Date Colle		nking Water Nov-20 12:55	Lab :	oratory Data Sample: Received:	2002558-0 20-Nov-20		Column	ВЕН С18	
Analyte	Dilliking Water	CAS Number	Conc. (ng/L)	DL	LOD	LOQ	Qualifiers	Batch	Extracted	Samp Size	Analyzed	Dilution
PFBS		375-73-5	ND	0.744	1.49	1.99		B0K0182	22-Nov-20	0.252 L	24-Nov-20 03:12	1
PFHxA		307-24-4	ND	0.744	1.49	1.99		B0K0182	22-Nov-20	0.252 L	24-Nov-20 03:12	1
HFPO-DA		13252-13-6	ND	0.744	1.49	1.99		B0K0182	22-Nov-20	0.252 L	24-Nov-20 03:12	1
PFHpA		375-85-9	ND	0.744	1,49	1.99		B0K0182	22-Nov-20	0.252 L	24-Nov-20 03:12	1
ADONA		919005-14-4	ND	0.744	1.49	1.99		B0K0182	22-Nov-20	0.252 L	24-Nov-20 03:12	1
PFHxS		355-46-4	ND	0.744	1.49	1.99		B0K0182	22-Nov-20	0.252 L	24-Nov-20 03:12	1
PFOA		335-67-1	ND	0.744	1.49	1.99		B0K0182	22-Nov-20	0.252 L	24-Nov-20 03:12	1
PFNA		375-95-1	ND	0.744	1.49	1.99		B0K0182	22-Nov-20	0.252 L	24-Nov-20 03:12	1
PFOS		1763-23-1	ND	0.744	1.49	1.99		B0K0182	22-Nov-20	0.252 L	24-Nov-20 03:12	1
9CI-PF3ONS		756426-58-1	ND	0.744	1.49	1.99		B0K0182	22-Nov-20	0.252 L	24-Nov-20 03:12	1
PFDA		335-76-2	ND	0.744	1.49	1.99		B0K0182	22-Nov-20	0.252 L	24-Nov-20 03:12	1
MeFOSAA		2355-31-9	ND	0.744	1.49	1.99		B0K0182	22-Nov-20	0.252 L	24-Nov-20 03:12	1
EtFOSAA		2991-50-6	ND	0.744	1.49	1.99		B0K0182	22-Nov-20	0.252 L	24-Nov-20 03:12	1
PFUnA		2058-94-8	ND	0.744	1.49	1.99		B0K0182	22-Nov-20	0.252 L	24-Nov-20 03:12	1
PFDoA		307-55-1	ND	0.744	1.49	1.99		B0K0182	22-Nov-20	0.252 L	24-Nov-20 03:12	1
PFTrDA		72629-94-8	ND	0.744	1.49	1.99		B0K0182	22-Nov-20	0.252 L	24-Nov-20 03:12	1
11Cl-PF3OUdS		763051-92-9	ND	0.744	1.49	1.99		B0K0182	22-Nov-20	0.252 L	24-Nov-20 03:12	1
PFTeDA		376-06-7	ND	0.744	1.49	1.99		B0K0182	22-Nov-20	0.252 L	24-Nov-20 03:12	-1
Labeled Standards	s	Туре	% Recovery		Limits		Qualifiers	Batch	Extracted	Samp Size	Analyzed	Dilution
13C2-PFHxA	1 5 00 00	SURR	91.5		70 - 130			B0K0182	22-Nov-20	0.252 L	24-Nov-20 03:12	1
13C2-PFDA		SURR	93.9		70 - 130			B0K0182	22-Nov-20	0.252 L	24-Nov-20 03:12	1
d5-EtFOSAA		SURR	84.8		70 - 130			B0K0182	22-Nov-20	0.252 L	24-Nov-20 03:12	-1
13C3-HFPO-DA		SURR	87.4		70 - 130			B0K0182	22-Nov-20	0.252 L	24-Nov-20 03:12	11

LOD - Limit of Detection LOQ - Limit of quantitation Results reported to the DL.



Sample ID: W	I-AF-1RW51-112	20									EPA Metho	d 537.1
Client Data Name: Project: Location:	CH2M Hill 9000NVT8 Drinking Water		Matrix: Date Colle		iking Water Nov-20 14:00	Lab S	oratory Data Sample: Received:	2002558-0 20-Nov-20		Column	BEH C18	
Analyte		CAS Number	Conc. (ng/L)	DL	LOD	LOQ	Qualifiers	Batch	Extracted	Samp Size	Analyzed	Dilution
PFBS		375-73-5	ND	0.737	1.48	1.96		B0K0182	22-Nov-20	0.254 L	24-Nov-20 03:23	1
PFHxA		307-24-4	ND	0.737	1.48	1.96		B0K0182	22-Nov-20	0.254 L	24-Nov-20 03:23	1
HFPO-DA		13252-13-6	ND	0.737	1.48	1.96		B0K0182	22-Nov-20	0.254 L	24-Nov-20 03:23	1
PFHpA		375-85-9	ND	0.737	1.48	1.96		B0K0182	22-Nov-20	0.254 L	24-Nov-20 03:23	1
ADONA		919005-14-4	ND	0.737	1.48	1.96		B0K0182	22-Nov-20	0.254 L	24-Nov-20 03:23	1
PFHxS		355-46-4	ND	0.737	1.48	1.96		B0K0182	22-Nov-20	0.254 L	24-Nov-20 03:23	3
PFOA		335-67-1	ND	0.737	1.48	1.96		B0K0182	22-Nov-20	0.254 L	24-Nov-20 03:23	1
PFNA		375-95-1	ND	0.737	1.48	1.96		B0K0182	22-Nov-20	0.254 L	24-Nov-20 03:23	1
PFOS		1763-23-1	ND	0.737	1.48	1.96		B0K0182	22-Nov-20	0.254 L	24-Nov-20 03:23	1
9CI-PF3ONS		756426-58-1	ND	0.737	1.48	1.96		B0K0182	22-Nov-20	0.254 L	24-Nov-20 03:23	1
PFDA		335-76-2	ND	0.737	1.48	1.96		B0K0182	22-Nov-20	0.254 L	24-Nov-20 03:23	1
MeFOSAA		2355-31-9	ND	0.737	1.48	1.96		B0K0182	22-Nov-20	0.254 L	24-Nov-20 03:23	1
EtFOSAA		2991-50-6	ND	0.737	1.48	1.96		B0K0182	22-Nov-20	0.254 L	24-Nov-20 03:23	1
PFUnA		2058-94-8	ND	0.737	1.48	1.96		B0K0182	22-Nov-20	0.254 L	24-Nov-20 03:23	1
PFDoA		307-55-1	ND	0.737	1.48	1.96		B0K0182	22-Nov-20	0.254 L	24-Nov-20 03:23	1
PFTrDA		72629-94-8	ND	0.737	1.48	1.96		B0K0182	22-Nov-20	0.254 L	24-Nov-20 03:23	1
11Cl-PF3OUdS		763051-92-9	ND	0.737	1.48	1.96		B0K0182	22-Nov-20	0.254 L	24-Nov-20 03:23	1
PFTeDA		376-06-7	ND	0.737	1.48	1.96		B0K0182	22-Nov-20	0.254 L	24-Nov-20 03:23	
Labeled Standard	is	Туре	% Recovery		Limits		Qualifiers	Batch	Extracted	Samp Size	Analyzed	Dilution
13C2-PFHxA		SURR	94.2		70 - 130			B0K0182	22-Nov-20	0.254 L	24-Nov-20 03:23	1
13C2-PFDA		SURR	94.8		70 - 130			B0K0182	22-Nov-20	0.254 L	24-Nov-20 03:23	1
d5-EtFOSAA		SURR	78.4		70 - 130			B0K0182	22-Nov-20	0.254 L	24-Nov-20 03:23	1
13C3-HFPO-DA		SURR	90.5		70 - 130			B0K0182	22-Nov-20	0.254 L	24-Nov-20 03:23	11

LOD - Limit of Detection LOQ - Limit of quantitation Results reported to the DL.



Sample ID: WI-	AF-1FB51-1120	•									EPA Metho	d 537.1
Project:	CH2M Hill 9000NVT8 Drinking Water		Matrix: Date Colle		Drinking Water 18-Nov-20 14:00	Lab	Sample: e Received:	2002558-0 20-Nov-20		Column	BEH C18	
Analyte	Jillikilig Water	CAS Number	Conc. (ng/L)	DL	LOD	LOQ	Qualifiers	Batch	Extracted	Samp Size	Analyzed	Dilution
PFBS		375-73-5	ND	0.739	9 1.48	1.97		B0K0182	22-Nov-20	0.254 L	24-Nov-20 03:34	1
PFHxA		307-24-4	ND	0.739		1.97		B0K0182	22-Nov-20	0.254 L	24-Nov-20 03:34	1
HFPO-DA		13252-13-6	ND	0.739	1.48	1.97		B0K0182	22-Nov-20	0.254 L	24-Nov-20 03:34	1
PFHpA		375-85-9	ND	0.739		1.97		B0K0182	22-Nov-20	0.254 L	24-Nov-20 03:34	1
ADONA		919005-14-4	ND	0.739		1.97		B0K0182	22-Nov-20	0.254 L	24-Nov-20 03:34	- 1
PFHxS		355-46-4	ND	0.739	1.48	1.97		B0K0182	22-Nov-20	0.254 L	24-Nov-20 03:34	1
PFOA		335-67-1	ND	0.739		1.97		B0K0182	22-Nov-20	0.254 L	24-Nov-20 03:34	1
PFNA		375-95-1	ND	0.739	1.48	1.97		B0K0182	22-Nov-20	0.254 L	24-Nov-20 03:34	. 1
PFOS		1763-23-1	ND	0.739	1.48	1.97		B0K0182	22-Nov-20	0.254 L	24-Nov-20 03:34	1_
9CI-PF3ONS		756426-58-1	ND	0.739	1.48	1.97		B0K0182	22-Nov-20	0.254 L	24-Nov-20 03:34	1
PFDA		335-76-2	ND	0.739	1.48	1.97		B0K0182	22-Nov-20	0.254 L	24-Nov-20 03:34	1
MeFOSAA		2355-31-9	ND	0.739	1.48	1.97		B0K0182	22-Nov-20	0.254 L	24-Nov-20 03:34	- 1
EtFOSAA		2991-50-6	ND	0.739	1.48	1.97		B0K0182	22-Nov-20	0.254 L	24-Nov-20 03:34	1
PFUnA		2058-94-8	ND	0.739	1.48	1.97		B0K0182	22-Nov-20	0.254 L	24-Nov-20 03:34	1
PFDoA		307-55-1	ND	0.739	1.48	1.97		B0K0182	22-Nov-20	0.254 L	24-Nov-20 03:34	1
PFTrDA		72629-94-8	ND	0.739	1.48	1.97		B0K0182	22-Nov-20	0.254 L	24-Nov-20 03:34	1
11CI-PF3OUdS		763051-92-9	ND	0.739	1.48	1.97		B0K0182	22-Nov-20	0.254 L	24-Nov-20 03:34	1
PFTeDA		376-06-7	ND	0.739	1.48	1.97		B0K0182	22-Nov-20	0.254 L	24-Nov-20 03:34	
Labeled Standards		Type	% Recovery		Limits		Qualifiers	Batch	Extracted	Samp Size	Analyzed	Dilution
13C2-PFHxA		SURR	96.0		70 - 130			B0K0182	22-Nov-20	0.254 L	24-Nov-20 03:34	
13C2-PFDA		SURR	99.9		70 - 130			B0K0182	22-Nov-20	0.254 L	24-Nov-20 03:34	
d5-EtFOSAA		SURR	84.3		70 - 130			B0K0182	22-Nov-20	0.254 L	24-Nov-20 03:34	
13C3-HFPO-DA		SURR	92.5		70 - 130			B0K0182	22-Nov-20	0.254 L	24-Nov-20 03:34	1

LOD - Limit of Detection LOQ - Limit of quantitation Results reported to the DL.

When reported, PFHxS, PFOA, PFOS, MeFOSAA and EtFOSAA include both linear and branched isomers. Only the linear isomer is reported for all other analytes.



Sample ID: WI	I-A06-RW20-112	20									EPA Metho	d 537.1
Client Data Name: Project: Location:	CH2M Hill 9000NVT8 Drinking Water		Matrix: Date Coll		king Water Nov-20 14:35	Lab S	oratory Data Sample: Received:	2002558-0 20-Nov-20		Column	BEH C18	
Analyte		CAS Number	Conc. (ng/L)	DL	LOD	LOQ	Qualifiers	Batch	Extracted	Samp Size	Analyzed	Dilution
PFBS		375-73-5	18.6	0.769	1.54	2.05		B0K0182	22-Nov-20	0.244 L	24-Nov-20 03:45	1
PFHxA		307-24-4	21.6	0.769	1.54	2.05		B0K0182	22-Nov-20	0.244 L	24-Nov-20 03:45	1
HFPO-DA		13252-13-6	ND	0.769	1.54	2.05		B0K0182	22-Nov-20	0.244 L	24-Nov-20 03:45	1
PFHpA		375-85-9	3.76	0.769	1.54	2.05		B0K0182	22-Nov-20	0.244 L	24-Nov-20 03:45	1
ADONA		919005-14-4	ND	0.769	1.54	2.05		B0K0182	22-Nov-20	0.244 L	24-Nov-20 03:45	1
PFHxS		355-46-4	122	0.769	1.54	2.05		B0K0182	22-Nov-20	0.244 L	24-Nov-20 03:45	1
PFOA		335-67-1	46.4	0.769	1.54	2.05		B0K0182	22-Nov-20	0.244 L	24-Nov-20 03:45	1
PFNA		375-95-1	ND	0.769	1.54	2.05		B0K0182	22-Nov-20	0.244 L	24-Nov-20 03:45	1
PFOS		1763-23-1	27.4	0.769	1.54	2.05		B0K0182	22-Nov-20	0.244 L	24-Nov-20 03:45	1
9CI-PF3ONS		756426-58-1	ND	0.769	1.54	2.05		B0K0182	22-Nov-20	0.244 L	24-Nov-20 03:45	1
PFDA		335-76-2	ND	0.769	1.54	2.05		B0K0182	22-Nov-20	0.244 L	24-Nov-20 03:45	1
MeFOSAA		2355-31-9	ND	0.769	1.54	2.05		B0K0182	22-Nov-20	0.244 L	24-Nov-20 03:45	1
EtFOSAA		2991-50-6	ND	0.769	1.54	2.05		B0K0182	22-Nov-20	0.244 L	24-Nov-20 03:45	1
PFUnA		2058-94-8	ND	0.769	1.54	2.05		B0K0182	22-Nov-20	0.244 L	24-Nov-20 03:45	1
PFDoA		307-55-1	ND	0.769	1.54	2.05		B0K0182	22-Nov-20	0.244 L	24-Nov-20 03:45	- 1
PFTrDA		72629-94-8	ND	0.769	1.54	2.05		B0K0182	22-Nov-20	0.244 L	24-Nov-20 03:45	1
11CI-PF3OUdS		763051-92-9	ND	0.769	1.54	2.05		B0K0182	22-Nov-20	0.244 L	24-Nov-20 03:45	1
PFTeDA		376-06-7	ND	0.769	1.54	2.05		B0K0182	22-Nov-20	0.244 L	24-Nov-20 03:45	11
Labeled Standard	s	Туре	% Recovery		Limits		Qualifiers	Batch	Extracted	Samp Size	Analyzed	Dilution
13C2-PFHxA		SURR	93.9		70 - 130			B0K0182	22-Nov-20	0.244 L	24-Nov-20 03:45	1
13C2-PFDA		SURR	92.2		70 - 130			B0K0182	22-Nov-20	0.244 L	24-Nov-20 03:45	1
d5-EtFOSAA		SURR	75.2		70 - 130			B0K0182	22-Nov-20	0.244 L	24-Nov-20 03:45	1
13C3-HFPO-DA		SURR	90.2		70 - 130			B0K0182	22-Nov-20	0.244 L	24-Nov-20 03:45	I

DL - Detection Limit LOD - Limit of Detection LOQ - Limit of quantitation

Results reported to the DL.

When reported, PFHxS, PFOA, PFOS, MeFOSAA and EtFOSAA include both linear and branched isomers. Only the linear isomer is reported for all other analytes.



Sample ID: WI-	A06-FB20-1120)									EPA Metho	d 537.1
Project:	CH2M Hill 9000NVT8 Drinking Water		Matrix: Date Coll		Drinking Water 18-Nov-20 14:35	Lab S	Sample: Received:	2002558-1 20-Nov-20		Column	BEH C18	
Analyte	Dittiking water	CAS Number	Conc. (ng/L)	DL	LOD	LOQ	Qualifiers	Batch	Extracted	Samp Size	Analyzed	Dilution
PFBS		375-73-5	ND	0.746	1.49	1.99		B0K0182	22-Nov-20	0.251 L	24-Nov-20 03:56	1
PFHxA		307-24-4	ND	0.746		1.99		B0K0182	22-Nov-20	0.251 L	24-Nov-20 03:56	1
HFPO-DA		13252-13-6	ND	0.746		1.99		B0K0182	22-Nov-20	0.251 L	24-Nov-20 03:56	1
PFHpA		375-85-9	ND	0.746		1.99		B0K0182	22-Nov-20	0.251 L	24-Nov-20 03:56	1
ADONA		919005-14-4	ND	0.746		1.99		B0K0182	22-Nov-20	0.251 L	24-Nov-20 03:56	1
PFHxS		355-46-4	ND	0.746	1.49	1.99		B0K0182	22-Nov-20	0.251 L	24-Nov-20 03:56	1
PFOA		335-67-1	ND	0.746		1.99		B0K0182	22-Nov-20	0.251 L	24-Nov-20 03:56	1
PFNA		375-95-1	ND	0.746	1.49	1.99		B0K0182	22-Nov-20	0.251 L	24-Nov-20 03:56	1
PFOS		1763-23-1	ND	0.746	1.49	1.99		B0K0182	22-Nov-20	0.251 L	24-Nov-20 03:56	1
9Cl-PF3ONS		756426-58-1	ND	0.746	1.49	1.99		B0K0182	22-Nov-20	0.251 L	24-Nov-20 03:56	1
PFDA		335-76-2	ND	0.746	1.49	1.99		B0K0182	22-Nov-20	0.251 L	24-Nov-20 03:56	1
MeFOSAA		2355-31-9	ND	0.746	1.49	1.99		B0K0182	22-Nov-20	0.251 L	24-Nov-20 03:56	1
EtFOSAA		2991-50-6	ND	0.746	1.49	1.99		B0K0182	22-Nov-20	0.251 L	24-Nov-20 03:56	1
PFUnA		2058-94-8	ND	0.746	1.49	1.99		B0K0182	22-Nov-20	0.251 L	24-Nov-20 03:56	1
PFDoA		307-55-1	ND	0.746	1.49	1.99		B0K0182	22-Nov-20	0.251 L	24-Nov-20 03:56	1
PFTrDA		72629-94-8	ND	0.746	1.49	1.99		B0K0182	22-Nov-20	0.251 L	24-Nov-20 03:56	1
11Cl-PF3OUdS		763051-92-9	ND	0.746	1.49	1.99		B0K0182	22-Nov-20	0.251 L	24-Nov-20 03:56	1
PFTeDA		376-06-7	ND	0.746	1.49	1.99		B0K0182	22-Nov-20	0.251 L	24-Nov-20 03:56	1
Labeled Standards		Туре	% Recovery		Limits		Qualifiers	Batch	Extracted	Samp Size	Analyzed	Dilution
13C2-PFHxA	N- 1	SURR	97.3		70 - 130			B0K0182	22-Nov-20	0.251 L	24-Nov-20 03:56	1
13C2-PFDA		SURR	95.8		70 - 130			B0K0182	22-Nov-20	0.251 L	24-Nov-20 03:56	1
d5-EtFOSAA		SURR	86.1		70 - 130			B0K0182	22-Nov-20	0.251 L	24-Nov-20 03:56	1
13C3-HFPO-DA		SURR	92.8		70 - 130			B0K0182	22-Nov-20	0.251 L	24-Nov-20 03:56	1

LOD - Limit of Detection LOQ - Limit of quantitation Results reported to the DL.

When reported, PFHxS, PFOA, PFOS, MeFOSAA and EtFOSAA include both linear and branched isomers. Only the linear isomer is reported for all other analytes.



DATA VALIDATION SUMMARY REPORT NAS WHIDBEY ISLAND, WASHINGTON

Client:

CH2M HILL, Inc., Corvallis, Oregon

SDG:

2101028

Laboratory:

Vista Analytical Laboratory, El Dorado Hills, California

Site:

NAS Whidbey Island, Residential Wells, CTO-4384, Washington

Date: January 15, 2021

		PFAS	
EDS ID	Client Sample ID	Laboratory Sample ID	Matrix
1	WI-AF-1RW25-1220	2101028-01	Water
1MS	WI-AF-1RW25-1220MS	2101028-01MS	Water
1MSD	WI-AF-1RW25-1220MSD	2101028-01MSD	Water
2	WI-AF-1FB25-1220	2101028-02	Water
3	WI-AF-3RW18-1220	2101028-03	Water
4	WI-AF-3FB18-1220	2101028-04	Water

A full data validation was performed on the analytical data for two water samples and two aqueous field blank samples collected on December 30, 2020 by CH2M Hill at the NAS Whidbey Island site in Washington. The samples were analyzed under the EPA Method "Determination of Selected Perfluorinated Alkyl Acids in Drinking Water by Solid Phase Extraction and Liquid Chromatography/Tandem Mass Spectrometry (LC/MS/MS)".

Specific method references are as follows:

Analysis PFAS Method References
USEPA Method 537.1

The data have been validated according to the protocols and quality control (QC) requirements of the analytical method and the DoD Final General Data Validation Guidelines, November 2019, including the following Module:

- The Department of Defense (DoD) Data Validation Guidelines Module 3, Data Validation Procedure for Per- and Polyfluoroalkyl Substances Analysis by Quality Systems Manual for Environmental Laboratories (QSM) Table B-15, May 2020;
- and the reviewer's professional judgment.

The following data quality indicators were reviewed for this report:

Organics

Date Completeness, Case Narrative & Custody Documentation

- Holding times
- Liquid Chromatography/Mass Spectrometry (LC/MS) Tuning
- Initial and continuing calibration summaries
- Method blank and field QC blank contamination
- Surrogate Spike recoveries
- Matrix Spike/Matrix Spike Duplicate (MS/MSD) recoveries
- Laboratory Control Sample/Laboratory Control Sample Duplicate (LCS/LCSD) recoveries
- Internal standard area and retention time summary forms
- Target Compound Identification
- Compound Quantitation
- Field Duplicate sample precision

A full (Stage 2B/4) data validation was performed with this review including a recalculation of 100% of the detected results in the samples.

Data Usability Assessment

There were no serious deficiencies of data.

The data are acceptable for the intended purposes. There were no qualifications.

Perfluorinated Alkyl Substances (PFAS)

Data Completeness, Case Narrative & Custody Documentation

• The case narrative and chain-of-custody documentation were included in the data package as required. All criteria were met.

Holding Times

All samples were extracted within 14 days for water samples and analyzed within 28 days.

LC/MS Tuning

All criteria were met.

Initial Calibration

• All relative standard deviation (%RSD) and/or correlation coefficients criteria were met.

Continuing Calibration

• All percent difference (%D) and RRF criteria were met.

Method Blank

• The method blanks were free of contamination.

Field QC Blank

• Field QC sample results are summarized in the table below.

Blank ID	Compound	Conc. ng/L	Qualifier	Affected Samples
WI-AF-1FB25-1220	None - ND	Н	:4:	Ę.
WI-AF-3FB18-1220	None - ND	н н		¥

Surrogate Spike Recoveries

• All samples exhibited acceptable surrogate %R values.

Matrix Spike/Matrix Spike Duplicate (MS/MSD) Recoveries

• The MS/MSD samples exhibited acceptable percent recoveries (%R) and RPD values.

Laboratory Control Samples (LCS)

• The LCS samples exhibited acceptable percent recoveries (%R).

Internal Standard (IS) Area Performance

• All internal standards met response and retention time (RT) criteria.

Target Compound Identification

• All mass spectra and quantitation criteria were met.

Compound Quantitation

• All criteria were met.

Field Duplicate Sample Precision

• Field duplicate samples were not collected.

Please contact the undersigned at (757) 564-0090 if you have any questions or need further information.

Signed:

Nancy Weaver Dated: 1/15/21

Senior Chemist

Qualifier	Definition
U	The analyte was not detected and was reported as less than the LOD or as defined by the customer. The LOD has been adjusted for any dilution or concentration of the sample.
J	The reported result was an estimated value with an unknown bias,
J+	The result was an estimated quantity, but the result may be biased high.
J-	The result was an estimated quantity, but the result may be biased low.
N	The analysis indicates the presence of an analyte for which there was presumptive evidence to make a "tentative identification."
NJ	The analyte has been "tentatively identified" or "presumptively" as present and the associated numerical value was the estimated concentration in the sample.
UJ	The analyte was not detected and was reported as less than the LOD or as defined by the customer. However, the associated numerical value is approximate.
X	The sample results (including non-detects) were affected by serious deficiencies in the ability to analyze the sample and to meet published method and project quality control criteria. The presence or absence of the analyte cannot be substantiated by the data provided. Acceptance or rejection of the data should be decided by the project team (which should include a project chemist), but exclusion of the data is recommended.



Sample ID: V	VI-AF-1RW25-1	220									EPA Metho	od 537.1
Client Data						Labo	ratory Data					
Name:	CH2M Hill		Matrix:	Drin	king Water	Lab S	Sample:	2101028-0)1	Column:	BEH C18	
Project:	9000NVT8		Date Col	lected: 30-D	Dec-20 11:35	Date	Received:	05-Jan-21	12:32			
Location:	1RW25											
Analyte		CAS Number	Conc. (ng/L)	DL	LOD	LOQ	Qualifiers	Batch	Extracted	Samp Size	Analyzed	Dilution
PFBS		375-73-5	ND	0.791	1.58	2.11		B1A0028	06-Jan-21	0.237 L	07-Jan-21 18:35	ı
PFHxA		307-24-4	ND	0.791	1.58	2.11		B1A0028	06-Jan-21	0.237 L	07-Jan-21 18:35	1
HFPO-DA		13252-13-6	ND	0.791	1.58	2.11		B1A0028	06-Jan-21	0.237 L	07-Jan-21 18:35	1
PFHpA		375-85-9	ND	0.791	1.58	2.11		B1A0028	06-Jan-21	0.237 L	07-Jan-21 18:35	1
ADONA		919005-14-4	ND	0.791	1.58	2.11		B1A0028	06-Jan-21	0.237 L	07-Jan-21 18:35	1
PFHxS		355-46-4	ND	0.791	1.58	2.11		B1A0028	06-Jan-21	0.237 L	07-Jan-21 18:35	1
PFOA		335-67-1	ND	0.791	1.58	2.11		B1A0028	06-Jan-21	0.237 L	07-Jan-21 18:35	1
PFNA		375-95-1	ND	0.791	1.58	2.11		B1A0028	06-Jan-21	0.237 L	07-Jan-21 18:35	I
PFOS		1763-23-1	ND	0.791	1.58	2.11		B1A0028	06-Jan-21	0.237 L	07-Jan-21 18:35	1
9Cl-PF3ONS		756426-58-1	ND	0.791	1.58	2.11		B1A0028	06-Jan-21	0.237 L	07-Jan-21 18:35	1
PFDA		335-76-2	ND	0.791	1.58	2.11		B1A0028	06-Jan-21	0.237 L	07-Jan-21 18:35	1
MeFOSAA		2355-31-9	ND	0.791	1.58	2.11		B1A0028	06-Jan-21	0.237 L	07-Jan-21 18:35	1
EtFOSAA		2991-50-6	ND	0.791	1.58	2.11		B1A0028	06-Jan-21	0.237 L	07-Jan-21 18:35	1
PFUnA		2058-94-8	ND	0.791	1.58	2.11		B1A0028	06-Jan-21	0.237 L	07-Jan-21 18:35	1
PFDoA		307-55-1	ND	0.791	1.58	2.11		B1A0028	06-Jan-21	0.237 L	07-Jan-21 18:35	1
PFTrDA		72629-94-8	ND	0.791	1.58	2.11		B1A0028	06-Jan-21	0.237 L	07-Jan-21 18:35	1
11CI-PF3OUdS		763051-92-9	ND	0.791	1.58	2.11		B1A0028	06-Jan-21	0.237 L	07-Jan-21 18:35	1
PFTeDA		376-06-7	ND	0.791	1.58	2.11		B1A0028	06-Jan-21	0.237 L	07-Jan-21 18:35	
Labeled Standar	rds	Type	% Recovery		Limits		Qualifiers	Batch	Extracted	Samp Size	Analyzed	Dilution
13C2-PFHxA		SURR	97.0		70 - 130			B1A0028	06-Jan-21	0.237 L	07-Jan-21 18:35	1
13C2-PFDA		SURR	100		70 - 130			B1A0028	06-Jan-21	0.237 L	07-Jan-21 18:35	
d5-EtFOSAA		SURR	82.5		70 - 130			B1A0028	06-Jan-21	0.237 L	07-Jan-21 18:35	1
13C3-HFPO-DA		SURR	93.0		70 - 130			B1A0028	06-Jan-21	0.237 L	07-Jan-21 18:35	1

LOD - Limit of Detection LOQ - Limit of quantitation Results reported to the DL.

When reported, PFHxS, PFOA, PFOS, MeFOSAA and EtFOSAA include both linear and branched isomers. Only the linear isomer is reported for all other analytes.

nu 1/15/21

Work Order 2101028 Page 8 of 212



Sample ID: W	VI-AF-1FB25-122	0									EPA Metho	d 537.1
Client Data						Labo	oratory Data					
Name:	CH2M Hill		Matrix:	Drin	king Water	Lab S	Sample:	2101028-0)2	Column:	BEH C18	
Project:	9000NVT8		Date Coll	ected: 30-I	Dec-20 11:35	Date	Received:	05-Jan-21	12:32			
Location:	1RW25											
Analyte		CAS Number	Conc. (ng/L)	DL	LOD	LOQ	Qualifiers	Batch	Extracted	Samp Size	Analyzed	Dilution
PFBS		375-73-5	ND	0.739	1.48	1.97		B1A0028	06-Jan-21	0.254 L	07-Jan-21 18:46	1
PFHxA		307-24-4	ND	0.739	1.48	1.97		B1A0028	06-Jan-21	0.254 L	07-Jan-21 18:46	I.
HFPO-DA		13252-13-6	ND	0.739	1.48	1.97		B1A0028	06-Jan-21	0.254 L	07-Jan-21 18:46	1
PFHpA		375-85-9	ND	0.739	1.48	1.97		B1A0028	06-Jan-21	0.254 L	07-Jan-21 18:46	F
ADONA		919005-14-4	ND	0.739	1.48	1.97		B1A0028	06-Jan-21	0.254 L	07-Jan-21 18:46	1
PFHxS		355-46-4	ND	0.739	1.48	1.97		B1A0028	06-Jan-21	0.254 L	07-Jan-21 18:46	F
PFOA		335-67-1	ND	0.739	1.48	1.97		B1A0028	06-Jan-21	0.254 L	07-Jan-21 18:46	1
PFNA		375-95-1	ND	0.739	1.48	1.97		B1A0028	06-Jan-21	0.254 L	07-Jan-21 18:46	1
PFOS		1763-23-1	ND	0.739	1.48	1.97		B1A0028	06-Jan-21	0.254 L	07-Jan-21 18:46	ľ
9CI-PF3ONS		756426-58-1	ND	0.739	1.48	1.97		B1A0028	06-Jan-21	0.254 L	07-Jan-21 18:46	1
PFDA		335-76-2	ND	0.739	1.48	1.97		B1A0028	06-Jan-21	0.254 L	07-Jan-21 18:46	1
MeFOSAA		2355-31-9	ND	0.739	1.48	1.97		B1A0028	06-Jan-21	0.254 L	07-Jan-21 18:46	L
EtFOSAA		2991-50-6	ND	0.739	1.48	1.97		B1A0028	06-Jan-21	0.254 L	07-Jan-21 18:46	1
PFUnA		2058-94-8	ND	0.739	1.48	1.97		B1A0028	06-Jan-21	0.254 L	07-Jan-21 18:46	1
PFDoA		307-55-1	ND	0.739	1.48	1.97		B1A0028	06-Jan-21	0.254 L	07-Jan-21 18:46	1
PFTrDA		72629-94-8	ND	0.739	1.48	1.97		B1A0028	06-Jan-21	0.254 L	07-Jan-21 18:46	-1
11Cl-PF3OUdS		763051-92-9	ND	0.739	1.48	1.97		B1A0028	06-Jan-21	0.254 L	07-Jan-21 18:46	1
PFTeDA		376-06-7	ND	0.739	1.48	1.97		B1A0028	06-Jan-21	0.254 L	07-Jan-21 18:46	11
Labeled Standar	ds	Type	% Recovery		Limits		Qualifiers	Batch	Extracted	Samp Size	Analyzed	Dilution
13C2-PFHxA		SURR	91.4		70 - 130			B1A0028	06-Jan-21	0.254 L	07-Jan-21 18:46	100
13C2-PFDA		SURR	95.5		70 - 130			B1A0028	06-Jan-21	0.254 L	07-Jan-21 18:46	
d5-EtFOSAA		SURR	96.2		70 - 130			B1A0028	06-Jan-21	0.254 L	07-Jan-21 18:46	
13C3-HFPO-DA		SURR	87.9		70 - 130			B1A0028	06-Jan-21	0.254 L	07-Jan-21 18:46	1

LOD - Limit of Detection LOQ - Limit of quantitation Results reported to the DL.

When reported, PFHxS, PFOA, PFOS, MeFOSAA and EtFOSAA include both linear and branched isomers. Only the linear isomer is reported for all other analytes.



Work Order 2101028 Page 10 of 212



Sample ID:	WI-AF-3RW18-12	220									EPA Metho	d 537.1
Client Data						Lab	oratory Data					
Name:	CH2M Hill		Matrix:	Drin	king Water	Lab	Sample:	2101028-0	03	Column:	BEH C18	
Project:	9000NVT8		Date Coll	ected: 30-E	Dec-20 11:00	Date	Received:	05-Jan-21	12:32		_	
Location:	3RW18											
Analyte		CAS Number	Conc. (ng/L)	DL	LOD	LOQ	Qualifiers	Batch	Extracted	Samp Size	Analyzed	Dilution
PFBS		375-73-5	ND	0.750	1.50	2.00		B1A0028	06-Jan-21	0.250 L	07-Jan-21 18:57	1
PFHxA		307-24-4	ND	0.750	1.50	2.00		B1A0028	06-Jan-21	0.250 L	07-Jan-21 18:57	Ĩ
HFPO-DA		13252-13-6	ND	0.750	1.50	2.00		B1A0028	06-Jan-21	0.250 L	07-Jan-21 18:57	1
PFHpA		375-85-9	ND	0.750	1.50	2.00		B1A0028	06-Jan-21	0.250 L	07-Jan-21 18:57	1
ADONA		919005-14-4	ND	0.750	1.50	2.00		B1A0028	06-Jan-21	0.250 L	07-Jan-21 18:57	1
PFHxS		355-46-4	ND	0.750	1.50	2.00		B1A0028	06-Jan-21	0.250 L	07-Jan-21 18:57	1
PFOA		335-67-1	ND	0.750	1.50	2.00		B1A0028	06-Jan-21	0.250 L	07-Jan-21 18:57	Ĩ
PFNA		375-95-1	ND	0.750	1.50	2.00		B1A0028	06-Jan-21	0.250 L	07-Jan-21 18:57	1
PFOS		1763-23-1	ND	0.750	1.50	2.00		B1A0028	06-Jan-21	0.250 L	07-Jan-21 18:57	1
9CI-PF3ONS		756426-58-1	ND	0.750	1.50	2.00		B1A0028	06-Jan-21	0.250 L	07-Jan-21 18:57	1
PFDA		335-76-2	ND	0.750	1.50	2.00		B1A0028	06-Јап-21	0.250 L	07-Jan-21 18:57	1
MeFOSAA		2355-31-9	ND	0.750	1.50	2.00		B1A0028	06-Јап-21	0.250 L	07-Jan-21 18:57	1
EtFOSAA		2991-50-6	ND	0.750	1.50	2.00		B1A0028	06-Jan-21	0.250 L	07-Jan-21 18:57	1
PFUnA		2058-94-8	ND	0.750	1.50	2.00		B1A0028	06-Jan-21	0.250 L	07-Jan-21 18:57	1
PFDoA		307-55-1	ND	0.750	1.50	2.00		B1A0028	06-Jan-21	0.250 L	07-Jan-21 18:57	1
PFTrDA		72629-94-8	ND	0.750	1.50	2.00		B1A0028	06-Jan-21	0.250 L	07-Jan-21 18:57	Y
11CI-PF3OUdS		763051-92-9	ND	0.750	1.50	2.00		B1A0028	06-Jan-21	0.250 L	07-Jan-21 18:57	1
PFTeDA		376-06-7	ND	0.750	1.50	2.00		B1A0028	06-Jan-21	0.250 L	07-Jan-21 18:57	1
Labeled Standa	ards	Type	% Recovery		Limits		Qualifiers	Batch	Extracted	Samp Size	Analyzed	Dilution
13C2-PFHxA		SURR	93.3		70 = 130			B1A0028	06-Jan-21	0.250 L	07-Jan-21 18:57	1
13C2-PFDA		SURR	96.3		70 - 130			B1A0028	06-Jan-21	0.250 L	07-Jan-21 18:57	1
d5-EtFOSAA		SURR	79.7		70 = 130			B1A0028	06-Jan-21	0.250 L	07-Jan-21 18:57	1
13C3-HFPO-DA	A	SURR	90.7		70 - 130			B1A0028	06-Jan-21	0.250 L	07-Jan-21 18:57	1

LOD - Limit of Detection LOQ - Limit of quantitation Results reported to the DL.

When reported, PFHxS, PFOA, PFOS, MeFOSAA and EtFOSAA include both linear and branched isomers. Only the linear isomer is reported for all other analytes.

ru 1/15/21

Work Order 2101028 Page 11 of 212



Sample ID: W	I-AF-3FB18-1220	0									EPA Metho	d 537.1
Client Data Name: Project:	CH2M Hill 9000NVT8		Matrix: Date Colle		rinking Water 0-Dec-20 11:00	Lab S	Fratory Data Sample: Received:	2101028-0 05-Jan-21		Column:	BEH C18	
Location: Analyte	3RW18	CAS Number	Conc. (ng/L)	DL	LOD	LOQ	Qualifiers	Batch	Extracted	Samp Size	Analyzed	Dilution
PFBS		375-73-5	ND	0.730	1.46	1.95		B1A0028	06-Jan-21	0.257 L	07-Jan-21 19:08	1
PFHxA		307-24-4	ND	0.730	1.46	1.95		B1A0028	06-Jan-21	0.257 L	07-Jan-21 19:08	1
HFPO-DA		13252-13-6	ND	0.730	1.46	1.95		B1A0028	06-Jan-21	0.257 L	07-Jan-21 19:08	
PFHpA		375-85-9	ND	0.730	1.46	1.95		B1A0028	06-Jan-21	0.257 L	07-Jan-21 19:08	
ADONA		919005-14-4	ND	0.730	1.46	1.95		B1A0028	06-Jan-21	0.257 L	07-Jan-21 19:08	1
PFHxS		355-46-4	ND	0.730	1.46	1.95		B1A0028	06-Jan-21	0.257 L	07-Jan-21 19:08	1
PFOA		335-67-1	ND	0.730	1.46	1.95		B1A0028	06-Jan-21	0.257 L	07-Jan-21 19:08	1
PFNA		375-95-1	ND	0.730	1.46	1.95		B1A0028	06-Jan-21	0.257 L	07-Jan-21 19:08	1
PFOS		1763-23-1	ND	0.730	1.46	1.95		B1A0028	06-Jan-21	0.257 L	07-Jan-21 19:08	1
9CI-PF3ONS		756426-58-1	ND	0.730	1.46	1.95		B1A0028	06-Jan-21	0.257 L	07-Jan-21 19:08	1
PFDA		335-76-2	ND	0.730	1.46	1.95		B1A0028	06-Jan-21	0.257 L	07-Jan-21 19:08	1
MeFOSAA		2355-31-9	ND	0.730	1.46	1.95		B1A0028	06-Jan-21	0.257 L	07-Jan-21 19:08	I
EtFOSAA		2991-50-6	ND	0.730	1.46	1.95		B1A0028	06-Jan-21	0.257 L	07-Jan-21 19:08	1
PFUnA		2058-94-8	ND	0.730	1.46	1.95		B1A0028	06-Jan-21	0.257 L	07-Jan-21 19:08	1
PFDoA		307-55-1	ND	0.730	1.46	1.95		B1A0028	06-Jan-21	0.257 L	07-Jan-21 19:08	1
PFTrDA		72629-94-8	ND	0.730	1.46	1.95		B1A0028	06-Jan-21	0.257 L	07-Jan-21 19:08	1
11Cl-PF3OUdS		763051-92-9	ND	0.730	1.46	1.95		B1A0028	06-Jan-21	0.257 L	07-Jan-21 19:08	1
PFTeDA		376-06-7	ND	0.730	1.46	1.95		B1A0028	06-Jan-21	0.257 L	07-Jan-21 19:08	1
Labeled Standard	is	Туре	% Recovery		Limits		Qualifiers	Batch	Extracted	Samp Size	Analyzed	Dilution
13C2-PFHxA		SURR	93.5		70 - 130			B1A0028	06-Jan-21	0.257 L	07-Jan-21 19:08	
13C2-PFDA		SURR	102		70 - 130			B1A0028	06-Jan-21	0.257 L	07-Jan-21 19:08	
d5-EtFOSAA		SURR	88.3		70 - 130			B1A0028	06-Jan-21	0.257 L	07-Jan-21 19:08	
13C3-HFPO-DA		SURR	90.2		70 - 130			B1A0028	06-Jan-21	0,257 L	07-Jan-21 19:08	1

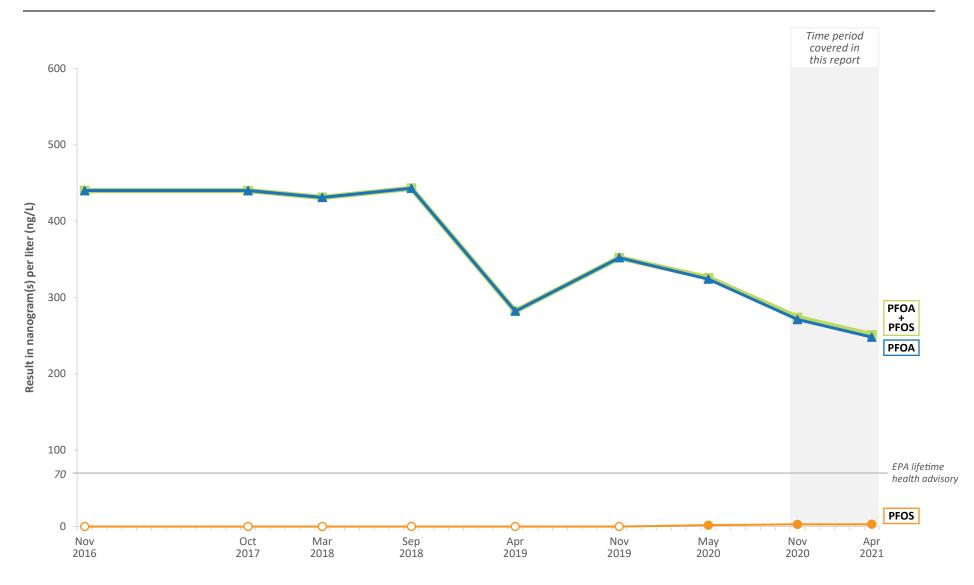
LOD - Limit of Detection LOQ - Limit of quantitation Results reported to the DL.

When reported, PFHxS, PFOA, PFOS, MeFOSAA and EtFOSAA include both linear and branched isomers. Only the linear isomer is reported for all other analytes.



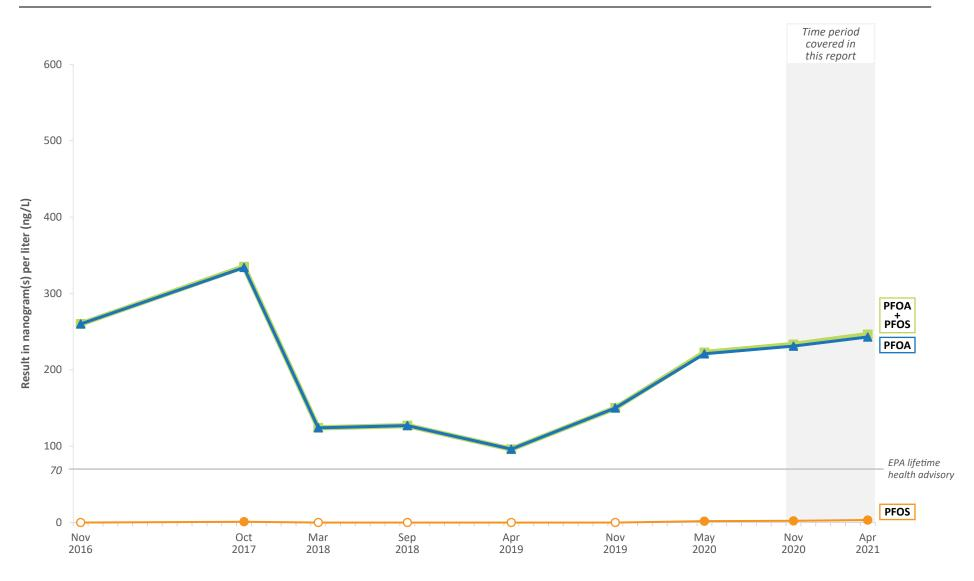
Work Order 2101028 Page 12 of 212

Attachment 4 Trend Graphs



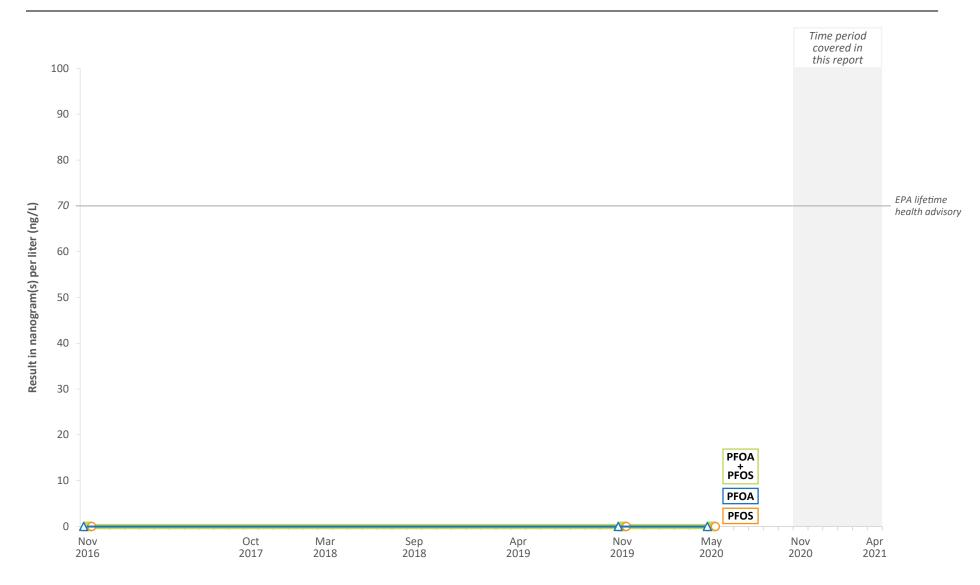
- 1. The U.S. Environmental Protection Agency lifetime health advisory for combined PFOA and PFOS is 70 nanograms per liter.
- 2. Empty data points indicate non-detect values.

Figure A4-1.
PFOS and PFOA in Drinking Water at Sample Location WI-CV-1RW01



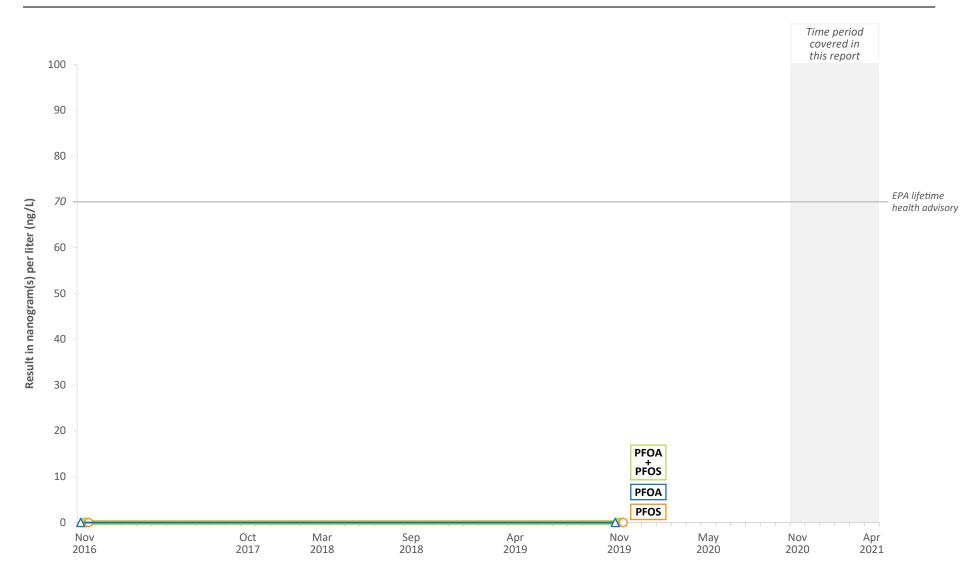
- 1. The U.S. Environmental Protection Agency lifetime health advisory for combined PFOA and PFOS is 70 nanograms per liter.
- 2. Empty data points indicate non-detect values.

Figure A4-2.
PFOS and PFOA in Drinking Water at Sample Location WI-CV-1RW07



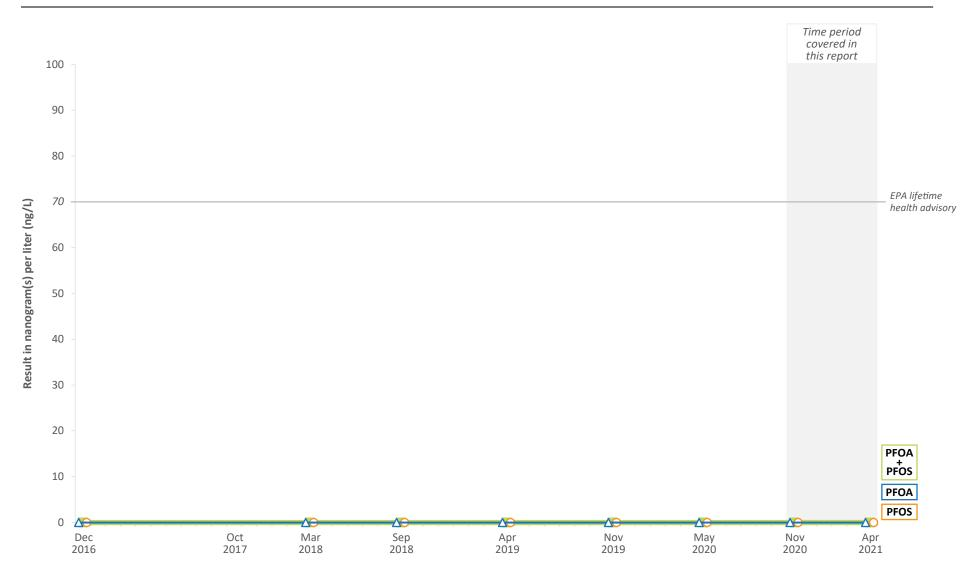
- 1. The U.S. Environmental Protection Agency lifetime health advisory for combined PFOA and PFOS is 70 nanograms per liter.
- 2. Empty data points indicate non-detect values.

Figure A4-3.
PFOS and PFOA in Drinking Water at Sample Location WI-CV-1RW09



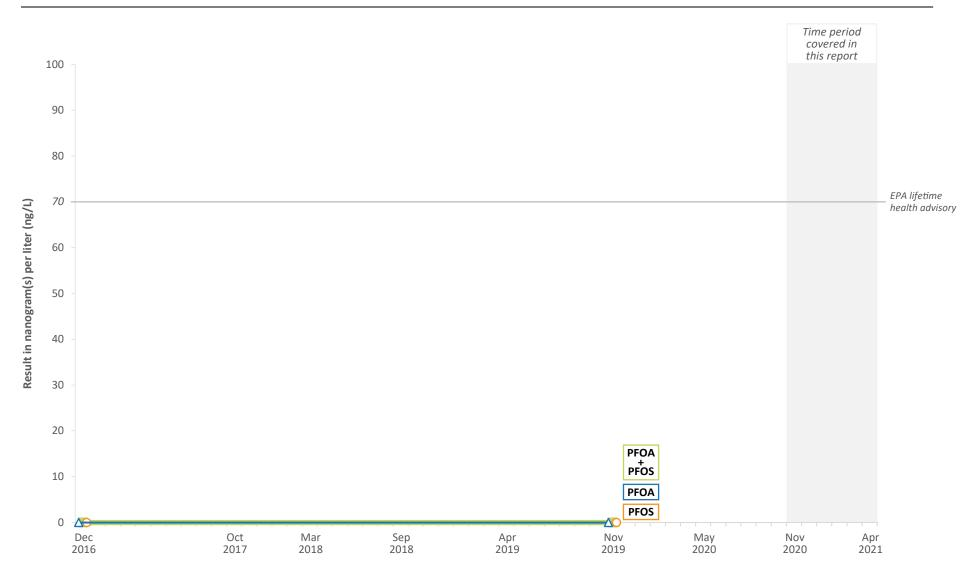
- 1. The U.S. Environmental Protection Agency lifetime health advisory for combined PFOA and PFOS is 70 nanograms per liter.
- 2. Empty data points indicate non-detect values.

Figure A4-4.
PFOS and PFOA in Drinking Water at Sample Location WI-CV-1RW10



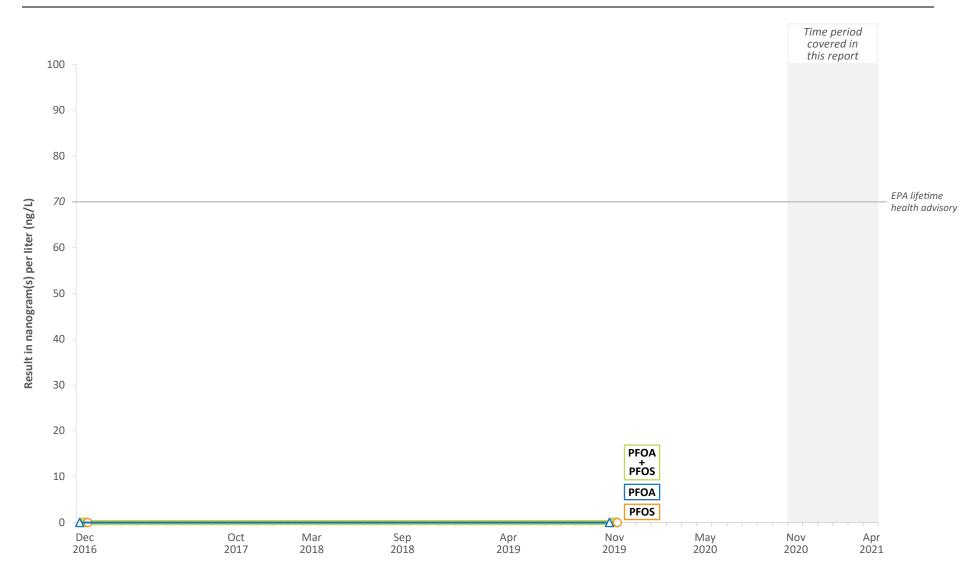
- 1. The U.S. Environmental Protection Agency lifetime health advisory for combined PFOA and PFOS is 70 nanograms per liter.
- 2. Empty data points indicate non-detect values.

Figure A4-5.
PFOS and PFOA in Drinking Water at Sample Location WI-CV-1RW14



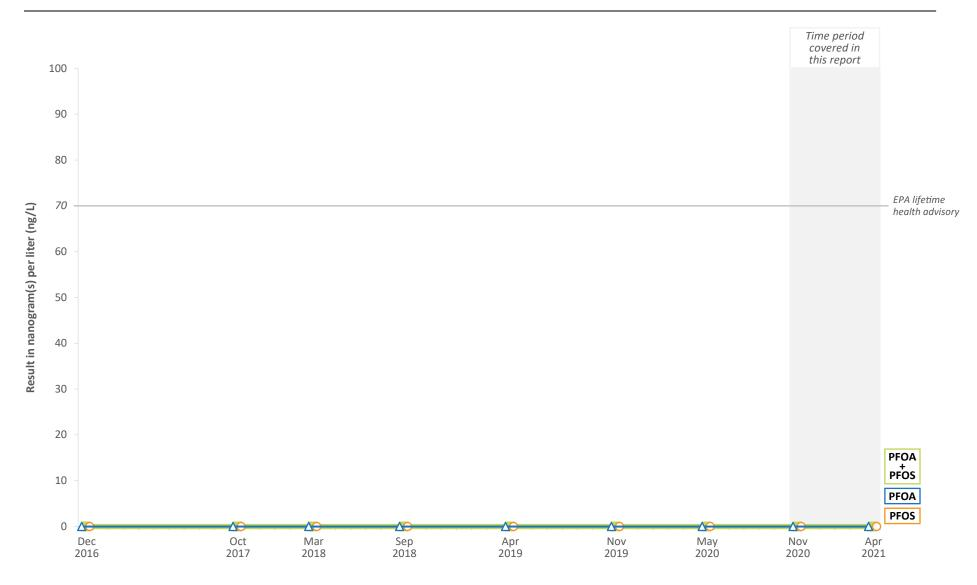
- 1. The U.S. Environmental Protection Agency lifetime health advisory for combined PFOA and PFOS is 70 nanograms per liter.
- 2. Empty data points indicate non-detect values.

Figure A4-6.
PFOS and PFOA in Drinking Water at Sample Location WI-CV-1RW20



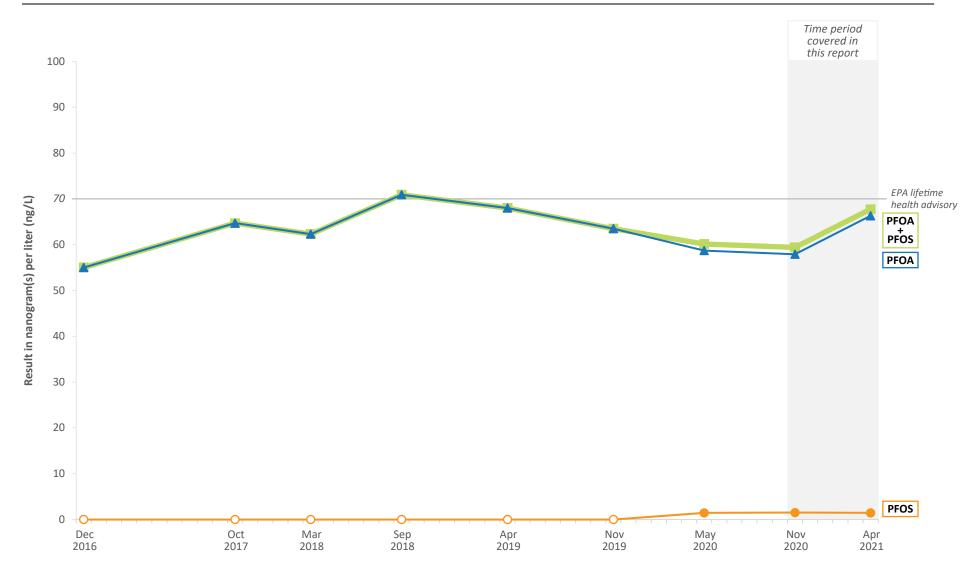
- 1. The U.S. Environmental Protection Agency lifetime health advisory for combined PFOA and PFOS is 70 nanograms per liter.
- 2. Empty data points indicate non-detect values.

Figure A4-7.
PFOS and PFOA in Drinking Water at Sample Location WI-CV-1RW21



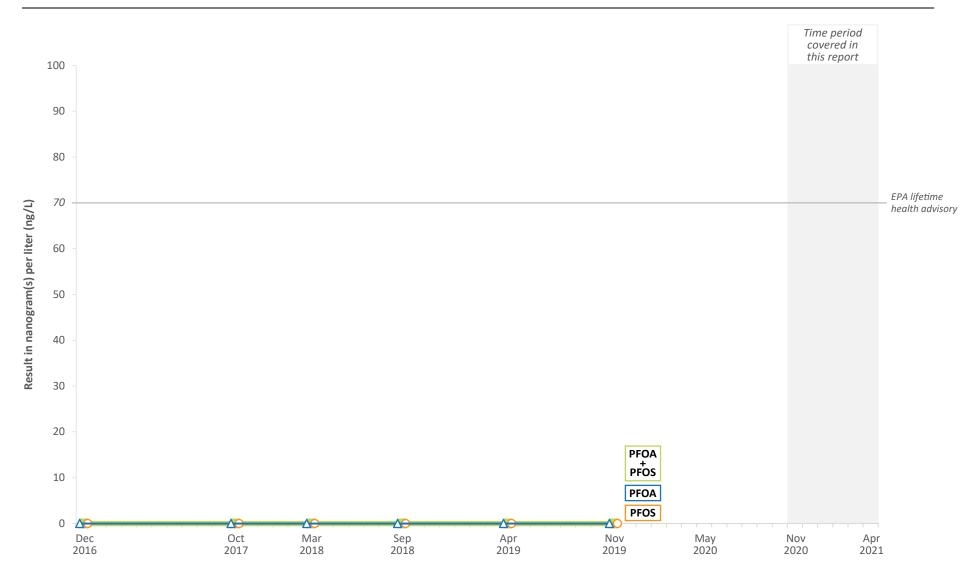
- 1. The U.S. Environmental Protection Agency lifetime health advisory for combined PFOA and PFOS is 70 nanograms per liter.
- 2. Empty data points indicate non-detect values.

Figure A4-8.
PFOS and PFOA in Drinking Water at Sample Location WI-CV-1RW22



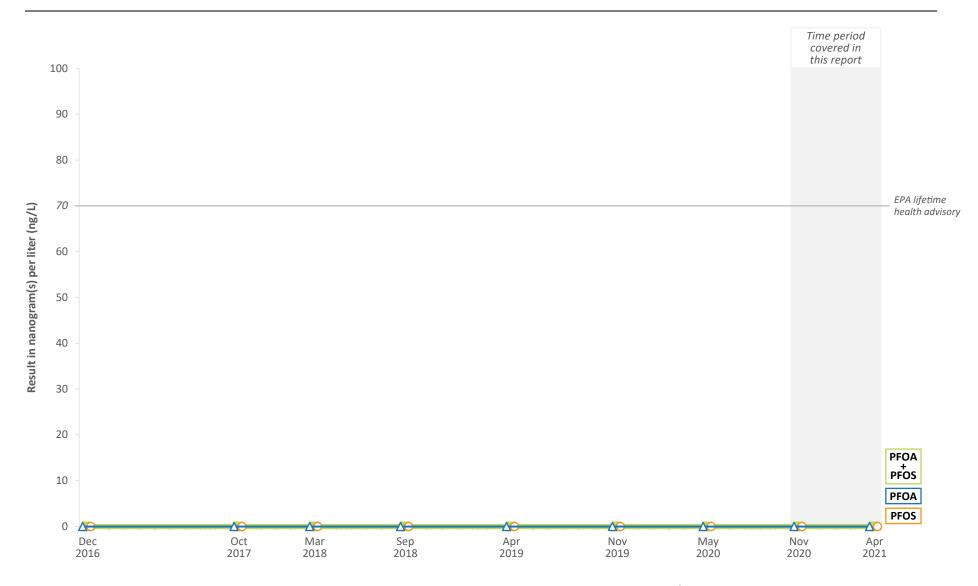
- 1. The U.S. Environmental Protection Agency lifetime health advisory for combined PFOA and PFOS is 70 nanograms per liter.
- 2. Empty data points indicate non-detect values.

Figure A4-9.
PFOS and PFOA in Drinking Water at Sample Location WI-CV-1RW23



- 1. The U.S. Environmental Protection Agency lifetime health advisory for combined PFOA and PFOS is 70 nanograms per liter.
- 2. Empty data points indicate non-detect values.

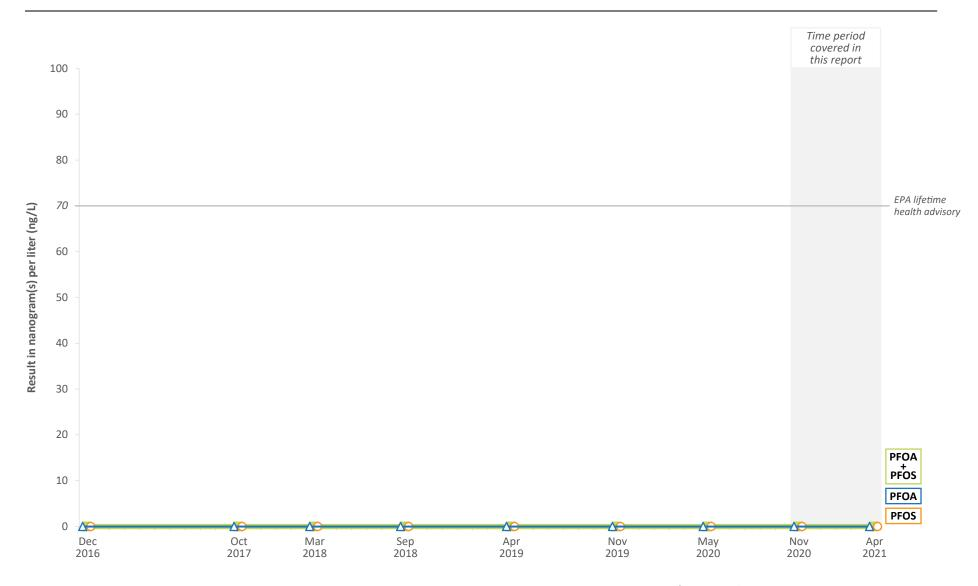
Figure A4-10.
PFOS and PFOA in Drinking Water at Sample Location WI-CV-1RW24



- 1. The U.S. Environmental Protection Agency lifetime health advisory for combined PFOA and PFOS is 70 nanograms per liter.
- 2. Empty data points indicate non-detect values.

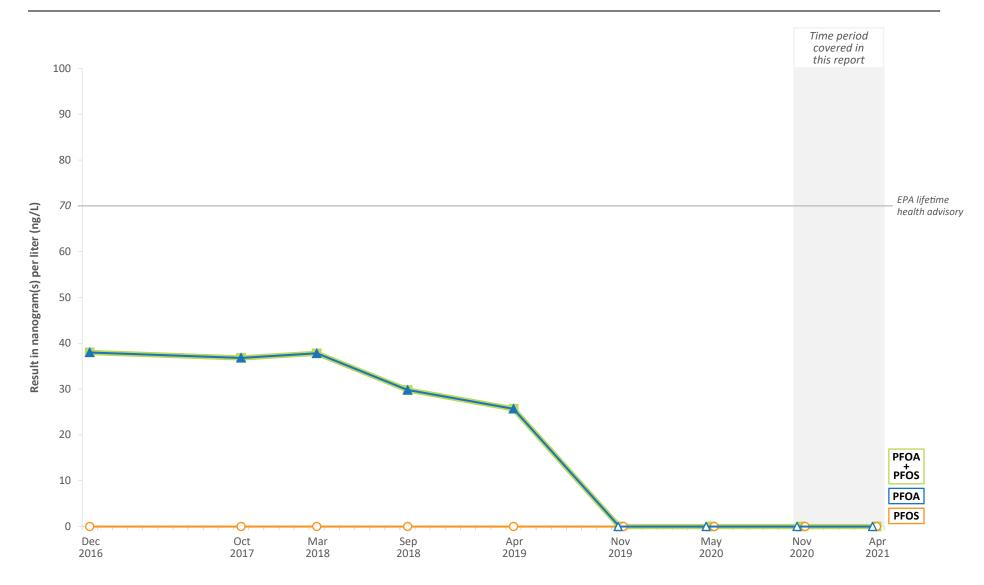
Figure A4-11.

PFOS and PFOA in Drinking Water at Sample Location WI-CV-1RW25



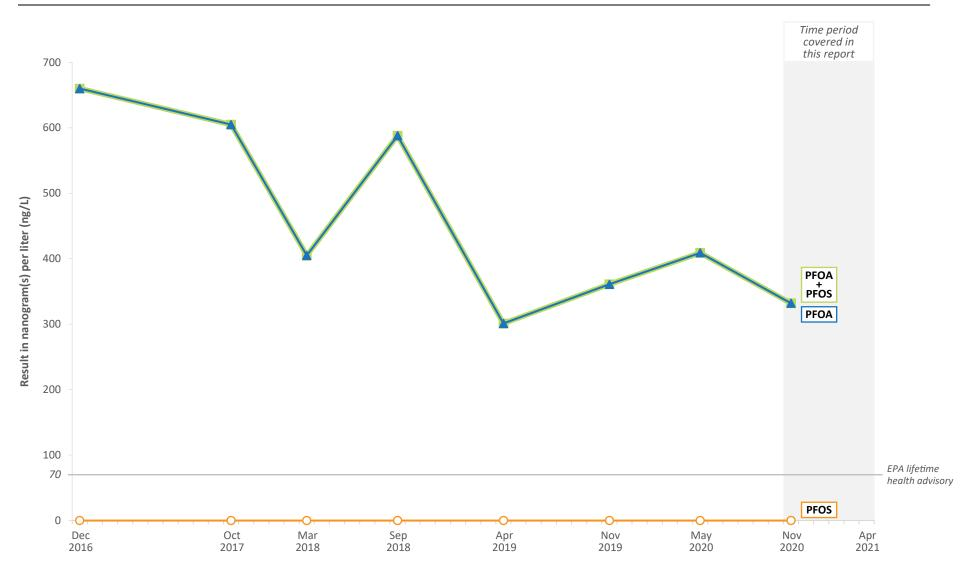
- 1. The U.S. Environmental Protection Agency lifetime health advisory for combined PFOA and PFOS is 70 nanograms per liter.
- 2. Empty data points indicate non-detect values.

Figure A4-12.
PFOS and PFOA in Drinking Water at Sample Location WI-CV-1RW26



- 1. The U.S. Environmental Protection Agency lifetime health advisory for combined PFOA and PFOS is 70 nanograms per liter.
- 2. Empty data points indicate non-detect values.

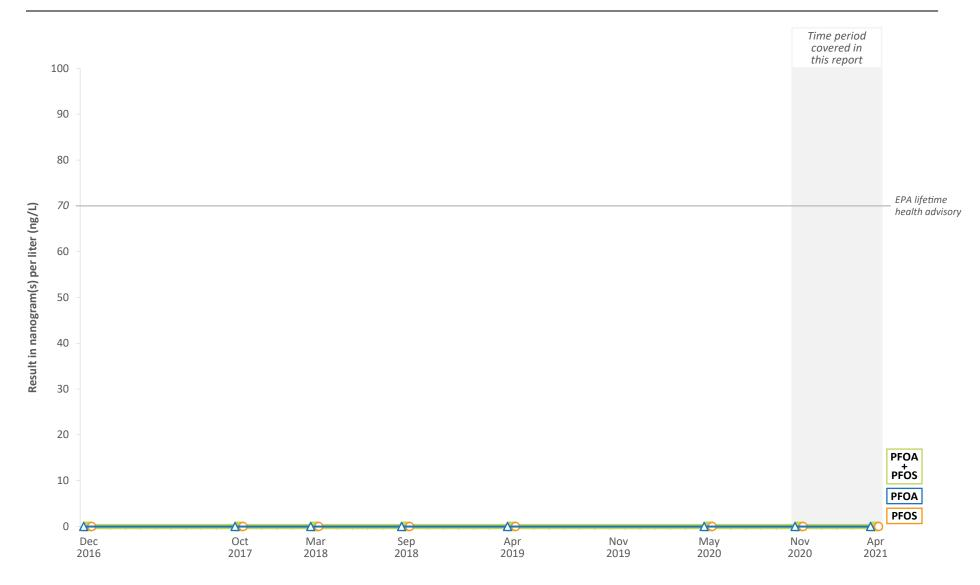
Figure A4-13.
PFOS and PFOA in Drinking Water at Sample Location WI-CV-1RW27



- 1. The U.S. Environmental Protection Agency lifetime health advisory for combined PFOA and PFOS is 70 nanograms per liter.
- 2. Empty data points indicate non-detect values.

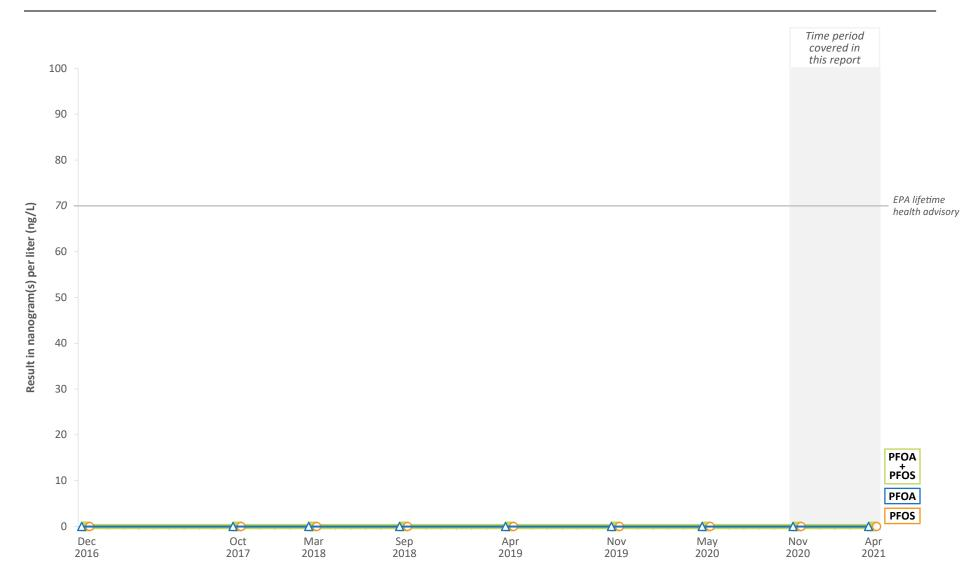
Figure A4-14.
PFOS and PFOA in Drinking Water at Sample Location WI-CV-1RW34





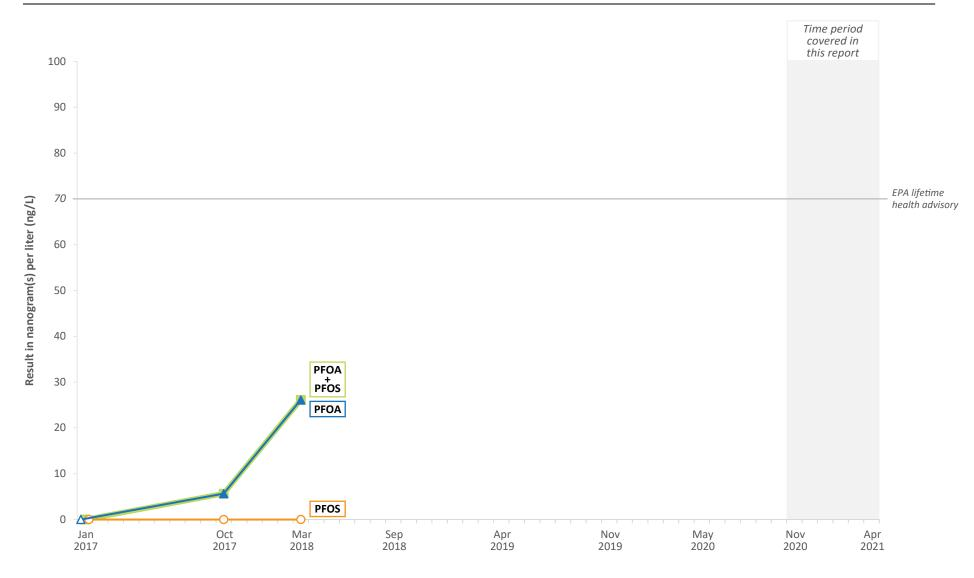
- 1. The U.S. Environmental Protection Agency lifetime health advisory for combined PFOA and PFOS is 70 nanograms per liter.
- 2. Empty data points indicate non-detect values.

Figure A4-15.
PFOS and PFOA in Drinking Water at Sample Location WI-CV-1RW37



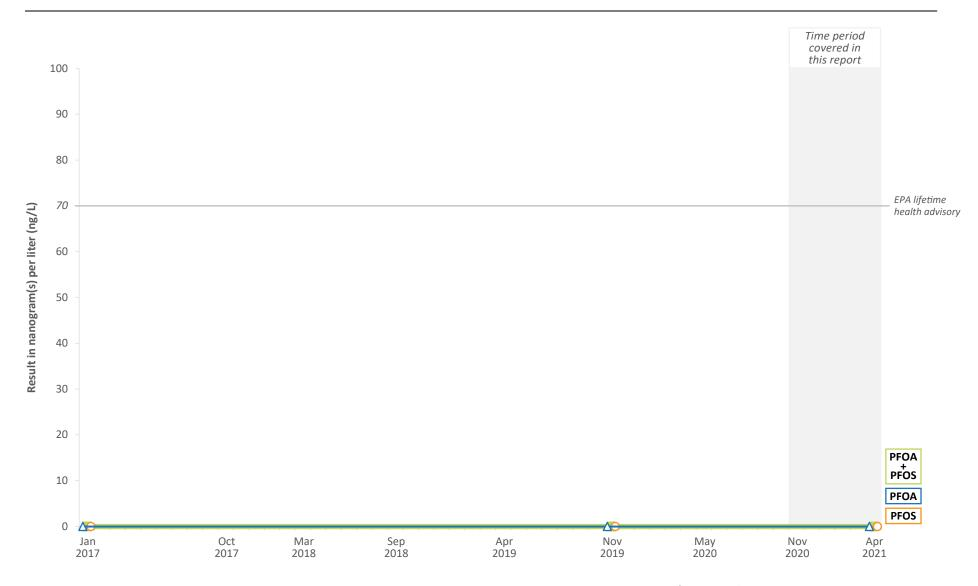
- 1. The U.S. Environmental Protection Agency lifetime health advisory for combined PFOA and PFOS is 70 nanograms per liter.
- 2. Empty data points indicate non-detect values.

Figure A4-16.
PFOS and PFOA in Drinking Water at Sample Location WI-CV-1RW40



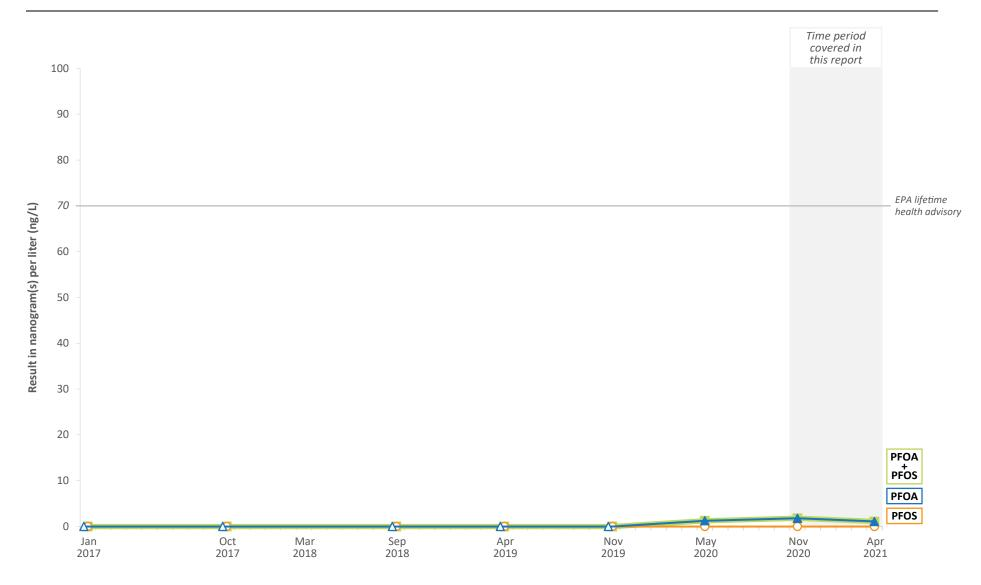
- 1. The U.S. Environmental Protection Agency lifetime health advisory for combined PFOA and PFOS is 70 nanograms per liter.
- 2. Empty data points indicate non-detect values.
- 3. The WI-CV-1RW60 well sampling location was taken off-line after the March 2018 sampling event.

Figure A4-17.
PFOS and PFOA in Drinking Water at Sample Location WI-CV-1RW60



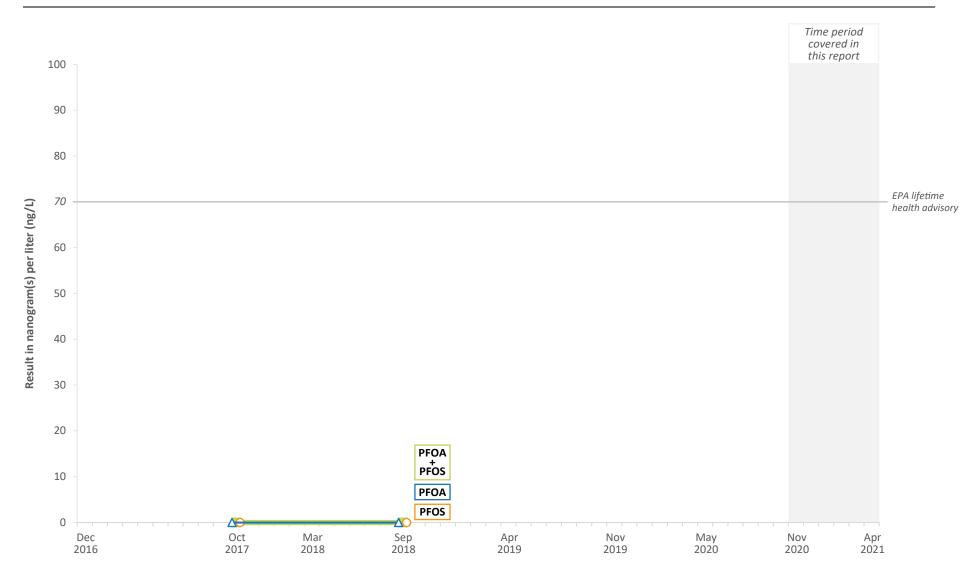
- 1. The U.S. Environmental Protection Agency lifetime health advisory for combined PFOA and PFOS is 70 nanograms per liter.
- 2. Empty data points indicate non-detect values.

Figure A4-18.
PFOS and PFOA in Drinking Water at Sample Location WI-CV-1RW67



- 1. The U.S. Environmental Protection Agency lifetime health advisory for combined PFOA and PFOS is 70 nanograms per liter.
- 2. Empty data points indicate non-detect values.

Figure A4-19.
PFOS and PFOA in Drinking Water at Sample Location WI-CV-1RW72



- 1. The U.S. Environmental Protection Agency lifetime health advisory for combined PFOA and PFOS is 70 nanograms per liter.
- 2. Empty data points indicate non-detect values.

Figure A4-20.
PFOS and PFOA in Drinking Water at Sample Location WI-CV-1RW89

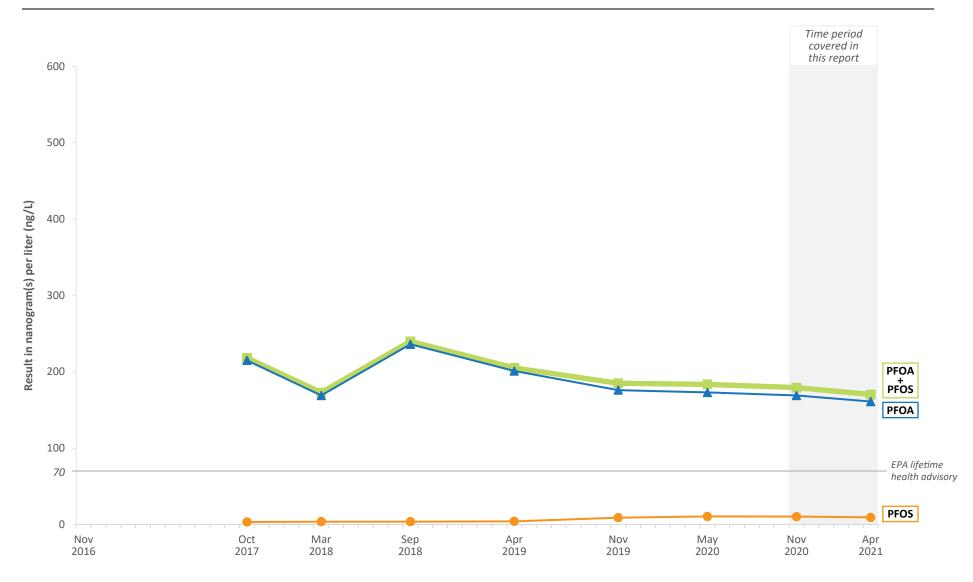
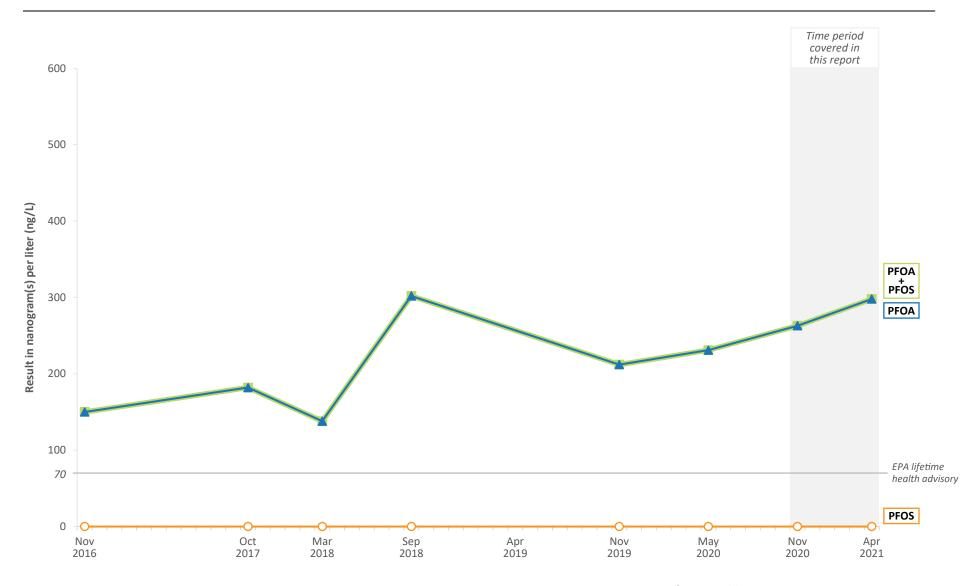


Figure A4-21.
PFOS and PFOA in Drinking Water at Sample Location WI-CV-1RW90

Naval Air Station Whidbey Island Coupeville, Washington

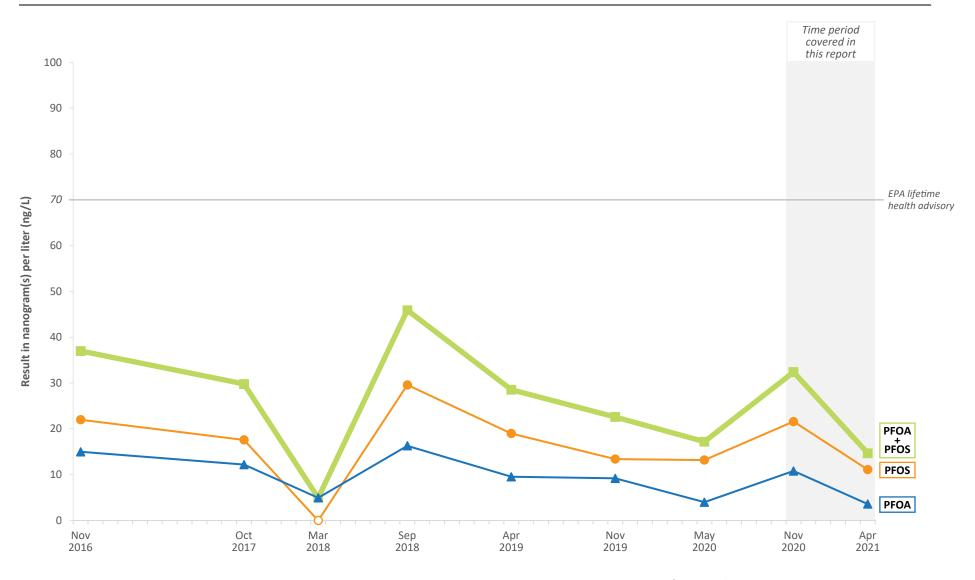
Note:

1. The U.S. Environmental Protection Agency lifetime health advisory for combined PFOA and PFOS is 70 nanograms per liter.



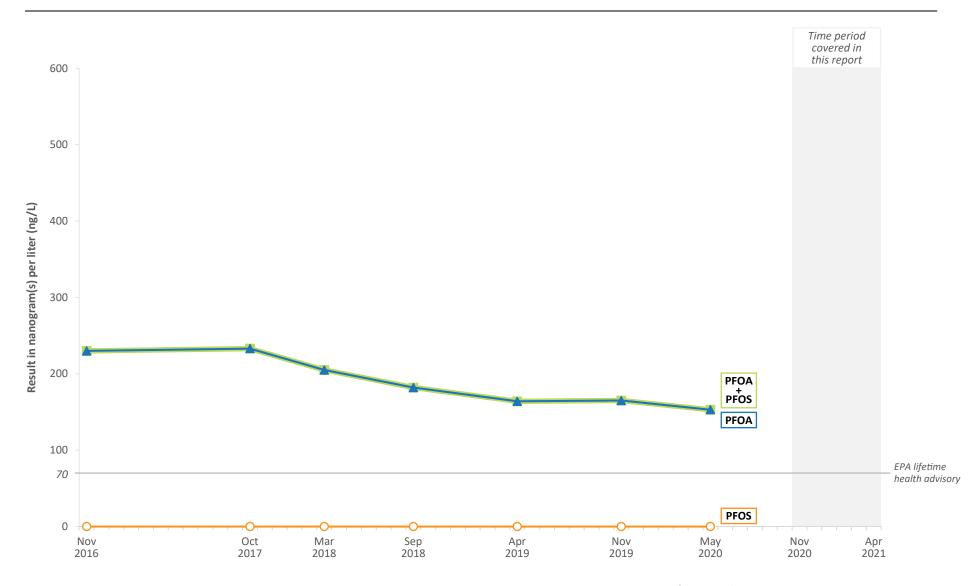
- 1. The U.S. Environmental Protection Agency lifetime health advisory for combined PFOA and PFOS is 70 nanograms per liter.
- 2. Empty data points indicate non-detect values.

Figure A4-22.
PFOS and PFOA in Drinking Water at Sample Location WI-CV-2RW02



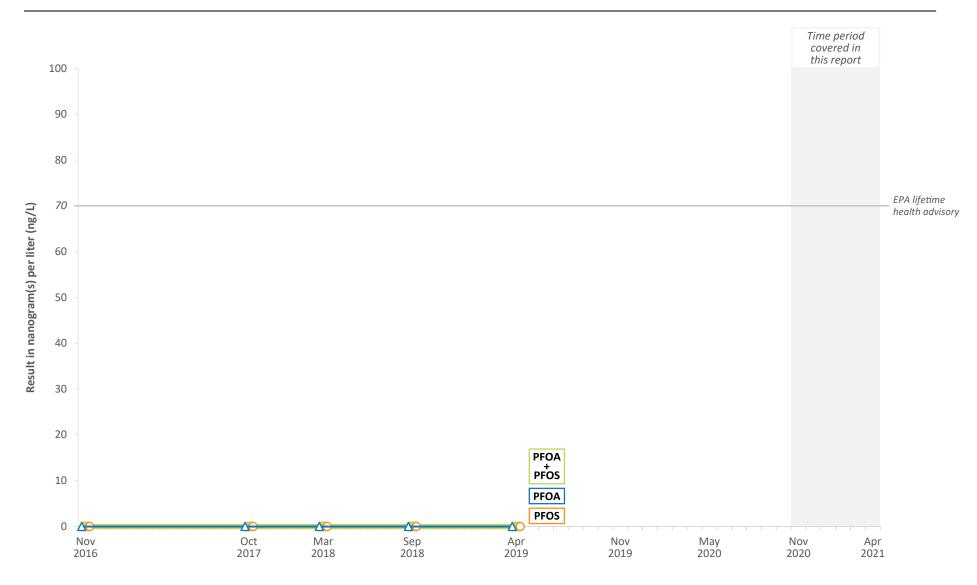
- 1. The U.S. Environmental Protection Agency lifetime health advisory for combined PFOA and PFOS is 70 nanograms per liter.
- 2. Empty data points indicate non-detect values.

Figure A4-23.
PFOS and PFOA in Drinking Water at Sample Location WI-CV-2RW04



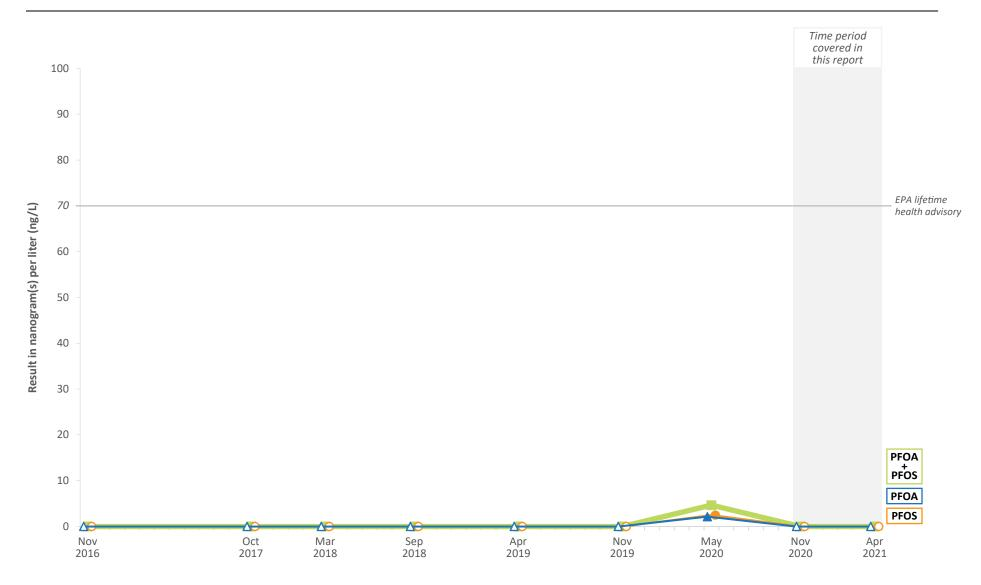
- 1. The U.S. Environmental Protection Agency lifetime health advisory for combined PFOA and PFOS is 70 nanograms per liter.
- 2. Empty data points indicate non-detect values.

Figure A4-24.
PFOS and PFOA in Drinking Water at Sample Location WI-CV-2RW06



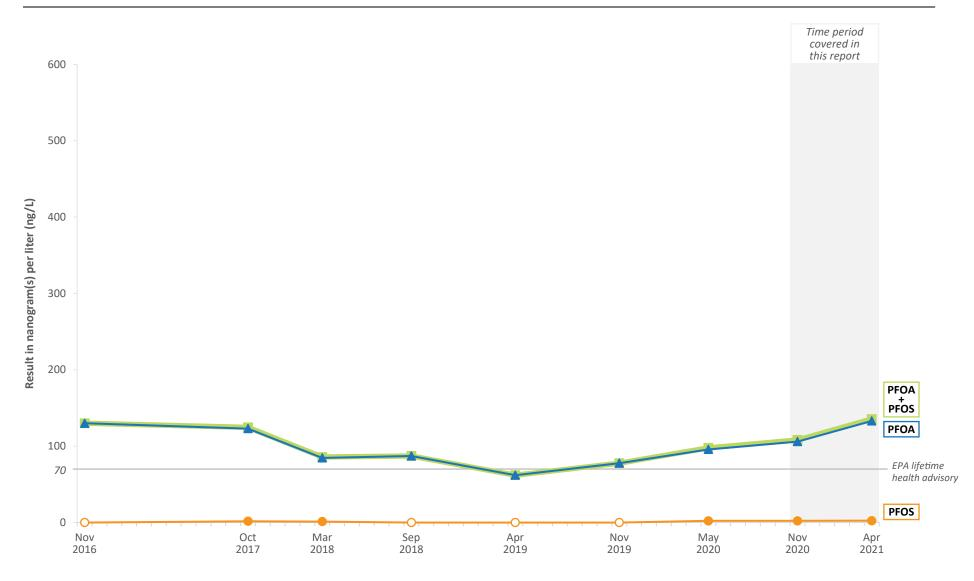
- 1. The U.S. Environmental Protection Agency lifetime health advisory for combined PFOA and PFOS is 70 nanograms per liter.
- 2. Empty data points indicate non-detect values.

Figure A4-25.
PFOS and PFOA in Drinking Water at Sample Location WI-CV-3RW04



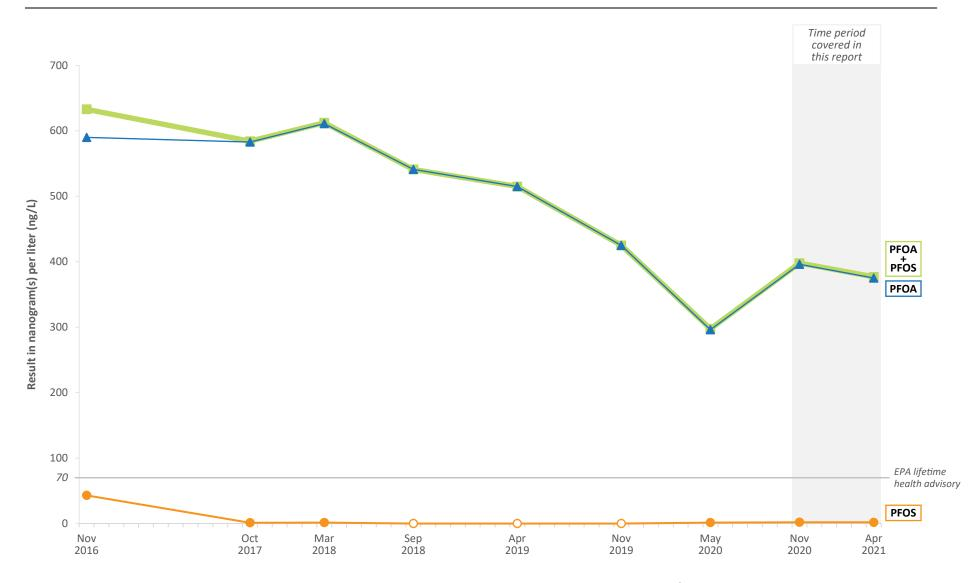
- 1. The U.S. Environmental Protection Agency lifetime health advisory for combined PFOA and PFOS is 70 nanograms per liter.
- 2. Empty data points indicate non-detect values.

Figure A4-26.
PFOS and PFOA in Drinking Water at Sample Location WI-CV-3RW07



- 1. The U.S. Environmental Protection Agency lifetime health advisory for combined PFOA and PFOS is 70 nanograms per liter.
- 2. Empty data points indicate non-detect values.

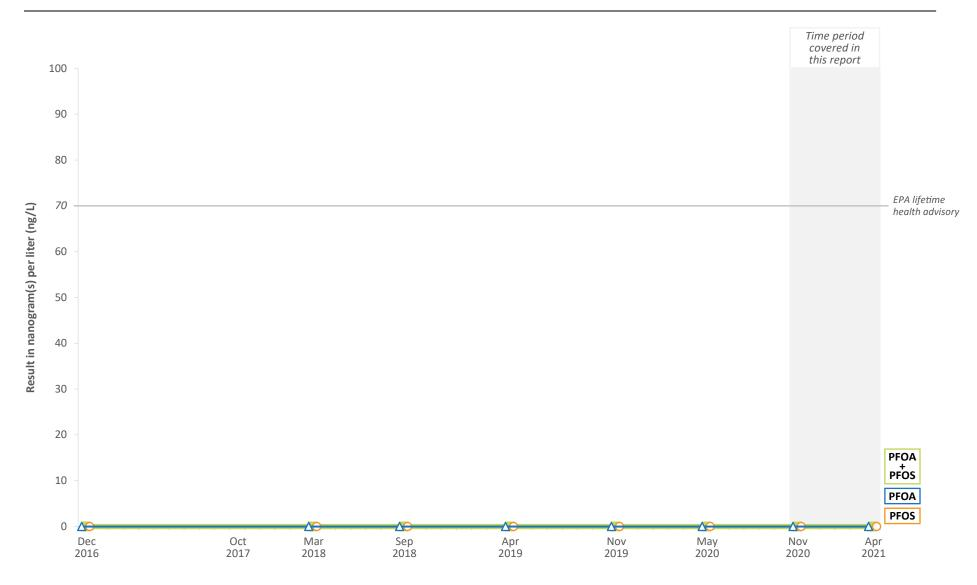
Figure A4-27.
PFOS and PFOA in Drinking Water at Sample Location WI-CV-3RW10



- 1. The U.S. Environmental Protection Agency lifetime health advisory for combined PFOA and PFOS is 70 nanograms per liter.
- 2. Empty data points indicate non-detect values.

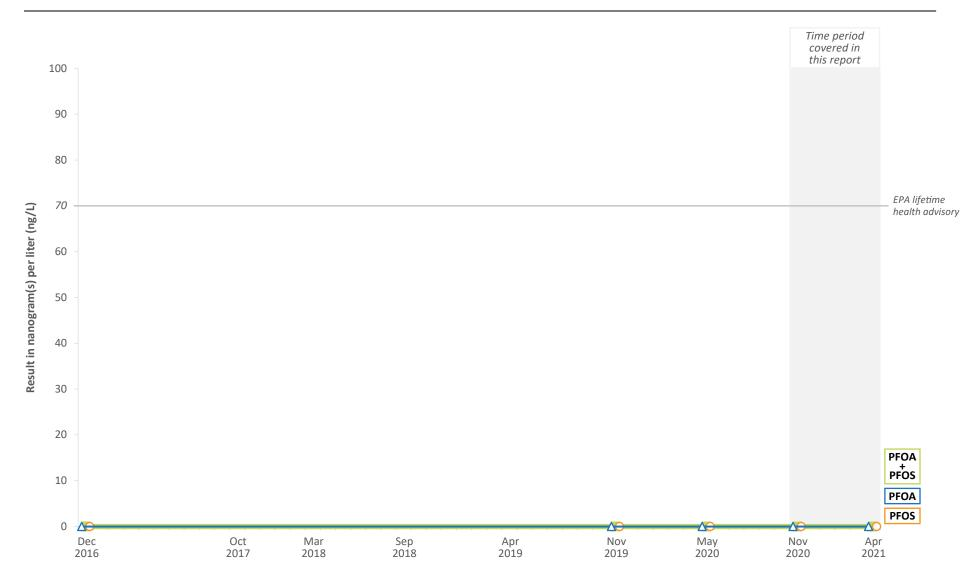
Figure A4-28.
PFOS and PFOA in Drinking Water at Sample Location WI-CV-3RW11





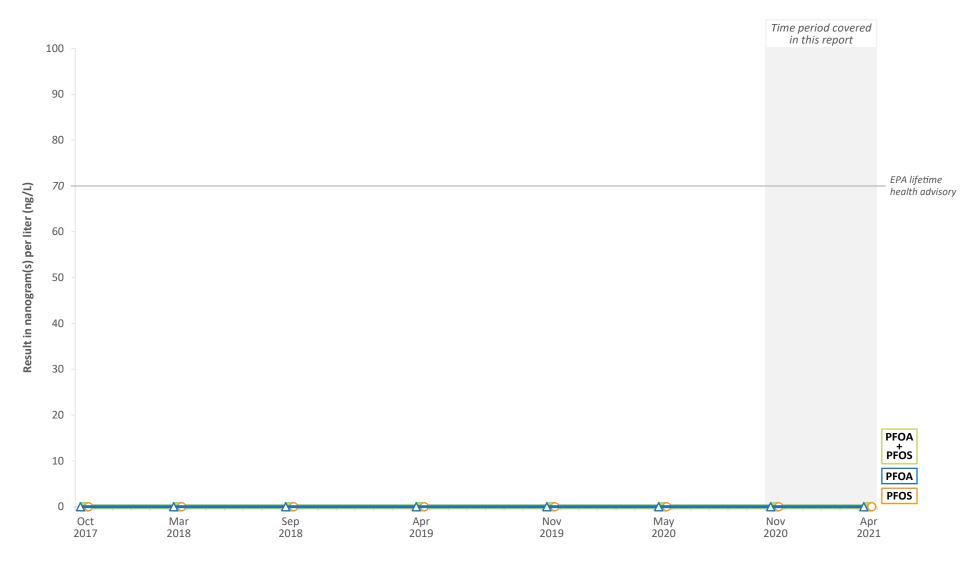
- 1. The U.S. Environmental Protection Agency lifetime health advisory for combined PFOA and PFOS is 70 nanograms per liter.
- 2. Empty data points indicate non-detect values.

Figure A4-29.
PFOS and PFOA in Drinking Water at Sample Location WI-CV-3RW17



- 1. The U.S. Environmental Protection Agency lifetime health advisory for combined PFOA and PFOS is 70 nanograms per liter.
- 2. Empty data points indicate non-detect values.

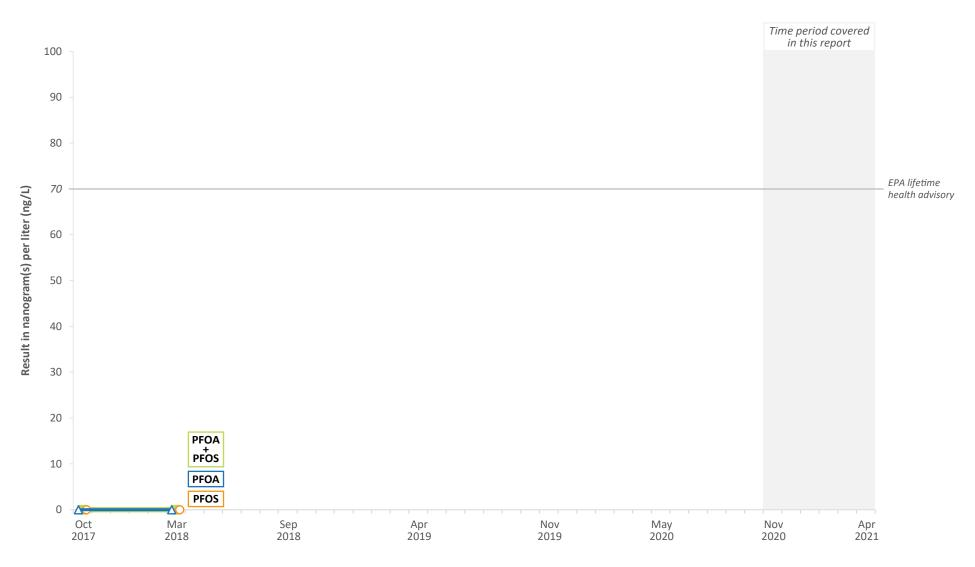
Figure A4-30.
PFOS and PFOA in Drinking Water at Sample Location WI-CV-3RW18



Notes:

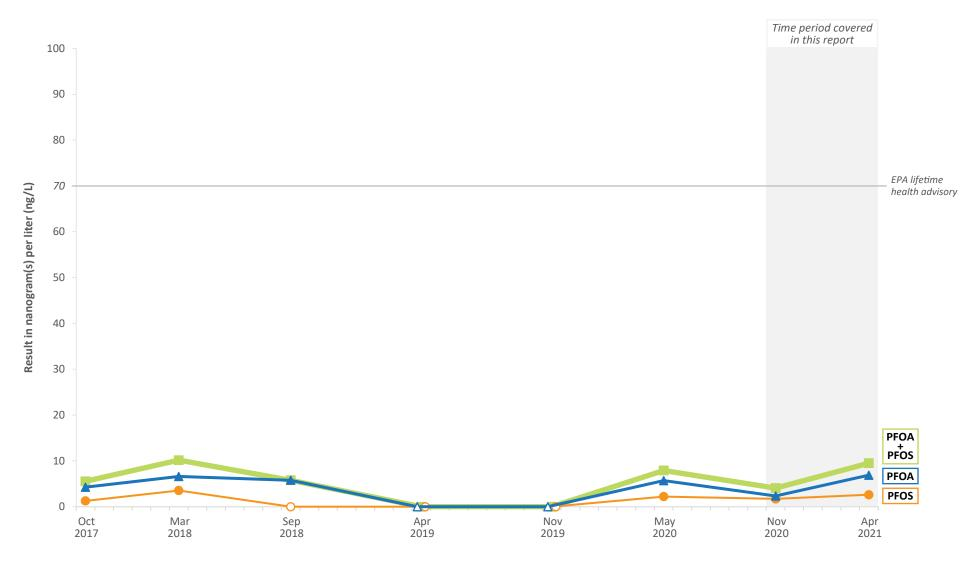
- 1. The U.S. Environmental Protection Agency lifetime health advisory for combined PFOA and PFOS is 70 nanograms per liter.
- 2. Empty data points indicate non-detect values.

Figure A4-31.
PFOS and PFOA in Drinking Water at Sample Location WI-AF-1RW01



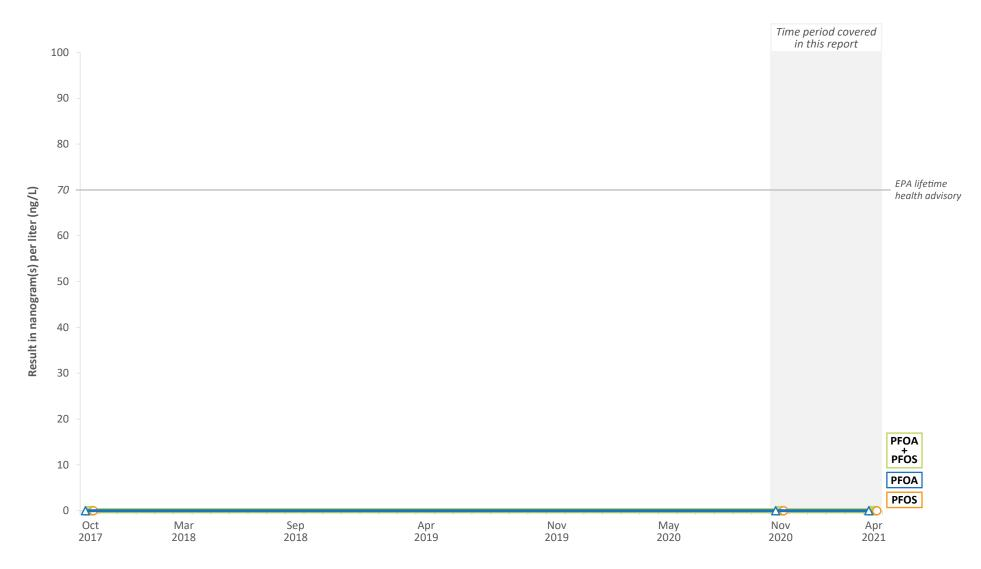
- 1. The U.S. Environmental Protection Agency lifetime health advisory for combined PFOA and PFOS is 70 nanograms per liter.
- 2. Empty data points indicate non-detect values.

Figure A4-32.
PFOS and PFOA in Drinking Water at Sample Location WI-AF-1RW11



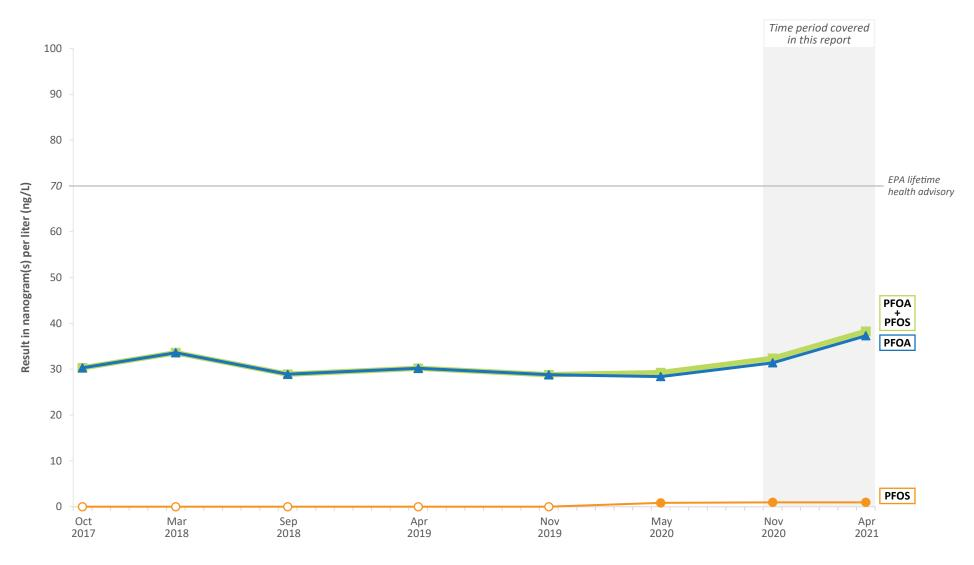
- 1. The U.S. Environmental Protection Agency lifetime health advisory for combined PFOA and PFOS is 70 nanograms per liter.
- 2. Empty data points indicate non-detect values.

Figure A4-33.
PFOS and PFOA in Drinking Water at Sample Location WI-AF-1RW12



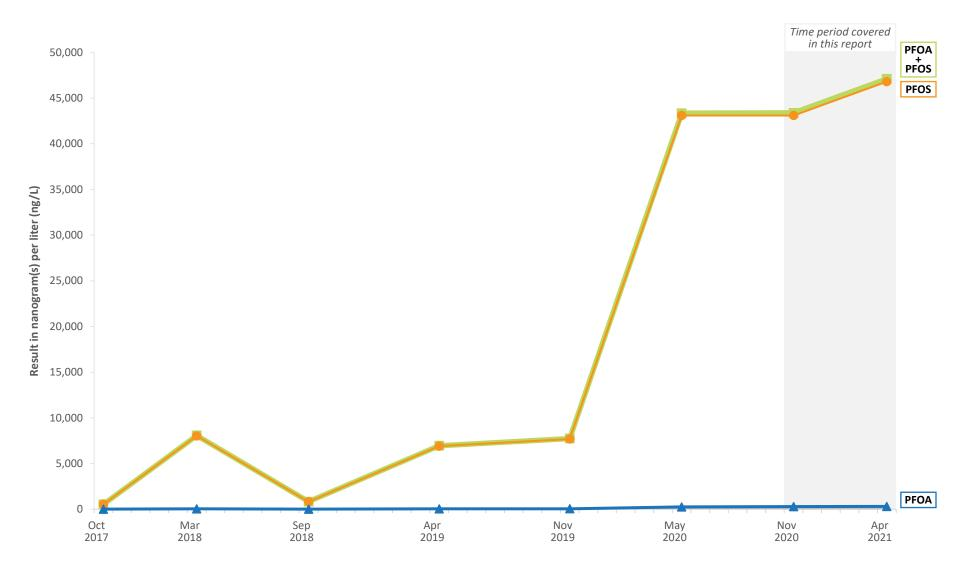
- 1. The U.S. Environmental Protection Agency lifetime health advisory for combined PFOA and PFOS is 70 nanograms per liter.
- 2. Empty data points indicate non-detect values.

Figure A4-34.
PFOS and PFOA in Drinking Water at Sample Location WI-AF-1RW25



- 1. The U.S. Environmental Protection Agency lifetime health advisory for combined PFOA and PFOS is 70 nanograms per liter.
- 2. Empty data points indicate non-detect values.

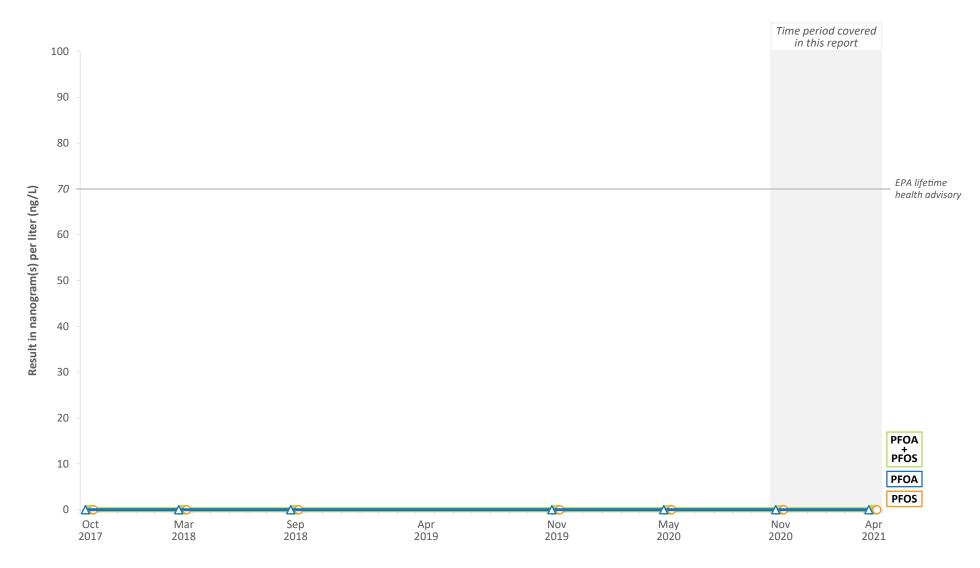
Figure A4-35.
PFOS and PFOA in Drinking Water at Sample Location WI-AF-1RW28



Note:

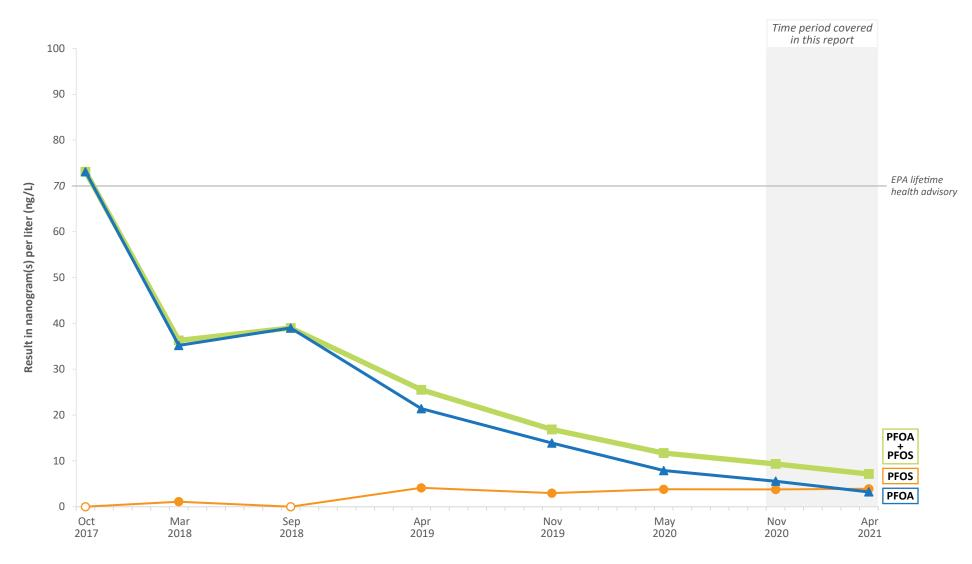
1. The U.S. Environmental Protection Agency lifetime health advisory for combined PFOA and PFOS is 70 nanograms per liter.

Figure A4-36.
PFOS and PFOA in Drinking Water at Sample Location WI-AF-1RW32



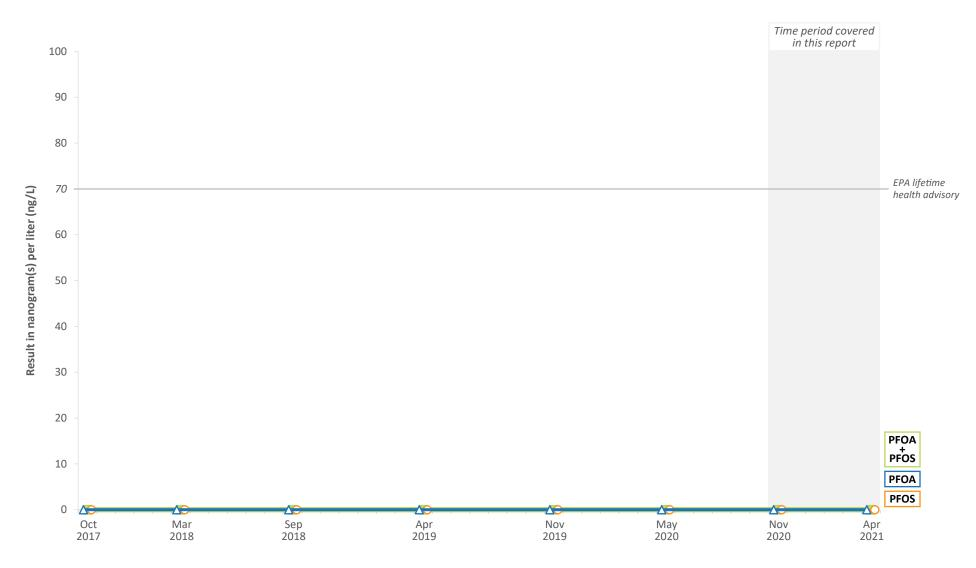
- 1. The U.S. Environmental Protection Agency lifetime health advisory for combined PFOA and PFOS is 70 nanograms per liter.
- 2. Empty data points indicate non-detect values.

Figure A4-37.
PFOS and PFOA in Drinking Water at Sample Location WI-AF-1RW33



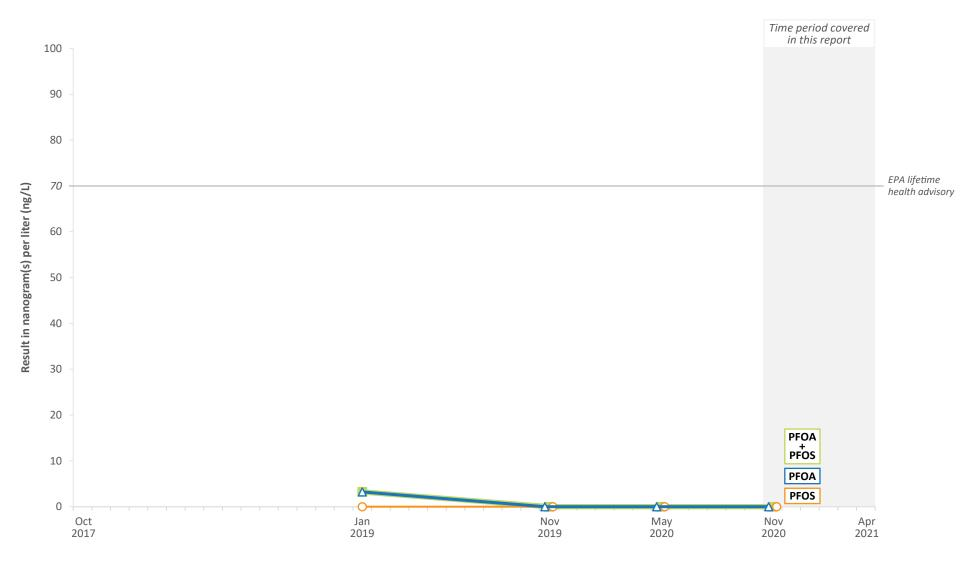
- 1. The U.S. Environmental Protection Agency lifetime health advisory for combined PFOA and PFOS is 70 nanograms per liter.
- 2. Empty data points indicate non-detect values.

Figure A4-38.
PFOS and PFOA in Drinking Water at Sample Location WI-AF-1RW40



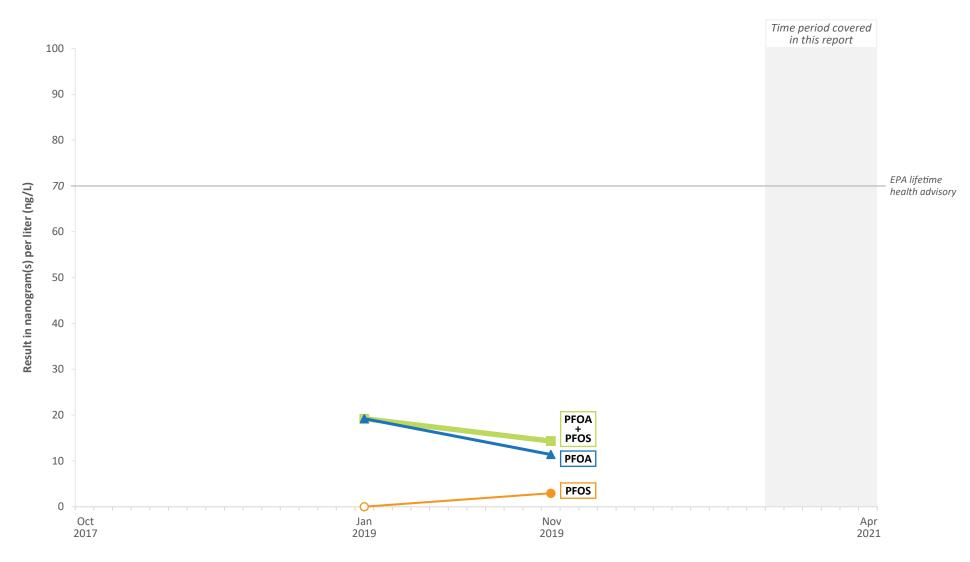
- 1. The U.S. Environmental Protection Agency lifetime health advisory for combined PFOA and PFOS is 70 nanograms per liter.
- 2. Empty data points indicate non-detect values.

Figure A4-39.
PFOS and PFOA in Drinking Water at Sample Location WI-AF-1RW51



- 1. The U.S. Environmental Protection Agency lifetime health advisory for combined PFOA and PFOS is 70 nanograms per liter.
- 2. Empty data points indicate non-detect values.

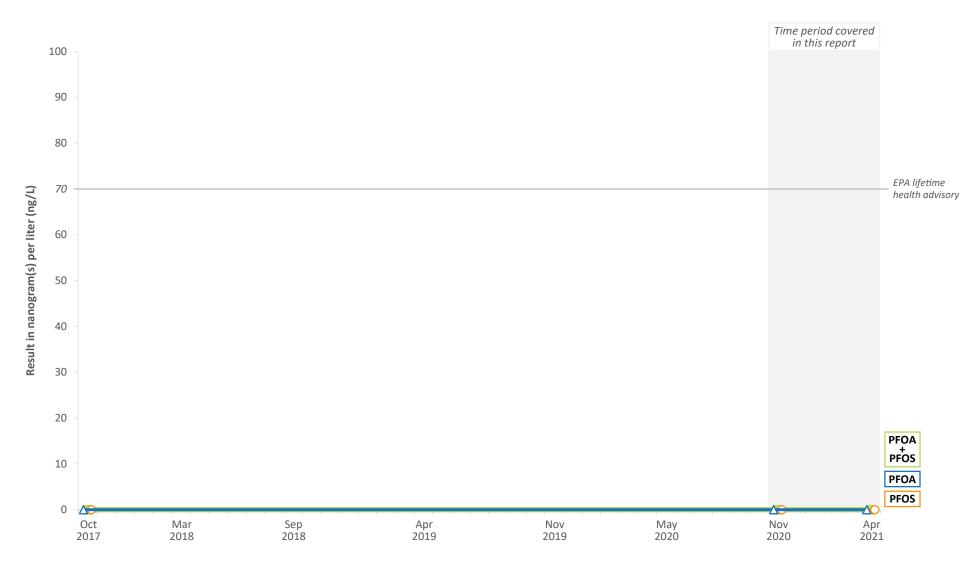
Figure A4-40.
PFOS and PFOA in Drinking Water at Sample Location WI-AF-1RW68



- 1. The U.S. Environmental Protection Agency lifetime health advisory for combined PFOA and PFOS is 70 nanograms per liter.
- 2. Empty data points indicate non-detect values.

Figure A4-41.
PFOS and PFOA in Drinking Water at Sample Location WI-AF-1RW77





- 1. The U.S. Environmental Protection Agency lifetime health advisory for combined PFOA and PFOS is 70 nanograms per liter.
- 2. Empty data points indicate non-detect values.

Figure A4-42.
PFOS and PFOA in Drinking Water at Sample Location WI-AF-3RW18

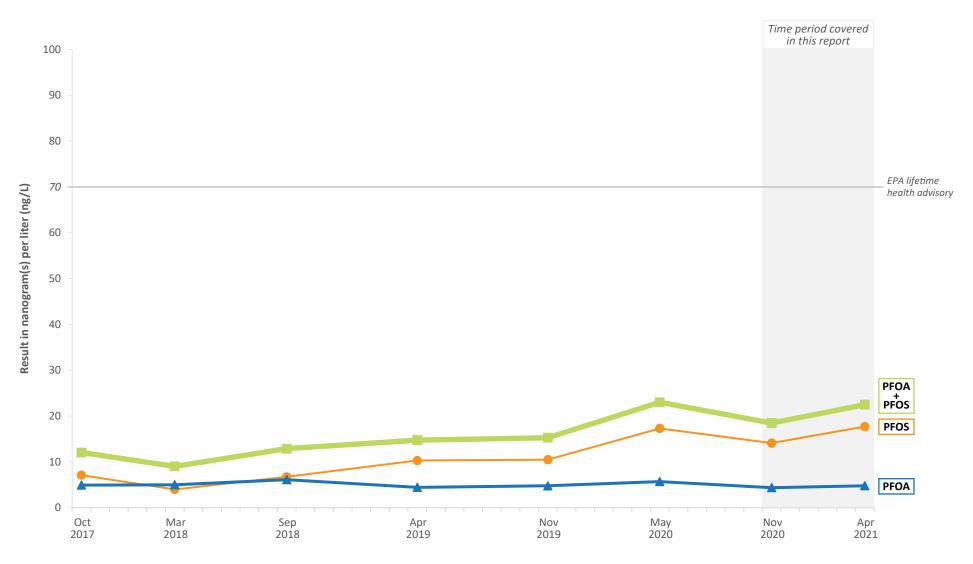
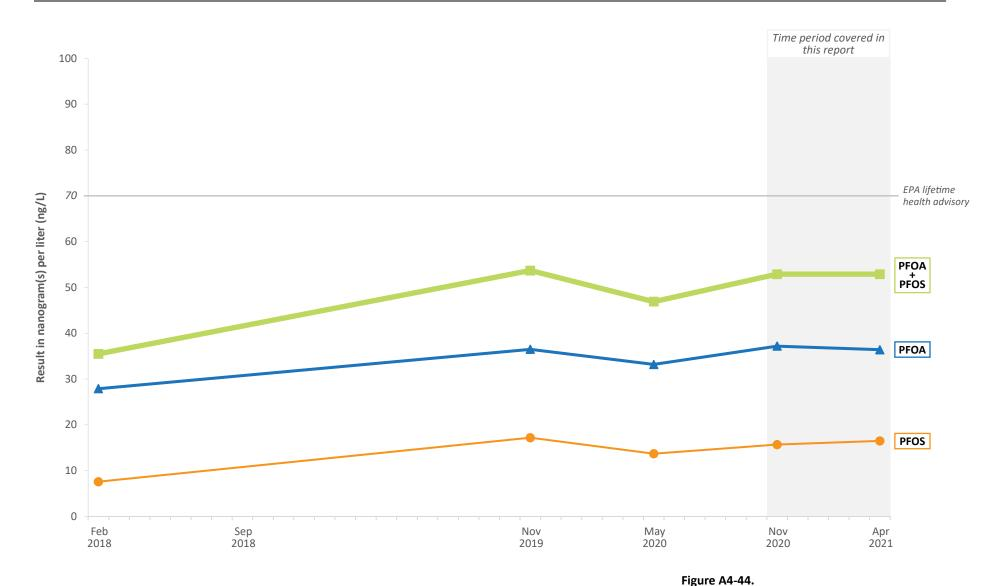


Figure A4-43.
PFOS and PFOA in Drinking Water at Sample Location WI-AF-3RW41

Naval Air Station Whidbey Island Coupeville, Washington

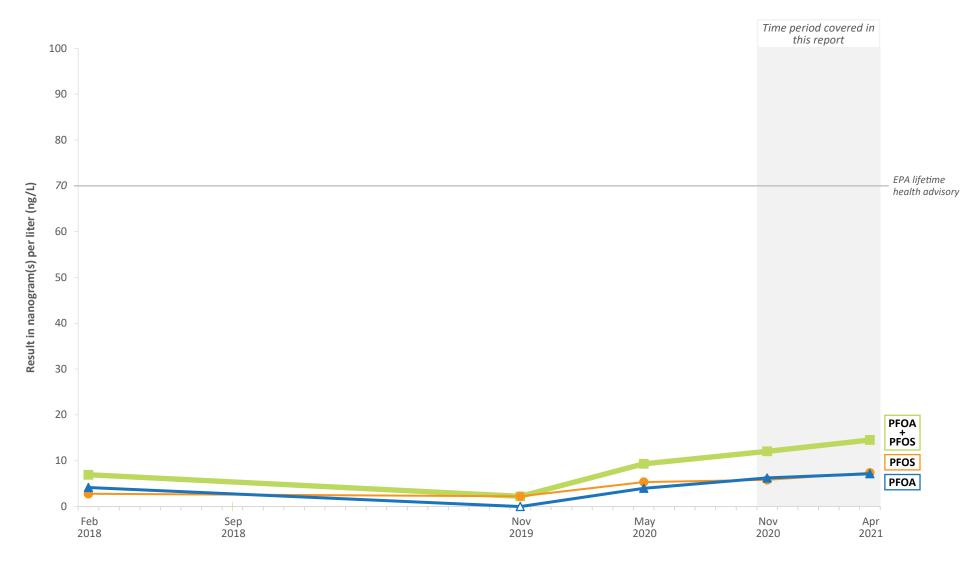
Note:



PFOS and PFOA in Drinking Water at Sample Location WI-A06-RW03

Naval Air Station Whidbey Island Coupeville, Washington

Note:



- 1. The U.S. Environmental Protection Agency lifetime health advisory for combined PFOA and PFOS is 70 nanograms per liter.
- 2. Empty data points indicate non-detect values.

Figure A4-45.
PFOS and PFOA in Drinking Water at Sample Location WI-A06-RW04

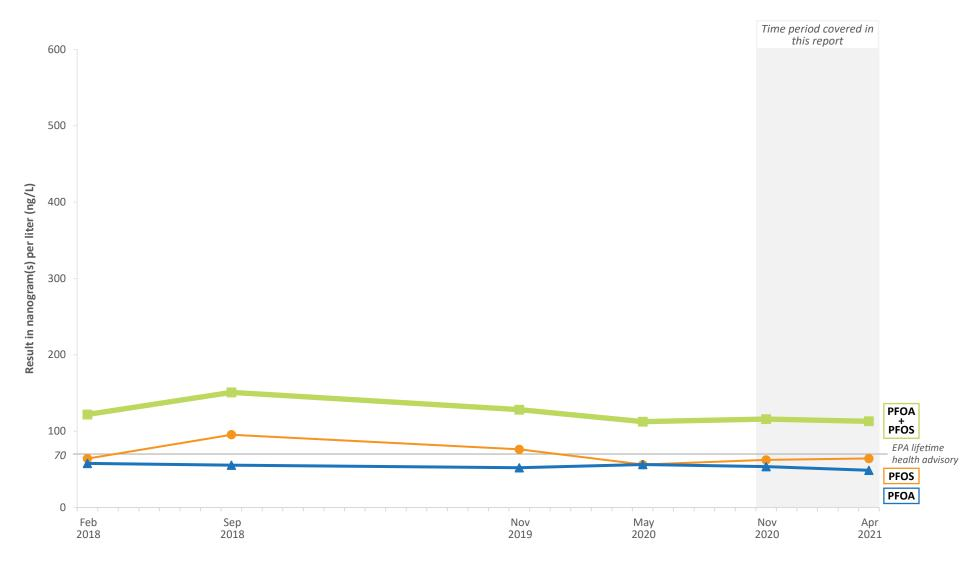
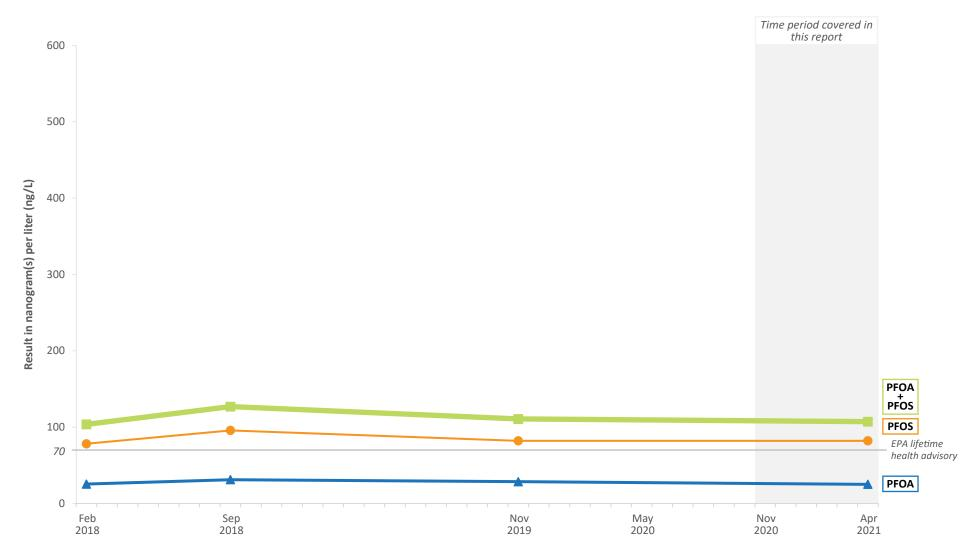


Figure A4-46.
PFOS and PFOA in Drinking Water at Sample Location WI-A06-RW05

Naval Air Station Whidbey Island Coupeville, Washington

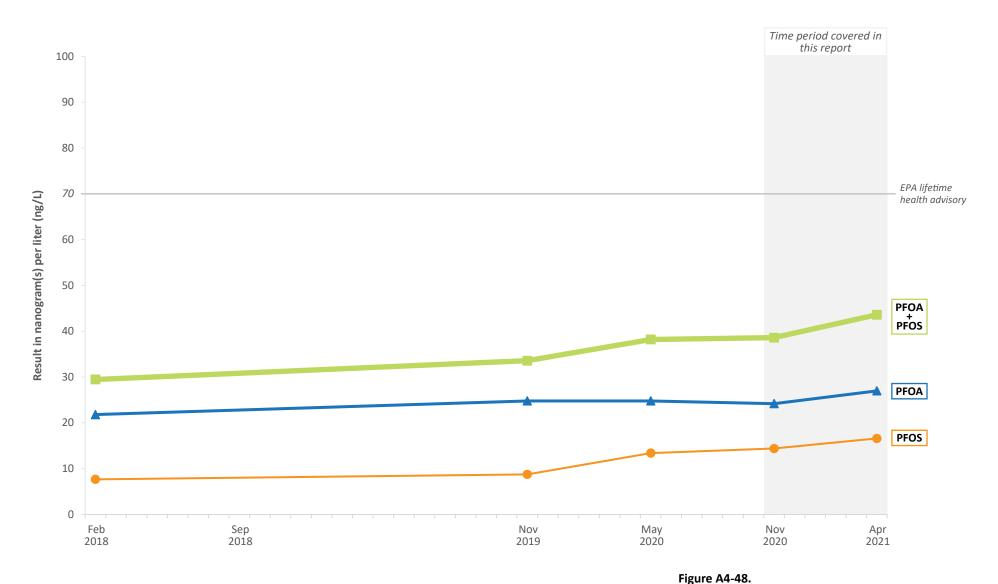
Note:



Note:

1. The U.S. Environmental Protection Agency lifetime health advisory for combined PFOA and PFOS is 70 nanograms per liter.

Figure A4-47. PFOS and PFOA in Drinking Water at Sample Location WI-A06-RW08



PFOS and PFOA in Drinking Water at Sample Location WI-A06-RW14

Naval Air Station Whidbey Island Coupeville, Washington

Note:

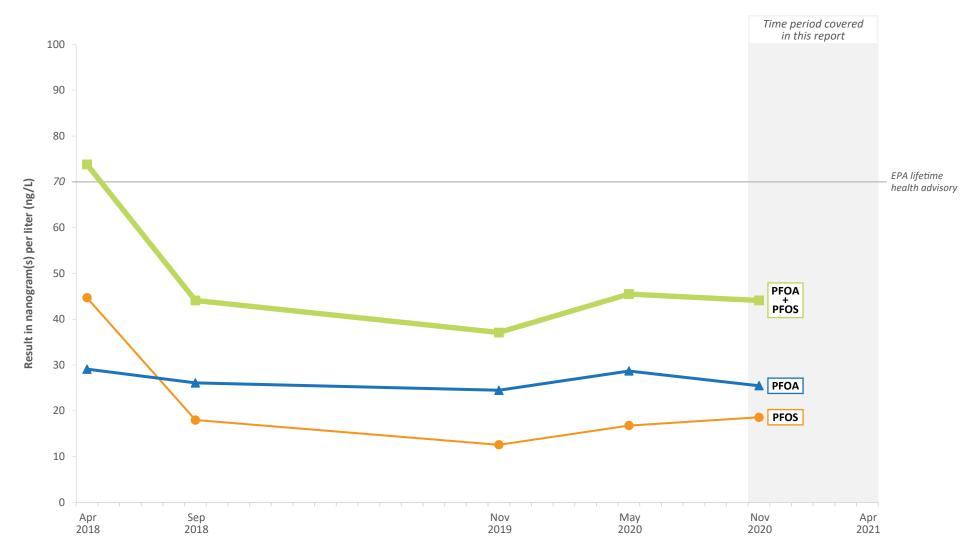


Figure A4-49.
PFOS and PFOA in Drinking Water at Sample Location WI-A06-RW18

Naval Air Station Whidbey Island Coupeville, Washington

Note:

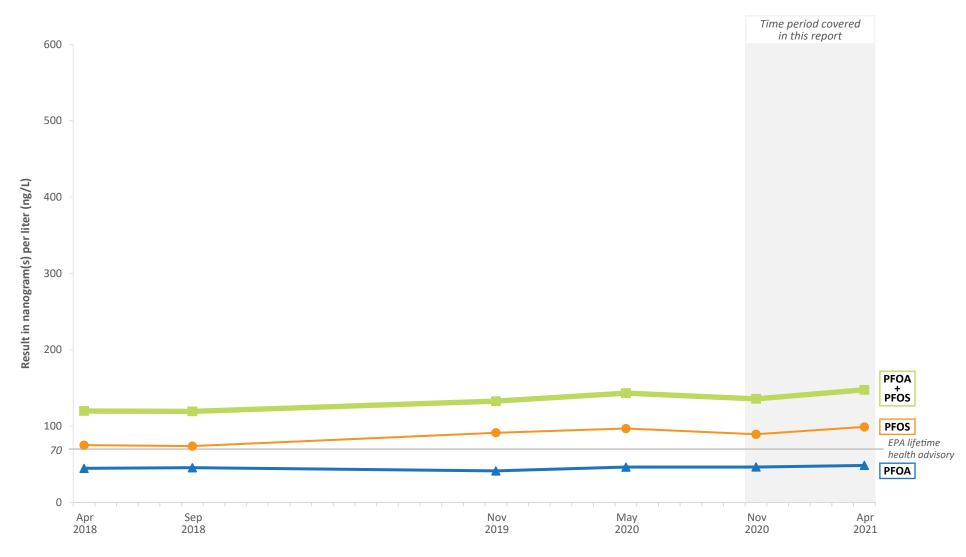


Figure A4-50.
PFOS and PFOA in Drinking Water at Sample Location WI-A06-RW19

Naval Air Station Whidbey Island Coupeville, Washington

Note:

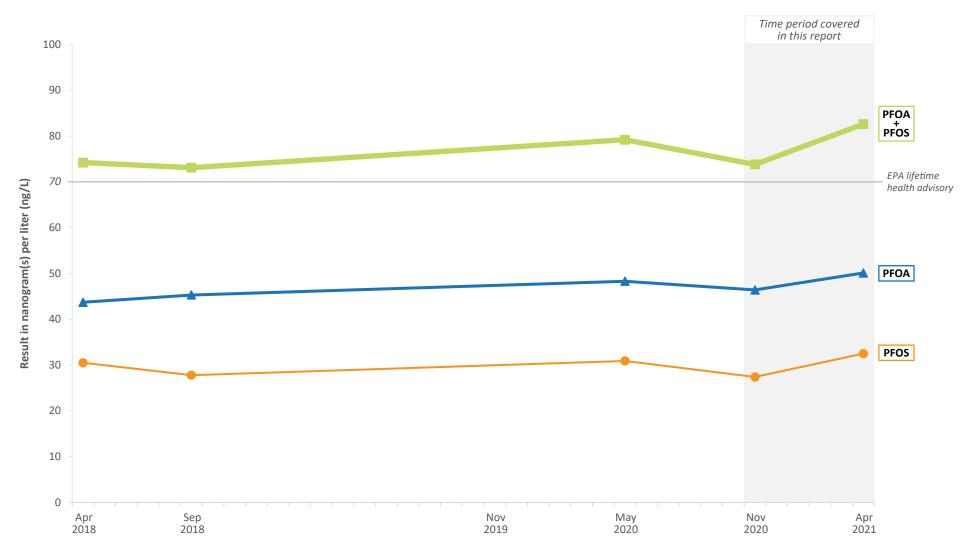


Figure A4-51.
PFOS and PFOA in Drinking Water at Sample Location WI-A06-RW20

Naval Air Station Whidbey Island Coupeville, Washington

Note:

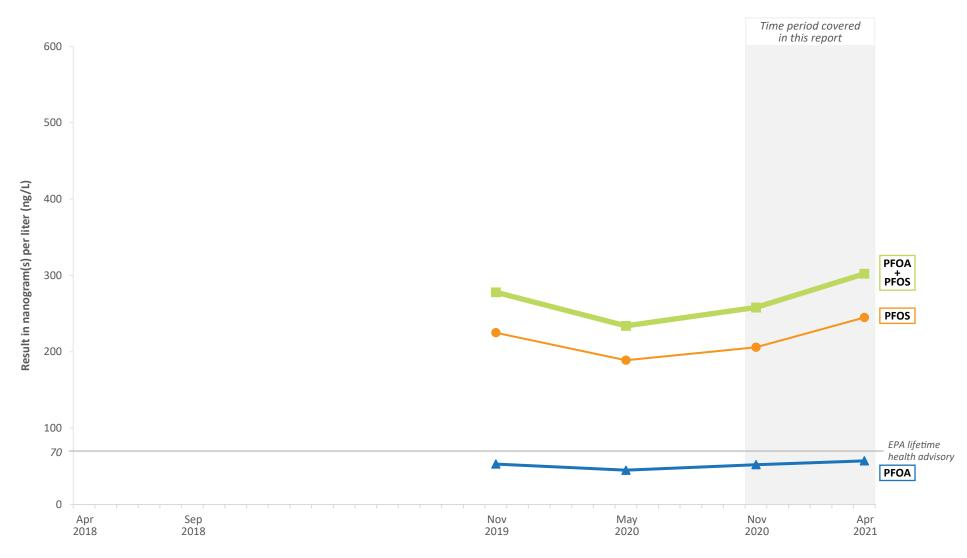


Figure A4-52.
PFOS and PFOA in Drinking Water at Sample Location WI-A06-RW24

Naval Air Station Whidbey Island Coupeville, Washington

Note:

Attachment 5 Mann-Kendall Trend Evaluation

Trend Evaluation

The Mann-Kendall test (Mann 1945; Kendall 1975; Gilbert 1987) is a statistical test widely used for the analysis of trend in the environmental sciences. The test is a nonparametric procedure used to assess if there is a monotonic upward or downward trend of the variable of interest over time. A monotonic upward (downward) trend means that the variable consistently increases (decreases) through time, but the trend may or may not be linear. The data values are evaluated as an ordered time series. Each data value is compared to all subsequent data values. Thus, the test can be viewed as a nonparametric test for zero slope of the linear regression of time-ordered data versus time, as illustrated by Hollander and Wolfe (1973, p. 201).

The Mann-Kendall test compares the relative magnitudes of sample data rather than the data values themselves. One benefit of this is that the data need not conform to any particular distribution. Additionally, the test has a low sensitivity to abrupt breaks due to nonhomogeneous time series. Data reported as nondetects can be included by assigning them a common value that is less than the smallest measured value in the data set (USEPA 2009).

The Mann-Kendall test statistic (S) is found by counting the number of "concordant observations", where the later-in-time observation has a larger value for the series, and subtracting the number of "discordant observations", where the later-in-time observation has a smaller value for the series. This is done for all pairs of observations in the data set. The total difference is denoted S. Positive values of S indicate an increase in constituent concentrations over time, whereas negative values indicate a decrease in constituent concentrations over time. The strength of the trend is proportional to the magnitude of the S (i.e., the larger the absolute value of S, the stronger the evidence for a real increasing or decreasing trend).

The null hypothesis in the Mann-Kendall test assumes that there is no trend (the data are independent and randomly ordered) and this is tested against the alternative hypothesis, which assumes that there is a trend. The calculated probability (p-value) of the test represents the probability that any observed trend would occur purely by chance (given the variability and sample size of the data set). A significance level of 0.05 (i.e., 95 percent confidence) was used to test the null hypothesis that there is no trend in the data. The significance level is the probability that a test erroneously detects a trend when none is present. Only p-values less than 0.05 indicate a statistically significant trend. The result could be a significantly increasing or decreasing trend, or a nonsignificant result (no trend).

To gauge the magnitude of the trend, the Theil-Sen slope was calculated for wells exhibiting a statistically significant trend in constituent concentrations. Although nonparametric, the Theil-Sen slope estimator does not use data ranks but rather the concentrations themselves. The method is nonparametric because the median pairwise slope is utilized, thus ignoring extreme values that might otherwise skew the slope estimate. Consequently, the Theil-Sen line estimates the change in median concentration over time and not the mean as in linear regression. The Theil-Sen method handles nondetects in the same manner as the Mann-Kendall test; it assigns each nondetect a common value less than any detected measurement (USEPA 2009). Unlike the Mann-Kendall test, however, the actual concentration values are important in computing the slope estimate in the Theil-Sen procedure. Therefore, the approach is not appropriate when more than 50 percent of the concentration measurements are nondetects (ITRC 2013).

Where there was insufficient evidence for identifying a significant, non-zero trend at the 95 percent confidence level, concentrations were deemed stable if the coefficient of variation (CV) was less than 1.0. The CV is recognized as an acceptable measure of intrinsic variability in positive-valued data sets (USEPA 2009) and can be used as an indication of stability. The CV is a relative measure of variation described by the ratio of the sample standard deviation to the sample mean. Values less than or near 1.0 indicate that the data form a relatively close group about the mean value. Values larger than 1.0 indicate that the data show a greater degree of scatter about the mean. It should be noted that the CV is a relative measure of variation in groundwater concentration data and can be affected by the magnitude of concentration (USEPA 2009). As such, relatively higher concentrations can include significant variation while exhibiting a small CV. For nondetects, the Kaplan-Meier product-limit estimator (Kaplan and Meier 1958) was used to compute the mean and standard deviation. USEPA (2009)

recommends the use of the KM method when dealing with environmental data sets containing multiple censored observations.

References

Gilbert, R.O. 1987. Statistical Methods for Environmental Pollution Monitoring. Wiley, New York.

Hollander, M. and D.A. Wolf. 1973. Nonparametric Statistical Methods. Wiley, New York.

Interstate Technology & Regulatory Council (ITRC). 2013. *Groundwater Statistics and Monitoring Compliance: Statistical Tools for the Project Life Cycle*. GSMC-1. December.

Kaplan, E.L. and O. Meier. 1958. Nonparametric Estimation from Incomplete Observations. *Journal of the American Statistical Association*, 53, 457-481.

Kendall, M.G. 1975. Rank Correlation Techniques, 4th ed. Charles Griffen. London.

Mann, H.B. 1945. Nonparametric Tests Against Trend. Econometrica, 13, 245-259.

United States Environmental Protection Agency (EPA). 2009. *Statistical Analysis of Groundwater Monitoring Data at RCRA Facilities: Unified Guidance*. EPA-530-R-09-007. Office of Resource Conservation and Recovery, U.S. Environmental Protection Agency. March.

Attachment 6 Trend Analysis Figures



Technical Memorandum Results of Investigation of Per- and Polyfluoroalkyl Substances in Off-Base Drinking Water—Ault Field, Area 6, and Outlying Landing Field Coupeville, November 2020 to April 2021 Naval Air Station Whidbey Island Washington

NOTIFICATION: ATTACHMENT 6 CONTAINS SENSITIVE BUT UNCLASSIFIED INFORMATION WHICH IS PROTECTED BY THE FREEDOM OF INFORMATION ACT

FOIA Exemption 6 (5 USC 552(b)(6))
Personal Information Affecting an Individual's Privacy

TO REQUEST A COPY OF THE DOCUMENT PLEASE CONTACT

Department of the Navy
Freedom of Information Act Office

http://www.secnav.navy.mil/foia/Pages/default.aspx

Distribute to U. S. Government Agencies Only